# **Market Profile**

# May 2016



+2.47%

ATHEX Composite
annual yield

€46.2

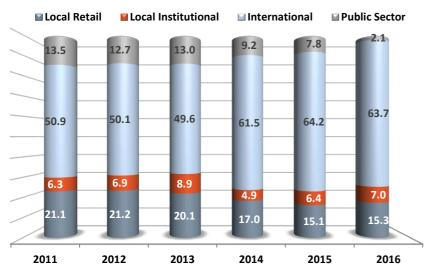
Total Market Capitalization (bil.)

€75.3

Daily Turnover in Equity Market (mil.)

# **Investor Participation in the Cash Market**

(as % of total market capitalization exluding HFSF)



## **Investor Participation in the Cash Market**

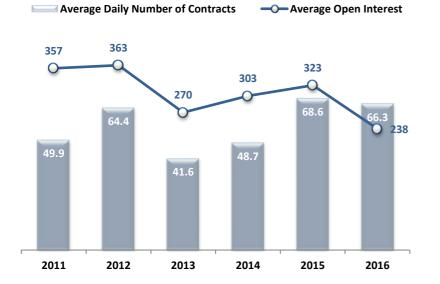
(as % of total trading activity)



Data as of 31/05/16

## **Trading Activity in the Derivatives Market**

(thous. contracts)



#### **Indices Performance**

(in 1,000 points common scale at 02/01/12)



# **Market Capitalization**



#### Market Liquidity (€ mil., mil. shares)

Average Daily Trade Volume

Average Daily Trade Volume

127.1

127

127

75.3

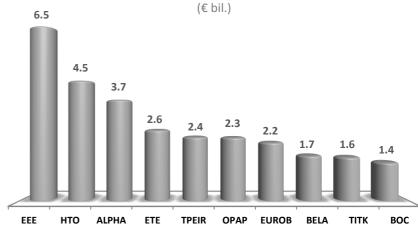
# **Top 10 by Market Capitalization**

2014

2016

2013

2011



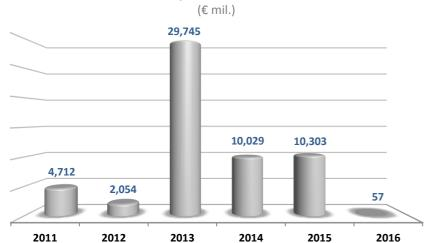
Data as of 31/05/16 Data as of 31/05/16

# **Market Profile**

#### **Main Indicators**

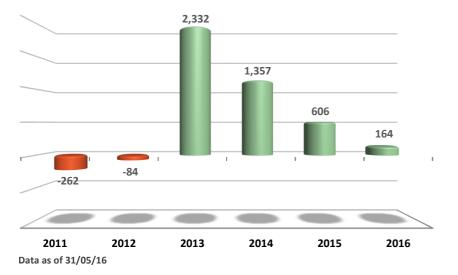
	2012	2013	2014	2015	2016
Market Capitalization (€ bil.)	33.9	66.6	53.0	46.8	46.2
Average Trade Value (€ mil.)	51.9	86.6	127.1	85.7	75.3
Average Trade Volume (mil. shares)	49.5	53.6	95.2	192.9	127.0
Avg Num of Contracts (ths cont.)	64.4	41.6	48.7	68.6	66.3
Composite Index Yield (%)	+33.4	+28.1	-28.9	-23.6	+2.5
Number of Listed Companies	270	254	247	243	233

# **Capital Raised**



#### **Capital Flows from International Investors**

(€ mil. Buys minus Sells)



## **Market Holidays**

	2016	2017
New Year	Fri 1 January	
Epiphany	Wed 6 January	Fri 6 January
Ash Monday	Mon 14 March	Mon 27 February
National Holiday	Fri 25 March	
Good Friday (Catholic)	Fri 25 March	Fri 14 April
Easter Monday (Catholic)	Mon 28 March	Mon 17 April
Good Friday	Fri 29 April	Fri 14 April
Easter Monday	Mon 2 May	Mon 17 April
Labor Day	Tues 3 May	Mon 1 May
Whit Monday	Mon 20 June	Mon 5 June
Assumption Day		Tues 15 August
National Holiday	Fri 28 October	
Christmas Eve		
Christmas Day		Mon 25 December
Second Day of Chistmas	Mon 26 December	Tues 26 December
New Year's Eve (Half Day)		

# May 2016

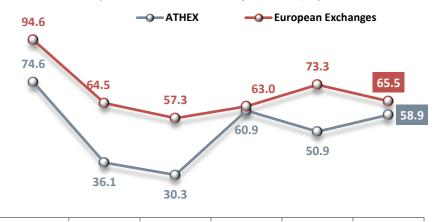


2015

2016

# **Turnover Velocity**

(value traded vs market capitalization, %)



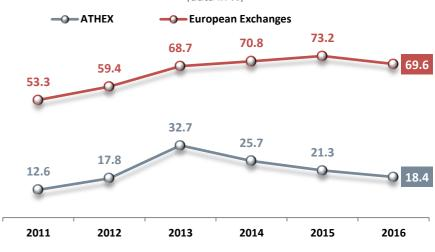
# Market Capitalization vs GDP

2013

2011

2012

(data in %)



# **Market Concentration**

(data in %)



					1	
2011	2012	2013	2014	2015	2016	
Data as of 31/03/16 Furonean Exchanges = FESE Memehers						

## **Off Exchange Transactions (OTC)**

(value of OTC transactions vs ATHEX total trade value)

