## **Market Profile**

# **July 2016**

-9.51%

**ATHEX Composite** annual yield

€40.7

Total Market Capitalization (bil.) €70.8

Daily Turnover in **Equity Market (mil.)** 

### **Investor Participation in the Cash Market**

(as % of total market capitalization exluding HFSF)



### **Investor Participation in the Cash Market**

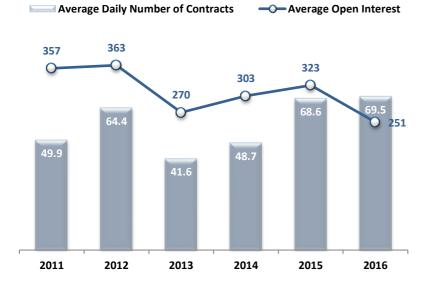
(as % of total trading activity)



Data as of 29/07/16

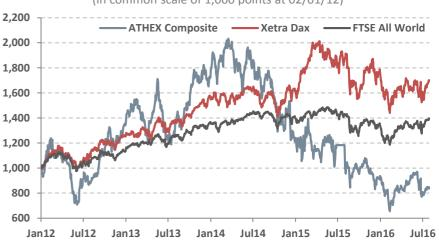
### **Trading Activity in the Derivatives Market** (thous. contracts)

-O-Average Open Interest

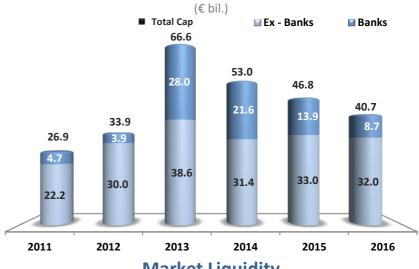


### **Index Performance**

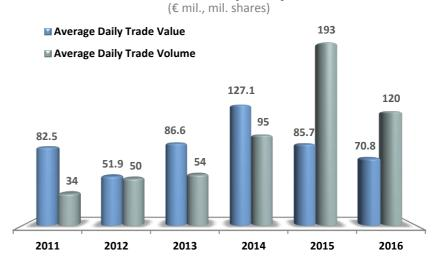
(in common scale of 1,000 points at 02/01/12)



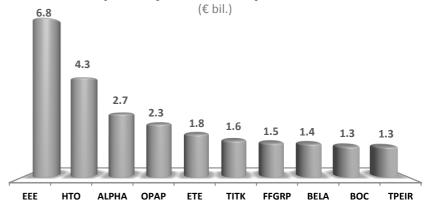
### **Market Capitalization**



### **Market Liquidity**



#### **Top 10 by Market Capitalization**



Data as of 29/07/16 Data as of 29/07/16

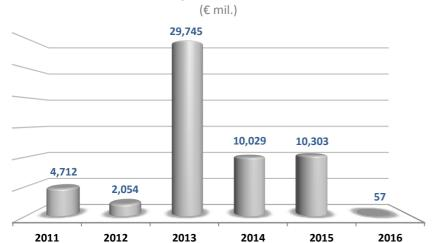
# **Market Profile**

### Ivial Ket i Toli

#### **Main Indicators**

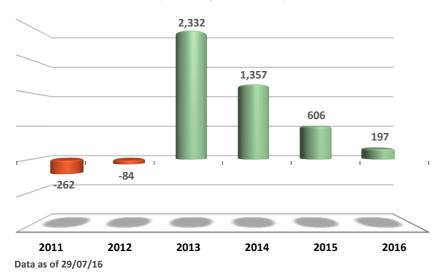
	2012	2013	2014	2015	2016
Market Capitalization (€ bil.)	33.9	66.6	53.0	46.8	40.7
Average Trade Value (€ mil.)	51.9	86.6	127.1	85.7	70.8
Average Trade Volume (mil. shares	49.5	53.6	95.2	192.9	120.1
Avg Num of Contracts (ths cont.)	64.4	41.6	48.7	68.6	69.5
Composite Index Yield (%)	+33.4	+28.1	-28.9	-23.6	-9.5
Number of Listed Companies	270	254	247	243	226

### **Capital Raised**



### **Capital Flows from International Investors**

(€ mil. Buys minus Sells)



### **Market Holidays**

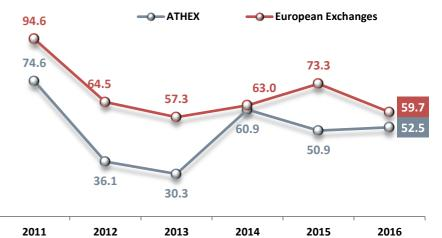
	2016	2017
New Year	Fri 1 January	
Epiphany	Wed 6 January	Fri 6 January
Ash Monday	Mon 14 March	Mon 27 February
National Holiday	Fri 25 March	
Good Friday (Catholic)	Fri 25 March	Fri 14 April
Easter Monday (Catholic)	Mon 28 March	Mon 17 April
Good Friday	Fri 29 April	Fri 14 April
Easter Monday	Mon 2 May	Mon 17 April
Labor Day	Tues 3 May	Mon 1 May
Whit Monday	Mon 20 June	Mon 5 June
Assumption Day		Tues 15 August
National Holiday	Fri 28 October	
Christmas Eve		
Christmas Day		Mon 25 December
Second Day of Chistmas	Mon 26 December	Tues 26 December
New Year's Eve (Half Day)		

### **July 2016**



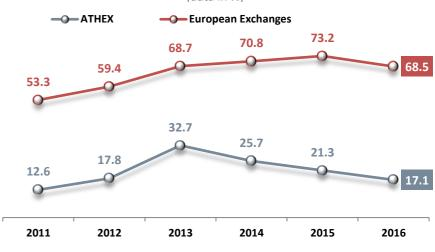
### **Turnover Velocity**

(value traded vs market capitalization, %)



### **Market Capitalization vs GDP**

(data in %)



### **Market Concentration**

(data in %)



**2011 2012 2013 2014 2015 2016** Data as of 30/06/16, European Exchanges = FESE Memebers

### **Off Exchange Transactions (OTC)**

(value of OTC transactions vs ATHEX total trade value)

