

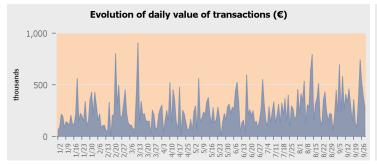
THE MARKET AT A GLANCE

data of: September 2019

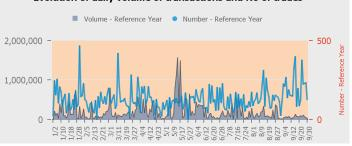
Value of transactions (\in) *	7,321,894.57
Change from previous month (%)	-1.38
Όγκος συναλλαγών χρεογράφων	1,342,895
Change from previous month (%)	-81.91
Αριθμός πράξεων χρεογράφων	4,030
Change from previous month (%)	25.12

Year averages		Month averages	
Daily average value of transactions of year 2019	256,520.20	Daily average value of transactions of September	348,661.65
Change from previous year (%)	23.98	Change from previous month (%)	-1.38
Daily average volume of transactions of year 2019	189,871.29	Daily average volume of transactions of September	63,947.38
Change from previous year (%)	193.87	Change from previous month (%)	-55.76
Daily average number of trades of year 2019	135.17	Daily average number of trades of September	191.90
Change from previous year (%)	14.53	Change from previous month (%)	25.12

* For the conversion of the value of transactions into Euro, for the securities that are traded in a different currency, the exchange rate of each trading day of the month is used.



Evolution of daily volume of transactions and No of trades



ACTIVITY OF THE TOP 5 PARTICIPANTS DURING THE CURRENT MONTH

/olume - Reference Year

	Value of transactions (ϵ)	Participation in month's total
MEGA EQUITY SECURITIES & FINANCIAL SERVICES LTD	2,209,150.20	30.17%
THE CYPRUS INVESTMENT & SECURITIES CORPORATION LTD	1,686,277.94	23.03%
ΛΕΩΝ ΔΕΠΟΛΑΣ ΧΡΗΜΑΤΙΣΤΗΡΙΑΚΗ Α.Ε.Π.Ε.Υ.	1,026,543.29	14.02%
SOLIDUS SECURITIES A.Ε ΠΑΡ. ΕΠΕΝΔ/ΚΩΝ ΥΠΗΡ	682,803.69	9.33%
ΕΛΛΗΝΟΑΜΕΡΙΚΑΝΙΚΗ ΧΡΗΜΑΤΙΣΤΗΡΙΑΚΗ Α.Ε.Π.Ε.Υ	486,663.81	6.65%
Total:	6,091,438.93	83.19%

Detailed data since the start of the year

Detailed data for the current month

	Value of transactions (€)	Volume of transactions	Number of trades	Y2d (%) in terms of value of transactions	Value of transactions (€)	Volume of transactions	Number of trades	M2d (%) in terms of value of transactions
MEGA EQUITY SECURITIES & FINANCIAL SERVICES LTD	15,452,952.57	8,013,873	12,271	-34.05%	2,209,150.20	539,888	1,551	24.21%
THE CYPRUS INVESTMENT & SECURITIES CORPORATION LTD	12,996,002.68	8,035,509	3,145	126.10%	1,686,277.94	321,092	688	-48.38%
ΛΕΩΝ ΔΕΠΟΛΑΣ ΧΡΗΜΑΤΙΣΤΗΡΙΑΚΗ Α.Ε.Π.Ε.Υ.	7,864,082.64	15,783,123	4,300	-0.76%	1,026,543.29	259,235	685	-9.00%
SOLIDUS SECURITIES Α.Ε ΠΑΡ. ΕΠΕΝΔ/ΚΩΝ ΥΠΗΡ	682,885.57	76,224	252	-100.00%	682,803.69	76,223	251	833,807.78%
ΕΛΛΗΝΟΑΜΕΡΙΚΑΝΙΚΗ ΧΡΗΜΑΤΙΣΤΗΡΙΑΚΗ Α.Ε.Π.Ε.Υ	3,956,667.84	434,800	2,286	-12.72%	486,663.81	38,741	330	144.56%
Total:	40,952,591.30	32,343,529	22,254	-1.64%	6,091,438.93	1,235,179	3,505	-4.41%



XTRACKER GOLD ETC EUR HDG

DETAILED DATA OF TRANSACTIONS OF CURRENT MONTH

(categorization according to ISO 10962)

		Total number instrument		Value of trans	sactions (€)	Volume of tr	ansactions	Number o	of trades
Stocks		2,827	63.14%	2,916,785.30	39.84%	259,030	19.29%	1,552	38.51%
Other		1,408	31.45%	4,235,029.82	57.84%	1,082,343	80.60%	2,470	61.29%
ETPs		242	5.41%	170,079.45	2.32%	1,522	0.11%	8	0.20%
Sec	ırities	149	3.33%	-	-	-	-	-	-
Real	state	2	0.04%	-	-	-	-	-	-
Mixed/g	eneral	33	0.74%	-	-	-	-	-	-
	Other	58	1.30%	170,079.45	2.32%	1,522	0.11%	8	0.20%
Total:		4,477	100.00%	7,321,894.57	100.00%	1,342,895	100.00%	4,030	100.00%

EQUITIES TRADABILITY

S	to	С	ks	
_		-		

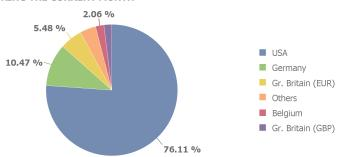
The stocks with the highest value of transactions (${f \varepsilon}$)		The stocks with the highest volume of transactions	
US NATURAL GAS FUND LP	628,677.19	BANK OF CYPRUS HOLDINGS PLC	269,433
BANK OF CYPRUS HOLDINGS PLC	401,541.47	QUESTERRE ENERGY CORP - A	130,000
VELOCITYSHARES 3X INV CRUDE	274,605.90	TECH CENTRAL INC	128,000
VELOCITYSHARES 3X LONG CRUDE	241,033.15	NXT-ID INC	95,604
STAR BULK CARRIERS CORP	230,472.81	BLOCK ENERGY PLC	63,000
	ET	Ps	
The ETPs with the highest value of transactions (${f \varepsilon}$)		The ETPs with the highest volume of transactions	
XTRACKER SILVER ETC EUR HDG	97,468.08	XTRACKER SILVER ETC EUR HDG	817

ACTIVITY	OF THE TOP	5 MARKETS	DURING THE	CURRENT MONTH	

XTRACKER GOLD ETC EUR HDG

72,611.37

	Value of transactions (€)	Participation in month's total (%)
USA	5,572,781.49	76.11%
Germany	766,663.08	10.47%
Gr. Britain (EUR)	401,541.47	5.48%
Others	288,238.98	3.94%
Belgium	150,991.03	2.06%
Gr. Britain (GBP)	141,678.52	1.93%
Total:	7,321,894.57	100.00%



705