alphatrust andromeda

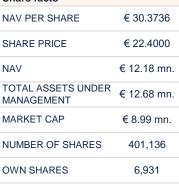
Monthly update | January 2021

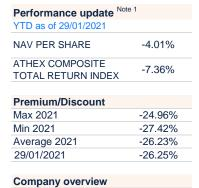
Shareholders Department: tel. + 30 210 62 89 200, email: andromeda@alphatrust.gr | www.andromeda.eu L. 3371/2005 Company, License: Hellenic Capital Market Commission Decision 5/192/6.6.2000, G.C.R: 003882701000


Investment objective

ALPHA TRUST-ANDROMEDA Investment Trust S.A. is a closed-end fund listed on the Athens Stock Exchange. Seeks to identify and benefit from undervalued assets in the domestic equity and fixed income markets. The portfolio is managed by ALPHA TRUST.

Share facts	
NAV PER SHARE	€ 30.3736
SHARE PRICE	€ 22.4000
NAV	€ 12.18 mn.
TOTAL ASSETS UNDER MANAGEMENT	€ 12.68 mn.
MARKET CAP	€ 8.99 mn.
NUMBER OF SHARES	401,136
OWN SHARES	6,931







Comparative performance Note 1

Since inception 25/07/2000 to 29/01/2021





Athex Composite Total Return Index

ex date	type	€ / share	ex date	type	€ / share	ex date	type	€ / share
(24/09/20)	CR	0.75	(23/11/11)	CR	100	(26/03/09)	CR	12
(31/12/19)	CR	0.75	(09/09/11)	CR	5	(14/08/08)	D	8
(12/08/19)	CR	0.75	(21/03/11)	CR	10	(12/03/08)	D	15
(05/04/18)	D	0.75	(10/09/10)	CR	5	(10/08/07)	D	10
(29/04/14)	D	0.8	(22/04/10)	D	10	(09/03/07)	D	17
			(29/09/09)	CR	6	(10/08/06)	D	8

Performan	ce History Note 4												
Y/M	1	2	3	4	5	6	7	8	9	10	11	12	Total
2021	-4.01%												-4.01%
2020	1.67%	-16.87%	-17.99%	12.75%	0.20%	0.64%	-0.48%	4.18%	5.04%	-3.50%	19.16%	9.32%	7.88%
2019	3.73%	5.20%	-0.52%	4.72%	3.66%	2.14%	4.28%	-3.04%	-0.10%	-0.23%	0.86%	1.64%	24.36%
2018	6.88%	-2.29%	-1.49%	3.14%	-5.54%	1.41%	-1.39%	-0.45%	1.10%	-2.75%	0.06%	-0.60%	-2.45%
2017	1.04%	4.06%	4.65%	1.52%	4.14%	4.72%	0.28%	1.22%	-3.49%	-0.29%	-0.95%	6.11%	25.08%
2016	-7.03%	-7.06%	6.19%	0.86%	8.69%	-9.73%	5.34%	0.13%	-1.64%	5.02%	6.60%	2.90%	8.51%
2015	-4.67%	8.05%	-5.91%	1.73%	1.82%	-4.53%	0.78%	-9.70%	3.03%	2.94%	-4.53%	0.43%	-11.31%
2014	1.52%	6.15%	1.84%	-2.83%	-2.08%	0.78%	-1.27%	-1.68%	-5.79%	-8.29%	2.64%	-5.68%	-14.56%
2013	5.70%	0.39%	-10.57%	7.35%	1.03%	-3.44%	1.17%	0.07%	6.09%	7.70%	-0.64%	-2.12%	11.79%
2012	24.15%	-0.25%	5.28%	1.07%	-8.53%	5.61%	-1.35%	2.33%	11.00%	6.96%	6.26%	9.60%	77.67%
2011	3.53%	0.62%	-1.87%	-2.10%	-3.47%	-4.84%	-2.35%	-11.25%	-7.03%	0.80%	-6.76%	-3.29%	-32.68%

NAV Per Share

Source: ALPHA TRUST, Athens Stock Exchange, Notes: (1) Performance is calculated with dividend reinvestment, excluding Own Shares (2) Athex Composite Total Return Index inception is March 1st 2001. Prior to that date, the weighted dividend yield of the market according to ASE data has been used (3) 24/10/2011: Decision of Extraordinary General Shareholders Meeting for Share capital decrease via capital return to shareholders & Against dissolution and liquidation of the Company (4) Adjusted for the 1/100 Reverse Split of 3/9/2012.

This report contains data regarding past transactions and services and does not constitute binding or secure predictions with regards to future results of those transactions and services. This report is intended for information purposes only. Part of the information and data of this report have been collected from reliable sources, nevertheless there is no guarantee for their accuracy or their validity. Any data and estimations contained herein do not constitute under any circumstances analysis, instigation (or the opposite) or investment advice for specific transactions. The companies ALPHA TRUST and ALPHA TRUST. ANDROMEDA Investment Trust S.A. bear no liability for any investment that may take place based on estimates published in this report, since money markets and capital markets are subject to unforeseeable fluctuation and the return on the investments may be either losses or profits and consequently under no circumstances can it be guaranteed. ALPHA TRUST is the portfolio manager of ALPHA TRUST-ANDROMEDA Investment Trust S.A. doesn't own directly ALPHA TRUST-ANDROMEDA Investment Trust S.A. shares, while is entitled to exercise voting rights corresponding to 22.757% in total, of the total number of voting rights attached to ALPHA TRUST-ANDROMEDA Investment Trust S.A. shares (data as at 29/01/2021).