
# Hellenic Exchanges – Athens Stock Exchange S.A.



Thursday, 28 March, 2024 Year: 145 Trading Day No: 61





Daily Official List

Year: 145 Trading Day No: 61

Thursday, 28 March, 2024

#### Disclaimer:

Hellenic Exchanges-Athens Stock Exchange S.A endeavours to ensure that the data and other material ("Information") presented on the Daily Official List are accurate and complete, but it is not liable for any errors or omissions of data or /and for the accuracy, credibility, updating and completeness of the aforesaid information nor it has any liability arising directly from the use of the above Information.

The Company is not liable for the accuracy of the data included in listed companies' announcements. Only the sender of such an announcement is fully and solely liable for any infringement of third party's rights from the content of such announcement, All contents of the Daily Official List are provided only for information purposes and do not constitute investment advice or solicitation to invest in securities or other products listed for trading on the Exchange.

You acknowledge and agree that the Company is the owner of any property rights related to any Information appearing on the Daily Official List including intellectual property rights copyright, trademarks, etc.

The above data are a property of the Hellenic Exchanges-Athens Exchange and are copyright protected. Users are forbidden to reproduce, modify, copy, sale, transmit or redistribute, by all reproduction means and methods, part or the whole of the above data, without reference to their source.

The commercial exploitation of these data is, also, forbidden by third parties. Hellenic Exchanges-Athens Exchange does not carry any responsibility, direct or indirect, derived from usage or accidental alteration of the above data when used by third parties.

# Hellenic Exchanges – Athens Stock Exchange S.A.

110 Athinon Ave.,10442 Athens, Tel: (210) 33.66.800, Fax: (210) 32.13.938

www.athexgroup.gr

Thessalonica Stock Exchange Center (T.S.E.C)
16-18 Katouni Str., Thessalonica 546 25 Tel: (2310) 567.667, Fax: (2310) 530.545

Athex Members Guarantee Fund

14-16 Fidiou Str., Athens 106 78, Tel: (210) 33.04.682, Fax: (210) 33.04.155

Hellenic Republic Capital Market Commission

1 Kolokotroni Str. & 1 Stadiou Str., Athens 10562 Tel: (210) 33.77.100 Fax: (210) 33.77.173

Hellenic Exchanges – Athens Stock Exchange S.A. Sales & Business Development Division

Daily Official List

Year: 145 Trading Day No: 61

Thursday, 28 March, 2024

#### **Table of Contents**

# Section 1: Statistical Figures of Securities, Derivatives and Lending

Summary of Markets

Athex Indices

Analytic Figures for Athex Market's Boards and Categories

Trading Details by Athex Sectors and Financial Instruments (ETFs)

Top 10 best & worst performing Shares

**Derivatives Summary** 

#### Section 2: Analytic Figures of Shares Transactions

Analytic Figures of Shares Transactions

Shares' Notes

# Section 3: Figures of Securities Transactions

Securities Blocks Details

Shares Rights Details

Stock Borrowing

Forced Sales Details

Forced Sales Registered Shares

Exchange Traded Funds (ETFs) Characteristics

#### Section 5: Bonds traded in Fixed Income Assets Market

Convertible Corporate Bonds - Regulated Market

Non Convertible Corporate Bonds - Regulated Market

**Government Bonds** 

Treasury Bills & Zero Coupon Government Bonds

Government Bonds Traded with the Open Outcry Method

State Banks Bonds

#### Section 6: Additional Infos

Athex & ATHEXClear Members List

List of Stocks under Market Making operations

#### Section 7: Derivatives Market Analytic Figures

Index Futures

Stock Futures

**Index Options** 

Stock Options

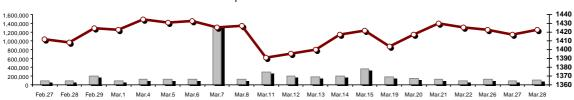
Stock Lending Analytic Figures

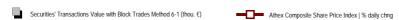
Appendix A: Sectors codification for listed companies

Section codification follows the corresponding from the Greek version of Daily Official List for reference purposes.

# Summary of Markets

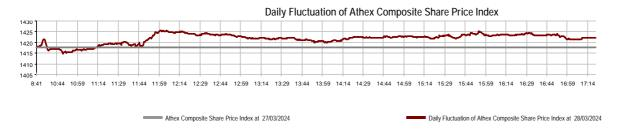






<del>_</del>	. ,				
Athex Capitalisation (mill. €) **:	97,822.13		Derivatives Total Open Interest	512,444	
Daily change: mill. €   %	342.60	0.35%	in Index Futures   % daily chng	6,510	0.28%
Yearly Avg Capitalisation: mill. €   % chng prev year Avg	94,745.13	17.86%	in Stock Futures   % daily chng	504,499	0.51%
Athex Composite Share Price Index   % daily chng	1,422.35	0.34%	in Index Options   % daily chng	739	4.38%
Athex Composite Share Price Index Capitalisation (mill. $\in$ ) Daily change (mill. $\in$ )	89,159.74 306.73		in Stock Options   % daily chng	696	0.00%
Securities' Transactions Value with Block Trades Method 6-1 (t	112,840.29		Derivatives Contracts Volume:	15,631	
Daily change: %	14,231.02	14.43%	Daily change: pieces   %	578	3.84%
YtD Avg Trans. Value: thou. $\in$ $\mid$ % chng prev year Avg	144,236.35	31.64%	YtD Avg Derivatives Contracts % chng prev year Avg	42,674	-2.93%
Blocks Transactions Value of Method 6-1 (thou. €)	4,806.02		Derivatives Trades Number:	1,156	
Blocks Transactions Value of Method 6-2 & 6-3 (thou. €)	0.00		Daily change: number   %	16	1.40%
Bonds Transactions Value (thou.€)	667.69		YtD Avg Trades number % chng prev year Avg	2,156	-7.51%
Securities' Transactions Volume with Block Trades Method 6-1 (	(tho 27,065.	98	Lending Total Open Interest	40,742	
Daily change: thou. pieces   %	2,523.57	10.28%	Daily change: pieces   %	-100,000	-71.05%
YtD Avg Volume: % chng prev year Avg	33,792.95	0.51%	Lending Volume (Multilateral/Bilateral)	8,839	
Blocks Transactions Volume of Method 6-1 (thou. Pieces)	1,102.10		Daily change: pieces   %	7,839	
Blocks Transactions Volume of Method 6-2 & 6-3 (thou. Pieces)	0.00				
Bonds Transactions Volume	682,000		Multilateral Lending	8,839	
			Bilateral Lending	0	
Securities' Trades Number with Block Trades Method 6-1	39,994		Lending Trades Number:	8	700.00%
Daily change: number   %	3,659	10.07%	Daily change: %	7	
YtD Avg Trades number % chng prev year Avg	41,192	13.72%	Multilateral Lending Trades Number	8	
Number of Blocks Method 6-1	11		Bilateral Lending Trades Number	0	
Number of Blocks Method 6-2 & 6-3	0 127				
Number of Bonds Transactions	127				





Athex Indices									
Index name	28/03/2024	27/03/2024	pts.	%	Min	Max	Year min	Year max	Year change
Athex Composite Share Price Index	1,422.35 #	1,417.59	4.76	0.34%	1,414.70	1,425.39	1,293.14	1,437.65	9.99% #
Athex Composite Index Total Return Index	2,596.05 #	2,587.36	8.69	0.34%	2,582.10	2,601.60	2,355.44	2,621.34	10.22% #
Athex ESG Index	1,607.61 #	1,602.12	5.49	0.34%	1,598.03	1,611.52	1,471.77	1,643.01	9.23% #
ATHEX Alternative Market Price Index	12,181.04 Œ	12,262.46	-81.42	-0.66%	12,181.04	12,344.08	9,352.11	13,974.15	30.25% #
FTSE/Athex Large Cap	3,420.41 #	3,406.83	13.58	0.40%	3,398.23	3,429.10	3,122.79	3,495.52	9.53% #
FTSE/Athex Mid Cap Index	2,393.63 #	2,387.47	6.16	0.26%	2,384.96	2,397.21	2,212.15	2,459.55	6.35% #
FTSE/ATHEX High Dividend Yield Index	4,147.59 #	4,121.06	26.53	0.64%	4,115.71	4,155.95	3,752.57	4,182.26	9.98% #
FTSE/Athex Market Index	817.46 #	814.48	2.98	0.37%	812.53	819.44	746.82	834.20	9.46% #
FTSE/Athex Banks	1,194.91 Œ	1,199.79	-4.88	-0.41%	1,190.78	1,204.41	1,057.67	1,269.79	12.56% #
FTSE/ATHEX TECHNOLOGY & TELECOMMUNICAT	5,373.90 #	5,352.35	21.55	0.40%	5,337.42	5,387.15	4,915.95	5,567.15	5.94% #
FTSE/ATHEX FINANCIAL SERVICES	5,631.73 Œ	5,654.10	-22.37	-0.40%	5,613.42	5,676.29	4,996.31	5,980.67	12.31% #
FTSE/ATHEX REAL ESTATE	4,857.68 #	4,848.31	9.37	0.19%	4,833.49	4,865.04	4,833.49	5,120.52	-2.07% Œ
FTSE/ATHEX CONSUMER DISCRETIONARY	5,397.51 #	5,297.48	100.03	1.89%	5,293.95	5,408.90	4,993.33	5,557.48	7.61% #
FTSE/ATHEX CONSUMER STAPLES	6,320.66 #	6,290.11	30.55	0.49%	6,259.43	6,370.84	5,069.68	6,370.84	24.22% #
FTSE/ATHEX INDUSTRIALS	5,999.17 #	5,985.19	13.98	0.23%	5,969.06	6,010.72	5,044.08	6,010.72	18.06% #
FTSE/ATHEX BASIC MATERIALS	5,004.50 Œ	5,044.63	-40.13	-0.80%	4,998.88	5,084.31	4,869.63	5,876.05	2.77% #
FTSE/ATHEX ENERGY & UTILITIES	5,220.97 #	5,195.25	25.72	0.50%	5,189.81	5,239.93	4,987.63	5,361.67	4.68% #
Athex All Share Index	328.05 #	326.90	1.15	0.35%	328.05	328.05	304.60	332.01	8.63% #
Hellenic Mid & Small Cap Index	2,089.05 #	2,083.23	5.82	0.28%	2,082.40	2,092.76	1,929.00	2,092.76	8.30% #
FTSE/Athex Large Cap Total Return	5,671.90 #	5,649.38	22.52	0.40%			5,201.70	5,780.01	9.77% #
FTSE/Athex Mid Cap Total Return	3,223.54 #	3,215.24	8.30	0.26%			3,005.84	3,302.69	6.34% #
MSCI GREECE REBASED	5,416.76 #	5,395.88	20.88	0.39%	5,378.78	5,434.11	4,984.69	5,636.99	8.67% #
Hellenic Corporate Bond Index	131.44 #	131.37	0.07	0.05%			129.54	131.44	1.39% #
Hellenic Corporate Bond Price Index	91.23 #	91.19	0.04	0.04%			90.52	91.23	0.64% #

Note 1: FTSE/Med 100, Hellenic Corporate Bond Price Index and Hellenic Corporate Bond Index closing prices refer to the previous trading day of 26/03/2024.

Note 2: The Hellenic Mid & Small Cap Index is a Customized index calculated by the Athens Exchange.

# Analytic Figures for Athex Market's Boards and Categories

	Total Traded Securities	Main Market	Surveillance	xchange Traded Funds (ETFs)	
Totals	123	114	8	1	
Gain / Lose / Same:	57 / 47 / 19	55 / 46 / 13	1/1/6	1/0/0	
Athex Capitalisation (mill. €) **	97,822.13	97,733.45	88.69		
Daily Average Trans/ons Value(thou.€)	144,236.35	143,993.55	54.06	299.68	
Transactions Value	112,840.29	112,694.54	66.84	78.91	
Main Board:	108,034.27	107,888.52	66.84	78.91	
Blocks Board 6_2_3:	4,806.02	4,806.02	0.00	0.00	
Forced Sales Board:	0.00	0.00	0.00	0.00	
Special Terms Board:	0.00	0.00	0.00	0.00	
Daily Average Transactions Volume	33,792,952	33,564,992	244,702	8,824	
Transactions Volume	27,065,975	26,837,177	226,511	2,287	
Main Board:	25,963,874	25,735,076	226,511	2,287	
Blocks Board 6_2_3:	1,102,101	1,102,101	0	0	
Forced Sales Board:	0	0	0	0	
Special Terms Board:	0	0	0	0	
Daily Average Number of Trades	41,192	41,046	83	64	
Number of Trades	39,994	39,871	80	43	
Main Board:	39,983	39,860	80	43	
Blocks Board 6_2_3:	11	11	0	0	
Forced Sales Board:	0	0	0	0	
Special Terms Board:	0	0	0	0	

# Trading Details by Athex Sectors and Financial Instruments (ETFs)

Code	Sectors	Gain / Lose / Same	Number of Trades	Transactions Volume	Transactions Value	% of Total Trans. Value
3010 -	Banks	3/4/0	16,151	19,311,017	57,097,155.20	50.60%
5510 -	Basic Resources	4/5/5	1,118	324,675	1,036,621.66	0.92%
5010 -	Construction & Materials	4/7/3	2,594	1,335,934	6,963,397.76	6.17%
4020 -	Consumer Products & Services	3/2/1	364	108,670	209,643.96	0.19%
6010 -	Energy	3/1/0	2,158	336,825	4,112,481.01	3.64%
12000 -	Financial Instruments	1/0/0	43	2,287	78,905.70	0.07%
3020 -	Financial Services	1/2/2	492	118,088	660,481.42	0.59%
4510 -	Food Beverage & Tobacco	2/2/2	234	43,033	482,406.09	0.43%
2010 -	Health Care	1/1/1	216	135,949	125,988.54	0.11%
5020 -	Industrial Goods & Services	8/5/4	2,182	896,722	6,106,938.51	5.41%
3030 -	Insurance	0/1/0	19	929	4,555.03	0.00%
4030 -	Media	0/0/0				
4520 -	Personal Care, Drug & Grocery Stores	2/0/0	279	56,008	555,448.21	0.49%
3510 -	Real Estate	6/5/1	1,258	376,443	1,839,771.46	1.63%
4040 -	Retail	4/3/0	1,171	224,248	5,239,409.48	4.64%
1010 -	Technology	4/6/0	2,636	1,230,949	2,558,207.53	2.27%
1510 -	Telecommunications	2/0/0	1,046	302,521	4,113,546.97	3.65%
4050 -	Travel & Leisure	5/1/0	3,441	1,350,957	8,026,172.67	7.11%
6510 -	Utilities	4/2/0	4,592	910,720	13,629,161.83	12.08%

# Top 10 best & worst performing Shares

		Main	Market		
With positive Price change	Closing price	change	With negative Price change	Closing price	change
CPI SA (CR)	0.932	15.63% #	QUALITY & RELIABILITY SA (CR)	1.325	-6.03% Œ
KIRIAKOULIS SHIPPING SA (CR)	1.635	9.00% #	TZIRAKIAN PROFIL (CR)	1.66	-4.87% <b>Œ</b>
NAFPAKTOS TEXTILE (CR)	1.13	4.63% #	TECHNICAL OLYMPIC SA (CR)	2.85	-2.40% Œ
OPTIMA BANK (CR)	8.24	4.30% #	AUSTRIACARD (CB)	6.4	-2.29% Œ
INTRALOT (CR)	1.168	3.55% #	INTERCONTINENTAL (CR)	6.45	-2.27% Œ
P.P.A. S.A. (CR)	28.8	2.86% #	ILYDA S.A. (CR)	1.845	-2.12% Œ
OPAP (CR)	16.68	2.58% #	HELLENIQ ENERGY (CR)	8.34	-2.11% Œ
PAPOUTSANIS (CR)	2.44	2.52% #	KRI-KRI S.A. (CR)	11.7	-1.68% Œ
EUROCONSULTANTS S.A. (CR)	1.275	2.41% #	VIOHALCO SA/NV (CB)	5.51	-1.61% Œ
REVOIL (CR)	1.63	1.88% #	FIERATEX SA (CR)	0.38	-1.55% <b>Œ</b>
With the highest Transactions Value	Value (thou. €)	change	With the highest Transactions Volume	Volume	change
PIRAEUS FINANCIAL HOLD (CR)	24,183.61	1.15% #	PIRAEUS FINANCIAL HOLD (CR)	6,226,691	1.15% #
NATIONAL BANK (CR)	12,685.52	-1.14% Œ	EUROBANK HOLDINGS (CR)	6,009,967	-0.34% Œ
EUROBANK HOLDINGS (CR)	10,711.27	-0.34% Œ	ALPHA SERVICES HOLD (CR)	5,211,058	-1.09% Œ
ALPHA SERVICES HOLD (CR)	8,511.18	-1.09% Œ	NATIONAL BANK (CR)	1,741,096	-1.14% Œ
MYTILINEOS (CR)	6,516.47	-0.22% Œ	INTRALOT (CR)	856,900	3.55% #
OPAP (CR)	6,189.68	2.58% #	CPI SA (CR)	509,487	15.63% #
JUMBO SA (CR)	5,117.09	1.68% #	ATHENS INTL AIRPORT (CR)	507,948	-0.93% Œ
ATHENS INTL AIRPORT (CR)	4,336.44	-0.93% Œ	QUALITY & RELIABILITY SA (CR)	455,801	-6.03% Œ
OTE (CR)	4,097.22	1.04% #	ELLAKTOR (CR)	442,796	-0.38% Œ
PPC (CR)	3,720.58	1.48% #	OPAP (CR)	371,848	2.58% #

Note: Stocks that are not included in the "Under Supervision" category, and the transactions value is more than 10,000 €.

# **Derivatives Summary**

	Number of Trades	Volume	Open Interest
Index Futures	118	310	6,510
FTSE/Athex Banks	0	0	1,384
FTSE/Athex Large Cap	118	310	4,996
MSCI GREECE REBASED	0	0	130
Stock Futures	1,032	15,260	504,499
ADMIE (IPTO) HOLDING S.A. (CR)	22	157	28,495
AEGEAN AIRLINES (CR)	9	11	5,230
ALPHA SERVICES HOLD (CR)	239	8,468	187,148
ATHENS INTL AIRPORT (CR)	8	55	626
AUTOHELLAS SA (CR)	0	0	236
AVAX S.A. (CR)	0	0	895
CC HBC AG (CR)	0	0	60
CENERGY HOLDINGS (CB)	21	196	4,943
ELLAKTOR (CR)	50	306	5,113
ELVALHALCOR (CR)	6	13	4,236
EUROBANK HOLDINGS (CR)	51	398	43,519
EYDAP S.A. (CR)	2	7	4,305
FOURLIS (CR)	0	0	1,124
GEK TERNA (CR)	31	256	15,668
HELLENIC EXCHANGES-A.S.E. (CR)	68	442	8,994
HELLENIQ ENERGY (CR)	29	131	5,746
INTRACOM HOLDINGS (CR)	36	105	8,253
INTRAKAT (CR)	0	0	2,625
JUMBO SA (CR)	1	1	487
LAMDA DEVELOPMENT SA (CR)	7	57	5,933
MIG (CR)	0	0	97
MOTOR OIL (CR)	0	0	386
MYTILINEOS (CR)	37	96	4,487
NATIONAL BANK (CR)	80	944	14,922
OPAP (CR)	1	1	899
OPTIMA BANK (CR)	3	3	35
OTE (CR)	6	41	7,196
P.P.A. S.A. (CR)	13	26	115
PIRAEUS FINANCIAL HOLD (CR)	139	2,803	78,968
PPC (CR)	30	121	29,736
QUEST HOLDINGS (CR)	0	0	193
TERNA ENERGY (CR)	101	477	28,364
TITAN CEMENT (CB)	1	2	164
VIOHALCO SA/NV (CB)	41	143	5,301
Index Options	6	61	739
FTSE/Athex Large Cap	6	61	739
Stock Options	0	0	696
ALPHA SERVICES HOLD (CR)	0	0	0
NATIONAL BANK (CR)	0	0	354
OPAP (CR)	0	0	92
OTE (CR)	0	0	71
PIRAEUS FINANCIAL HOLD (CR)	0	0	30
PPC (CR)	0	0	149
Total Derivatives Traded	1,156	15,631	512,444

Year: 145 Trading Day No: 61

Thursday, 28 March, 2024

Main Market - I			2023 Dividend [2]	Right	ote 3	Shares	Closing price	% change	Previous closing price/date	Open price	Price Price L min max p	price price			P/E after ta	ax Year	Volume	muucs i	ransactions Value[8]	Company Mkt Value (thou. €		ow Year high	
2,352,839,697 0.290	High L	iquidi	ity Class																				
			07/04/2008	18/04/2017		ALPHA SERVICES HOLD (CR)	1.63	-1.09 <b>Œ</b>	1.648 27/03/2024	1.648	1.626 1.65	1.63	1.633 22709@1.63	6970@1.63			5,211,058	2,738	8,511,177.8	6 3,835,128.71	1.524	1.79	30101010
36,353,868 1.00		(0.025)	10/07/2023	21/08/2023		AUSTRIACARD (CB)	6.4	-2.29 Œ	6.55 27/03/2024	6.55	6.4 6.6	6.4	6.501 340@6.40	200@6.45			9,601	96	62,416.0	7 232,664.76	5.8	6.8	10101010
48,624,764 0.080	0.46	0.65	24/04/2023	05/12/2022		AUTOHELLAS SA (CR)	13.3	$0.30\mathbf{p}$	13.26 27/03/2024	13.26	13.22 13.4	13.3	13.29 100@13.26	120@13.44			7,341	131	97,559.9	4 646,709.36	12.78	13.98	4020104
190,162,681		0.05	19/06/2023	07/12/2016		CENERGY HOLDINGS (CB)	7.15	$0.28\mathbf{p}$	7.13 27/03/2024	7.13	7.13 7.26	7.15	7.196 496@7.14	71@7.17			160,768	434	1,156,846.9	6 1,359,663.17	6.71	7.67	5020201
372,977,222 6.70	0.71	0.78	25/05/2023	29/04/2013		CC HBC AG (CR)	29.5	$0.44\mathrm{p}$	29.37 27/03/2024	29.25	29.25 29.57	29.5	29.442 2@29.44	6928@29.50			10,252	106	301,840.6	411,002,828.05	25.66	29.67	4510102
3,716,479,777 0.220			02/05/2008	20/05/2019		EUROBANK HOLDINGS (CR)	1.782	-0.34 Œ	1.788 27/03/2024	1.78	1.77 1.7905	1.782	1.782 40381@1.78	6831@1.78			6,009,967	3,916	10,711,266.4	5 6,622,766.96	1.599	1.957	3010101
305,635,185 2.18	0.1	0.3	0.3 10/01/2024	01/10/2003		HELLENIQ ENERGY (CR)	8.34	-2.11 <b>Œ</b>	8.52 27/03/2024	8.55	8.34 8.55	8.34	8.42 1146@8.32	1260@8.37			246,024	1,193	2,071,489.9	6 2,548,997.44	7.03	8.64	6010102
83,600,000 0.760			03/07/2007	17/07/2023		INTRACOM HOLDINGS (CR)	3.665	-0.41 Œ	3.68 27/03/2024	3.675	3.64 3.74	3.665	3.68 880@3.66	564@3.67			64,750	270	238,301.3	5 306,394.00	3.14	4.335	1010101
160,523,985 0.300			12/08/2008	30/12/2022		INTRAKAT (CR)	5.38	-0.55 Œ	5.41 27/03/2024	5.45	5.3 5.45	5.38	5.355 776@5.37	8800@5.38			347,286	459	1,859,706.9	4 863,619.04	4.46	5.64	5010101
136,059,759 0.880	0.77	0.322	19/03/2024	05/03/2014		JUMBO SA (CR)	26.7	1.68 <b>p</b>	26.26 27/03/2024	26.26	26.16 26.74	26.7	26.59 9951@26.70	1633@26.72			192,443	1,041	5,117,088.0	4 3,632,795.57	24.44	28.08	4040101
176,736,715 0.300			30/05/2007	27/11/2019		LAMDA DEVELOPMENT SA (CR)	6.75	0.37 p	6.725 27/03/2024	6.72	6.68 6.775	6.75	6.71 63@6.74	5891@6.75			229,266	815	1,538,322.9	5 1,192,972.83	6.68	7.31	3510101
107,222,688 0.440	(0.5667)	0.2	20/06/2023	16/03/2022		QUEST HOLDINGS (CR)	5.88	1.21 p	5.81 27/03/2024	5.82	5.78 5.92	5.88	5.85 1134@5.87	2000@5.90			72,478	225	424,022.4	5 630,469.41	5.1	6.25	1010101
78,325,475		0.6	28/06/2023	23/07/2019		TITAN CEMENT (CB)	26.55	¬	26.55 27/03/2024	26.35	26.1 26.6	26.55	26.459 8@26.50	47@26.55			20,634	166	545,950.1	5 2,079,541.36	20.9	26.7	5010103
120,528,771 1.60				10/11/2023		TRADE ESTATES REIC (CR)	1.678	-0.36 Œ	1.684 27/03/2024	1.688	1.672 1.688	1.678	1.678 143@1.67	500@1.68			30,740	53	51,584.5	0 202,247.28	1.626	1.788	3510204
259,189,761	0.1	0.12	19/06/2023	26/02/2016		VIOHALCO SA/NV (CB)	5.51	-1.61 <b>Œ</b>	5.6 27/03/2024	5.65	5.5 5.65	5.51	5.55 193@5.52	8@5.53			137,163	533	761,304.3	1 1,428,135.58	5.28	6.58	551020
148,321,516 0.300		0.07	19/06/2023	22/01/2020		AVAX S.A. (CR)	1.588	-1.37 Œ	1.61 27/03/2024	1.61	1.588 1.614	1.588	1.596 1130@1.59	1000@1.60			62,203	140	99,262.5	9 235,534.57	1.58	1.884	501010
232,000,000 2.12	0.0854	0.0682	0.0582 04/10/2023	19/06/2017		ADMIE (IPTO) HOLDING S.A. (CR)	2.265	-0.88 Œ	2.285 27/03/2024	2.265	2.245 2.29	2.265	2.27 1567@2.26	1488@2.27		2022	218,350	359	495,573.5	2 525,480.00	2.12	2.425	6510101
90,167,100 0.500			03/06/2019	24/05/2021		AEGEAN AIRLINES (CR)	12.54	0.16 <b>p</b>	12.52 27/03/2024	12.62	12.34 12.62	12.54	12.475 10@12.50	167@12.56			58,063	703	724,317.0	8 1,130,695.43	11.08	12.96	4050101
103,423,291 0.570			01/08/2011	23/08/2023		GEK TERNA (CR)	16.88	0.48 p	16.8 27/03/2024	16.86	16.78 17.1	16.88	16.923 7877@16.88	157@16.90			181,153	729	3,065,722.5	0 1,745,785.15	12.98	17.1	5010101
382,000,000 2.48			20/07/2015	12/12/2001		PPC (CR)	11.63	1.48 p	11.46 27/03/2024	11.46	11.46 11.69	11.63	11.594 50@11.60	5368@11.63			320,900	1,207	3,720,580.4	5 4,442,660.00	11.18	12.67	6510101
300,000,000 1.00				07/02/2024		ATHENS INTL AIRPORT (CR)	8.5	-0.93 Œ	8.58 27/03/2024	8.58	8.5 8.58	8.5	8.537 40500@8.50	4@8.50			507,948	1,139	4,336,435.9	3 2,550,000.00	8.5	9.56	5020606
914,715,153 1.00			16/05/2008	29/08/2018		NATIONAL BANK (CR)	7.256	-1.14 Œ	7.34 27/03/2024	7.34	7.246 7.378	7.256	7.286 109@7.25	500@7.26			1,741,096	3,521	12,685,521.9	0 6,637,173.15	6.222	7.498	3010101
11,250,000 0.520	0.0405	0.08	07/08/2023	09/11/2015		EKTER SA (CR)	3.95	0.25 p	3.94 27/03/2024	4	3.92 4	3.95	3.966 550@3.95	136@3.98			24,295	194	96,353.0	8 44,437.50	3.85	4.57	5010101
375,241,586 0.390	0.03	0.06	26/06/2023	14/07/2006		ELVALHALCOR (CR)	1.962	-0.41 Œ	1.97 27/03/2024	1.972	1.962 1.996	1.962	1.973 30050@1.96	200@1.98			94,126	339	185,717.2	2 736,223.99	1.872	2.435	5510201
348,192,005 0.040			05/07/2011	16/07/2021		ELLAKTOR (CR)	2.63	-0.38 Œ	2.64 27/03/2024	2.615	2.59 2.65	2.63	2.63 1750@2.61	202000@2.64			442,796	676	1,164,353.1	9 915,744.97	2.42	2.84	5010101
60,348,000 0.420	0.1515	0.1565	14/06/2023	04/08/2021		HELLENIC EXCHANGES-A.S.E. (CR)	5.46	0.18 p	5.45 27/03/2024	5.52	5.45 5.52	5.46	5.487 4578@5.45	300@5.47			107,714	410	591,044.4	5 329,500.08	5.18	5.92	3020201
106,500,000 0.600	0.28	0.02	13/09/2023	13/09/2021		EYDAP S.A. (CR)	5.97	0.34 p	5.95 27/03/2024	5.99	5.91 5.99	5.97	5.953 1270@5.90	1537@5.97			35,827	201	213,261.2	4 635,805.00	5.38	6.15	6510203
604,095,621 0.300			30/05/2013	10/10/2023		INTRALOT (CR)	1.168	3.55 p	1.128 27/03/2024	1.128	1.128 1.176	1.168	1.16 3290@1.16	2000@1.17			856,900	505	994,237.3	9 705,583.69	1.046	1.264	4050102
110,782,980 0.750	0.9054	1.6299	0.4091 18/12/2023	04/11/2013		MOTOR OIL (CR)	27.62	1.39 p	27.24 27/03/2024	27.1	27.1 27.74	27.62	27.445 486@27.56	345@27.62			72,897	858	2,000,680.2	0 3,059,825.91	23.56	28	6010102
142,891,161 0.970	0.4341	1.24	27/06/2023	07/07/2017		MYTILINEOS (CR)	35.76	-0.22 <b>Œ</b>	35.84 27/03/2024	35.6	35.6 36.16	35.76	35.84 1806@35.72	461@35.88			181,821	1,902	6,516,469.4	6 5,109,787.92	35.12	39.56	6510200
370,062,741 0.300	0.6	1	1.0018 02/11/2023	19/06/2023		OPAP (CR)	16.68	2.58 p	16.26 27/03/2024	16.31	16.28 16.8	16.68 1	16.646 3329@16.67	1875@16.69			371,848	2,035	6,189,678.0	7 6,172,646.52	15.32	17.35	4050102
418,002,013 2.83		0.5888	05/07/2023			OTE (CR)	13.67		13.53 27/03/2024		13.47 13.72		13.63717496@13.67	7444@13.68			300,453	1,024		1 5,714,087.52			1510201
1,250,367,223 0.930			16/05/2008			PIRAEUS FINANCIAL HOLD (CR)	3.876	1-	3.832 27/03/2024		3.8 3.928		3.884 39606@3.86	10282@3.88			6,226,691	5,490		9 4,846,423.36			3010101
66,850,563 0.780	0.1493	0.1495	09/05/2023			GR. SARANTIS S.A. (CR)	11.74		11.6 27/03/2024		11.54 11.96		11.844 135@11.74	500@11.90			44,565	224		4 784,825.61	8.18		4520102
118,105,090 0.300		0.3798	26/06/2023			TERNA ENERGY (CR)	18.02		17.74 27/03/2024	17.96			18.04 823@18.01	53@18.03			147.556	893		0 2,128,253.72		18.42	6510101
73,694,142 3.45				04/10/2023		OPTIMA BANK (CR)	8.24		7.9 27/03/2024	7.9			8.094 650@8.14	100@8.25			119,561	443		5 607,239.73			3010101

Year: 145 Trading Day No: 61 Thursday, 28 March, 2024

Number of Dutstanding Securities Nominal Value			Date of Last Coupon Dividend [2] Right Note	• Shares	Closing price	% change	Previous closing price/date	Open price	Price Price Last Av min max price price	J [7]	Last Ask [7]	P/E after ta	x Year	Volume	Trades Transac Value		Company Mk Value (thou. €		r low Yea hig	
Main Market - I	Medium I	_iquid	dity Class																	
13,126,020 0.660	0.1163 0.11	58	26/07/2023 04/09/2020	- AS COMPANY SA (CR)	2.67	-0.37 Œ	2.68 27/03/2024	2.53	2.53 2.67 2.67	2.636 195@2.65	664@2.67			845	11	2,227.60	35,046.47	2.32	2.68	404010
3,114,144 0.360	0.3427 0.230	04	29/05/2023 02/06/2020	- ALPHA TRUST HOLDINGS (CR)	7.25	¬	7.25 27/03/2024	7.1	7.1 7.25 7.25	7.148 400@7.15	500@7.50			6,800	25	18,606.30	22,577.54	5.9	7.25	302020
243,164,193 0.300			30/12/2021 05/12/2023	- ATTICA HOLDINGS (CR)	2.39	-0.42 Œ	2.4 27/03/2024	2.36	2.35 2.42 2.39	2.372 2734@2.35	200@2.39			12,728	39	30,188.33	581,162.42	1.86	2.46	405010
155,154,947 0.040			01/07/2008 21/02/2020	- AVE (CR)	0.502	¬	0.502 27/03/2024			100@0.500	100@0.500						77,887.78	0.428	0.542	403010
35,764,593 2.10	0.075 0.10	46	02/05/2023 25/11/2019	- BRIQ PROPERTIES (CR)	1.93	0.78 <b>p</b>	1.915 27/03/2024	1.92	1.92 1.94 1.93	1.929 2055@1.93	1500@1.94			32,883	52	53,425.61	69,025.66	1.865	1.985	351020
101,123,806 0.360			22/07/2010 28/06/2011	- CENTRIC HOLDINGS (CR)	0.43	¬	0.43 27/03/2024	0.43	0.426 0.443 0.43	0.432 230@0.430	1750@0.438			66,726	60	28,843.61	43,483.24	0.36	0.465	402030
784,500 10.00	0.3	0.25	508 30/11/2023 31/07/2018	- CNL CAPITAL (CR)	7.45	-0.67 Œ	7.5 27/03/2024	7.45	7.4 7.5 7.45	7.468 100@7.40	100@7.50		2022	541	10	4,040.40	5,844.53	7.4	9	302020
10,567,700 0.300			06/10/2005 13/02/2002	- CPI SA (CR)	0.932	15.63 <b>p</b>	0.806 27/03/2024	0.83	0.806 0.99 0.932	0.904 2000@0.926	2000@0.940			509,487	764 4	60,407.75	9,849.10	0.606	0.99	101020
18,680,300 0.050			06/07/2022	- DIMAND (CR)	9.88	-0.40 Œ	9.92 27/03/2024	9.92	9.82 9.92 9.88	9.911 100@9.74	269@9.88			6,160	48	51,050.70	184,561.36	9.72	10.95	351010
54,200,000 0.075	0.035 0.0	74	18/07/2023 23/11/2021	- EPSILON NET (CR)	9.6	1.05 <b>p</b>	9.5 27/03/2024	9.48	9.48 9.74 9.6	9.576 595@9.48	500@9.60			36,149	245 34	16,167.20	520,320.00	8.8	11.18	101010
52,131,944 1.00	0.1102 0.1	11	29/06/2023 23/07/2019	- FOURLIS (CR)	4.25	-0.35 Œ	4.265 27/03/2024	4.25	4.205 4.25 4.25	4.24 34@4.22	1810@4.25			21,175	65	9,780.17	221,560.76	3.94	4.37	404010
48,003,921 0.400			30/08/1993 26/06/2023	- IDEAL HOLDINGS (CR)	6.28	-0.95 Œ	6.34 27/03/2024	6.35	6.19 6.35 6.28	6.265 160@6.22	1736@6.28			19,844	78 1:	4,325.78	301,464.62	5.95	6.78	101020
167,868,482 0.300			20/08/2007 28/11/2022	- LAVIPHARM SA (CR)	0.886	0.23 p	0.884 27/03/2024	0.884	0.87 0.902 0.886	0.88 1954@0.886	300@0.894			132,168	164 1	16,264.81	148,731.48	0.76	0.96	201030
4,740,000 0.860			14/03/2003	- LOGISMOS S.A. (CR)	1.33	¬	1.33 27/03/2024			100@1.21	505@1.33		2022				6,304.20	1.13	1.36	101010
17,120,280 0.940	0.06		27/06/2022 26/06/2023	- LOULIS FOOD (CR)	2.79	¬	2.79 27/03/2024	2.8	2.76 2.8 2.79	2.776 10@2.77	150@2.80			5,908	30	16,398.62	47,765.58	2.73	3.09	451020
4,419,616 1.58	0.15	31	10/07/2023 04/03/2015	- MEDICON S.A (CR)	3.07	-0.65 Œ	3.09 27/03/2024	3.1	3.02 3.1 3.07	3.025 14@3.03	367@3.07			2,443	40	7,390.84	13,568.22	2.99	3.49	201020
468,700	3.42 4.0	06	22/12/2023 21/05/2004	- MERMEREN KOMB. A.D. PR. (GDR)	45.4	¬	45.4 27/03/2024			100@43.00	50@45.00		2022				21,278.98	42.2	49.6	551020
31,317,025 0.400			26/04/2007 10/05/2023	- MIG (CR)	4.1		4.1 27/03/2024	4.03	4.03 4.1 4.1	4.079 74@4.07	5@4.10			1,495	30	6,097.87	128,399.80	4.03	4.9	302020
138,218,440 0.870			11/12/2023	- ORILINA PROPERTIES REIC (CR)	0.9	1.24 p	0.889 27/03/2024	0.893	0.88 0.917 0.9	0.899 125@0.890	200@0.900			41,816	117	37,589.19	124,396.60	0.875	0.9628	351020
87,127,162 0.500			08/06/2023 28/07/2021	- PREMIA (CR)	1.146	-0.69 <b>Œ</b>	1.154 27/03/2024	1.154	1.146 1.156 1.146	1.151 1000@1.13	1000@1.15			19,852	62	22,842.95	99,847.73	1.132	1.21	351020
24,586,446 0.230	0.0	04	03/07/2023 08/06/2022	- PROFILE SA (CR)	4.41	0.92 p	4.37 27/03/2024	4.37	4.36 4.45 4.41	4.421 100@4.39	50@4.44			37,755	85 10	56,907.20	108,426.23	3.96	4.81	101010
27,345,120 0.280			18/07/2005 26/02/2014	- QUALITY & RELIABILITY SA (CR)	1.325	-6.03 Œ	1.41 27/03/2024	1.385	1.32 1.46 1.325	1.374 3890@1.32	1230@1.37			455,801	786 63	26,104.59	36,232.28	0.6	1.62	101010
6,456,530 1.08	0.12 0.13	14	17/07/2023 02/08/2010	- SPACE HELLAS SA (CR)	7.94	0.51 p	7.9 27/03/2024	7.96	7.84 7.96 7.94	7.897 100@7.86	149@7.94			2,068	22	16,331.66	51,264.85	7.1	8.48	151010
17,190,046 0.300			16/11/1992 04/12/2023	- UNIBIOS (CR)	1.245	¬	1.245 27/03/2024	1.255	1.24 1.275 1.245	1.253 1300@1.24	1200@1.25			29,409	57	36,861.33	21,401.61	1.115	1.45	502040
13,000,000 0.650			01/08/2007 07/04/2000 509	93 AKRITAS SA (CR)	0.91	-1.09 Œ	0.92 27/03/2024	0.905	0.905 0.91 0.91	0.908 92@0.910	5@0.930			83	10	75.39	11,830.00	0.78	1.33	501010
32,413,681 0.370			15/07/2009 11/05/2000	- ALUMIL (CR)	2.69	0.37 p	2.68 27/03/2024	2.69	2.69 2.7 2.69	2.696 200@2.68	3020@2.70			2,960	21	7,981.40	87,192.80	2.6	3.18	551020
3,576,883 3.44	0.5109		30/10/2023 19/07/2022	- ANDROMEDA SA (CR)	6.88	-0.29 Œ	6.9 27/03/2024	6.96	6.84 7.02 6.88	6.952 34@6.88	25@6.92	3.80	2023	1,538	17	10,692.40	24,608.96	6.42	7.18	302040
18,810,000 0.400			08/07/2010 14/11/2007	- VARVERIS - MODA BAGNO SA (CR	3.32	-1.19 <b>Œ</b>	3.36 27/03/2024	3.08	3.08 3.42 3.32	3.314 100@3.30	326@3.40			180	5	596.60	62,449.20	1.9	3.44	404010
23,986,500 1.04			26/06/2009 28/08/2023	- BIOKARPET S.A.(CR)	2.65	-0.38 Œ	2.66 27/03/2024	2.71	2.65 2.71 2.65	2.67 4@2.65	766@2.70			1,174	10	3,134.80	63,564.23	2.65	3.13	501010
24,060,000 0.300	0.055 0.0	75	25/04/2023 01/07/2019		1.78	-0.84 <b>Œ</b>	1.795 27/03/2024	1.75	1.75 1.78 1.78	1.754 300@1.75	967@1.78		2022	7,738	9	13,573.75	42,826.80	1.69	1.95	502050
15,878,748 0.480			10/07/2006 22/03/2004		4.66		4.66 27/03/2024	4.64	4.53 4.67 4.66	4.624 100@4.65	429@4.66			4,956		22,916.66	73,994.97	3.07	4.81	501010
34,720,000 0.310			16/06/2010 01/08/2007		0.344	-2.55 <b>(F</b>	0.353 27/03/2024	0.347	0.344 0.359 0.344	0.345 314@0.344	100@0.358			6,015	13	2,077.18	11,943.68	0.321	0.396	402020
13,673,200 0.420			18/07/2008 26/07/2001		1.82		1.79 27/03/2024	1.82	1.77 1.87 1.82	1.81 250@1.79	462@1.82			15,368		27,817.38	24,885.22	1.2		451020
18,410,839 1.00	0.262 0.20		23/08/2023 10/09/2010		2.55	•	2.55 27/03/2024	2.53	2.53 2.57 2.55	2.543 190@2.53	10@2.57			1,195	8	3,039.25	46,947.64	2.45		551020
3,307,500 0.210			13/10/2023 30/11/2022		5.35		5.05 27/03/2024	5.3	5.2 5.4 5.2	5.34 5@5.05	150@5.20		2022	87	5	464.60		4.7		40204
23,828,130 0.500	_		18/07/2022 17/02/2009		2.66	•	2.65 27/03/2024	2.7	2.58 2.7 2.66	2.619 300@2.62	177@2.66		2022	11,490	Ü	30,092.75		2.25		601010
19,864,886 5.60	0.672 0.6		20/04/2023 02/07/2008	. ,	15.5	•	15.4 27/03/2024	15.6		15.492 20@15.45	958@15.60			1,951			307,905.73		15.85	301010

Hellenic Exchanges – Athens Stock Exchange S.A. Sales & Business Development Division

Section 2, 2/4

Number of Outstanding Securities Nominal Value		idends [1] 2022 20	Date of Last Coupon D23 Dividend [2] Right	Note	Shares	Closing price	% change	Previous closing price/date	Open price	Price Price Last Av min max price price		Last Ask [7]	P/E after ta	<sub>ax</sub> Year	Volume	Trades		Company Mkt Value (thou. €)		low Yea high	
26,730,187 0.520	0.1	0.12	29/06/2023 01/08/2017		ELTON SA (CR)	2.02	1.00 p	2 27/03/2024	2.02	1.98 2.03 2.02	2.004 200@2.00	634@2.03			4,565	27	9,147.06	53,994.98	1.93	2.36	50205010
30,000,000 0.050	0.09	0.1	09/06/2023 11/06/2020		ENTERSOFT (CR)	7.84	-0.25 <b>Œ</b>	7.86 27/03/2024	7.86	7.84 7.88 7.84	7.856 5079@7.84	200@7.86			10,539	28	82,790.38	235,200.00	5.68	8.1	10101015
36,300,000 1.12	0.2186		14/09/2022 12/12/2007		THESSALONIKA WATER & SEWERAGE	3.46	$0.58\mathbf{p}$	3.44 27/03/2024	3.46	3.38 3.47 3.46	3.408 5@3.44	50@3.46			6,266	30	21,356.76	125,598.00	3.22	3.58	65102030
15,083,480 0.150			02/06/2010 29/01/2024		EUROCONSULTANTS S.A. (CR)	1.275	<sup>2.41</sup> p	1.245 27/03/2024	1.255	1.255 1.285 1.275	1.276 1335@1.26	4172@1.28			20,499	48	26,146.74	19,231.44	1.1	1.325	50205020
114,320,400 0.100	0.01		26/11/2021 05/08/2019		IKTINOS HELLAS SA (CR)	0.5	-0.79 Œ	0.504 27/03/2024	0.515	0.499 0.515 0.5	0.503 1500@0.499	1838@0.504			60,363	67	30,340.34	57,160.20	0.439	0.599	5010103
8,636,132 0.450		0.02	17/07/2023 13/10/2014		ILYDA S.A. (CR)	1.845	-2.12 <b>Œ</b>	1.885 27/03/2024	1.885	1.805 1.885 1.845	1.84 21@1.82	795@1.85		2022	14,545	59	26,764.76	15,933.66	1.29	2.02	1010101
2,566,836 0.100	0.016	0.016	03/07/2023 09/01/2007		INTERWOOD-XYLEMPORIA (PR)	0.36	7	0.36 27/03/2024			350@0.254	5029@0.360						12,434.60	0.276	0.398	5010102
34,986,430 0.100			25/07/2008 23/02/2010		INTERWOOD-XYLEMPORIA (CR)	0.329	$0.30\mathbf{p}$	0.328 27/03/2024	0.339	0.319 0.339 0.328	0.329 500@0.325	2080@0.328			78,970	42	25,955.72	12,434.60	0.315	0.41	5010102
18,567,912 0.590	0.24		05/07/2023 26/01/2021		INTERLIFE G.C.I.(CR)	4.92	-0.41 <b>Œ</b>	4.94 27/03/2024	4.94	4.88 4.94 4.92	4.903 350@4.89	1022@4.92		2022	929	19	4,555.03	91,354.13	4.81	5.3	3030202
8,424,900 0.500			12/07/2010 04/07/2019		INTERTECH SA (CR)	1.38	-1.43 Œ	1.4 27/03/2024	1.395	1.355 1.4 1.38	1.378 50@1.36	1000@1.39		2022	2,545	18	3,507.79	11,626.36	1.26	1.485	5020501
19,804,134 0.150			01/07/2004 06/11/2017		KEKROPS SA (CR)	1.565	2.29 p	1.53 27/03/2024	1.56	1.55 1.575 1.57	1.566 900@1.55	300@1.57		2022	1,670	9	2,615.88	30,993.47	1.505	1.965	3510101
40,219,218 0.260			29/08/2022 10/06/2019		KLOUKINAS - LAPPAS SA (CR)	1.49	$^{0.68}\mathrm{p}$	1.48 27/03/2024	1.48	1.48 1.525 1.49	1.495 1270@1.49	100@1.52			14,051	39	21,006.97	59,926.63	1.425	1.825	5010101
11,510,102 0.890			24/06/2005 06/10/1999		NAFPAKTOS TEXTILE (CR)	1.13	4.63 p	1.08 27/03/2024	1.08	1.04 1.13 1.13	1.072 100@1.09	502@1.13			27,797	85	29,791.18	13,006.42	0.945	1.34	5510102
21,224,340 0.420	0.02		06/09/2022 25/04/2006		KORDELLOS BROS SA (CR)	0.59	-1.01 <b>Œ</b>	0.596 27/03/2024	0.582	0.58 0.59 0.59	0.58 1024@0.580	480@0.590		2022	6,496	13	3,770.28	12,522.36	0.568	0.684	5510201
33,065,136 0.380	0.2001	0.2004	24/08/2023 16/09/2013		KRI-KRI S.A. (CR)	11.7	-1.68 <b>Œ</b>	11.9 27/03/2024	11.8	11.55 11.8 11.7	11.695 40@11.60	2844@11.70		2022	10,982	43	128,429.45	386,862.09	9.58	12.3	4510202
7,595,160 0.600			10/09/2019 18/08/2010		KIRIAKOULIS SHIPPING SA (CR)	1.635	9.00 p	1.5 27/03/2024	1.54	1.5 1.65 1.635	1.609 5250@1.58	840@1.64			51,252	153	82,441.60	12,418.09	0.95	1.65	405010
6,200,000 0.500			22/06/2010 01/11/1995		MINERVA KNITWEAR (CR)	0.645	0.78 <b>p</b>	0.64 27/03/2024	0.645	0.645 0.65 0.65	0.646 1000@0.610	990@0.650			50	2	32.28	3,999.00	0.51	0.98	4020402
5,939,268 0.620			10/07/2003 03/01/2002		LANAKAM SA (CR)	1.07	1.91 p	1.05 27/03/2024	1.07	1.07 1.07 1.07	1.07 180@0.990	200@1.07			43	1	46.01	6,355.02	0.945	1.18	4040102
9,819,370 0.500			14/08/2007 09/01/2004		MATHIOS REFRACTORY SA (CR)	1.16	7	1.16 27/03/2024			200@1.06	89@1.17						11,390.47	1	1.3	5510100
30,150,000 0.360	0.0401	0.0908	15/06/2023 25/04/2019		MOTODYNAMICS S.A. (CR)	3.08	0.33 <b>p</b>	3.07 27/03/2024	3.08	3.06 3.15 3.08	3.113 171@3.08	3785@3.14			9,257	43	28,818.06	92,862.00	2.91	3.34	4040103
43,200,000 1.00	0.0824		07/09/2022 13/09/2023		MPLE KEDROS (CR)	3.37	$0.60\mathrm{p}$	3.35 27/03/2024	3.32	3.32 3.37 3.37	3.339 100@3.37	2000@3.40			7,400	43	24,705.00	145,584.00	3.2	3.37	3510200
2,160,524 0.670			03/12/2018 23/11/1999		N. LEVENTERIS (PR)	0.33		0.33 27/03/2024			1400@0.316	132@0.350		2022				3,841.93	0.26	0.41	5510201
25,000,000 2.00	0.628	1.04	07/08/2023 08/08/2003		P.P.A. S.A. (CR)	28.8	2.86 p	28 27/03/2024	28.1	27.85 28.8 28.8	28.368 5@28.35	277@28.80		2022	12,231	242	346,970.85	720,000.00	23	28.8	5020606
4,971,466 1.46			04/07/2007 08/10/2003		PAIRIS SA (CR)	1.345		1.345 27/03/2024	1.345	1.345 1.35 1.35	1.345 145@1.27	1148@1.35			1,510	4	2,031.00	6,686.62	1.04	1.71	5020303
27,098,594 0.540	0.05	0.0401	0.0302 04/12/2023 14/01/2021		PAPOUTSANIS (CR)	2.44	2.52 <b>p</b>	2.38 27/03/2024	2.38	2.37 2.44 2.44	2.413 28@2.44	1000@2.45	16.20	2023	11,443	55	27,608.87	66,120.57	2.2	2.5	4520102
7,070,400 0.930	0.3242	0.2593	03/07/2023 06/05/2016		PETROPOULOS PETROS (CR)	9.42	1.29 p	9.3 27/03/2024	9.4	9.36 9.46 9.44	9.409 250@9.32	94@9.44			5,315	38	50,006.62	66,603.17	9.06	10.65	5020601
43,741,452 0.660	0.2723	0.2629	0.0699 30/11/2023 01/11/1999		THRACE PLASTICS SA (CR)	4.15	-0.60 <b>Œ</b>	4.175 27/03/2024	4.17	4.14 4.19 4.15	4.158 119@4.14	1120@4.18			17,064	102	70,956.02	181,527.03	4.05	4.595	5020301
21,912,599 0.300		0.048	18/05/2023 23/02/2007		REVOIL (CR)	1.63	1.88 p	1.6 27/03/2024	1.615	1.56 1.63 1.63	1.593 250@1.61	636@1.63			6,414	42	10,218.10	35,717.54	1.56	1.94	6010102
13,582,223 1.35			24/06/2008 02/02/2016		SIDMA STEEL (CR)	2.09	1.46 p	2.06 27/03/2024	2.06	2.06 2.15 2.09	2.09 100@2.06	995@2.09			3,625	21	7,575.20	28,386.85	2.02	2.4	5510201
40,693,350 5.00			03/07/2006 26/05/2015		TECHNICAL OLYMPIC SA (CR)	2.85	-2.40 <b>Œ</b>	2.92 27/03/2024	2.92	2.81 2.93 2.85	2.835 954@2.83	35@2.85			28,451	153	80,666.35	115,976.05	2.63	3.05	4020201
3,048,000 0.300			06/07/2007 01/06/2021		TZIRAKIAN PROFIL (CR)	1.66	-4.87 <b>Œ</b>	1.745 27/03/2024	1.7	1.66 1.7 1.66	1.676 780@1.66	1111@1.73		2022	13,210	52	22,138.15	5,059.68	1.635	1.925	5510201
10,203,575 0.730			16/07/2007 18/10/1999		FIERATEX SA (CR)	0.38	-1.55 Œ	0.386 27/03/2024	0.378	0.37 0.38 0.38	0.376 400@0.371	70@0.380		2022	29,370	30	11,047.40	3,877.36	0.357	0.538	5510102
8,340,750 1.16			25/06/2009 17/09/2018		HAIDEMENOS SA (CR)	0.72	-1.37 <b>Œ</b>	0.73 27/03/2024	0.715	0.715 0.72 0.72	0.72 34@0.720	310@0.735		2022	811	7	583.87	6,005.34	0.62	0.92	5020503
Main Market - L	ow Li	iauidit	v Class																		
14,000,000 1.95		0.26	19/07/2023 26/03/2024		ALPHA REAL ESTATE (CR)	8.24	1.23 p	8.14 27/03/2024	8.16	8 8.24 8.24	8.104 10@8.20	100@8.28			1,712	24	13,873.68	115,360.00	7.68	11.75	3510101
50,014,177 0.050			04/06/2008 27/03/2023			10.95	•	11.35 27/03/2024	11.05	10.7 11.35 11.35	10.945 20@11.05	272@11.35			693	25	.,	547,655.24	10.7	12	3010101
11,869,224 0.540	0.136	0.15	03/07/2023 30/08/2019		FLEXOPACK SA (CR)	8.1	5.52 <b>Q</b>	8.1 27/03/2024	8.2	8.2 8.2 8.2	8.2 25@7.90	1350@8.20			50	1	410.00		7.55	8.65	5020303
10,500,000 4.00	0.29	0.13	16/05/2023 02/08/2016		• ,	6.45	-2.27 <b>Œ</b>		6.65	6.45 6.7 6.45	6.58 1549@6.45	51@6.60		2023	2,906	27	19,122.45		6.3	6.9	3510200
10,300,000 4.00	0.29	U.S	10/03/2023 02/08/2010		INTERCONTINENTAL (CR)	0.43	-2.21 <b>U</b> E	0.0 27/03/2024	0.03	0.40 0.7 0.45	0.30 1347@0.43	31@0.00	11.08	2023	2,700	21	17,122.43	01,123.00	0.3	0.9	331020

Hellenic Exchanges – Athens Stock Exchange S.A. Sales & Business Development Division Section 2, 3/4

Year: 145 Trading Day No: 61 Thursday, 28 March, 2024

Number of Outstanding Securities Nominal Value		ridends [1] 2022 2	Date of Las 023 Dividend [2]	st Coupon Right	Note	Shares	Closing price	% change	Previous closing price/date	Open price	Price Price Last Avg min max price price		Last Ask [7]	P/E after tax	Year	Volume Tr	ades Tran V		Company Mkt /alue (thou. €)		ow Yea hig	
10,500,000 0.950			24/06/2008	3 21/07/2023		MEVACO SA (CR)	3.88	7	3.88 27/03/2024	3.92	3.92 3.92 3.92	3.92 20@3.88	187@3.96		2022	50	1	196.00	40,740.00	3.62	4.32	5510201
57,434,884 1.17			05/06/2008	3 12/06/2009		REDS S.A. (CR)	2.33	-0.85 <b>(</b>	2.35 27/03/2024	2.28	2.27 2.33 2.33	2.303 1000@2.28	2211@2.34			1,987	4	4,575.49	133,823.28	2.25	2.5	3510101
205,177,538 0.500	0.02	0.03	23/06/2023	3 28/12/2023		TRASTOR REAL EST. INV. CO.(CR)	1.21	¬	1.21 27/03/2024	1.16	1.16 1.26 1.25	1.236 189@1.16	70@1.26			51	4	63.06	248,264.82	1.1	1.42	3510200
15,300,000 0.300			30/07/2009	9 13/12/1999		ATTICA PUBLICATIONS SA (CR)	0.378	¬	0.378 27/03/2024				690@0.380						5,783.40	0.292	0.414	4030103
6,325,000 0.600	0.19	0.153	03/07/2023	3 17/02/2014		VOYATZOGLOU (CR)	2.32	¬	2.32 27/03/2024			90@2.28	299@2.46						14,674.00	2.2	2.7	5020501
15,000,000 0.300			06/07/2007	7 18/07/2000		DAIOS PLASTICS SA (CR)	3.8	¬	3.8 27/03/2024				300@3.50						57,000.00	3.18	4.18	5020301
86,735,980 0.310			06/07/2009	9 07/09/2023		ATHENS MEDICAL CENTER SA (CR)	1.745	¬	1.745 27/03/2024	1.78	1.735 1.785 1.77	1.744 50@1.74	97@1.77			1,338	12	2,332.89	151,354.29	1.725	2.03	2010102
2,760,000 11.83	11	11.8	14/06/2023	3 16/07/1990		KARELIA (CR)	340	-0.58 <b>q</b>	E 342 27/03/2024	340	340 340 340	340 12@340.00	2@342.00			23	3	7,820.00	938,400.00	330	350	4510301
6,700,000 0.800	0.047	0.047	23/08/2023	3 29/05/2014		MILLS KEPENOS (CR)	2.04	¬	2.04 27/03/2024			261@1.93	100@2.10		2022				13,668.00	1.96	2.26	4510202
18,017,472 0.360			09/09/2022	2 28/08/2017		KTIMA KOSTAS LAZARIDIS SA (CR)	1.79		1.79 27/03/2024			100@1.74	545@1.79						32,251.27	1.65	1.88	4510101
21,364,000 1.12		0.4	21/08/2023	3 08/03/2023		LAMPSA HOTEL SA (CR)	32	1.27 p	31.6 27/03/2024	31.4	31.4 32 32	31.989 36@32.00	200@34.00			166	6	5,310.20	683,648.00	28.4	32.4	4050102
32,188,050 1.04			21/07/2008	3 20/01/2000		MOUZAKIS (CR)	0.765		0.765 27/03/2024			150@0.750	2000@0.800						24,623.86	0.67	0.92	5510102
8,321,682 0.670			17/08/2007	7 23/11/1999		N. LEVENTERIS (CR)	0.376	6.82 p	0.352 27/03/2024	0.35	0.35 0.386 0.386	0.376 1000@0.356	5@0.386		2022	6,115	9	2,298.07	3,841.93	0.27	0.4	5510201
6,340,000 0.600	0.17	0.1	0.2 11/12/2023	3 11/01/2024		NAKAS MUSIC	2.8	2.94 p	2.72 27/03/2024	2.76	2.76 2.8 2.8	2.797 377@2.80	105@2.86			305	5	853.00	17,752.00	2.54	3.16	4040103
10,080,000 3.00	1.5	1.45	11/05/2023	3 27/08/2001		TPA SA (CR)	23	1.32 p	22.7 27/03/2024	22.7	22.7 23 22.9	22.925 30@22.70	246@22.90			636	15	14,580.40	231,840.00	21.2	23.5	5020606
27,379,200 0.980		0.45	01/08/2023	3 29/08/2022		CRETE PLASTICS SA (CR)	15.7	3.29 p	15.2 27/03/2024	15.8	15.3 15.8 15.3	15.738 50@15.40	81@15.70			160	3	2,518.00	429,853.44	14.4	16.4	5020301
				00/00/0004		PRODEA (CR)	7.35		7.35 27/03/2024			176@7.15	100@7.95					1	1,877,884.82	7	7.95	3510200
255,494,534 2.71	0.279	0.255	0.11 11/12/2023	3 30/09/2021		PRODEA (CR)																
4,181,450 0.500 Exchange Trac		unds (	21/08/2000 ETFs)	0 05/03/2002		FLOUR MILLS SARANTOPOULOS SA			1.07 27/03/2024			500@0.965							1,171.110			
4,181,450 0.500 Exchange Trac 934,675			21/08/2000	0 05/03/2002			34.61		1.07 27/03/2024 34.45 27/03/2024	34.46	34.3 34.61 34.61	500@0.965 34.502 32@34.50	6@34.61			2,287	43	78,905.70		0.965 31.58	38	
4,181,450 0.500 Exchange Trace 934,675 Surveillance		unds (	21/08/2000 ETFs) 	15/06/2016		FLOUR MILLS SARANTOPOULOS SA  ALPHA ETF FTSE Athex Large Cap		0.46 p	34.45 27/03/2024	34.46		34.502 32@34.50					43					1200
4,181,450 0.500 Exchange Trac 934,675		unds (	21/08/2000 ETFs) 	15/06/2016 16/01/2024		FLOUR MILLS SARANTOPOULOS SA	34.61	0.46 p	34.45 27/03/2024		34.3 34.61 34.61		6@34.61 1093@0.304 4000@0.047			2,287		78,905.70		31.58	38	1200 5020400
4,181,450 0.500 Exchange Trac 934,675 Surveillance 89,078,604 0.040		unds (	21/08/2000 ETFs) 07/07/2010 04/07/2007	15/06/2016 15/06/2016 0 16/01/2024 7 19/07/2006	 5160 4750	FLOUR MILLS SARANTOPOULOS SA  ALPHA ETF FTSE Athex Large Cap  FRIGOGLASS SA (CR)	34.61 0.304	0.46 p	34.45 27/03/2024  0.3 27/03/2024  0.047 27/03/2024			34.502 32@34.50 0.30310500@0.302	1093@0.304			2,287		78,905.70	27,079.90	31.58	38 0.44 0.067	1200 5020400 4020201
4,181,450 0.500 Exchange Trac 934,675 Surveillance 89,078,604 0.040 65,326,268 0.530		unds (	21/08/2000 ETFs) 07/07/2010 04/07/2007 04/08/2010	15/06/2016 15/06/2016 0 16/01/2024 7 19/07/2006 0 09/09/2002	5160 4750 5232	FLOUR MILLS SARANTOPOULOS SA  ALPHA ETF FTSE Athex Large Cap  FRIGOGLASS SA (CR)  SATO SA (CR)	34.61 0.304 0.047	0.46 p	34.45 27/03/2024  0.3 27/03/2024 0.047 27/03/2024	0.3		34.502 32@34.50 0.30310500@0.302 	1093@0.304 4000@0.047			2,287		78,905.70	27,079.90 3,070.33	31.58 0.256 0.027 0.178	38 0.44 0.067	5020400 4020201 4020202
4,181,450 0.500 Exchange Trace 934,675 Surveillance 89,078,604 0.040 65,326,268 0.530 13,191,620 0.620		unds (	21/08/2000 ETFs) 07/07/2010 04/07/2007 04/08/2010	15/06/2016 15/06/2016 0 16/01/2024 7 19/07/2006 0 09/09/2002 5 02/08/2010	5160 4750 5232	FLOUR MILLS SARANTOPOULOS SA  ALPHA ETF FTSE Athex Large Cap  FRIGOGLASS SA (CR)  SATO SA (CR)  YALCO - CONSTANTINOU (CR)  BIOTER SA (CR)	34.61 0.304 0.047 0.18	0.46 p	34.45 27/03/2024  0.03 27/03/2024  0.047 27/03/2024  0.18 27/03/2024	0.3	0.3 0.304 0.304	34.502 32@34.50  0.30310500@0.302 1000@0.162	1093@0.304 4000@0.047 1000@0.180			2,287	36	78,905.70 30,412.19 	27,079.90 3,070.33 2,374.49	31.58 0.256 0.027 0.178 0.2	0.44 0.067 0.208 0.436	1200 5020400 4020201 4020202 5010101
4,181,450 0.500 Exchange Trace 934,675 Surveillance 89,078,604 0.040 65,326,268 0.530 13,191,620 0.620 17,579,754 4.16		unds (	21/08/2000 ETFs) 04/07/2010 04/08/2010 18/08/2000 01/07/1998	0 05/03/2002 15/06/2016 0 16/01/2024 7 19/07/2006 0 09/09/2002 5 02/08/2010 3 30/12/2022	5160 4750 5232  5275	FLOUR MILLS SARANTOPOULOS SA  ALPHA ETF FTSE Athex Large Cap  FRIGOGLASS SA (CR)  SATO SA (CR)  YALCO - CONSTANTINOU (CR)  BIOTER SA (CR)	0.304 0.047 0.18 0.338	0.46 p	0.3 27/03/2024 0.047 27/03/2024 0.18 27/03/2024 0.38 27/03/2024 0.28 27/03/2024	0.3	0.3 0.304 0.304  0.314 0.314 0.314	34.502 32@34.50  0.30310500@0.302 1000@0.162 0.314 355@0.314	1093@0.304 4000@0.047 1000@0.180 24562@0.350		2023	2,287 100,473  145	36   1	78,905.70 30,412.19  45.53	27,079.90 3,070.33 2,374.49 5,941.96 13,007.79	31.58 0.256 0.027 0.178 0.2 0.214	0.44 0.067 0.208 0.436	5020400 4020201 4020202 5010101 5020303
4,181,450 0.500  Exchange Trace 934,675  Surveillance 89,078,604 0.040 65,326,268 0.530 13,191,620 0.620 17,579,754 4.16 54,654,600 0.050		unds (	21/08/2000 ETFs) 07/07/2010 04/08/2010 18/08/2010 18/08/2010 01/07/1998 23/12/2003	15/06/2016 15/06/2016 0 16/01/2024 7 19/07/2006 0 09/09/2002 6 02/08/2010 3 30/12/2022 3 24/01/2007	5160 4750 5232  5275 5197	FLOUR MILLS SARANTOPOULOS SA  ALPHA ETF FTSE Athex Large Cap  FRIGOGLASS SA (CR)  SATO SA (CR)  YALCO - CONSTANTINOU (CR)  BIOTER SA (CR)  VIS SA (CR)  SELECTED TEXT. IND. ASSOC (CR)	0.304 0.047 0.18 0.338 0.238	0.46 p	0.3 27/03/2024 0.047 27/03/2024 0.18 27/03/2024 0.38 27/03/2024 0.28 27/03/2024	0.3   0.314 0.238	0.3 0.304 0.304 0.314 0.314 0.314 0.238 0.238 0.238	34.502 32@34.50  0.303 10500@0.302 1000@0.162  0.314 355@0.314  0.238 3000@0.216	1093@0.304 4000@0.047 1000@0.180 24562@0.350 500@0.234		2023	2,287 100,473  145 25,000	36  1 2	78,905.70 30,412.19 45.53 5,950.00	27,079.90 3,070.33 2,374.49 5,941.96 13,007.79	31.58 0.256 0.027 0.178 0.2 0.214 0.108	0.44 0.067 0.208 0.436 0.288	5020400 4020201 4020202 5010101 5020303 5510102
4,181,450 0.500  Exchange Trace 934,675  Surveillance 89,078,604 0.040 65,326,268 0.530 13,191,620 0.620 17,579,754 4.16 54,654,600 0.050 51,754,364 0.300	 ded Fu	unds (	21/08/2000 ETFs) 07/07/2010 04/08/2010 18/08/2000 01/07/1998 23/12/2003 15/07/2009	15/06/2016 15/06/2016 0 16/01/2024 7 19/07/2006 0 09/09/2002 5 02/08/2010 3 30/12/2022 3 24/01/2007 9 12/05/2000	5160 4750 5232  5275 5197	FLOUR MILLS SARANTOPOULOS SA  ALPHA ETF FTSE Athex Large Cap  FRIGOGLASS SA (CR)  SATO SA (CR)  YALCO - CONSTANTINOU (CR)  BIOTER SA (CR)  VIS SA (CR)	0.304 0.047 0.18 0.338 0.238 0.13	0.46 p	34.45 27/03/2024  0.3 27/03/2024  0.047 27/03/2024  0.18 27/03/2024  0.238 27/03/2024  0.13 27/03/2024  0.6 27/03/2024	0.3  0.314 0.238 0.12	0.3 0.304 0.304 0.314 0.314 0.314 0.238 0.238 0.238 0.12 0.12 0.12	34.502 32@34.50  0.30310500@0.302 1000@0.162 0.314 355@0.314 0.238 3000@0.216 0.12 1500@0.120	1093@0.304 4000@0.047 1000@0.180 24562@0.350 500@0.234 1000@0.129			2,287  100,473 145 25,000 500	36  1 2	78,905.70  30,412.19 45.53 5,950.00 60.00	27,079.90 3,070.33 2,374.49 5,941.96 13,007.79 6,728.07	31.58 0.256 0.027 0.178 0.2 0.214 0.108	38 0.44 0.067 0.208 0.436 0.288 0.155	5020400 4020201 4020202 5010101 5020303 5510102
4,181,450 0.500  Exchange Trace 934,675  Surveillance 89,078,604 0.040 65,326,268 0.530 13,191,620 0.620 17,579,754 4.16 54,654,600 0.050 51,754,364 0.300 15,842,391 1.51	 ded Fu	 unds ( 	21/08/2000 ETFs) 07/07/2010 04/07/2001 04/08/2010 18/08/2000 01/07/1998 23/12/2003 15/07/2009 09/07/2002	15/06/2016 15/06/2016 15/06/2016 16/01/2024 7 19/07/2006 0 09/09/2002 5 02/08/2010 3 30/12/2022 3 24/01/2007 9 12/05/2000 2 04/07/2007	5160 4750 5232  5275 5197 5141 5165	FLOUR MILLS SARANTOPOULOS SA  ALPHA ETF FTSE Athex Large Cap  FRIGOGLASS SA (CR)  SATO SA (CR)  YALCO - CONSTANTINOU (CR)  BIOTER SA (CR)  VIS SA (CR)  SELECTED TEXT. IND. ASSOC (CR)  BITROS HOLDING SA (CR)	0.304 0.047 0.18 0.338 0.238 0.13	0.46 p	0.3 27/03/2024 0.047 27/03/2024 0.18 27/03/2024 0.338 27/03/2024 0.238 27/03/2024 0.13 27/03/2024 0.6 27/03/2024 E 0.3 27/03/2024	0.3  0.314 0.238 0.12	0.3 0.304 0.304 0.314 0.314 0.314 0.238 0.238 0.238 0.12 0.12 0.12 0.6 0.6 0.6	34.502 32@34.50  0.30310500@0.302 1000@0.162 0.314 355@0.314 0.238 3000@0.216 0.12 1500@0.120 0.6	1093@0.304 4000@0.047 1000@0.180 24562@0.350 500@0.234 1000@0.129 1900@0.600			2,287  100,473 145 25,000 500 2,000	36 1 2 1 2	78,905.70  30,412.19 45.53 5,950.00 60.00 1,200.00	27,079,90 3,070.33 2,374.49 5,941.96 13,007.79 6,728.07 9,505.43	31.58 0.256 0.027 0.178 0.2 0.214 0.108 0.46 0.292	38 0.44 0.067 0.208 0.436 0.288 0.155 0.755 0.4	5020400 4020201 4020202 5010101 5020303 5510102 5010101
4,181,450 0.500  Exchange Trace 934,675  Surveillance 89,078,604 0.040 65,326,268 0.530 13,191,620 0.620 17,579,754 4.16 54,654,600 0.050 51,754,364 0.300 15,842,391 1.51 24,319,250 0.300	 ded Fu	 unds ( 	21/08/2000 ETFs) 07/07/2010 04/07/2001 18/08/2000 01/07/1998 23/12/2003 15/07/2009 09/07/2002 21/08/2006	15/06/2016  15/06/2016  15/06/2016  16/01/2024  7 19/07/2006  0 09/09/2002  5 02/08/2010  3 30/12/2022  3 24/01/2007  9 12/05/2000  2 04/07/2007  5 24/11/1999	5160 4750 5232  5275 5197 5141 5165 5253	FLOUR MILLS SARANTOPOULOS SA  ALPHA ETF FTSE Athex Large Cap  FRIGOGLASS SA (CR)  SATO SA (CR)  YALCO - CONSTANTINOU (CR)  BIOTER SA (CR)  VIS SA (CR)  SELECTED TEXT. IND. ASSOC (CR)  BITROS HOLDING SA (CR)  PROODEFTIKH SA (CR)	0.304 0.047 0.18 0.338 0.238 0.13 0.6	0.46 p	34.45 27/03/2024  0.3 27/03/2024  0.047 27/03/2024  0.18 27/03/2024  0.38 27/03/2024  0.13 27/03/2024  0.6 27/03/2024  E 0.3 27/03/2024  0.2 27/03/2024	0.3  0.314 0.238 0.12 0.6 0.3	0.3 0.304 0.304 0.314 0.314 0.314 0.238 0.238 0.238 0.12 0.12 0.12 0.6 0.6 0.6 0.292 0.3 0.292	34.502 32@34.50  0.30310500@0.302 1000@0.162 0.314 355@0.314 0.238 3000@0.216 0.12 1500@0.120 0.6 0.29231925@0.292	1093@0.304 4000@0.047 1000@0.180 24562@0.350 500@0.234 1000@0.129 1900@0.600 2500@0.300			2,287  100,473 145 25,000 500 2,000 97,825	36 1 2 1 2 34	78,905.70  30,412.19 45.53 5,950.00 60.00 1,200.00 28,573.90	27,079,90 3,070.33 2,374.49 5,941.96 13,007.79 6,728.07 9,505.43 7,101.22	31.58 0.256 0.027 0.178 0.2 0.214 0.108 0.46 0.292 0.175	38 0.44 0.067 0.208 0.436 0.288 0.155 0.755 0.4 0.252	5020400 402020 501010 502030 551010 551020 501010 451020
4,181,450 0.500  Exchange Trace 934,675  Surveillance 89,078,604 0.040 65,326,268 0.530 13,191,620 0.620 17,579,754 4.16 54,654,600 0.050 51,754,364 0.300 15,842,391 1.51 24,319,250 0.300 28,438,268 0.070 1,011,000 1.00	ded Fu	unds (	21/08/2000 ETFs) 07/07/2010 04/07/2001 18/08/2000 01/07/1998 23/12/2003 15/07/2009 09/07/2002 21/08/2006	15/06/2016  15/06/2016  15/06/2016  16/01/2024  7 19/07/2006  0 09/09/2002  5 02/08/2010  3 30/12/2022  3 24/01/2007  9 12/05/2000  2 04/07/2007  5 24/11/1999	5160 4750 5232  5275 5197 5141 5165 5253	FLOUR MILLS SARANTOPOULOS SA  ALPHA ETF FTSE Athex Large Cap  FRIGOGLASS SA (CR)  SATO SA (CR)  YALCO - CONSTANTINOU (CR)  BIOTER SA (CR)  VIS SA (CR)  SELECTED TEXT. IND. ASSOC (CR)  BITROS HOLDING SA (CR)  PROODEFTIKH SA (CR)  SPIROY AGRICULTURE SA (CR)	34.61 0.304 0.047 0.18 0.338 0.238 0.13 0.6 0.292	0.46 p	0.3 27/03/2024 0.047 27/03/2024 0.18 27/03/2024 0.338 27/03/2024 0.238 27/03/2024 0.13 27/03/2024 0.6 27/03/2024 2 0.3 27/03/2024 0.2 27/03/2024 0.2 27/03/2024	0.3  0.314 0.238 0.12 0.6 0.3	0.3 0.304 0.304	34.502 32@34.50  0.30310500@0.302 1000@0.162 0.314 355@0.314 0.238 3000@0.216 0.12 1500@0.120 0.6 0.29231925@0.292 0.2 4500@0.200	1093@0.304 4000@0.047 1000@0.180 24562@0.350 500@0.234 1000@0.129 1900@0.600 2500@0.300 12840@0.220			2,287  100,473 145 25,000 500 2,000 97,825 500	36 1 2 1 2 34 1	78,905.70  30,412.19 45.53 5,950.00 60.00 1,200.00 28,573.90 100.00	27,079,90 3,070.33 2,374.49 5,941.96 13,007.79 6,728.07 9,505.43 7,101.22 5,687.65	31.58 0.256 0.027 0.178 0.2 0.214 0.108 0.46 0.292 0.175	38 0.44 0.067 0.208 0.436 0.288 0.155 0.755 0.4 0.252	5020400 4020202 5010101 5020303 5510102 5010101 4510201
4,181,450 0.500  Exchange Trace 934,675  Surveillance 89,078,604 0.040 65,326,268 0.530 13,191,620 0.620 17,579,754 4.16 54,654,600 0.050 51,754,364 0.300 15,842,391 1.51 24,319,250 0.300 28,438,268 0.070 1,011,000 1.00	ded Fu	unds (	21/08/2000 ETFs) 07/07/2010 04/07/2001 04/08/2010 18/08/2000 01/07/1998 23/12/2003 15/07/2009 09/07/2002 21/08/2000 01/07/2004	15/06/2016 15/06/2016 15/06/2016 16/01/2024 17/07/2006 10/09/2002 15/06/2010 15/06/2010 15/06/2010 15/06/2010 15/06/2010 15/06/2010 15/06/2010 15/06/2010 15/06/2010 15/06/2016 15/06/	5160 4750 5232  5275 5197 5141 5165 5253 5193	FLOUR MILLS SARANTOPOULOS SA  ALPHA ETF FTSE Athex Large Cap  FRIGOGLASS SA (CR)  SATO SA (CR)  YALCO - CONSTANTINOU (CR)  BIOTER SA (CR)  VIS SA (CR)  SELECTED TEXT. IND. ASSOC (CR)  BITROS HOLDING SA (CR)  PROODEFTIKH SA (CR)  SPIROY AGRICULTURE SA (CR)	34.61 0.304 0.047 0.18 0.338 0.238 0.13 0.6 0.292	0.46 p	0.3 27/03/2024 0.047 27/03/2024 0.18 27/03/2024 0.338 27/03/2024 0.238 27/03/2024 0.13 27/03/2024 0.6 27/03/2024 2 0.3 27/03/2024 0.2 27/03/2024 0.2 27/03/2024	0.3  0.314 0.238 0.12 0.6 0.3	0.3 0.304 0.304	34.502 32@34.50  0.30310500@0.302 1000@0.162 0.314 355@0.314 0.238 3000@0.216 0.12 1500@0.120 0.6 0.29231925@0.292 0.2 4500@0.200	1093@0.304 4000@0.047 1000@0.180 24562@0.350 500@0.234 1000@0.129 1900@0.600 2500@0.300 12840@0.220			2,287  100,473 145 25,000 500 2,000 97,825 500	36 1 2 1 2 34 1	78,905.70  30,412.19 45.53 5,950.00 60.00 1,200.00 28,573.90 100.00	27,079,90 3,070.33 2,374.49 5,941.96 13,007.79 6,728.07 9,505.43 7,101.22 5,687.65	31.58 0.256 0.027 0.178 0.2 0.214 0.108 0.46 0.292 0.175	38 0.44 0.067 0.208 0.436 0.288 0.155 0.755 0.4 0.252	5020400 402020 501010 5020303 5510102 501010 451020 5510102
4,181,450 0.500  Exchange Trace 934,675  Surveillance 89,078,604 0.040 65,326,268 0.530 13,191,620 0.620 17,579,754 4.16 54,654,600 0.050 51,754,364 0.300 15,842,391 1.51 24,319,250 0.300 28,438,268 0.070 1,011,000 1.00	ded Fu	 unds (	21/08/2000 ETFs) 07/07/2010 04/07/2001 04/08/2010 18/08/2000 01/07/1998 23/12/2003 15/07/2004 01/07/2004 01/07/2004 27/08/2018	15/06/2016  15/06/2016  15/06/2016  16/01/2024  7 19/07/2006  0 09/09/2002  5 02/08/2010  3 30/12/2022  3 24/01/2007  9 12/05/2000  2 04/07/2007  5 24/11/1999  4 11/12/2012	5160 4750 5232  5275 5197 5141 5165 5253 5193	FLOUR MILLS SARANTOPOULOS SA  ALPHA ETF FTSE Athex Large Cap  FRIGOGLASS SA (CR)  SATO SA (CR)  YALCO - CONSTANTINOU (CR)  BIOTER SA (CR)  VIS SA (CR)  SELECTED TEXT. IND. ASSOC (CR)  BITROS HOLDING SA (CR)  PROODEFTIKH SA (CR)  SPIROY AGRICULTURE SA (CR)  TRIA ALFA SA (CR)	34.61 0.304 0.047 0.18 0.338 0.238 0.13 0.6 0.292 0.2	0.46 p	0.3 27/03/2024 0.047 27/03/2024 0.18 27/03/2024 0.338 27/03/2024 0.13 27/03/2024 0.13 27/03/2024 0.13 27/03/2024 0.2 27/03/2024 0.2 27/03/2024 0.1 27/03/2024 0.1 27/03/2024 0.1 27/03/2024 0.1 27/03/2024	0.3  0.314 0.238 0.12 0.6 0.3	0.3 0.304 0.304	34.502 32@34.50  0.30310500@0.302 1000@0.162 0.314 355@0.314 0.238 3000@0.216 0.12 1500@0.120 0.6 0.29231925@0.292 0.2 4500@0.200	1093@0.304 4000@0.047 1000@0.180 24562@0.350 500@0.234 1000@0.129 1900@0.600 2500@0.300 12840@0.220			2,287  100,473 145 25,000 500 2,000 97,825 500	36 1 2 1 2 34 1	78,905.70  30,412.19 45.53 5,950.00 60.00 1,200.00 28,573.90 100.00	27,079,90 3,070.33 2,374.49 5,941.96 13,007.79 6,728.07 9,505.43 7,101.22 5,687.65 8,189.10	0.256 0.027 0.178 0.2 0.214 0.108 0.46 0.292 0.175 6.65	0.44 0.067 0.208 0.436 0.288 0.155 0.755 0.4 0.252 8.95	5020400 4020201 4020202 5010101 5020303 5510102 5510201 5510102 1010101
4,181,450 0.500  Exchange Trace 934,675  Surveillance 89,078,604 0.040 65,326,268 0.530 13,191,620 0.620 17,579,754 4.16 54,654,600 0.050 51,754,364 0.300 15,842,391 1.51 24,319,250 0.300 28,438,268 0.070 1,011,000 1.00  Suspension Si 12,417,000 0.310	ded Fu	 unds (	21/08/2000 ETFs) 07/07/2010 04/07/2001 04/08/2010 18/08/2000 01/07/1998 23/12/2003 15/07/2009 09/07/2002 21/08/2019 01/07/2004 27/08/2019 25/06/2002	15/06/2016  15/06/2016	5160 4750 5232  5275 5197 5141 5165 5253 5193	FLOUR MILLS SARANTOPOULOS SA  ALPHA ETF FTSE Athex Large Cap  FRIGOGLASS SA (CR)  SATO SA (CR)  YALCO - CONSTANTINOU (CR)  BIOTER SA (CR)  VIS SA (CR)  SELECTED TEXT. IND. ASSOC (CR)  BITROS HOLDING SA (CR)  PROODEFTIKH SA (CR)  SPIROY AGRICULTURE SA (CR)  TRIA ALFA SA (CR)  MLS MULTIMEDIA SA (CR)	34.61 0.304 0.047 0.18 0.338 0.238 0.13 0.6 0.292 0.2 8.1	0.46 p	34.45 27/03/2024  0.3 27/03/2024  0.047 27/03/2024  0.18 27/03/2024  0.338 27/03/2024  0.13 27/03/2024  0.6 27/03/2024  E 0.3 27/03/2024  2 27/03/2024  3 27/03/2024  0.5 27/03/2024  0.1 27/03/2024  0.2 27/03/2024  0.3 27/03/2024  0.2 27/03/2024  0.3 27/03/2024  0.2 27/03/2024  0.3 27/03/2024  0.2 27/03/2024  0.3 27/03/2024  0.2 27/03/2024	0.3  0.314 0.238 0.12 0.6 0.3	0.3 0.304 0.304	34.502 32@34.50  0.30310500@0.302 1000@0.162 0.314 355@0.314 0.238 3000@0.216 0.12 1500@0.120 0.6 0.29231925@0.292 0.2 4500@0.200	1093@0.304 4000@0.047 1000@0.180 24562@0.350 500@0.234 1000@0.129 1900@0.600 2500@0.300 12840@0.220			2,287  100,473 145 25,000 500 2,000 97,825 500	36 1 2 1 2 34 1	78,905.70  30,412.19 45.53 5,950.00 60.00 1,200.00 28,573.90 100.00	27,079,90 3,070.33 2,374.49 5,941.96 13,007.79 6,728.07 9,505.43 7,101.22 5,687.65 8,189.10	0.256 0.027 0.178 0.2 0.214 0.108 0.46 0.292 0.175 6.65	38 0.44 0.067 0.208 0.436 0.288 0.155 0.755 0.4 0.252 8.95	1200 5020400 4020201 4020202 5010101 5020303 5510102 5510201 5510102 1010101 5510102
4,181,450 0.500  Exchange Trace 934,675  Surveillance 89,078,604 0.040 65,326,268 0.530 13,191,620 0.620 17,579,754 4.16 54,654,600 0.050 51,754,364 0.300 15,842,391 1.51 24,319,250 0.300 28,438,268 0.070 1,011,000 1.00  Suspension Si 12,417,000 0.310 6,330,002 0.300	ded Fu	 unds (	21/08/2000 ETFs) 07/07/2010 04/07/2001 18/08/2000 01/07/1998 23/12/2003 15/07/2002 21/08/2000 01/07/2002 21/08/2000 01/07/2002 27/08/2019 25/06/2002 29/06/2002	15/06/2016  15/06/	5160 4750 5232  5275 5197 5141 5165 5253 5193 5278 5278	FLOUR MILLS SARANTOPOULOS SA  ALPHA ETF FTSE Athex Large Cap  FRIGOGLASS SA (CR)  SATO SA (CR)  YALCO - CONSTANTINOU (CR)  BIOTER SA (CR)  VIS SA (CR)  SELECTED TEXT. IND. ASSOC (CR)  BITROS HOLDING SA (CR)  PROODEFTIKH SA (CR)  SPIROY AGRICULTURE SA (CR)  TRIA ALFA SA (CR)  MLS MULTIMEDIA SA (CR)  VARVARESSOS (CR)	34.61 0.304 0.047 0.18 0.338 0.238 0.13 0.6 0.292 0.2 8.1	0.46 p	0.3 27/03/2024 0.047 27/03/2024 0.18 27/03/2024 0.338 27/03/2024 0.13 27/03/2024 0.6 27/03/2024 0.6 27/03/2024 0.2 27/03/2024 0.1 27/03/2024 0.1 27/03/2024 0.2 27/03/2024 0.2 27/03/2024 0.2 27/03/2024 0.2 27/03/2024 0.2 27/03/2024 0.2 27/03/2024 0.2 27/03/2024	0.3  0.314 0.238 0.12 0.6 0.3	0.3 0.304 0.304	34.502 32@34.50  0.30310500@0.302 1000@0.162 0.314 355@0.314 0.238 3000@0.216 0.12 1500@0.120 0.6 0.29231925@0.292 0.2 4500@0.200	1093@0.304 4000@0.047 1000@0.180 24562@0.350 500@0.234 1000@0.129 1900@0.600 2500@0.300 12840@0.220			2,287  100,473 145 25,000 500 2,000 97,825 500	36 1 2 1 2 34 1	78,905.70  30,412.19 45.53 5,950.00 60.00 1,200.00 28,573.90 100.00	27,079,90 3,070.33 2,374.49 5,941.96 13,007.79 6,728.07 9,505.43 7,101.22 5,687.65 8,189.10 7,077.69 1,519.20	0.256 0.027 0.178 0.2 0.214 0.108 0.46 0.292 0.175 6.65	38 0.44 0.067 0.208 0.436 0.288 0.155 0.4 0.252 8.95 0.57 0.24	1200 5020400 4020201 4020202 5010101 5020303 5510102 5510102 1010101 5510102 4020402 4020402 4510201

Hellenic Exchanges – Athens Stock Exchange S.A. Sales & Business Development Division

Section 2, 4/4

Daily Official ListYear: 145 Trading Day No: 61Section 2: Shares' NotesThursday, 28 March, 2024

#### Shares' Notes

Note text
-----------

- ( ) Adjusted dividends.
  - Last adjusted closing price.
- [1] Net dividends.
- [2] The "Date of Last Coupon" for New listings refers to the date company's stocks started to trade in Athex
- [3] The Company Market Value is referred to the number of outstanding shares
- [4] Sectors codification can be found in Appendix A
- [5] The Market Value refers to the total number of shares listed (including their several classes) in the exchange by the company.
- [6] P/E greater than 100
- [7] Last view of the Order Book before the end of the trading session
- [8] All Blocks Methods' Transactions Value are included

4750	-	Transfer to the Under Surveillance Category from 8/4/2011.	
4055		T ( )     0      0     (   F/4/0040	

- 4955 Transfer to the Surveillance Category as from 5/4/2013.
- 5093 Transfer to the Surveillance Category as of 8/4/2015.
- 5141 Transfer to the Surveillance Category as of 10/05/2017.
- 5160 Transfer to the Surveillance Category as of 15/04/2016.
- 5165 Transfer to the Surveillance Category as of 15/02/2018.
- 5193 Transfer to the Surveillance Category as of 25/10/2018.
- 5197 Transfer to the Surveillance Category as of 07/11/2018.
- 5232 Transfer to the Under Surveillance Category from 08/04/2011.
- 5233 Suspension of trading as of 13/05/2020.
- 5248 Transfer to the Surveillance Category as of 06/09/20116.
- 5253 Transfer to the Surveillance Category as of 14/5/2021
- 5275 Transfer to the Surveillance Category as of 09/07/2020.
- 5277 Suspension of trading as of 02/05/2023.
- 5278 Suspension of trading as of 03/05/2023.

Daily Official ListYear: 145 Trading Day No: 61Section 3: Figures of Securities TransactionsThursday, 28 March, 2024

Securities Blocks Details					
Securities	Block Volume	Price	Block Trade Value	Time of approval	Note
GEK TERNA (CR)	15,000	16.80	252,000.00	11:17:40	20
ATHENS INTL AIRPORT (CR)	170,200	8.54	1,453,508.00	11:32:48	20
QUEST HOLDINGS (CR)	25,000	5.85	146,250.00	11:44:47	20
GR. SARANTIS S.A. (CR)	26,021	11.88	309,129.48	11:56:28	20
ATHENS INTL AIRPORT (CR)	24,722	8.56	211,719.21	12:07:29	20
ATHENS INTL AIRPORT (CR)	100,000	8.54	854,400.00	12:23:17	20
INTRALOT (CR)	100,000	1.16	116,200.00	13:35:13	20
ALPHA SERVICES HOLD (CR)	350,000	1.63	570,850.00	15:59:05	20
JUMBO SA (CR)	7,527	26.60	200,218.20	16:42:26	20
EUROBANK HOLDINGS (CR)	276,104	1.78	490,774.86	16:58:17	20
JUMBO SA (CR)	7,527	26.70	200,970.90	17:10:46	20

# **Blocks Notes**

<sup>9 -</sup> Method 6-1 / Special Fees

<sup>10 -</sup> Method 6-1 / Special Fees, SDS

<sup>14 -</sup> Method 6-3 / Settlement, Incomplete Buy and Sell

<sup>18 -</sup> Method 6-2 / SPOT 1

<sup>19 -</sup> Method 6-2 / SPOT 2

<sup>20 -</sup> Method 6-1  $\,$  and Method 6-1  $\,$  Same Day Settlement

<sup>21 -</sup> Other Pre-agreed

Daily Official List

Section 3: Figures of Securities Transactions

Year: 145 Trading Day No: 61

Thursday, 28 March, 2024

**Shares Rights Details** 

Closing price Trading until Last Bid Last Ask Transactions Occured Exercise Exercise Price Price Trades Rights Volume date from until min Value max

No Rights Transactions.

Daily Official List				Year: 145 Trading	Day No: 61
Section 3: Figures of Securities Transactions				Thursday, 28	March, 2024
Forced Sales Details					_
Securities	Category of Security	Transactions Volume	Number of Trades	Transactions Value	Note

# Forced Sales Notes

No Forced Transactions.

- 1 Compulsory Public Forced Sales
- 2 Forced Sales of Fixed Registered Shares
- 3 Forced Sales of Remaining Fractional Shares

Daily Official List								Year: 145 Trading Day No: 61
Section 3: Figures of Securities Transactions	i							Thursday, 28 March, 2024
Exchange Traded Funds (ETFs) C	Characteristics							_
	Transactions Date (T)	Creation / Redemption	Units (T-1)	New Units (T-1)	Redemption Units (T-1)	Units (T) [1]	Fund Assets [2]	Net Unit Dividend Dividend Price per Unit Date
ALPHA ETF FTSE Athex Large Cap	28/03/2024	5,000	934,675			934,675	32,129,200.00	34.3747 0.62 03/07/2023

#### ETFs Notes

<sup>[1] -</sup> Units (T) = Units (T-1) + New Units (T-1) - Redemption Units (T-1)

<sup>[2] -</sup> The Creation / Redemption Units of T-1 are included.

# Non Convertible Corporate Bonds - Regulated Market

		•		Ū																				
Num Listed Bonds	Nominal price	Issue price	Today's Rate	Exp. Date	Duration (years)	Note	Common	Coupon Preffered	Tradin Unit	<sup>9</sup> Corporate Bonds	Accrued Y	eld.T.Mat	Price min	Price max	Closing price	Previous price/		Volume	Transactions Value	Last or Price	der Buy / Sell	Date	ear min	Year max
230,000	1,000.00	1,000.00	4.70	12/07/2029	7		4		1	LAMDA DEVELOPMENT S.A. (Non convertible)	10.7056	4.4200	98.6100	99.8000	99.6500	99.8500	27/03/2024	125,000	125,188.54	98.8500	) В	28/03/2024	98.3500	101.2000
320,000	1,000.00	1,000.00	3.40	21/07/2027	7		8		1	LAMDA DEVELOPMENT S.A. (Non Convertible)	6.8000	4.6980	94.0000	95.0000	94.5000	94.2470	27/03/2024	98,000	93,126.10	94.0000	) В	28/03/2024	92.0000	96.6083
200,000	1,000.00	1,000.00	2.10	27/10/2027	7		7		1	O.P.A.P. S.A. (Non Convertible)	9.2750	3.6890	93.9000	94.2000	94.0500	93.9000 2	27/03/2024	10,000	9,497.75	93.9200	) В	28/03/2024	90.5800	94.5034
200,000	1,000.00	1,000.00	1.90	23/03/2028	7		7		1	MOTOR OIL CORINTH REFINERIES SA (Non Convertible)	0.4222	3.9120	92.0000	92.2000	92.1818	92.2000	27/03/2024	11,000	10,144.64	92.0001	В	28/03/2024	90.5000	92.4499
100,000	1,000.00	1,000.00	2.70	25/05/2026	5		6		1	COSTAMARE PARTICIPATIONS PLC (Non Convertible)	9.6000	4.3620	95.8500	96.2000	96.0000	96.9000 2	27/03/2024	31,000	30,061.90	95.8500	) В	28/03/2024	92.6789	97.0000
300,000	1,000.00	1,000.00	2.30	20/07/2028	7		6		1	PRODEA REIC S.A.(Non Convertible)	4.6000	4.7630	90.0000	90.3000	90.0000	90.2000	27/03/2024	33,000	29,888.80	89.7000	) В	28/03/2024	86.1234	92.3500
150,000	1,000.00	1,000.00	2.65	22/10/2026	5		5		1	CPLP SHIPPING HOLDINGS PLC (Non Convertible)	11.9986	4.5000	95.0000	95.0000	95.0000	94.0100	27/03/2024	2,000	1,924.00	94.1000	) В	28/03/2024	93.0000	95.0000
250,000	1,000.00	1,000.00	2.45	16/11/2028	7		5		1	ELVALHALCOR S.A. (Non Convertible)	9.4597	4.2980	91.7000	91.8000	91.7806	91.6000	27/03/2024	31,000	28,745.25	90.5100	) В	28/03/2024	88.4206	93.3000
120,000	1,000.00	1,000.00	2.65	06/12/2028	7		5		1	NOVAL PROPERTY REIC (Non Convertible)	8.7597	4.5970	91.2000	91.4999	91.2786	91.0000	27/03/2024	14,000	12,901.63	90.1107	В	28/03/2024	88.5000	93.1999
500,000	1,000.00	1,000.00	2.75	03/07/2027	7		8		1	GEK TERNA S.A. (Non Convertible)	6.9514	4.6360	93.0000	93.2500	93.2000	93.2500	27/03/2024	15,000	14,058.77	93.0010	) В	28/03/2024	91.6000	94.0000
100,000	1,000.00	1,000.00	2.95	11/02/2027	5		5		1	SAFE BULKERS PARTICIPATIONS PLC (Non Convertible)	4.1792	5.0870	93.7501	93.7501	93.7501	93.7700	27/03/2024	1,000	941.68	93.7500	) В	28/03/2024	93.3364	97.0000
175,000	1,000.00	1,000.00	3.40	26/07/2024	5		10		1	ATTICA HOLDINGS S.A. (Non Convertible)	6.4222	4.3700	99.0000	99.4500	99.4500	99.1500	27/03/2024	48,000	47,967.28	99.3000	) В	28/03/2024	98.5000	99.4500
100,000	1,000.00	1,000.00	4.40	26/07/2029	7		4		1	CPLP SHIPPING HOLDINGS PLC (Non Convertible)	8.3111	4.3470	97.5500	99.0000	98.8109	98.3750	27/03/2024	23,000	22,917.66	98.2000	) В	28/03/2024	95.0948	100.2438
199,375	1,000.00	1,000.00	3.60	12/03/2026	7		11		1	AEGEAN AIRLINES S.A. (Non Convertible)	2.2000	3.5430	98.5000	98.9500	98.8959	98.5000	27/03/2024	63,000	62,443.00	98.6000	) В	28/03/2024	96.7110	99.3000
150,000	1,000.00	1,000.00	2.60	22/10/2026	7		9		1	TERNA ENERGY FINANCE S.A. (Non Convertible)	11.7722	4.2360	95.0000	95.0000	95.0000	95.2000 2	27/03/2024	10,000	9,617.72	94.3000	) В	28/03/2024	92.8293	95.5999
100,000	1,000.00	1,000.00	2.80	25/01/2027	5		5		1	PREMIA S.A. (Non Convertible)	5.3667	4.6850				94.5000	26/03/2024			92.6000	) В	28/03/2024	90.9974	97.8048
500,000	1,000.00	1,000.00	4.00	10/07/2030	7		2		1	MYTILINEOS S.A. (Non Convertible)	9.3333	4.0040	99.1000	99.3900	99.3900	99.1500	27/03/2024	77,000	77,119.07	99.1101	В	28/03/2024	98.4200	100.6000
100,000	1,000.00	1,000.00	5.50	15/12/2028	5		1		1	IDEAL HOLDINGS S.A. (Non Convertible)	16.8056	4.6250	102.5000	103.1400	103.1400	103.4000	27/03/2024	9,000	9,382.65	102.500	0 B	28/03/2024	100.6502	103.9490

#### Corporate Bonds Notes

Transactions Volume = (Pieces) \* (Nominal Price). Transactions Value = (Pieces) \* (Nominal Price) \* (price %) + (Accrued interest).

The price of a Bond is stated as a percentage (%) of Bond's Nominal Price.

Nominal Price in Euros (€), except if it is noted differently.

Hellenic Exchanges – Athens Stock Exchange S.A. Sales & Business Development Division

Section 5, 1/2

Daily Official List

Section 5: Bonds traded in Fixed Income Assets Market

Year: 145 Trading Day No: 61 Thursday, 28 March, 2024

# Non Convertible Corporate Bonds - Regulated Market

Num Listed Bonds	Nominal price	Issue price	Today's Rate	Exp. Date	Duration (years)	Note	Common	Preffered	Trading Corporate Bonds	Accrued Yield. Int.	T.Mat P	Price min Price	e max Closing price	Previous closing price/date	Volume	Transactions Value	Last order Price Buy / Se	I Date	ear min	Year max
200,000	1,000.00	1,000.00	4.25	23/01/2029	5		1		1 AUTOHELLAS S.A. (Non Convertible)	8.3819 4.1	1500 1	00.1500 100	.3000 100.2761	100.3000 27/03/2024	23,000	23,256.28	100.2000 B	28/03/2024	97.5000	101.0000
130,000	1,000.00	1,000.00	6.00	27/02/2029	5		1		1 INTRALOT S.A. (Non Convertible)	6.0000 5.6	5170 1	00.7000 101	.5000 101.3817	100.9440 27/03/2024	52,000	53,030.50	100.8000 B	28/03/2024	99.6000	101.5000
120,000	1,000.00	1,000.00	3.95	04/04/2025	7		12		1 GEK TERNA S.A. (Non Convertible)	19.9694 3.5	5100	99.6000 99.	6000 99.6000	99.5970 27/03/2024	1,000	1,015.97	99.3000 B	28/03/2024	98.6000	99.8000
300,000	1,000.00	1,000.00	2.30	14/12/2028	7		5		1 GEK TERNA S.A. (Non Convertible)	7.0917 4.9	9990 8	88.5500 88.	5500 88.5500	88.5320 27/03/2024	5,000	4,462.96	88.1010 B	28/03/2024	85.0000	90.0000

#### Corporate Bonds Notes

Transactions Volume = (Pieces) \* (Nominal Price). Transactions Value = (Pieces) \* (Nominal Price) \* (price %) + (Accrued interest).

The price of a Bond is stated as a percentage (%) of Bond's Nominal Price.

Nominal Price in Euros (€), except if it is noted differently.

Hellenic Exchanges – Athens Stock Exchange S.A. Sales & Business Development Division Section 5, 2/2

Year: 145 Trading Day No: 61

Section 5: Bonds traded in Fixed Income Assets Market

Thursday, 28 March, 2024

#### **Government Bonds**

Number Listed Bonds	Nominal price	Today's Rate	Accrued Interest Calc	Exp. Date [1]	Duration (years)	Note	Coupons Date	Curr. coupon value	Tradin Unit	Government Bonds	Price min	Price max	Closing price	Previous closing price/date	Volume	Transactions Value	Price	Last orde Buy / Sell	
4,500,000	1,000.00	1.88	Actual/Actual	04/02/2035	15		04/02	1.88	1	GGB-FXD-040235-15Y-1.875-1.000	***								***
1,805,793	1,000.00	3.45	Actual/Actual	02/04/2024	5		02/04	3.45	1	GGB-FXD-020424-05Y-3.450-1.000									
6,000,000	1,000.00	0.75	Actual/Actual	18/06/2031	10		18/06	0.75	1	GGB-FXD-180631-10Y-0.750-1.000									
3,600,000	1,000.00	3.88	Actual/Actual	15/06/2028	5		15/06	3.88	1	GGB-FXD-150628-05Y-3.875-1.000									
5,962,747,327	1.00	3.75	Actual/Actual	30/01/2028	10		/02 - 01/02 - 31/	3.75	1	GGB-FXD-300128-10Y-3.750-1.00				85.4610 13/07/2018			1.0000	В	28/11/2018
7,067,309,386	1.00	3.90	Actual/Actual	30/01/2033	15		/02 - 01/02 - 31/	3.90	1	GGB-FXD-300133-15Y-3.900-1.00				78.6730 13/07/2018			1.0000	В	28/11/2018
5,622,848,349	1.00	4.00	Actual/Actual	30/01/2037	19		/02 - 01/02 - 31/	4.00	1	GGB-FXD-300137-19Y-4.000-1.00				77.0370 13/07/2018			1.0000	В	28/11/2018
5,476,770,669	1.00	4.20	Actual/Actual	30/01/2042	24		/02 - 01/02 - 31/	4.20	1	GGB-FXD-300142-24Y-4.200-1.00				77.7640 13/07/2018			1.0000	В	28/11/2018
4,000,000	1,000.00	3.38	Actual/Actual	15/06/2034	10		15/06	3.38	1	GGB-FXD-150634-10Y-3.375-1.000									
40,248,141	1.00	4.30	Actual/Actual	24/02/2025	13		24/02	4.30	1	GGB-FXD-240225-13Y-2.000-1.00				10.0000 22/06/2015					
59,586,043	1.00	4.30	Actual/Actual	24/02/2026	14		24/02	4.30	1	GGB-FXD-240226-14Y-2.000-1.00				10.0000 22/06/2015					
41,118,344	1.00	4.30	Actual/Actual	24/02/2027	15		24/02	4.30	1	GGB-FXD-240227-15Y-2.000-1.00				10.0000 22/06/2015					
45,137,734	1.00	4.30	Actual/Actual	24/02/2028	16		24/02	4.30	1	GGB-FXD-240228-16Y-2.000-1.00				10.0000 22/06/2015					
61,768,888	1.00	4.30	Actual/Actual	24/02/2029	17		24/02	4.30	1	GGB-FXD-240229-17Y-2.000-1.00				10.0000 22/06/2015					
54,567,744	1.00	4.30	Actual/Actual	24/02/2030	18		24/02	4.30	1	GGB-FXD-240230-18Y-2.000-1.00				10.0000 22/06/2015					
37,541,515	1.00	4.30	Actual/Actual	24/02/2031	19		24/02	4.30	1	GGB-FXD-240231-19Y-2.000-1.00				10.0000 22/06/2015					
37,558,317	1.00	4.30	Actual/Actual	24/02/2032	20		24/02	4.30	1	GGB-FXD-240232-20Y-2.000-1.00				10.0000 22/06/2015					
37,473,732	1.00	4.30	Actual/Actual	24/02/2033	21		24/02	4.30	1	GGB-FXD-240233-21Y-2.000-1.00				10.0000 22/06/2015					
33,888,293	1.00	4.30	Actual/Actual	24/02/2034	22		24/02	4.30	1	GGB-FXD-240234-22Y-2.000-1.00				10.0000 22/06/2015					
35,177,800	1.00	4.30	Actual/Actual	24/02/2035	23		24/02	4.30	1	GGB-FXD-240235-23Y-2.000-1.00				10.0000 22/06/2015					
35,547,268	1.00	4.30	Actual/Actual	24/02/2036	24		24/02	4.30	1	GGB-FXD-240236-24Y-2.000-1.00				10.0000 22/06/2015					
40,246,306	1.00	4.30	Actual/Actual	24/02/2037	25		24/02	4.30	1	GGB-FXD-240237-25Y-2.000-1.00				10.0000 22/06/2015					
37,643,952	1.00	4.30	Actual/Actual	24/02/2038	26		24/02	4.30	1	GGB-FXD-240238-26Y-2.000-1.00				10.0000 22/06/2015					
36,977,100	1.00	4.30	Actual/Actual	24/02/2039	27		24/02	4.30	1	GGB-FXD-240239-27Y-2.000-1.00				10.0000 22/06/2015					
41,615,000	1.00	4.30	Actual/Actual	24/02/2040	28		24/02	4.30	1	GGB-FXD-240240-28Y-2.000-1.00				10.0000 22/06/2015					
42,227,208	1.00	4.30	Actual/Actual	24/02/2041	29		24/02	4.30	1	GGB-FXD-240241-29Y-2.000-1.00				10.0000 22/06/2015					
68,288,487	1.00	4.30	Actual/Actual	24/02/2042	30		24/02	4.30	1	GGB-FXD-240242-30Y-2.000-1.00				10.0000 22/06/2015					
4,000,000	1,000.00	3.88	Actual/Actual	12/03/2029	10		12/03	3.88	1	GGB-FXD-120329-10Y-3.875-1.000							100.0000	В	15/10/2019
4,500,000	1,000.00	0.00	Actual/Actual	12/02/2026	5		12/02	0.00	1	GGB-FXD-120226-05Y-0.000-1.000									
2,209,163	1,000.00	3.38	Actual/Actual	15/02/2025	7		15/02	3.38	1	GGB-FXD-150225-07Y-3.375-1.000									
964,000	1,000.00	3.25	Actual/Actual	20/03/2025	6		20/03	3.25	1	GGB-FXD-200325-06Y-3.250-1.000									
2,100,000	1,000.00	3.55	Actual/Actual	20/03/2026	7		20/03	3.55	1	GGB-FXD-200326-07Y-3.550-1.000									
5,500,000	1,000.00	1.50	Actual/Actual	18/06/2030	10		18/06	1.50	1	GGB-FXD-180630-10Y-1.500-1.000									
3,500,000	1,000.00	4.38	Actual/Actual	18/07/2038	15		18/07	4.38	1	GGB-FXD-180738-15Y-4.375-1.000									

#### **Government Bonds Notes**

Transactions Volume = (Pieces) \* (Nominal Price). Transactions Value = (Pieces) \* (Nominal Price) \* (price %) + (Accrued interest).

The Value of current coupon for the issues with NV 0.01 euro refers to NV 100 euros

FLR: Floating Interest Rate.

[1] - The Expiration Date of the interest bearing period and the Date for coupon payment.

Hellenic Exchanges – Athens Stock Exchange S.A. Sales & Business Development Division

Section 5, 1/2

Daily Official List

Section 5: Bonds traded in Fixed Income Assets Market

Year: 145 Trading Day No: 61 Thursday, 28 March, 2024

#### **Government Bonds**

Number Listed Bonds	Nominal price	Today's Rate	Accrued Interest Calc	Exp. Date [1]	Duration (years)	Note	Coupons Date	Curr. coupon value	Tradin Unit	Government Bond		Price min	Price max	Closing price	Previous price	Volume	Transactions Value	Price	Last orde Buy / Sell	
40,000	1,000.00	4.67 FLR	Actual/360	18/09/2024	1		18/09 - 19/03		1	GGB-FLT-180924-01Y-4.670-1.						 				
5,364,250	1,000.00	3.25	Actual/Actual	20/03/2050	30		20/03	3.25	1	GGB-FXD-200350-30Y-3.250-1.						 				
3,924,361	1,000.00	2.00	Actual/Actual	22/04/2027	7		22/04	2.00	1	GGB-FXD-220427-07Y-2.000-1	0					 		99.9000	В	22/04/2020
2,500,000	1,000.00	1.88	Actual/Actual	23/07/2026	7		23/07	1.88	1	GGB-FXD-230726-07Y-1.875-1.						 				
4,900,000	1,000.00	4.25	Actual/Actual	15/06/2033	10		15/06	4.25	1	GGB-FXD-150633-10Y-4.250-1	0					 				
3,500,000	1,000.00	1.88	Actual/Actual	24/01/2052	30		24/01	1.88	1	GGB-FXD-240152-30Y-1.875-1.						 				
3,700,000	1,000.00	1.75	Actual/Actual	18/06/2032	10		18/06	1.75	1	GGB-FXD-180632-10Y-1.750-1	0					 				
2,200,000	1,000.00	1.13 FLR	Actual/360	15/12/2027	5		- 15/12 - 15/03		1	GGB-FLT-151227-05Y-1.130-1.						 		102.1600	В	30/12/2022

#### **Government Bonds Notes**

Transactions Volume = (Pieces) \* (Nominal Price). Transactions Value = (Pieces) \* (Nominal Price) \* (price %) + (Accrued interest).

The Value of current coupon for the issues with NV 0.01 euro refers to NV 100 euros

FLR: Floating Interest Rate.

[1] - The Expiration Date of the interest bearing period and the Date for coupon payment.

Hellenic Exchanges – Athens Stock Exchange S.A.

Section 5, 2/2

Daily Official List Year: 145 Trading Day No: 61

Section 5: Bonds traded in Fixed Income Assets Market

Thursday, 28 March, 2024

# Treasury Bills & Zero Coupon Government Bonds

				13-W	leek Maturi	ty							26-W	/eek Maturi	ty							52-V	leek Maturit	у			
Issue	Exp.	Initial	Num Listed	Nominal	Issue	Last T	rade	Volume	N-4-	Exp.	Initial	Num Listed	Nominal	Issue	Last	Trade	Volume	Nete	Exp.	Initial	Num Listed	Nominal	Issue	Last 1	rade -	Volume	Note
Date	Date	Rate	Bonds	price	price	Price	Date	Traded	Note	Date	Rate	Bonds	price	price	Price	Date	Traded	Note	Date	Rate	Bonds	price	price	Price	Date	Traded	Note
09/06/2023																			07/06/2024	3.84	1,600,000	1,000.00	962.60				
08/09/2023																			06/09/2024	3.81	812,500	1,000.00	962.90				
08/12/2023																			06/12/2024	3.70	600,000	1,000.00	963.90				
08/03/2024																			07/03/2025	3.73	812,500	1,000.00	963.70				

Daily Official List

Year: 145 Trading Day No: 61

Theodox 20 Mark 2024

Section 5: Government Bonds Traded with the Open Outcry Method

Thursday, 28 March, 2024

Bonds in Circulation	Currency / Min nominal traded Value		Current Coupor Value	Note	Coupon	Trading Unit	Issue Date	Duration (years)	Today's Interest	A.I.C in days Bonds	Last price of previous days	Last ( Price	Outcry in C Buy / Se	ash (euro) II Date	Trades in Pieces		Life Max
Corporate	Bonds in Foreig	n Currenc	y and Euro														
103,746	GBP / 10	01/12	0.25		65	1	01/12/1930	98	2.5	360 National Mortgage Bank	2.27 05/02/1990	2.2	7 S	05/02/1996		2.27	2.27
0	GBP / 10	01/12	0.25		67	1	01/12/1928	100	2.5	360 National Mortgage Bank		-					

#### **Government Bonds Notes**

A.I.C: Accrued Interest Calculation base.

FLR: Floating Interest Rate.

 $\label{thm:continuity:equation:continuity:equation:continuity:equation:continuity:equation: The minimum tradeable Nominal Value for all Demeterialised Government Titles is 100 Euros.$ 

(μτφρ-0)

Section 5, 1/1

Daily Official List

Section 6: Additional Infos

Year: 145 Trading Day No: 61

Thursday, 28 March, 2024

# Athex & ATHEXClear Members List

Member Name				Stock Market		Derivati	ives Market	ATHE	XClear Member
Address	Phone	Fax	Market Member	Remote Member	Market Maker	Proprietary	Market Maker	General Clearing	Direct Clearing
. SARRIS SECURITIES S.A.			a						
, ΔΡΑΓΑΤΣΑΝΙΟΥ 6 ΑΤΗΙΝΑ	2103367700								
NEONIC SECURITIES C.I.F. P.L.C.			а						
ΛΑΪΟΥ 6, ΓΡ. 301B, ANNA COURT	35725337600								
ALPHA BANK S.A.								а	
ΣΤΑΔΙΟΥ 40 ΑΤΗΙΝΑ	2103260000								
ALPHA FINANCE INVESTMENT SERVICES SINGLE MEMBER SA			а		а	а	а		а
, ΠΑΝΕΠΙΣΤΗΜΙΟΥ 45 ΑΤΗΙΝΑ	2103677400								
RGUS STOCKBROKERS LTD			а	а		а			
25 , 25 ΛΕΩΦΟΡΟΣ ΔΗΜΟΣΘΕΝΗ ΣΕΒΕΡΗ	0035722717000		_	_					
ATLANTIC SECURITIES LTD i7, ΠΡΟΔΡΟΜΟΥ 37	0035722445400		а	а					
	0033722443400		а			а			
IXON SECURITIES S.A. 8, ΣΤΑΔΙΟΥ 48 ΑΤΗΙΝΑ	2103363800		а			a			
BETA SECURITIES S.A.	2103303000		а		а	а			а
9 , Λ.ΑΛΕΞΑΝΔΡΑΣ 29 ΑΤΗΙΝΑ	210 6478900		-			-			-
BNP PARIBAS S.A.								а	
AAMWAKOY 2 ATHINA	2107468525								
BOFA SECURITIES EUROPE SA			а	а					
51 RUE LA BO?TIE	+33 153655555								
CAPITAL SECURITIES S.A.			а			а			
58, ΜΗΤΡΟΠΟΛΕΩΣ 58 ΑΤΗΙΝΑ	2103369700								
CITIGROUP GLOBAL MARKETS EUROPE AG			а	а					
6, REUTERWEG 16	+49 691366-0								
CITIGROUP GLOBAL MARKETS LIMITED			а						
, 33 CANADA SQUARE -CANARY WHARF	+44 02079864000								
REDIT SUISSE BANK (EUROPE), S.A.			а						
CALLE AYALA 42, 3A PLANTA-B MADRID	+34917916000								
CREDIT SUISSE SECURITIES (EUROPE) LIMITED			а						
, ONE CABOT SQUARE LONDON	+44 2078888888								
CYCLOS SECURITIES S.A.			а			а			
19, XAPINAOY TPIKOYNH 6-8-10 ATHINA	2103364300								
DEUTSCHE BANK S.A.	44.00.754.54000	004411222/1427		а					
I , GREAT WINCHESTER STREET LONDON	+44 20 754 54209	00441133361437	_		_		_		
EUROBANK EQUITIES INVESTMENT FIRM SINGLE MEMBER SA ΦΙΛΕΛΛΗΝΩΝ 10 & ΞΕΝΟΦΩΝΤΟΣ 13 ΑΤΗΙΝΑ	2103720425		а		а	а	а		а
EUROBANK S.A.	2103720423							а	
ΟΘΩΝΟΣ 8 ΑΤΗΙΝΑ	2144043907							а	
EUROCORP INVESTMENT SERVICES S.A.	2144043707		а			а			а
4, ΠΛ.ΦΙΛΙΚΗΣ ΕΤΑΙΡΕΙΑΣ 14 ΑΤΗΙΝΑ	2107263600								
EUROTRUST INVESTMENT FIRM SA			а						
13, ΣΕΒΑΣΤΟΥΠΟΛΕΩΣ 113 ΑΤΗΙΝΑ	2103363100								
EUROXX SECURITIES S.A.			а		а	а	а		а
7, PALEOLOGOU CHALANDRI	+30 2106879400	210-6879401							
7, PALAIOLOGOU CHALANDRI	(210)-6879400	(210)-6879401							
REEDOM FINANCE EUROPE LTD			а	а					
XPIΣTAKH KPANOY 20	035725257786								
G. A. PERVANAS SECURITIES- INVESTMENT SERVICES S.A.			а						
7-9, ΣΟΦΟΚΛΕΟΥΣ 7-9 ΑΤΗΙΝΑ	2103727200								
GLOBAL CAPITAL SECURITIES & FINANCIAL SERVICES LTD			а	а					
0, Λ.ΑΡΧΙΕΠΙΣΚΟΠΟΥ ΜΑΚΑΡΙΟΥ Γ50	0035722710710								
REENPOST TRADING EUROPE LTD			а	а	а				
KIMONOS 3, ACROPOLIS MANSIONS, 2ND FLOOR, FLAT/OFFICE 202	035722521389								
ELLENIC AMERICAN SECURITIES S.A.			а		а	а			а
7, ΑΝΔΡΕΑ ΠΑΠΑΝΔΡΕΟΥ 27 MAROUSI	2103311100								
ELLENIC BANK (INVESTMENTS) LTD	057	057.5355		а					
AVE.KYRIAKOU MATSI 31 - PO BOX 24747 NICOSIA	+357 22500100	357 22500110							
SBC CONTINENTAL EUROPE	210/2/25							а	
09-111, Λ.ΜΕΣΟΓΕΙΩΝ 109-111	2106960000								
NDEX SECURITIES S.A.			а						
ADAFATZANIOV 4 ATLIINA	2102212020								
6, ΔΡΑΓΑΤΣΑΝΙΟΥ 6 ATHINA J. CHR. MAVRIKIS SECURITIES S.A.	2103213920		а						

# Athex & ATHEXClear Members List

Member Name				Stock Market		Derivati	ives Market	ATHE	(Clear Membe
Address	Phone	Fax	Market Member	Remote Member	Market Maker	Proprietary	Market Maker	General Clearing	Direct Clearing
APPA SECURITIES S.A.			а			а			
5, BAΛAΩPITOY 15 ATHINA	2103678600								
ARAMANOF SECURITIES & INVESTMENT SERVICES S.A.			а						
ΠΛ.ΑΓ.ΘΕΟΔΩΡΩΝ 2 ΑΤΗΙΝΑ	2103212947								
AIKI FINANCIAL SERVICES LTD				а					
6, AVE. VYRONOS NICOSIA	357 22367367	357 22718567							
EON DEPOLAS SECURITIES S.A.			а		а	а			
, ΧΡΗΣΤΟΥ ΛΑΔΑ 1 ΑΤΗΙΝΑ	2103213276 -28								
IEGA EQUITY SECURITIES & FINANCIAL SERVICES PUBLIC LTD			а	а		а			
2-44, ΛΕΩΦ.ΓΡΙΒΑ ΔΙΓΕΝΗ 42-44	0035722711711								
IERIT SECURITIES S.A			а		а	а			а
, ΣΟΦΟΚΛΕΟΥΣ 5 ΑΤΗΙΝΑ	2141008814								
IERRILL LYNCH INTERNATIONAL			а						
, 2 KING EDWARD STREET LONDON	+44 20276281000								
. CHRYSSOCHOIDIS SECURITIES S.A.			а			а			а
-9, ΣΟΦΟΚΛΕΟΥΣ 7-9 ΑΤΗΙΝΑ	2103213913								
ATIONAL BANK OF GREECE S.A.			а		а	а		а	
6, AIOLOU STR. ATHINA	(210)-3341000	(210)-3228187							
B, AKADIMIAS STR. ATHINA	(210)-3328817	(210)-3328678							
ATIONAL SECURITIES SINGLE MEMBER SA	(210) 0020017	(210) 0020070	а		а	а	а		
6, ΛΕΩΦΟΡΟΣ ΑΘΗΝΩΝ 128-132 & ΙΦΙΓΕΝΙΑΣ ΑΤΗΙΝΑ	2103328784		•		•				
UNTIUS BROKERAGE AND INVESTMENT SERVICES S.A	2100020704		а						
, ΔPAΓATΣANIOY 6 ATHINA	2103350599								
ONE PLUS CAPITAL LIMITED	2103330377		а	а					
75 PRODROMOU AVENUE NICOSIA 1307	35722873760			•					
OPTIMA BANK S.A.	33722073700		а		а	а	а	а	
AIGIALEIAS 32 & PARADEISOY MAROUSI	210 8173000				•		•		
PANCRETA BANK S.A	210 017 3000							а	
IKAPOY 5	2810338746								
	2010330740		а		а	а	а		
ANTELAKIS SECURITIES S.A. 7, ΕΘΝΙΚΗΣ ΑΝΤΙΣΤΑΣΕΩΣ 57, ΚΤΙΡΙΟ Β CHALANDRI	2106965000		a			a	•		
	2100703000								
IRAEUS BANK S.A. AMEPIKHΣ 4 ATHINA	2103335000		а			а		а	
	2103335000		_		_	_			_
PIRAEUS SECURITIES S. A.	2102254100		а		а	а	а		а
0, ΣΤΑΔΙΟΥ 10 ATHINA	2103354100		_	_					
ROCHOICE SECURITIES LTD	005704//4400		а	а					
7, ΛΕΩΦ.ΣΠΥΡΟΥ ΚΥΠΡΙΑΝΟΥ 57, ΑΚΙΝΗΤΑ Φ	035724661192								
HARELINK SECURITIES & FINANCIAL SERVICES LTD	057 0055 1000		а			а			
, HOUSE-ØEOTOKH 6 MEГАРО ЕЛЛНNA	+357 22554200								
OCIETE GENERALE S.A.			а	а		а			
17 COURS VALMY, CEDEX	+157290504								
OLIDUS SECURITIES S.A			а			а			а
4, ΛΟΥΙΖΗΣ PIANKOYP 64 ATHINA	2106900600								
T. EM. LAVRENTAKIS SECURITIES S.A.			а			а			
9, ΣΟΦΟΚΛΕΟΥΣ 7-9 ΑΤΗΙΝΑ	2103213336								
HE CYPRUS INVESTMENT & & SECURITIES CORPORATION LTD			а	а					
54, 1 AG. PROKOPIOU & POSIDONOS 1ST FLOOR	0035722121700								
IBS EUROPE SE			а	а					
OPERNTURM, BOCKENHEIMER LANDSTRASSE 2-4	496921790								
BS LIMITED				а					
, FINSBURY AVENUE LONDON	+44 2075687135								

Daily Official ListYear: 145 Trading Day No: 61Section 6: Additional InfosThursday, 28 March, 2024

# List of Stocks under Market Making operations

ecurities	Stock Category
Market Maker	Start Market Making
ILS MULTIMEDIA SA (CR)	Suspension Status
PIRAEUS SECURITIES S. A.	01/08/2019
LPHA ETF FTSE Athex Large Cap	Exchange Traded Funds (ETFs)
ALPHA FINANCE INVESTMENT SERVICES SINGLE MEMBER SA	02/01/1900
NATIONAL SECURITIES SINGLE MEMBER SA	02/01/1900
DMIE (IPTO) HOLDING S.A. (CR)	Main Market
EUROBANK EQUITIES INVESTMENT FIRM SINGLE MEMBER SA	24/05/2021
HELLENIC AMERICAN SECURITIES S.A.	09/03/2020
PIRAEUS SECURITIES S. A.	29/06/2017 Main Market
EGEAN AIRLINES (CR)  EUROBANK EQUITIES INVESTMENT FIRM SINGLE MEMBER SA	22/09/2020
LPHA SERVICES HOLD (CR)	Main Market
ALPHA FINANCE INVESTMENT SERVICES SINGLE MEMBER SA	29/02/2016
EUROBANK EQUITIES INVESTMENT FIRM SINGLE MEMBER SA	22/10/2006
GREENPOST TRADING EUROPE LTD	12/06/2023
HELLENIC AMERICAN SECURITIES S.A.	25/07/2014
LEON DEPOLAS SECURITIES S.A.	04/01/2016
MERIT SECURITIES S.A	03/09/2012
NATIONAL SECURITIES SINGLE MEMBER SA	02/01/1900
PIRAEUS SECURITIES S. A.	28/05/2009
LPHA TRUST HOLDINGS (CR)	Main Market
EUROBANK EQUITIES INVESTMENT FIRM SINGLE MEMBER SA	06/02/2023
LEON DEPOLAS SECURITIES S.A.	04/01/2021
LUMIL (CR)	Main Market
PIRAEUS SECURITIES S. A.	31/07/2023
NDROMEDA SA (CR)	Main Market
BETA SECURITIES S.A.	15/02/2021
OPTIMA BANK S.A.	03/04/2023
TTICA BANK S.A. (CR)	Main Market
EUROXX SECURITIES S.A.	22/01/2016
USTRIACARD (CB)	Main Market
BETA SECURITIES S.A.	23/03/2023
EUROBANK EQUITIES INVESTMENT FIRM SINGLE MEMBER SA	15/05/2023
UTOHELLAS SA (CR)	Main Market
ALPHA FINANCE INVESTMENT SERVICES SINGLE MEMBER SA	01/07/2019
EUROXX SECURITIES S.A.	02/07/2018
VAX S.A. (CR)	Main Market
EUROBANK EQUITIES INVESTMENT FIRM SINGLE MEMBER SA	14/12/2015
OPTIMA BANK S.A.	04/09/2023 01/02/2021
PIRAEUS SECURITIES S. A.	Main Market
VE (CR)  EUROXX SECURITIES S.A.	05/06/2020
RIQ PROPERTIES (CR)	Main Market
EUROBANK EQUITIES INVESTMENT FIRM SINGLE MEMBER SA	09/09/2019
LEON DEPOLAS SECURITIES S.A.	22/02/2021
PIRAEUS SECURITIES S. A.	05/02/2024
C HBC AG (CR)	Main Market
BETA SECURITIES S.A.	08/03/2021
NATIONAL SECURITIES SINGLE MEMBER SA	02/01/1900
PIRAEUS SECURITIES S. A.	04/05/2015
ENERGY HOLDINGS (CB)	Main Market
ALPHA FINANCE INVESTMENT SERVICES SINGLE MEMBER SA	02/01/2016
EUROBANK EQUITIES INVESTMENT FIRM SINGLE MEMBER SA	02/01/2016
OPTIMA BANK S.A.	14/03/2022
PANTELAKIS SECURITIES S.A.	27/12/2022
NL CAPITAL (CR)	Main Market
MERIT SECURITIES S.A	01/10/2018
MAND (CR)	Main Market
ALPHA FINANCE INVESTMENT SERVICES SINGLE MEMBER SA	08/08/2022
EUROBANK EQUITIES INVESTMENT FIRM SINGLE MEMBER SA	08/08/2022
PANTELAKIS SECURITIES S.A.	15/05/2023
KTER SA (CR)	Main Market
BETA SECURITIES S.A.	26/09/2022
EUROBANK EQUITIES INVESTMENT FIRM SINGLE MEMBER SA	16/10/2017
LEON DEPOLAS SECURITIES S.A.	21/05/2018
LASTRON (CR)	Main Market
LEON DEPOLAS SECURITIES S.A.	20/02/2017

Daily Official ListYear: 145 Trading Day No: 61Section 6: Additional InfosThursday, 28 March, 2024

# List of Stocks under Market Making operations

Securities	Stock Category
Market Maker	Start Market Making
ELLAKTOR (CR)	Main Market
ALPHA FINANCE INVESTMENT SERVICES SINGLE MEMBER SA	18/03/2019
EUROBANK EQUITIES INVESTMENT FIRM SINGLE MEMBER SA	01/06/2012
EUROXX SECURITIES S.A.	24/09/2018
NATIONAL SECURITIES SINGLE MEMBER SA	02/01/1900
PIRAEUS SECURITIES S. A.	22/10/2018
ELTON SA (CR)	Main Market
OPTIMA BANK S.A.	30/01/2023
ELVALHALCOR (CR)	Main Market
ALPHA FINANCE INVESTMENT SERVICES SINGLE MEMBER SA	07/05/2018
BETA SECURITIES S.A.	09/01/2023
EUROBANK EQUITIES INVESTMENT FIRM SINGLE MEMBER SA	07/05/2018
ENTERSOFT (CR)	Main Market
ALPHA FINANCE INVESTMENT SERVICES SINGLE MEMBER SA	23/03/2023
EUROBANK EQUITIES INVESTMENT FIRM SINGLE MEMBER SA	22/06/2020
EUROBANK HOLDINGS (CR)	Main Market
ALPHA FINANCE INVESTMENT SERVICES SINGLE MEMBER SA	09/01/2006
EUROBANK EQUITIES INVESTMENT FIRM SINGLE MEMBER SA	01/06/2012
GREENPOST TRADING EUROPE LTD	12/06/2023
HELLENIC AMERICAN SECURITIES S.A.	25/07/2014
LEON DEPOLAS SECURITIES S.A.	30/11/2018
MERIT SECURITIES S.A	06/11/2017
NATIONAL SECURITIES SINGLE MEMBER SA	02/01/1900
PIRAEUS SECURITIES S. A.	28/09/2009
EUROCONSULTANTS S.A. (CR)	Main Market
OPTIMA BANK S.A.	01/02/2023
EYDAP S.A. (CR)	Main Market
ALPHA FINANCE INVESTMENT SERVICES SINGLE MEMBER SA	27/01/2020
EUROBANK EQUITIES INVESTMENT FIRM SINGLE MEMBER SA	10/06/2019
FOURLIS (CR)	Main Market
EUROBANK EQUITIES INVESTMENT FIRM SINGLE MEMBER SA	01/12/2016
PIRAEUS SECURITIES S. A.	06/03/2017
GEK TERNA (CR)	Main Market
BETA SECURITIES S.A.	08/03/2021
EUROBANK EQUITIES INVESTMENT FIRM SINGLE MEMBER SA	24/05/2021
PIRAEUS SECURITIES S. A.	29/08/2019
GR. SARANTIS S.A. (CR)	Main Market
BETA SECURITIES S.A.	14/05/2012
EUROBANK EQUITIES INVESTMENT FIRM SINGLE MEMBER SA	24/10/2016
HELLENIC EXCHANGES-A.S.E. (CR)	Main Market
HELLENIC AMERICAN SECURITIES S.A.	01/09/2014
NATIONAL SECURITIES SINGLE MEMBER SA	02/01/1900
PIRAEUS SECURITIES S. A.	04/05/2015
HELLENIQ ENERGY (CR)	Main Market
ALPHA FINANCE INVESTMENT SERVICES SINGLE MEMBER SA	07/11/2023
EUROBANK EQUITIES INVESTMENT FIRM SINGLE MEMBER SA	01/11/2023
HELLENIC AMERICAN SECURITIES S.A.	14/09/2015
PIRAEUS SECURITIES S. A.	20/03/2017
IDEAL HOLDINGS (CR)	Main Market
EUROBANK EQUITIES INVESTMENT FIRM SINGLE MEMBER SA	07/06/2021
PIRAEUS SECURITIES S. A.	07/06/2021
INTERCONTINENTAL (CR)	Main Market
LEON DEPOLAS SECURITIES S.A.	03/06/2019
NTERLIFE G.C.I.(CR)	Main Market
BETA SECURITIES S.A.	24/10/2022
PIRAEUS SECURITIES S. A.	22/01/2024
Interwood-xylemporia (CR)	Main Market
EUROBANK EQUITIES INVESTMENT FIRM SINGLE MEMBER SA	05/07/2021
PANTELAKIS SECURITIES S.A.	01/07/2021
INTRAKAT (CR)	Main Market
BETA SECURITIES S.A.	04/10/2021
PANTELAKIS SECURITIES S.A.	10/10/2022
JUMBO SA (CR)	Main Market
BETA SECURITIES S.A.	01/02/2021
EUROBANK EQUITIES INVESTMENT FIRM SINGLE MEMBER SA	25/05/2020
GREENPOST TRADING EUROPE LTD	12/06/2023
MERIT SECURITIES S.A	06/11/2017
PIRAEUS SECURITIES S. A.	06/03/2017
	55,0012011

Daily Official List Year: 145 Trading Day No: 61 Thursday, 28 March, 2024 Section 6: Additional Infos

# List of Stocks under Market Making operations

ecurities	Stock Category
Market Maker	Start Market Making
LOUKINAS - LAPPAS SA (CR)	Main Market
OPTIMA BANK S.A.	02/01/2023
RI-KRI S.A. (CR)	Main Market
EUROBANK EQUITIES INVESTMENT FIRM SINGLE MEMBER SA	07/05/2018
PIRAEUS SECURITIES S. A.	11/12/2023
AMDA DEVELOPMENT SA (CR)  EUROBANK EQUITIES INVESTMENT FIRM SINGLE MEMBER SA	Main Market 08/12/2014
PANTELAKIS SECURITIES S.A.	06/11/2017
PIRAEUS SECURITIES S. A.	29/06/2017
AMPSA HOTEL SA (CR)	Main Market
LEON DEPOLAS SECURITIES S.A.	16/01/2017
OTODYNAMICS S.A. (CR)	Main Market
OPTIMA BANK S.A.	25/08/2023
OTOR OIL (CR)	Main Market
BETA SECURITIES S.A.	08/03/2021
EUROBANK EQUITIES INVESTMENT FIRM SINGLE MEMBER SA	22/10/2006
GREENPOST TRADING EUROPE LTD LEON DEPOLAS SECURITIES S.A.	12/06/2023
MERIT SECURITIES S.A.	01/04/2019 25/02/2019
MERTI SECURITIES S.A  NATIONAL SECURITIES SINGLE MEMBER SA	25/02/2019 02/01/1900
PIRAEUS SECURITIES SINGLE MEMBER SA	02/01/1900
PLE KEDROS (CR)	Main Market
OPTIMA BANK S.A.	16/10/2023
OPTIMA BANK S.A.	08/11/2023
YTILINEOS (CR)	Main Market
ALPHA FINANCE INVESTMENT SERVICES SINGLE MEMBER SA	15/04/2019
BETA SECURITIES S.A.	11/04/2022
EUROBANK EQUITIES INVESTMENT FIRM SINGLE MEMBER SA	20/09/2017
GREENPOST TRADING EUROPE LTD	12/06/2023
MERIT SECURITIES S.A	25/02/2019
NATIONAL SECURITIES SINGLE MEMBER SA	02/01/1900
PIRAEUS SECURITIES S. A.	04/05/2015
AFPAKTOS TEXTILE (CR)	Main Market
OPTIMA BANK S.A.  ATIONAL BANK (CR)	29/01/2024 Main Market
ALPHA FINANCE INVESTMENT SERVICES SINGLE MEMBER SA	09/01/2006
EUROBANK EQUITIES INVESTMENT FIRM SINGLE MEMBER SA	22/10/2006
GREENPOST TRADING EUROPE LTD	12/06/2023
HELLENIC AMERICAN SECURITIES S.A.	25/07/2014
LEON DEPOLAS SECURITIES S.A.	20/05/2015
MERIT SECURITIES S.A	03/09/2012
NATIONAL SECURITIES SINGLE MEMBER SA	02/01/1900
PIRAEUS SECURITIES S. A.	08/09/2008
PAP (CR)	Main Market
ALPHA FINANCE INVESTMENT SERVICES SINGLE MEMBER SA	09/01/2006
EUROBANK EQUITIES INVESTMENT FIRM SINGLE MEMBER SA	22/10/2006
GREENPOST TRADING EUROPE LTD	12/06/2023
HELLENIC AMERICAN SECURITIES S.A.	25/07/2014
MERIT SECURITIES S.A	20/03/2017
NATIONAL SECURITIES SINGLE MEMBER SA	02/01/1900
PIRAEUS SECURITIES S. A.  DTIMA RANK (CD)	04/05/2015 Main Market
PTIMA BANK (CR)  ALPHA FINANCE INVESTMENT SERVICES SINGLE MEMBER SA	Main Market 12/12/2023
EUROBANK EQUITIES INVESTMENT SERVICES SINGLE MEMBER SA	12/12/2023
OPTIMA BANK S.A.	06/11/2023
RILINA PROPERTIES REIC (CR)	Main Market
EUROBANK EQUITIES INVESTMENT FIRM SINGLE MEMBER SA	11/12/2023
LEON DEPOLAS SECURITIES S.A.	11/12/2023
TE (CR)	Main Market
ALPHA FINANCE INVESTMENT SERVICES SINGLE MEMBER SA	09/01/2006
EUROBANK EQUITIES INVESTMENT FIRM SINGLE MEMBER SA	22/10/2006
GREENPOST TRADING EUROPE LTD	12/06/2023
LIFT FAIR AMERICAN CECURITIES OF	25/07/2014
HELLENIC AMERICAN SECURITIES S.A.	20/04/2015
HELLENIC AMERICAN SECURITIES S.A. LEON DEPOLAS SECURITIES S.A.	20/03/2017
LEON DEPOLAS SECURITIES S.A.	02/01/1900
LEON DEPOLAS SECURITIES S.A.  MERIT SECURITIES S.A  NATIONAL SECURITIES SINGLE MEMBER SA  PIRAEUS SECURITIES S. A.	08/09/2008
LEON DEPOLAS SECURITIES S.A. MERIT SECURITIES S.A NATIONAL SECURITIES SINGLE MEMBER SA	

Hellenic Exchanges – Athens Stock Exchange S.A. Sales & Business Development Division

Daily Official ListYear: 145 Trading Day No: 61Section 6: Additional InfosThursday, 28 March, 2024

# List of Stocks under Market Making operations

LIST OF STOCKS UNDER MAINER MAKING OPERATIONS	Ol-al-Oal
Securities	Stock Category
Market Maker	Start Market Making
PAPOUTSANIS (CR)	Main Market
ALPHA FINANCE INVESTMENT SERVICES SINGLE MEMBER SA	19/11/2018
BETA SECURITIES S.A.	25/11/2013
PETROPOULOS PETROS (CR)	Main Market
EUROBANK EQUITIES INVESTMENT FIRM SINGLE MEMBER SA	01/04/2019
PANTELAKIS SECURITIES S.A.  RIDAELIS EINANCIAL HOLD (CD)	16/03/2020 Main Market
PIRAEUS FINANCIAL HOLD (CR)  ALPHA FINANCE INVESTMENT SERVICES SINGLE MEMBER SA	15/04/2019
EUROBANK EQUITIES INVESTMENT FIRM SINGLE MEMBER SA	22/10/2006
EUROXX SECURITIES S.A.	15/02/2016
GREENPOST TRADING EUROPE LTD	12/06/2023
HELLENIC AMERICAN SECURITIES S.A.	25/07/2014
LEON DEPOLAS SECURITIES S.A.	30/11/2018
MERIT SECURITIES S.A	16/09/2013
NATIONAL SECURITIES SINGLE MEMBER SA	02/01/1900
PIRAEUS SECURITIES S. A.	16/02/2009
PPC (CR)	Main Market
ALPHA FINANCE INVESTMENT SERVICES SINGLE MEMBER SA	09/01/2006
BETA SECURITIES S.A.	01/02/2021
EUROBANK EQUITIES INVESTMENT FIRM SINGLE MEMBER SA	22/10/2006
GREENPOST TRADING EUROPE LTD	12/06/2023
HELLENIC AMERICAN SECURITIES S.A.	01/09/2014
MERIT SECURITIES S.A	06/11/2017
NATIONAL SECURITIES SINGLE MEMBER SA	02/01/1900
PIRAEUS SECURITIES S. A.	28/09/2009
PREMIA (CR)	Main Market
BETA SECURITIES S.A.	01/06/2021
LEON DEPOLAS SECURITIES S.A.	05/12/2022
PANTELAKIS SECURITIES S.A.	23/12/2021
PROFILE SA (CR)	Main Market
OPTIMA BANK S.A.	03/04/2023
PANTELAKIS SECURITIES S.A.	01/07/2019
QUALITY & RELIABILITY SA (CR)	Main Market
OPTIMA BANK S.A.	03/01/2023
QUEST HOLDINGS (CR)	Main Market
BETA SECURITIES S.A.	26/03/2018
EUROBANK EQUITIES INVESTMENT FIRM SINGLE MEMBER SA	28/01/2019
REVOIL (CR)	Main Market
BETA SECURITIES S.A.	26/06/2023
SIDMA STEEL (CR)	Main Market
OPTIMA BANK S.A.	25/05/2023
SPACE HELLAS SA (CR)	Main Market
MERIT SECURITIES S.A	09/12/2022
TECHNICAL OLYMPIC SA (CR)	Main Market
OPTIMA BANK S.A.	05/07/2023
TERNA ENERGY (CR)	Main Market
EUROBANK EQUITIES INVESTMENT FIRM SINGLE MEMBER SA	24/05/2021
PIRAEUS SECURITIES S. A.	09/12/2019
THRACE PLASTICS SA (CR)	Main Market
ALPHA FINANCE INVESTMENT SERVICES SINGLE MEMBER SA	26/03/2018
LEON DEPOLAS SECURITIES S.A.	28/03/2024
TITAN CEMENT (CB)	Main Market
BETA SECURITIES S.A.	01/02/2021
EUROBANK EQUITIES INVESTMENT FIRM SINGLE MEMBER SA	06/11/2019
PIRAEUS SECURITIES S. A.	18/01/2021
TRADE ESTATES REIC (CR)	Main Market
EUROBANK EQUITIES INVESTMENT FIRM SINGLE MEMBER SA	08/11/2023
EUROBANK EQUITIES INVESTMENT FIRM SINGLE MEMBER SA	10/11/2023
PANTELAKIS SECURITIES S.A.	08/11/2023
PANTELAKIS SECURITIES S.A.	10/11/2023
TZIRAKIAN PROFIL (CR)	Main Market
LEON DEPOLAS SECURITIES S.A.	19/07/2021
VIOHALCO SANV (CB)	Main Market
	11/03/2008
ALPHA FINANCE INVESTMENT SERVICES SINGLE MEMBER SA	
EUROBANK EQUITIES INVESTMENT FIRM SINGLE MEMBER SA MERIT SECURITIES S.A	04/03/2014 17/03/2014

Daily Official List	real. 143 frauling Day No. 01
Section 7: Index Futures	Thursday, 28 March, 2024

	Underlyir	ng Asset									ſ	Derivatives Market					
Price max	Price min	Closing price	e change	Delivery Month	Open price	Price max	Price min	Last price	Closing price	Last Bid	Last Ask	Fixing price*	Life high	Life low	Trades	Volume	Open Interest
FTSE/Ath	nex Large	е Сар															(Trade Unit: 1 Index Point x 2€, Cash Settlement)
3,429.10	3,398.23	3,420.41	0.40%	April 2024	3,407.00	3,435.00	3,405.00	3,428.00	3,428.00				3,502.50		112	304	4,897
				May 2024	3,430.00	3,449.00	3,428.00	3,449.00	3,449.00				3,460.50		6	6	99
				June 2024					3,423.00								
				September 2024					3,440.25								
				December 2024					3,457.50								
				March 2025					3,474.75								
FTSE/Ath	nex Bank	S															(Trade Unit: 1 Index Point x 15€, Cash Settlement)
1,204.41	1,190.78	1,194.91	-0.41%	June 2024					1,226.25				1,290.00				1,384
				September 2024					1,211.50								
				December 2024					1,217.75								
				March 2025					1,223.75								
MSCI GR	EECE RE	EBASED															(Trade Unit: 1 Index Point x 2€, Cash Settlement)
5,434.11	5,378.78	5,416.76	0.39%	April 2024					5,371.00				5,519.25				90
				May 2024					5,371.00				5,547.00				10
				June 2024					5,362.00				5,463.25				20
				July 2024					5,314.75				5,364.00				10
				August 2024					5,438.50								
				September 2024					5,449.00								
				December 2024					5,476.25								
				March 2025					5,503.50								<b></b>

Fixing prices and final open positions can be retrieved from the following path <a href="http://www.helex.gr/el/web/guest/statistics-end-of-day-derivatives">http://www.helex.gr/el/web/guest/statistics-end-of-day-derivatives</a>

						atives Market	Deriva								t	erlying Asse	Uı
Open Interest	olume/	V	Trades	Life low	Life high	Fixing price*	d Last Ask	Last Bid	ing price	st price Clos	Price min La	rice max P	Open price P	Delivery Month	ce change	e min Closing pri	ce max F
(Contract Size: 100 Securities, Physical De															.A. (CR)	) HOLDING S	MIE (IPT
28,495	157		22		2.44				2.30	2.30	2.28	2.31	2.31	June 2024	-0.88%	245 2.265	2.29
									2.31					September 2024			
									2.32					December 2024			
<u>-</u>									2.33					March 2025			
(Contract Size: 100 Securities, Physical De																LINES (CR)	GEAN A
5,230	11		9		12.77				11.98	11.98	11.91	11.98	11.91	June 2024	0.16%	2.34 12.54	12.62
									12.64					September 2024			
									12.71					December 2024			
									12.77					March 2025			
(Contract Size: 100 Securities, Physical De															(CR)	ICES HOLD	PHA SE
187,148	8,468		239		1.82				1.65	1.65	1.64	1.67	1.67	June 2024	-1.09%	626 1.63	1.65
									1.66					September 2024			
									1.67					December 2024			
									1.68					March 2025			
(Contract Size: 100 Securities, Physical De															CR)	L AIRPORT (	HENS IN
626	55		8	8.35	8.65				8.35	8.35	8.35	8.40	8.40	June 2024	-0.93%	3.5 8.5	8.58
									8.66					September 2024			
									8.71					December 2024			
									8.75					March 2025			
(Contract Size: 100 Securities, Physical De																S SA (CR)	TOHELI
236					13.67				12.69					June 2024	0.30%	3.22 13.3	13.4
									13.39					September 2024			
									13.46					December 2024			
									13.52					March 2025			
(Contract Size: 100 Securities, Physical De																CR)	AX S.A.
895					1.72				1.64					June 2024	-1.37%	588 1.588	1.614
									1.63					September 2024			
									1.63					December 2024			
									1.64					March 2025			
(Contract Size: 100 Securities, Physical De																(CR)	HBC A
60					29.10				29.54					June 2024	0.44%	9.25 29.5	29.57
									29.66					September 2024			
									29.81					December 2024			
									29.96					March 2025			

Fixing prices and final open positions can be retrieved from the following path <a href="http://www.helex.gr/el/web/guest/statistics-end-of-day-derivatives">http://www.helex.gr/el/web/guest/statistics-end-of-day-derivatives</a>

Hellenic Exchanges – Athens Stock Exchange S.A. Sales & Business Development Division

Section 7, 1/5

						tives Market	Derivat									Asset	nderlying	ι
Open Interest	olume	٧	Trades	fe low	Life high Li	Fixing price*	Last Ask	Last Bid	ng price	st price Closi	rice min Las	rice max P	Open price Pr	Delivery Month	change	osing price	Price min C	rice max
(Contract Size: 100 Securities, Physical De															1	GS (CB)	HOLDIN	ENERG
4,943	196		21		7.61				7.23	7.23	7.23	7.34	7.26	June 2024	0.28%	7.15	7.13	7.26
									7.20					September 2024				
···									7.24					December 2024				
									7.27					March 2025				
(Contract Size: 100 Securities, Physical De																	R (CR)	LLAKTO
5,113	306		50		2.70				2.63	2.63	2.61	2.67	2.64	June 2024	-0.38%	2.63	2.59	2.65
									2.67					September 2024				
									2.68					December 2024				
									2.69					March 2025				
(Contract Size: 100 Securities, Physical De																₹)	COR (CI	LVALHA
4,236	13		6		2.28				1.99	1.99	1.99	2.00	2.00	June 2024	-0.41%	1.962	1.962	1.996
									1.99					September 2024				
									2.00					December 2024				
									2.01					March 2025				
(Contract Size: 100 Securities, Physical De															R)	NGS (CF	K HOLDI	JROBAI
43,519	398		51		2.00				1.80	1.80	1.78	1.80	1.80	June 2024	-0.34%	1.782	1.77	1.7905
									1.81					September 2024				
									1.81					December 2024				
									1.82					March 2025				
(Contract Size: 100 Securities, Physical De																	A. (CR)	YDAP S.
4,305	7		2		6.10				5.98	5.98	5.95	5.98	5.95	June 2024	0.34%	5.97	5.91	5.99
									6.01					September 2024				
									6.04					December 2024				
									6.07					March 2025				
(Contract Size: 100 Securities, Physical De																	CR)	OURLIS
1,124					4.38				4.29					June 2024	-0.35%	4.25	4.205	4.25
									4.31					September 2024				
									4.33					December 2024				
									4.35					March 2025				
(Contract Size: 100 Securities, Physical De																	A (CR)	EK TER
15,668	256		31		17.26				17.10	17.10	17.01	17.26	17.01	June 2024	0.48%	16.88	16.78	17.1
									16.97					September 2024				
									17.05					December 2024				
									17.14					March 2025				

Fixing prices and final open positions can be retrieved from the following path <a href="http://www.helex.gr/el/web/guest/statistics-end-of-day-derivatives">http://www.helex.gr/el/web/guest/statistics-end-of-day-derivatives</a>

Hellenic Exchanges – Athens Stock Exchange S.A. Sales & Business Development Division

Section 7, 2/5

					atives Market	Derivat									g Asset	nderlyin	ι
Open Interest	Volume	Trades	fe low	Life high Lif	Fixing price*	Last Ask	Last Bid	ing price	st price Closi	Price min Las	rice max P	Open price Pr	Delivery Month	change	losing price	Price min C	Price max
(Contract Size: 100 Securities, Physical De														S.E. (CR)	NGES-A.	EXCHA	IELLENIC
8,994	442	68		5.71				5.46	5.46	5.46	5.59	5.59	June 2024	0.18%	5.46	5.45	5.52
								5.50					September 2024				
								5.53					December 2024				
	 							5.56					March 2025				
(Contract Size: 100 Securities, Physical De															Y (CR)	ENERG'	IELLENIC
5,746	131	29		8.80				8.48	8.48	8.48	8.60	8.60	June 2024	-2.11%	8.34	8.34	8.55
						***		8.60					September 2024				
								8.65					December 2024				
	 							8.69					March 2025				
(Contract Size: 100 Securities, Physical De														)	NGS (CR	M HOLDII	NTRACO
8,253	105	36		4.30				3.70	3.70	3.70	3.77	3.74	June 2024	-0.41%	3.665	3.64	3.74
								3.72					September 2024				
								3.73					December 2024				
								3.75					March 2025				
(Contract Size: 100 Securities, Physical De																(CR)	NTRAKA
2,625				5.66				5.32					June 2024	-0.55%	5.38	5.3	5.45
								5.46					September 2024				
								5.49					December 2024				
	 							5.52					March 2025				
(Contract Size: 100 Securities, Physical De																A (CR)	UMBO S
487	1	1		27.03				26.55	26.55	26.55	26.55	26.55	June 2024	1.68%	26.7	26.16	26.74
						***		26.52					September 2024				
								26.65					December 2024				
	 							26.78					March 2025				
(Contract Size: 100 Securities, Physical De														(CR)	∕IENT SA	EVELOP	amda d
5,933	57	7		7.20				6.88	6.88	6.78	6.88	6.79	June 2024	0.37%	6.75	6.68	6.775
								6.79					September 2024				
								6.83					December 2024				
	 							6.86					March 2025				
(Contract Size: 100 Securities, Physical De																	IIG (CR)
97				4.25				4.12					June 2024	0.00%	4.1	4.03	4.1
								4.14					September 2024				
								4.16					December 2024				
								4.18					March 2025				

Fixing prices and final open positions can be retrieved from the following path <a href="http://www.helex.gr/el/web/guest/statistics-end-of-day-derivatives">http://www.helex.gr/el/web/guest/statistics-end-of-day-derivatives</a>

Hellenic Exchanges – Athens Stock Exchange S.A. Sales & Business Development Division

Section 7, 3/5

						tives Market	Deriva									g Asset	Inderlyir	-
Open Interest	ne	Vo	Trades	e low	Life high Life	Fixing price*	Last Ask	Last Bid	ing price	st price Clos	rice min La	rice max F	Open price P	Delivery Month	change	Closing price	Price min	Price max
(Contract Size: 100 Securities, Physical Deli																	IL (CR)	OTOR (
386					27.99				27.37					June 2024	1.39%	27.62	27.1	27.74
									27.51					September 2024				
									27.65					December 2024				
									27.78					March 2025				
(Contract Size: 100 Securities, Physical Deli																	OS (CR)	IYTILINE
4,487	96		37		37.32				36.19	36.19	36.16	36.49	36.16	June 2024	-0.22%	35.76	35.6	36.16
									36.19					September 2024				
									36.37					December 2024				
									36.55					March 2025				
(Contract Size: 100 Securities, Physical Deli																(CR)	BANK	ATIONA
14,922	14		80		7.55				7.32	7.32	7.30	7.39	7.37	June 2024	-1.14%	7.256	7.246	7.378
									7.41					September 2024				
									7.45					December 2024				
									7.49					March 2025				
(Contract Size: 100 Securities, Physical Deli																	·)	PAP (CI
899	1		1		16.99				16.35	16.35	16.35	16.35	16.35	June 2024	2.58%	16.68	16.28	16.8
									16.42					September 2024				
									16.50					December 2024				
									16.58					March 2025				
(Contract Size: 100 Securities, Physical Deli																?)	ANK (CI	PTIMA I
- 35	3		3		8.25				8.20	8.20	8.20	8.25	8.20	June 2024	4.30%	8.24	7.9	8.28
									7.98					September 2024				
									8.02					December 2024				
									8.06					March 2025				
(Contract Size: 100 Securities, Physical Deli																		TE (CR)
7,196	11		6		14.07				13.86	13.86	13.70	13.86	13.70	June 2024	1.04%	13.67	13.47	13.72
									13.66					September 2024				
									13.73					December 2024				
									13.80					March 2025				
(Contract Size: 100 Securities, Physical Deli																	. (CR)	.P.A. S.
115	26		13		28.71				28.71	28.71	28.23	28.71	28.23	June 2024	2.86%	28.8	27.85	28.8
									28.28					September 2024				
···									28.42					December 2024				
									28.56					March 2025				

Fixing prices and final open positions can be retrieved from the following path <a href="http://www.helex.gr/el/web/guest/statistics-end-of-day-derivatives">http://www.helex.gr/el/web/guest/statistics-end-of-day-derivatives</a>

Hellenic Exchanges – Athens Stock Exchange S.A. Sales & Business Development Division

Section 7, 4/5

0000001171 0100111 4																maroda ji zo maroni zoz
Underlyin	ng Asset									Derivat	tives Market					
Price max Price min	Closing price	e change	Delivery Month	Open price P	Price max I	Price min La	ast price Clo	sing price	Last Bid	Last Ask	Fixing price*	Life high	Life low	Trades	Volume	Open Interest
PIRAEUS FINANC	IAL HOLI	D (CR)														(Contract Size: 100 Securities, Physical Delivery
3.928 3.8	3.876	1.15%	June 2024	3.89	3.97	3.84	3.91	3.91				4.26		139	2,803	78,966
			September 2024					3.84				4.05				2
			December 2024					3.89								
			March 2025					3.91								
PPC (CR)																(Contract Size: 100 Securities, Physical Delivery
11.69 11.46	11.63	1.48%	June 2024	11.65	11.82	11.64	11.70	11.70				12.75		30	121	29,736
			September 2024					11.57								
			December 2024					11.63								
			March 2025					11.69								
QUEST HOLDINGS	S (CR)															(Contract Size: 100 Securities, Physical Deliver
5.92 5.78	5.88	1.21%	June 2024					5.80				6.29				193
			September 2024					5.87								
			December 2024					5.90								
			March 2025					5.93								
TERNA ENERGY (	(CR)															(Contract Size: 100 Securities, Physical Delivery
18.35 17.77	18.02	1.58%	June 2024	18.09	18.51	17.97	18.34	18.34				18.56		101	477	28,364
			September 2024					17.91								
			December 2024					18.00								
			March 2025					18.09								
TITAN CEMENT (C	CB)															(Contract Size: 100 Securities, Physical Delivery
26.6 26.1	26.55	0.00%	June 2024	26.44	26.44	26.44	26.44	26.44				26.96		1	2	164
			September 2024					26.81								<u></u>
			December 2024					26.95								
			March 2025					27.08								
VIOHALCO SA/NV	(CB)															(Contract Size: 100 Securities, Physical Delivery
5.65 5.5	5.51	-1.61%	June 2024	5.67	5.68	5.58	5.59	5.59				6.43		41	143	5,301
			September 2024					5.66								
			December 2024					5.68								
			March 2025					5.71								

Fixing prices and final open positions can be retrieved from the following path <a href="http://www.helex.gr/el/web/guest/statistics-end-of-day-derivatives">http://www.helex.gr/el/web/guest/statistics-end-of-day-derivatives</a>

Hellenic Exchanges – Athens Stock Exchange S.A.
Sales & Business Development Division

FTSE/Athex Large Cap

(Trade Unit: 1 Index Point x 2€ - Excercise Style: European, Cash Settlement)

		Ü	•				C	all Optior	ns															Put O	ptions						
				April :							May 2	2024			Other Months				April	2024						May 2	2024			Other Months	
Excerise Price	Open price	Price max	x Price min	Last price	Closing price	Volume	Open Interest	Open price	Price max	Price min	Last price	Closing price	Volume	Open Interest	Volume Open Intere	st Open price	Price max	Price mir	n Last price	Closing price	Volume	Open Interest	Open price	Price max	Price min	Last price	Closing price	Volume	Open Interest	Volume Open Interest	Excerise Price
2,450	-	-	-	-			-	-	-	-		-	-	-		-	-	-		-		-		-	-	-	-		-		2,450
2,500	-	-	-		-	-	-	-			-	-		-			-	-	-	-		-		-	-		-	-	-		2,500
2,550							-					-		-		-				-		-	-		-		-				2,550
2,600	-	-	-	-	-	-		-	-	-	-	-	-	-			-	-	-	-	-	-		-	-	-	-	-	-		2,600
2,650	-	-	-	-		-	-	-	-	-	-	-	-	-		-	-	-	-	-	-	-	-	-	-	-	-	-	-		2,650
2,700		-	-	-	-	-	-	-	-	-	-	-	-	-		-	-	-	-	-	-	-		-	-	-	-	-	-		2,700
2,750	-	-	-		-	-	-	-	-		-	-	-	-		-	-	-		-	-	-	-	-	-	-	-	-	-		2,750
2,800	-	-	-	-	-	-	-	-	-	-	-	-	-	-			-	-	-	-	-	-	-	-	-	-	-	-	-		2,800
2,850	-	-	-		-	-	-	-	-		-	-	-	-		-	-	-		-	-	-	-	-	-	-	-	-	-		2,850
2,900	-	-	-	-	-	-	-	-	-	-	-	-	-	-			-	-	-	-	-	-	-	-	-	-	-	-	-		2,900
2,950	-	-	-	-		-	-	-	-	-	-	-	-	-		-	-	-	-	-	-		-	-	-	-	-	-			2,950
3,000	0.00	0.00	0.00	-	414.00	-	-	-	-	-	-	-	-	-		0.00	0.00	0.00	-	0.08	-	-		-	-	-	-	-	-		3,000
3,050	0.00	0.00	0.00	-	364.00		-	-	-	-	-	-	-	-		0.00	0.00	0.00	-	0.26		-	-	-	-	-	-	-	-		3,050
3,100	0.00	0.00	0.00	-	315.00	-	-	0.00	0.00	0.00	-	320.00	-	-		0.00	0.00	0.00	-	0.77	-	-	0.00	0.00	0.00	-	6.60	-	-		3,100
3,150	0.00	0.00	0.00	-	266.00		•	0.00	0.00	0.00	-	275.00	-	-		0.00	0.00	0.00	-	2.00		-	0.00	0.00	0.00	-	11.25	-	-		3,150
3,200	0.00	0.00	0.00	-	219.00	-	-	0.00	0.00	0.00	-	232.00	-	-		0.00	0.00	0.00	-	4.80	-	-	0.00	0.00	0.00	-	18.25	-	-		3,200
3,250	0.00	0.00	0.00	-	174.00	-	-	0.00	0.00	0.00	-	192.00	-	-		8.50	0.00	8.50	8.50	8.50	50	30	0.00	0.00	0.00	•	28.50	-	-		3,250
3,300	0.00	0.00	0.00	-	133.00	-	25	0.00	0.00	0.00	-	156.00	-	-		0.00	0.00	0.00	-	19.00	-	40	0.00	0.00	0.00	-	42.00	-	-		3,300
3,350	0.00	0.00	0.00	-	97.50	-	5	0.00	0.00	0.00	-	124.00	-	20		0.00	0.00	0.00		33.25	-	107	0.00	0.00	0.00	•	59.50	-	21		3,350
3,400	0.00	0.00	0.00	-	68.00		22	0.00	0.00	0.00	-	96.50	-	40		45.00	0.00	40.00	40.00	40.00	11	102	0.00	0.00	0.00	-	82.00	-	1		3,400
3,450	0.00	0.00	0.00	-	44.75	•	43	0.00	0.00	0.00	-	73.00	-	20		0.00	0.00	0.00		80.50	•	82	0.00	0.00	0.00	•	108.00	•	40		3,450
3,500	0.00	0.00	0.00	•	27.75		28	0.00	0.00	0.00	-	54.00	-	-		0.00		0.00	-	113.00	•	41	0.00	0.00	0.00	-	139.00	•			3,500
3,550	0.00	0.00	0.00	•	16.25	•	27	0.00	0.00	0.00	-	38.75	•	•		0.00	0.00	0.00	•	152.00	•	40	0.00	0.00	0.00	•	174.00	•	•		3,550
3,600	0.00	0.00	0.00	•	8.90	-	5	0.00	0.00	0.00	-	27.25	•	-		0.00	0.00	0.00	-	194.00	-	-	0.00	0.00	0.00	-	212.00	-	-		3,600
3,650	0.00	0.00	0.00	-	4.60	-	-	0.00	0.00	0.00	-	18.50	-	-		0.00		0.00	-	240.00	-	-	0.00	0.00	0.00	•	253.00	-	-		3,650
3,700	0.00	0.00	0.00	•	2.20	-	-	0.00	0.00	0.00	•	12.50	-	-		0.00		0.00	-	288.00		-	0.00	0.00	0.00	-	297.00	-	-		3,700
3,750	0.00	0.00	0.00	-	1.00	-	-	0.00	0.00	0.00	-	8.00	-	-		0.00	0.00	0.00	-	336.00	-	-	0.00	0.00	0.00	-	343.00	-	-		3,750
	Totals:					0	155						0	80	0 0						61	442						0	62	0 0	

Number of Trades:

ALPHA SERVICES HOLD (CR)

(Contract Size: 100 Securities, Excercise Style: American, Physical Delivery)

							С	all Optio	ns														Put O	otions					
				April 2024							May 2024			Other Month	<del></del>				il 2024						May 2024			Other Mon	iths
Excerise Price	Open price	Price max	Price min La	ast price Closing	price Vo	olume C	pen Interest	Open price	Price max	Price min	Last price Closing pric	e Volume	Open Interest	Volume Open In	erest Op	en Pri	ce max P	ice min Last pric	e Closing price	Volume	Open Interest	Open price	Price max	Price min L	ast price Closing pric	Volume	Open Interest	Volume Open	Interest Exceris
0.850						-						-	-								-					-	-		0.00
0.900							-					-	-							-	-						-		0.00
0.950						-	-					-	-							-	-						-		0.0
1.000							-					-	-							-	-						-		0.0
1.100	0.000	0.000	0.000	0.55	51	-	-	0.000	0.000	0.000	0.553	-	-		0.0	00 0	.000	.000	0.001	-	-	0.000	0.000	0.000	0.001	-	-		0.0
1.200	0.000	0.000	0.000	0.45	52		-	0.000	0.000	0.000	0.454	-	-		0.0	00 0	.000	.000	0.001	-	-	0.000	0.000	0.000	0.001		-		0.0
1.300	0.000	0.000	0.000	0.35	52	-	-	0.000	0.000	0.000	0.355	-	-		0.0	00 0	.000	.000	0.001	-	-	0.000	0.000	0.000	0.001		-		0.0
1.400	0.000	0.000	0.000	0.25	54		-	0.000	0.000	0.000	0.260	-	-		0.0	00 0	.000	.000	0.002	-	-	0.000	0.000	0.000	0.006		-		0.0
1.500	0.000	0.000	0.000	0.16	54	-	-	0.000	0.000	0.000	0.174	-	-		0.0	00 0	.000	.000	0.012	-		0.000	0.000	0.000	0.020	-			0.0
1.600	0.000	0.000	0.000	0.09	91	-	-	0.000	0.000	0.000	0.105	-			0.0	00 0	.000	.000	0.039	-		0.000	0.000	0.000	0.051				0.0
1.700	0.000	0.000	0.000	0.04	13	-	-	0.000	0.000	0.000	0.057	-	-		0.0	00 0	.000	.000	0.091	-	-	0.000	0.000	0.000	0.102	-	-		0.0
1.800	0.000	0.000	0.000	0.01	17		-	0.000	0.000	0.000	0.027	-	-		0.0	00 0	.000	.000	0.165	-	-	0.000	0.000	0.000	0.173		-		0.0
1.900	0.000	0.000	0.000	0.00	)5	-	-	0.000	0.000	0.000	0.012				0.0	00 0	.000	.000	0.254	-	-	0.000	0.000	0.000	0.258		-		0.0
2.000	0.000	0.000	0.000	0.00	)1	-	-	0.000	0.000	0.000	0.004	-			0.0	00 0	.000	.000	0.350	-		0.000	0.000	0.000	0.352				0.02
2.200	0.000	0.000	0.000	0.00	)1	-	-	0.000	0.000	0.000	0.001	-	-		0.0	00 0	.000	.000	0.550	-		0.000	0.000	0.000	0.550	-			0.02
2.400	0.000	0.000	0.000	0.00	)1	-	-	0.000	0.000	0.000	0.001	-	-		0.0	00 0	.000	.000	0.750	-		0.000	0.000	0.000	0.750		-		0.02
2.600	0.000	0.000	0.000	0.00	)1	-		0.000	0.000	0.000	0.001	-	-		0.0	00 0	.000	.000	0.950	-	-	0.000	0.000	0.000	0.950	-	-		0.02
	Totals:					0	0					0	0	0 0						0	0					0	0	0	0
	Number o	of Trades:					0						0	0							0.00						0	0	

(Contract Size: 100 Securities, Excercise Style: American, Physical Delivery) NATIONAL BANK (CR) Call Options

				С	all Options													Put Options					
	Aj	pril 2024					May 2024			Other Months				April 2024					May 2024			Other Months	
Excerise Price	Open Price max Price min Last p price	rice Closing price Vo	olume O	pen Interest	Open Price r price	nax Price min	Last price Closing price	e Volume	Open Interest	Volume Open Interest	Open price		Price min Las	st price Closing price	Volume (	Open Interest	Open price	Price max Price m	in Last price Closing p	rice Volume	Open Interest	Volume Open Inter	est Excerise Price
3.400			-	-				-	-						-		-			-	-		0.034
3.600									-							-				-			0.036
3.800			-	-				-	-						-	-				-	-		0.038
4.000			-	-				-	-						-	-					-		0.040
4.400			-	-				-	-						-	-					-		0.044
4.800	0.000 0.000 0.000	2.55	-	-	0.000 0.00	0.000	2.55	-	-		0.000	0.000	0.000	0.001		-	0.000	0.000 0.000	0.001		-		0.048
5.200	0.000 0.000 0.000	2.15	-	-	0.000 0.00	0.000	2.16	-	-		0.000	0.000	0.000	0.001	-	-	0.000	0.000 0.000	0.001		-		0.052
5.600	0.000 0.000 0.000	1.75	-	-	0.000 0.00	0.000	1.76	-	-		0.000	0.000	0.000	0.001	-	-	0.000	0.000 0.000	0.002		-		0.056
6.000	0.000 0.000 0.000	1.35	-	-	0.000 0.00	0.000	1.37	-	-		0.000	0.000	0.000	0.001	-	-	0.000	0.000 0.000	0.013		-		0.060
6.400	0.000 0.000 0.000	0.953	-	-	0.000 0.00	0.000	1.00	-	-		0.000	0.000	0.000	0.005	-	-	0.000	0.000 0.000	0.046	-	-		0.064
6.800	0.000 0.000 0.000	0.583	-	-	0.000 0.00	0.000	0.685	-	-		0.000	0.000	0.000	0.035	-	-	0.000	0.000 0.000	0.126	-	-		0.068
7.200	0.000 0.000 0.000	0.288	-	30	0.000 0.00	0.000	0.430	-	-		0.000	0.000	0.000	0.139	-	-	0.000	0.000 0.000	0.271		-		0.072
7.600	0.000 0.000 0.000	0.110	-	-	0.000 0.00	0.000	0.244	-	-		0.000	0.000	0.000	0.361	-	-	0.000	0.000 0.000	0.485		-		0.076
8.000	0.000 0.000 0.000	0.031	-	-	0.000 0.00	0.000	0.129	-	-		0.000	0.000	0.000	0.684	-	-	0.000	0.000 0.000	0.771	-	-		0.080
8.400	0.000 0.000 0.000	0.006	-	-	0.000 0.00	0.000	0.060	-	-		0.000	0.000	0.000	1.06	-	-	0.000	0.000 0.000	1.10		-		0.084
8.800	0.000 0.000 0.000	0.001		-	0.000 0.00	0.000	0.027				0.000	0.000	0.000	1.46	-	-	0.000	0.000 0.000	1.47				0.088
9.200	0.000 0.000 0.000	0.001	-		0.000 0.00	0.000	0.011	-	-		0.000	0.000	0.000	1.86	-	-	0.000	0.000 0.000	1.86				0.092
9.600	0.000 0.000 0.000	0.001			0.000 0.00	0.000	0.004		-		0.000	0.000	0.000	2.26		-	0.000	0.000 0.000	2.26				0.096
	Totals:		0	30				0	0	0 0					0	0				0	0	0 324	_
	Number of Trades:		(	)					0	0						0.00					0	0	

OPAP (CR)

Number of Trades:

(Contract Size: 100 Securities, Excercise Style: American, Physical Delivery)

0

0

							С	all Optio	ns													Put Op	otions						
				April 202	I						May 2024			Other Months				April 2024						May 2024			Other M	onths	
Excerise Price	Open price	Price ma	ax Price min I	Last price Clos	ing price Vol	lume Op	oen Interest	Open price	Price max	Price min L	ast price Closing price	Volume	Open Interest	Volume Open Interes	st Open price	Price ma	ax Price min	Last price Closing price	Volume	Open Interest	Open price	Price max	Price min Las	t price Closing price	Volume	Open Interest	Volume Ope	n Interest	Excerise Price
9.600						-						-	-	-					-	-					-	-			0.096
10.000						-						-	-						-	-					-	-			0.100
11.000	0.000	0.000	0.000		5.27	-		0.000	0.000	0.000	5.29	-			0.000	0.000	0.000	0.001	-	-	0.000	0.000	0.000	0.001		-			0.110
12.000	0.000	0.000	0.000		4.28	-		0.000	0.000	0.000	4.29	-	-		0.000	0.000	0.000	0.001	-	-	0.000	0.000	0.000	0.001	-	-			0.120
13.000	0.000	0.000	0.000		3.28	-		0.000	0.000	0.000	3.30	-			0.000	0.000	0.000	0.001	-	-	0.000	0.000	0.000	0.003		-			0.130
14.000	0.000	0.000	0.000		2.28	-		0.000	0.000	0.000	2.33	-			0.000	0.000	0.000	0.001	-	-	0.000	0.000	0.000	0.030	-				0.140
15.000	0.000	0.000	0.000		1.31	-	-	0.000	0.000	0.000	1.45		-		0.000	0.000	0.000	0.032		-	0.000	0.000	0.000	0.146		-			0.150
16.000	0.000	0.000	0.000	(	).529	-		0.000	0.000	0.000	0.766	-	-		0.000	0.000	0.000	0.249	-	21	0.000	0.000	0.000	0.464	-	-			0.160
17.000	0.000	0.000	0.000	(	).129	-	1	0.000	0.000	0.000	0.334	-			0.000	0.000	0.000	0.851	-	70	0.000	0.000	0.000	1.03		-			0.170
18.000	0.000	0.000	0.000	(	0.017	-		0.000	0.000	0.000	0.117	-	-		0.000	0.000	0.000	1.75	-	-	0.000	0.000	0.000	1.82	-	-			0.180
19.000	0.000	0.000	0.000	(	0.001	-		0.000	0.000	0.000	0.034	-			0.000	0.000	0.000	2.74	-	-	0.000	0.000	0.000	2.75		-			0.190
20.000	0.000	0.000	0.000	(	0.001	-		0.000	0.000	0.000	0.008	-	-		0.000	0.000	0.000	3.74	-	-	0.000	0.000	0.000	3.74	-	-			0.200
22.000	0.000	0.000	0.000	(	0.001	-		0.000	0.000	0.000	0.001	-			0.000	0.000	0.000	5.74	-	-	0.000	0.000	0.000	5.74		-			0.220
24.000	0.000	0.000	0.000	(	0.001	-		0.000	0.000	0.000	0.001	-	-		0.000	0.000	0.000	7.74	-	-	0.000	0.000	0.000	7.74	-	-			0.240
	Totals:					0	1					0	0	0 0					0	91	-				0	0	0	0	

0.00

0

OTE (CR)

(Contract Size: 100 Securities, Excercise Style: American, Physical Delivery)

012 (01	•)						C	Call Optio	ns													Put Op	itions	•			•		
-				April 202	4						May 2024			Other Months				April 2024						May 2024			Other I	Months	
Excerise Price	Open price	Price ma	x Price min	Last price Clo	sing price V	olume (	Open Interest	Open price	Price max	Price min L	ast price Closing price	Volume	Open Interest	Volume Open Interest	Open price	Price ma	x Price min	Last price Closing price	Volume	Open Interest	Open price	Price max	Price min L	ast price Closing price	ce Volume	Open Interest	Volume O	pen Interest	Excerise Price
9.200	0.000	0.000	0.000		4.34	-	-	0.000	0.000	0.000	4.36	-	-		0.000	0.000	0.000	0.001	-	-	0.000	0.000	0.000	0.001	-	-			0.092
9.600	0.000	0.000	0.000		3.94	-		0.000	0.000	0.000	3.96	-	-		0.000	0.000	0.000	0.001	-	-	0.000	0.000	0.000	0.001	-	-			0.096
10.000	0.000	0.000	0.000		3.54	-	-	0.000	0.000	0.000	3.56		-		0.000	0.000	0.000	0.001		-	0.000	0.000	0.000	0.001	-	-			0.100
11.000	0.000	0.000	0.000		2.54	-	-	0.000	0.000	0.000	2.56	-	-		0.000	0.000	0.000	0.001	-	-	0.000	0.000	0.000	0.003	-	-			0.110
12.000	0.000	0.000	0.000		1.55	-	-	0.000	0.000	0.000	1.61	-	-		0.000	0.000	0.000	0.006		-	0.000	0.000	0.000	0.045					0.120
13.000	0.000	0.000	0.000		0.666	-	-	0.000	0.000	0.000	0.813	-	-		0.000	0.000	0.000	0.120	-	71	0.000	0.000	0.000	0.248	-	-			0.130
14.000	0.000	0.000	0.000		0.153	-	-	0.000	0.000	0.000	0.309	-	-		0.000	0.000	0.000	0.608		-	0.000	0.000	0.000	0.744	-	-			0.140
15.000	0.000	0.000	0.000		0.016	-	-	0.000	0.000	0.000	0.084	-	-		0.000	0.000	0.000	1.48		-	0.000	0.000	0.000	1.52		-			0.150
16.000	0.000	0.000	0.000		0.001	-	-	0.000	0.000	0.000	0.017		-		0.000	0.000	0.000	2.47		-	0.000	0.000	0.000	2.47	-	-			0.160
17.000	0.000	0.000	0.000		0.001	-	-	0.000	0.000	0.000	0.002	-	-		0.000	0.000	0.000	3.47	-	-	0.000	0.000	0.000	3.47		-			0.170
18.000	0.000	0.000	0.000		0.001	-	-	0.000	0.000	0.000	0.001		-		0.000	0.000	0.000	4.47		-	0.000	0.000	0.000	4.47	-	-			0.180
19.000	0.000	0.000	0.000		0.001	-	-	0.000	0.000	0.000	0.001	-	-		0.000	0.000	0.000	5.47	-	-	0.000	0.000	0.000	5.47	-	-			0.190
20.000						-	-					-	-							-					-	-			0.200
22.000						-	-					-	-						-	-					-	-			0.220
	Totals:					0	0					0	0	0 0					0	71					0	0	0	0	
	Number	of Trades:					0						0	0						0.00						0		0	

PIRAEUS FINANCIAL HOLD (CR)

(Contract Size: 100 Securities, Excercise Style: American, Physical Delivery)

Call Options	Put Options
--------------	-------------

-	I	April 2024					May 2024		Other Months			Ap	oril 2024					May 2024				Other Months	
Excerise Price	Open Price max Price min Last price	price Closing price \	/olume O	pen Interest	Open Price n	nax Price min	Last price Closing price V	Open Intere	st Volume Open Interest	Open price	Price max	Price min Last pri	ice Closing price	Volume <sup>O</sup>	pen Interest	Open I price	Price max Price m	nin Last price Clos	ing price Volu	Open Int	erest Vo	Open Interest	Excerise Price
1.800			-	-										-		-			-	-			0.018
1.900			-	-										-					-	-			0.019
2.000			-																-	-			0.020
2.200			-	-										-	-				-				0.022
2.400	0.000 0.000 0.000	1.43	-							0.000	0.000	0.000	0.001	-					-	-			0.024
2.600	0.000 0.000 0.000	1.23	-	-						0.000	0.000	0.000	0.001	-					-	-			0.026
2.800	0.000 0.000 0.000	1.03	-	-	0.000 0.000	0.000	1.04			0.000	0.000	0.000	0.001	-	-	0.000	0.000 0.000	) (	.001 -	-			0.028
3.000	0.000 0.000 0.000	0.834	-	-	0.000 0.000	0.000	0.843			0.000	0.000	0.000	0.001	-	-	0.000	0.000 0.000	) (	.005 -				0.030
3.200	0.000 0.000 0.000	0.636	-	-	0.000 0.000	0.000	0.655			0.000	0.000	0.000	0.001	-	-	0.000	0.000 0.000	) (	.016 -	-			0.032
3.400	0.000 0.000 0.000	0.444	-	-	0.000 0.000	0.000	0.484			0.000	0.000	0.000	0.010	-	-	0.000	0.000 0.000	) (	.044 -				0.034
3.600	0.000 0.000 0.000	0.274	-	-	0.000 0.000	0.000	0.337			0.000	0.000	0.000	0.040	-	-	0.000	0.000 0.000	) (	.097 -	-			0.036
3.800	0.000 0.000 0.000	0.145	-	-	0.000 0.000	0.000	0.219			0.000	0.000	0.000	0.110	-	-	0.000	0.000 0.000	) (	.179 -				0.038
4.000	0.000 0.000 0.000	0.063	-	30	0.000 0.000	0.000	0.133			0.000	0.000	0.000	0.229	-	-	0.000	0.000 0.000	) (	.293 -	-			0.040
4.400	0.000 0.000 0.000	0.007	-	-	0.000 0.000	0.000	0.041			0.000	0.000	0.000	0.574	-	-	0.000	0.000 0.000	) (	.602 -				0.044
4.800	0.000 0.000 0.000	0.002	-	-	0.000 0.000	0.000	0.010			0.000	0.000	0.000	0.970	-	-	0.000	0.000 0.000	) (	.973 -				0.048
5.200	0.000 0.000 0.000	0.001	-	-	0.000 0.000	0.000	0.002			0.000	0.000	0.000	1.37	-	-	0.000	0.000 0.000	)	1.37 -				0.052
5.600	0.000 0.000 0.000	0.001	-	-	0.000 0.000	0.000	0.001			0.000	0.000	0.000	1.77	-	-	0.000	0.000 0.000	)	1.77 -	-			0.056
6.000	0.000 0.000 0.000	0.001	-	-	0.000 0.000	0.000	0.001			0.000	0.000	0.000	2.17	-	-	0.000	0.000 0.000	)	2.17 -				0.060
6.400	0.000 0.000 0.000	0.001	-	-	0.000 0.000	0.000	0.001			0.000	0.000	0.000	2.57	-	-	0.000	0.000 0.000	)	2.57 -				0.064
	Totals:		0	30				0 0	0 0					0	0				(	0		0 0	-
	Number of Trades:		0	)				0	0	_				0	.00					0		0	-

Call Options

0.000 0.000 0.000

0.000 0.000 0.000

0.001

0.001

55

0

Year: 145 Trading Day No: 61 Section 7: Stock Options Thursday, 28 March, 2024

PPC (CR)

(Contract Size: 100 Securities, Excercise Style: American, Physical Delivery)

Put Options

0.000 0.000 0.000

0.000 0.000 0.000

4.54

5.54

			P	April 2024					May 2024			Other Months			,	April 2024					N	May 2024			Other Months	
Excerise Price	Open		x Price min Last	price Closing price	Volume O <sub>l</sub>	pen Interest	Open Price price	max Price min	Last price Closing price	e Volume	Open Interest	Volume Open Interest	Open price	Price ma:	Price min Last	price Closing price	Volume (	Open Interest	Open price	Price max	Price min Last	price Closing price	Volume	Open Interest	Volume Open Interest	Excerise Price
6.800										-	-						-						-	-		0.068
7.200						-				-	-							-					-	-		0.072
7.600					-					-	-						-	-					-			0.076
8.000					-					-	-							-					-			0.080
8.400	0.000	0.000	0.000	3.07	-		0.000 0.00	0.000	3.08	-	-		0.000	0.000	0.000	0.001	-	-	0.000	0.000	0.000	0.001	-			0.084
8.800	0.000	0.000	0.000	2.67		-	0.000 0.00	0.000	2.69	-	-		0.000	0.000	0.000	0.001		-	0.000	0.000	0.000	0.004	-	-		0.088
9.200	0.000	0.000	0.000	2.27	-		0.000 0.00	0.000	2.30	-	-		0.000	0.000	0.000	0.001	-	-	0.000	0.000	0.000	0.012	-			0.092
9.600	0.000	0.000	0.000	1.87		-	0.000 0.00	0.000	1.92	-	-		0.000	0.000	0.000	0.002		-	0.000	0.000	0.000	0.031	-	-		0.096
10.000	0.000	0.000	0.000	1.48	-		0.000 0.00	0.000	1.56	-	-		0.000	0.000	0.000	0.010	-	-	0.000	0.000	0.000	0.068	-			0.100
11.000	0.000	0.000	0.000	0.621		16	0.000 0.00	0.000	0.798		50		0.000	0.000	0.000	0.147		52	0.000	0.000	0.000	0.308		-		0.110
12.000	0.000	0.000	0.000	0.146	-	21	0.000 0.00	0.000	0.324	-	-		0.000	0.000	0.000	0.673	-	-	0.000	0.000	0.000	0.834	-			0.120
13.000	0.000	0.000	0.000	0.017		5	0.000 0.00	0.000	0.101		5		0.000	0.000	0.000	1.55		-	0.000	0.000	0.000	1.61		-		0.130
14.000	0.000	0.000	0.000	0.001	-	-	0.000 0.00	0.000	0.025	-	-		0.000	0.000	0.000	2.54	-		0.000	0.000	0.000	2.55	-	-		0.140
15.000	0.000	0.000	0.000	0.001		-	0.000 0.00	0.000	0.005				0.000	0.000	0.000	3.54	-	-	0.000	0.000	0.000	3.54		-		0.150

0.000 0.000 0.000

0.000 0.000 0.000

0.000 0.000 0.000

4.54

5.54

6.54

0

52

0.00

0.001

0.001

0.001

42

0.000 0.000 0.000

0.000 0.000 0.000

0.000 0.000 0.000

16.000

17.000

18.000

Totals:

Number of Trades:

0.160

0.170

0.180

			M	ultilateral Trar	nsactions[1]		Bilateral	Transactions[2]	Stock Borrowing through OTC (volume)[3]
Lending Products	Underlying Title	Open Interest[5]	Volume(Offered)	Average Weighted	Transactions volume	Average Weighted	Transactions Volume	Average Weighted	Transactions Volume
ADMIEBOR	ADMIE (IPTO) HOLDING S.A. (CR)						***		247,580
AEGNBOR	AEGEAN AIRLINES (CR)								237,368
AETFBOR	ALPHA ETF FTSE Athex Large Cap								
ALPHABOR	ALPHA SERVICES HOLD (CR)								61,133,430
AIABOR	ATHENS INTL AIRPORT (CR)								130,312
OTOELBOR	AUTOHELLAS SA (CR)	1,500							89,989
AVAXBOR	AVAX S.A. (CR)	2,000							
EEEBOR	CC HBC AG (CR)	2,910							44,377
CENERBOR	CENERGY HOLDINGS (CB)								22,114
ELLAKTORBOR	ELLAKTOR (CR)	2,681							79,965
ELHABOR	ELVALHALCOR (CR)	788							64,887
EUROBBOR	EUROBANK HOLDINGS (CR)								34,120,470
EYDAPBOR	EYDAP S.A. (CR)	845							277,755
FOYRKBOR	FOURLIS (CR)	230							13,799
GEKTERNABOR	GEK TERNA (CR)								3,698
SARBOR	GR. SARANTIS S.A. (CR)	457							119,245
EXAEBOR	HELLENIC EXCHANGES-A.S.E. (CR)	200							152,047
ELPEBOR	HELLENIQ ENERGY (CR)								329,241
INTRKBOR	INTRACOM HOLDINGS (CR)								47,459
INKATBOR	INTRAKAT (CR)								
BELABOR	JUMBO SA (CR)								195,735
LAMDABOR	LAMDA DEVELOPMENT SA (CR)	400							223,277
MIGBOR	MIG (CR)	1,992							40,179
MOHBOR	MOTOR OIL (CR)	18,581							510,057
MYTILBOR	MYTILINEOS (CR)	261							151,530
ETEBOR	NATIONAL BANK (CR)								13,789,135
OPAPBOR	OPAP (CR)								1,820,667
OPTIMABOR	OPTIMA BANK (CR)	2,012			1,991	5.13%			2,513
HTOBOR	OTE (CR)	250			3,826	4.88%			1,796,287
PPABOR	P.P.A. S.A. (CR)	2,000			1,000	5.20%			65,880
TPEIRBOR	PIRAEUS FINANCIAL HOLD (CR)							***	8,443,312

#### Stock Lending Notes

- [1] Multilateral contracts Lending or Borrowing as per Methods 8-1, 8-2 and 8-3-3 (According to ATHEX BoD Resolution No.17)
- [2] Billateral Contracts Lending or Borrowing as per Methods 8-3-1 and 8-3-2 (According to ATHEX BoD Resolution No.20 )
- [3] The information concerning OTC Stock Borrowing Transactions is based on the statements of the Dematerialised Securities System (DSS) operators involved and refers to volumes that have been registered up until the previous working day.
- [4] Average Price (Volume weighted)
- [5] The Data concerning Open Interest before the start of trading session

Hellenic Exchanges – Athens Stock Exchange S.A. Sales & Business Development Division

Section 7, 1/2

Daily Official List

Section 7: Stock Lending Analytic Figures Thursday, 28 March, 2024

			Mu	ultilateral Tran	nsactions[1]		Bilateral <sup>-</sup>	Fransactions[2]	Stock Borrowing through OTC (volume)[3]
Lending Products	Underlying Title	Open Interest[5]	Volume(Offered)	Average Weighted	Transactions volume	Average Weighted	Transactions Volume	Average Weighted	Transactions Volume
PPCBOR	PPC (CR)	2,500							1,278,881
QUALBOR	QUALITY & RELIABILITY SA (CR)							***	
QUESTBOR	QUEST HOLDINGS (CR)	391						***	21,333
TENERGYBOR	TERNA ENERGY (CR)								304,109
TITCBOR	TITAN CEMENT (CB)				2,022	4.92%			219,439
VIOBOR	VIOHALCO SA/NV (CB)	744							

#### Stock Lending Notes

- [1] Multilateral contracts Lending or Borrowing as per Methods 8-1, 8-2 and 8-3-3 (According to ATHEX BoD Resolution No.17)
- [2] Billateral Contracts Lending or Borrowing as per Methods 8-3-1 and 8-3-2 (According to ATHEX BoD Resolution No.20 )
- [3] The information concerning OTC Stock Borrowing Transactions is based on the statements of the Dematerialised Securities System (DSS) operators involved and refers to volumes that have been registered up until the previous working day.
- [4] Average Price (Volume weighted)
- [5] The Data concerning Open Interest before the start of trading session

Hellenic Exchanges – Athens Stock Exchange S.A.

Section 7, 2/2

Year: 145 Trading Day No: 61

Daily Official List
Appendix A: Sectors codification for listed companies
Year: 145 Trading Day No: 61
Thursday, 28 March, 2024

# Sectors codification for listed companies

10101015	12003 -	ETF	10101010	Computer Services
20101010         Health Care Facilities         20101025         Health Care Services           20102010         Medical Equipment         20103015         Pharmaceuticals           300202010         Asset Managers & Custodians         302020016         Investment Services           30202010         Closed End Investments         30302001         Full Line Insurance           30302015         Insurance Brokers         30302025         Property and Casualty Insurance           35102000         Diversified REITs         35100030         Office REITs           35102005         Retail REITs         40201040         Rental & Leasing Services: Consumer           40202010         Home Construction         40201040         Rental & Leasing Services: Consumer           40202020         Household Appliance         40203040         Clothing & Accessories         40201040         Rental & Leasing Services: Consumer           40204020         Household Appliance         40203040         Relation Electronic Entertainment           40204020         Household Appliance         40203040         Electronic Entertainment           40204020         Household Appliance         40203040         Electronic Entertainment           40204020         Home Construction         40203040         Apparel Retailers           4	10101015	Software	10102030	Computer Hardware
20102010         Medical Equipment         20103015         Pharmaceuticals           30101010         Banks         30202000         Diversified Financial Services           30202010         Asset Managers & Custodians         30202016         Investment Services           30202015         Investment Services         30302016         Full Line Insurance           30202015         Investment Services         30302026         Property and Casualty Insurance           30202015         Insurance Brokers         30302026         Property and Casualty Insurance           35101010         Real Estate Holding and Development         35102030         Office REITs           35102000         Diversified REITs         35102030         Office REITs           35102001         Relal REITs         4020100         Rental & Leasing Services: Consumer           40202010         Home Construction         40202016         Household Purnishings           40202010         Household Appliance         40203040         Electronic Entertainment           40202010         Household Appliance         40301010         Electronic Entertainment           40201020         Household Appliance         40301010         Electronic Entertainment           40201020         Clothing & Accessories         40301010         Ele	15101010	Telecommunications Equipment	15102015	Telecommunications Services
301010101         Banks         302020000         Diversified Financial Services           30202010         Asset Managers & Custodians         30202016         Investment Services           30202010         Insurance Brokers         30302016         Full Line Insurance           30302015         Insurance Brokers         30302025         Property and Casualty Insurance           35101010         Real Estate Holding and Development         35101030         Office REITS           35102000         Diversified REITS         40201040         Real Estate Services: Consumer           40202012         Household Ermishings         Household Furnishings           40202010         Household Appliance         40203040         Electronic Entertainment           40202010         Household Appliance         40203040         Electronic Entertainment           40203010         Household Retailers         40301035         Radio & TV Broadcasters           40401020         Investified Retailers         40301010         Entertainment           40401020         Publishing         40301035         Radio & TV Broadcasters           40401021         Household Appliance         40401020         Apparel Retailers           40401025         Household Retailers         40401020         Apparel Retailers	20101010	Health Care Facilities	20101025	Health Care Services
30202010         Asset Managers & Custodians         30202015         Investment Services           30204000         Closed End Investments         30302010         Full Line Insurance           30302015         Insurance Brokers         303020202         Property and Casually Insurance           35101001         Real Estate Holding and Development         3510203         Office REITs           35102005         Nersified REITs         40201040         Rental & Leasing Services: Consumer           40202010         Home Construction         40202010         Household Furnishings           40202020         Household Appliance         40203040         Electronic Entertailment           40204020         Clothing & Accessories         40301035         Readia & TV Broadcasters           40401010         Diversified Retailers         40401020         Apparel Retailers           40401010         Diversified Retailers         40401030         Specialty Retailers           40401010         Home Improvement Retailers         40401030         Specialty Retailers           40501020         Casinos & Gambling         40501025         Holes & Mofels           45101010         Airlines         45101020         Fond Products           45102010         Farming Fishing Ranching & Plantations         45101020	20102010	Medical Equipment	20103015	Pharmaceuticals
30204000         Closed End Investments         30302010         Full Line Insurance           30302015         Insurance Brokers         30302025         Property and Casualty Insurance           35101010         Real Estate Holding and Development         35101010         Real Estate Services           35102004         Retail REITs         40201040         Rental & Leasing Services: Consumer           40202010         Home Construction         40202015         Household Furnishings           40202020         Household Appliance         40203040         Electronic Enterlaiment           40204020         Clothing & Accessories         40301010         Entertaimment           40301001         Diversified Retailers         40401020         Apparel Retailers           40401010         Diversified Retailers         40401020         Apparel Retailers           40401020         Linines         40501025         Hottle & Motels           40501010         Airlines         40501025         Hottle & Motels           40501010         Casinos & Gambling         40501025         Hottle & Motels           45101010         Distiliers & Vintners         45101020         Ford Products           45102010         Farming Fishing Ranching & Plantations         45201020         Ford Poducts	30101010	Banks	30202000	Diversified Financial Services
30302015         Insurance Brokers         30302025         Property and Casualty Insurance           35101010         Real Estate Holding and Development         35101015         Real Estate Services           35102005         Diversified REITS         35102030         Office REITS           35102045         Retall REITS.         40201040         Rental & Leasing Services: Consumer           40202010         Home Construction         40202015         Household Furnishings           40202020         Household Appliance         40203040         Electronic Entertainment           40301030         Publishing         40301015         Entertainment           40401012         Diversified Retailers         40401020         Apparel Retailers           40401012         Horne Improvement Retailers         40401030         Specialty Retailers           40501010         Airlines         4051015         Travel & Tourism           40501010         Airlines         40510105         Hotels & Motels           45101010         Distillers & Vintners         45100200         Pood Products           45101010         Toxacco         45101020         Food Retailers & Wholesalers           45101010         Personal Products         50101010         Construction           50101020	30202010	Asset Managers & Custodians	30202015	Investment Services
35101010         Real Estate Holding and Development         35102000         Diversified REITs         35102030         Office REITs           35102005         Retail REITs         40201040         Rental & Leasing Services: Consumer           40202010         Home Construction         40202015         Household Furnishings           40202020         Household Appliance         40203040         Electronic Entertainment           40204020         Clothing & Accessories         40301031         Entertainment           40301030         Publishing         40301035         Radio & TV Broadcasters           40401010         Diversified Retailers         40401020         Apparel Retailers           40401010         Airlines         40401030         Specialty Retailers           40501010         Airlines         40501015         Travel & Tourism           40501020         Casinos & Gambling         40501015         Travel & Tourism           45100101         Farming Fishing Ranching & Plantations         45100202         Food Products           45100202         Food Products         5010101         Construction           45103010         Toacco         45201010         Food Retailers & Wholesalers           45201020         Personal Products         50101010         Construct	30204000	Closed End Investments	30302010	Full Line Insurance
35102000         Diversified REITS         35102030         Office REITS           35102045         Retail REITS.         40201040         Rental & Leasing Services: Consumer           40202010         Home Construction         40202015         Household Furnishings           40202020         Clothing & Accessories         40301010         Entertainment           40204020         Clothing & Accessories         40301013         Radio & TV Broadcasters           40401010         Diversified Retailers         40401020         Apparel Retailers           40401025         Home Improvement Retailers         40401030         Specialty Retailers           40501020         Cosinos & Gambling         40501015         Travel & Tourism           40501020         Casinos & Gambling         40501025         Hottels & Motels           45101010         Distillers & Vintners         45101020         Soft Drinks           45102010         Farming Fishing Ranching & Plantations         45102020         Food Products           45103010         Tobacco         45201010         Food Retailers & Wholesalers           45201020         Personal Products         50101010         Commercial Veriction           50101025         Building Modiffilates Cother         5020002         Electrical Components <td>30302015</td> <td>Insurance Brokers</td> <td>30302025</td> <td>Property and Casualty Insurance</td>	30302015	Insurance Brokers	30302025	Property and Casualty Insurance
35102045         Retail REITS.         40201040         Rental & Leasing Services: Consumer           40202010         Home Construction         40202015         Household Furnishings           40202020         Household Appliance         40203040         Electronic Entertainment           40201030         Publishing         40301010         Entertainment           40301030         Publishing         40301035         Radio & TV Broadcasters           40401020         Inversified Retailers         40401030         Apparel Retailers           40401025         Home Improvement Retailers         40501015         Travel & Tourism           40501020         Casinos & Gambling         40501025         Hotels & Motels           45101015         Distillers & Vintners         45101020         Soft Drinks           45102010         Farming Fishing Ranching & Plantations         45102020         Food Products           45201020         Personal Products         5010100         Good Products           50101020         Building Roof/Wallboard and Plumbing         50101030         Cement           50101020         Building Materials: Other         50200000         Electrical Components           50203015         Plastics         50200000         Containers & Packaging           <	35101010	Real Estate Holding and Development	35101015	Real Estate Services
40202010         Home Construction         40202015         Household Furnishings           40202020         Household Appliance         40203040         Electronic Entertainment           40204020         Clothing & Accessories         40301010         Entertainment           40301030         Publishing         40301035         Radio & TV Broadcasters           40401020         Joiversified Retaillers         40401020         Apparel Retaillers           40401025         Home Improvement Retailers         40401030         Specially Retaillers           40501020         Casinos & Gambling         40501025         Hotels & Motels           45101015         Distillers & Vintners         45101020         Soft Drinks           45102010         Farming Fishing Ranching & Plantations         45102020         Food Products           45102010         Forsonal Products         50101010         Construction           50101020         Building Roof/Wallboard and Plumbing         50101030         Cement           50101030         Building Materials: Other         50202010         Electrical Components           50203015         Plastics         50203030         Containers & Packaging           50205020         Machinery: Industrial         50204020         Machinery: Construction & Handling	35102000	Diversified REITs	35102030	Office REITs
40202020Household Appliance40203040Electronic Entertainment40204020Clothing & Accessories40301010Entertainment40301030Publishing40301035Radio & TV Broadcasters40401010Diversified Retailers40401020Apparel Retailers40401025Home Improvement Retailers40401030Specialty Retailers40501010Airlines40501015Travel & Tourism40501020Casinos & Gambling40501025Hotels & Motels45101015Distillers & Vintners45101020Soft Drinks45102010Farming Fishing Ranching & Plantations45101020Food Products45103010Tobacco45201010Food Retailers & Wholesalers45201020Personal Products5010100Construction5010103Building Roof/Wallboard and Plumbing50101030Cement50101035Building Materials: Other50202010Electrical Components50203015Plastics50203030Containers & Packaging50204000Machinery: Industrial50204020Machinery: Construction & Handling50205010Industrial Suppliers50205020Back Office Support HR & Consulting50206030Marine Transportation50206005Commercial Vehicles & Parts50206030Marine Transportation50206006Transportation Services55101000Diversified Materials55102007Transportation Services55102005General Mining55102005Aluminum60101020Oil Refinin	35102045	Retail REITs.	40201040	Rental & Leasing Services: Consumer
40204020Clothing & Accessories40301010Entertainment40301030Publishing40301035Radio & TV Broadcasters40401010Diversified Retailers40401020Apparel Retailers40401025Home Improvement Retailers40401030Specialty Retailers40501010Airlines40501015Travel & Tourism40501020Casinos & Gambling40501025Hotels & Motels45101015Distillers & Vintners45101020Soft Drinks45102010Farming Fishing Ranching & Plantations45102020Food Products45102010Food Products5010101Construction45201020Personal Products50101010Construction50101030Building Roof/Wallboard and Plumbing50101030Cernent50101035Building Materials: Other50202010Electrical Components50203015Plastics50203030Containers & Packaging50204000Machinery: Industrial50204020Machinery: Construction & Handling50205010Industrial Suppliers50206020Back Office Support HR & Consulting50205020Forms & Bulk Printing Services50206015Commercial Vehicles & Parts50206030Marine Transportation50206006Transportation Services55101000Diversified Materials55102006Transportation Services55102001Metal Fabricating55102006Iron & Steel55102015Metal Fabricating6510101Alternative Electricity60101020Oil Ref	40202010	Home Construction	40202015	Household Furnishings
40301030         Publishing         40301035         Radio & TV Broadcasters           40401010         Diversified Retailers         40401020         Apparel Retailers           40401025         Home Improvement Retailers         40401030         Specialty Retailers           40501010         Airlines         40501015         Travel & Tourism           40501020         Casinos & Gambling         40501025         Hotels & Motels           45101015         Distillers & Vintners         45101020         Soft Drinks           45102010         Farming Fishing Ranching & Plantations         45102020         Food Products           45103010         Tobacco         45201010         Food Retailers & Wholesalers           45201020         Personal Products         50101010         Construction           50101030         Building Roof/Wallboard and Plumbing         5010103         Cement           50101035         Building Materials: Other         50202010         Electrical Components           50203015         Plastics         5020303         Containers & Packaging           50205020         Machinery: Industrial         50206020         Back Office Support HR & Consulting           50206030         Forms & Bulk Printing Services         50206015         Commercial Vehicles & Parts <td>40202020</td> <td>Household Appliance</td> <td>40203040</td> <td>Electronic Entertainment</td>	40202020	Household Appliance	40203040	Electronic Entertainment
40401010Diversified Retailers40401020Apparel Retailers40401025Home Improvement Retailers40401030Specialty Retailers40501010Airlines40501015Travel & Tourism40501020Casinos & Gambling40501025Hotels & Motels45101015Distillers & Vintners45101020Soft Drinks45102010Farming Fishing Ranching & Plantations45102020Food Products45103010Tobacco45201010Food Retailers & Wholesalers45201020Personal Products5010100Construction50101030Building Roof/Wallboard and Plumbing50101030Cement50101035Building Materials: Other50202010Electrical Components50203015Plastics50203030Containers & Packaging50204000Machinery: Industrial50204020Machinery: Construction & Handling50205010Industrial Suppliers50205020Back Office Support HR & Consulting50205030Forms & Bulk Printing Services50206015Commercial Vehicles & Parts50206030Marine Transportation50206060Transportation Services55101000Diversified Materials5510201Iron & Steel55102015Metal Fabricating55102035Aluminum60101020Oil Refining and Marketing65101010Alternative Electricity65101015Conventional Electricity65102000Multi-Utilities	40204020	Clothing & Accessories	40301010	Entertainment
40401025Home Improvement Retailers40401030Specialty Retailers40501010Airlines40501015Travel & Tourism40501020Casinos & Gambling40501025Hotels & Motels45101015Distillers & Vintners45101020Soft Drinks45102010Farming Fishing Ranching & Plantations45102020Food Products45103010Tobacco45201010Food Retailers & Wholesalers45201020Personal Products50101010Construction50101020Building Roof/Wallboard and Plumbing50101030Cement50101035Building Materials: Other50202010Electrical Components50203015Plastics50203030Containers & Packaging50204000Machinery: Industrial50204020Machinery: Construction & Handling50205010Industrial Suppliers50205020Back Office Support HR & Consulting50205030Forms & Bulk Printing Services50206015Commercial Vehicles & Parts50206030Marine Transportation50206060Transportation Services55101000Diversified Materials5510200Textile Products55102001Metal Fabricating55102010Iron & Steel55102015Metal Fabricating55102035Aluminum6010102Oil Refining and Marketing65101010Alternative Electricity65101015Conventional Electricity65102000Multi-Utilities	40301030	Publishing	40301035	Radio & TV Broadcasters
40501010Airlines40501015Travel & Tourism40501020Casinos & Gambling40501025Hotels & Motels45101015Distillers & Vintners45101020Soft Drinks45102010Farming Fishing Ranching & Plantations45102020Food Products45103010Tobacco45201010Food Retailers & Wholesalers45201020Personal Products50101010Construction50101020Building Roof/Wallboard and Plumbing50101030Cement50101035Building Materials: Other50202010Electrical Components50203015Plastics50203030Containers & Packaging50204000Machinery: Industrial50204020Machinery: Construction & Handling5020510Industrial Suppliers50205020Back Office Support HR & Consulting50205030Forms & Bulk Printing Services50206015Commercial Vehicles & Parts50206030Marine Transportation50206060Transportation Services55101000Diversified Materials55101020Textile Products55102015Metal Fabricating55102035Aluminum60101020Oil Refining and Marketing65101010Alternative Electricity65101015Conventional Electricity65102000Multi-Utilities	40401010	Diversified Retailers	40401020	Apparel Retailers
40501020Casinos & Gambling40501025Hotels & Motels45101015Distillers & Vintners45101020Soft Drinks45102010Farming Fishing Ranching & Plantations45102020Food Products45103010Tobacco45201010Food Retailers & Wholesalers45201020Personal Products50101010Construction50101020Building Roof/Wallboard and Plumbing50101030Cement50101035Building Materials: Other50202010Electrical Components50203015Plastics50203030Containers & Packaging50204000Machinery: Industrial50204020Machinery: Construction & Handling50205010Industrial Suppliers50205020Back Office Support HR & Consulting50205030Forms & Bulk Printing Services50206015Commercial Vehicles & Parts50206030Marine Transportation50206060Transportation Services55101000Diversified Materials5510200Textile Products55102001Metal Fabricating5510203Aluminum60101020Oil Refining and Marketing65101010Alternative Electricity65101015Conventional Electricity65101000Multi-Utilities	40401025	Home Improvement Retailers	40401030	Specialty Retailers
45101015Distillers & Vintners45101020Soft Drinks45102010Farming Fishing Ranching & Plantations45102020Food Products45103010Tobacco45201010Food Retailers & Wholesalers45201020Personal Products50101010Construction50101020Building Roof/Wallboard and Plumbing50101030Cement50101035Building Materials: Other50202010Electrical Components50203015Plastics50203030Containers & Packaging50204000Machinery: Industrial50204020Machinery: Construction & Handling50205010Industrial Suppliers50205020Back Office Support HR & Consulting50205030Forms & Bulk Printing Services50206015Commercial Vehicles & Parts50206030Marine Transportation50206060Transportation Services55101000Diversified Materials55101020Textille Products55102001Metal Fabricating55102035Aluminum6010102Oil Refining and Marketing65101010Alternative Electricity65101015Conventional Electricity65102000Multi-Utilities	40501010	Airlines	40501015	Travel & Tourism
45102010Farming Fishing Ranching & Plantations45102020Food Products45103010Tobacco45201010Food Retailers & Wholesalers45201020Personal Products50101010Construction50101020Building Roof/Wallboard and Plumbing50101030Cement50101035Building Materials: Other50202010Electrical Components50203015Plastics50203030Containers & Packaging50204000Machinery: Industrial50204020Machinery: Construction & Handling50205010Industrial Suppliers50205020Back Office Support HR & Consulting50205030Forms & Bulk Printing Services50206015Commercial Vehicles & Parts50206030Marine Transportation50206060Transportation Services55101000Diversified Materials5510200Textile Products55102005General Mining55102010Iron & Steel55102015Metal Fabricating55102035Aluminum6010102Oil Refining and Marketing65101010Alternative Electricity65101015Conventional Electricity65102000Multi-Utilities	40501020	Casinos & Gambling	40501025	Hotels & Motels
45103010Tobacco45201010Food Retailers & Wholesalers45201020Personal Products50101010Construction50101020Building Roof/Wallboard and Plumbing50101030Cement50101035Building Materials: Other50202010Electrical Components50203015Plastics50203030Containers & Packaging50204000Machinery: Industrial50204020Machinery: Construction & Handling50205010Industrial Suppliers50205020Back Office Support HR & Consulting50205030Forms & Bulk Printing Services50206015Commercial Vehicles & Parts50206030Marine Transportation50206060Transportation Services55101000Diversified Materials55101020Textile Products55102015Metal Fabricating55102015Aluminum60101020Oil Refining and Marketing65101010Alternative Electricity65101015Conventional Electricity65102000Multi-Utilities	45101015	Distillers & Vintners	45101020	Soft Drinks
45201020Personal Products50101010Construction50101020Building Roof/Wallboard and Plumbing50101030Cement50101035Building Materials: Other50202010Electrical Components50203015Plastics50203030Containers & Packaging50204000Machinery: Industrial50204020Machinery: Construction & Handling50205010Industrial Suppliers50205020Back Office Support HR & Consulting50205030Forms & Bulk Printing Services50206015Commercial Vehicles & Parts50206030Marine Transportation50206060Transportation Services55101000Diversified Materials55101020Textile Products55102001General Mining55102010Iron & Steel55102015Metal Fabricating55102035Aluminum60101020Oil Refining and Marketing65101010Alternative Electricity65101015Conventional Electricity65102000Multi-Utilities	45102010	Farming Fishing Ranching & Plantations	45102020	Food Products
50101020Building Roof/Wallboard and Plumbing50101030Cement50101035Building Materials: Other50202010Electrical Components50203015Plastics50203030Containers & Packaging50204000Machinery: Industrial50204020Machinery: Construction & Handling50205010Industrial Suppliers50205020Back Office Support HR & Consulting50205030Forms & Bulk Printing Services50206015Commercial Vehicles & Parts50206030Marine Transportation50206060Transportation Services55101000Diversified Materials55101020Textile Products55102001General Mining55102010Iron & Steel55102015Metal Fabricating55102035Aluminum60101020Oil Refining and Marketing65101010Alternative Electricity65101015Conventional Electricity65102000Multi-Utilities	45103010	Tobacco	45201010	Food Retailers & Wholesalers
50101035Building Materials: Other50202010Electrical Components50203015Plastics50203030Containers & Packaging50204000Machinery: Industrial50204020Machinery: Construction & Handling50205010Industrial Suppliers50205020Back Office Support HR & Consulting50205030Forms & Bulk Printing Services50206015Commercial Vehicles & Parts50206030Marine Transportation50206060Transportation Services55101000Diversified Materials55101020Textile Products55102005General Mining55102010Iron & Steel55102015Metal Fabricating55102035Aluminum60101020Oil Refining and Marketing65101010Alternative Electricity65101015Conventional Electricity65102000Multi-Utilities	45201020	Personal Products	50101010	Construction
50203015Plastics50203030Containers & Packaging50204000Machinery: Industrial50204020Machinery: Construction & Handling50205010Industrial Suppliers50205020Back Office Support HR & Consulting50205030Forms & Bulk Printing Services50206015Commercial Vehicles & Parts50206030Marine Transportation50206060Transportation Services55101000Diversified Materials55101020Textile Products55102000General Mining55102010Iron & Steel55102015Metal Fabricating55102035Aluminum60101020Oil Refining and Marketing65101010Alternative Electricity65101015Conventional Electricity65102000Multi-Utilities	50101020	Building Roof/Wallboard and Plumbing	50101030	Cement
50204000Machinery: Industrial50204020Machinery: Construction & Handling50205010Industrial Suppliers50205020Back Office Support HR & Consulting50205030Forms & Bulk Printing Services50206015Commercial Vehicles & Parts50206030Marine Transportation50206060Transportation Services55101000Diversified Materials55101020Textile Products55102000General Mining55102010Iron & Steel55102015Metal Fabricating55102035Aluminum60101020Oil Refining and Marketing65101010Alternative Electricity65101015Conventional Electricity65102000Multi-Utilities	50101035	Building Materials: Other	50202010	Electrical Components
50205010Industrial Suppliers50205020Back Office Support HR & Consulting50205030Forms & Bulk Printing Services50206015Commercial Vehicles & Parts50206030Marine Transportation50206060Transportation Services55101000Diversified Materials55101020Textile Products55102000General Mining55102010Iron & Steel55102015Metal Fabricating55102035Aluminum60101020Oil Refining and Marketing65101010Alternative Electricity65101015Conventional Electricity65102000Multi-Utilities	50203015	Plastics	50203030	Containers & Packaging
50205030Forms & Bulk Printing Services50206015Commercial Vehicles & Parts50206030Marine Transportation50206060Transportation Services55101000Diversified Materials55101020Textile Products55102000General Mining55102010Iron & Steel55102015Metal Fabricating55102035Aluminum60101020Oil Refining and Marketing65101010Alternative Electricity65101015Conventional Electricity65102000Multi-Utilities	50204000	Machinery: Industrial	50204020	Machinery: Construction & Handling
50206030Marine Transportation50206060Transportation Services55101000Diversified Materials55101020Textile Products55102000General Mining55102010Iron & Steel55102015Metal Fabricating55102035Aluminum60101020Oil Refining and Marketing65101010Alternative Electricity65101015Conventional Electricity65102000Multi-Utilities	50205010	Industrial Suppliers	50205020	Back Office Support HR & Consulting
55101000Diversified Materials55101020Textile Products55102000General Mining55102010Iron & Steel55102015Metal Fabricating55102035Aluminum60101020Oil Refining and Marketing65101010Alternative Electricity65101015Conventional Electricity65102000Multi-Utilities	50205030	Forms & Bulk Printing Services	50206015	Commercial Vehicles & Parts
55102000General Mining55102010Iron & Steel55102015Metal Fabricating55102035Aluminum60101020Oil Refining and Marketing65101010Alternative Electricity65101015Conventional Electricity65102000Multi-Utilities	50206030	Marine Transportation	50206060	Transportation Services
55102015Metal Fabricating55102035Aluminum60101020Oil Refining and Marketing65101010Alternative Electricity65101015Conventional Electricity65102000Multi-Utilities	55101000	Diversified Materials	55101020	Textile Products
60101020 Oil Refining and Marketing 65101010 Alternative Electricity 65101015 Conventional Electricity 65102000 Multi-Utilities	55102000	General Mining	55102010	Iron & Steel
65101015 Conventional Electricity 65102000 Multi-Utilities	55102015	Metal Fabricating	55102035	Aluminum
·····	60101020	Oil Refining and Marketing	65101010	Alternative Electricity
65102030 Water	65101015	Conventional Electricity	65102000	Multi-Utilities
	65102030	Water		

