

FY 2023 Results

April 2024



Disclaimer

We have prepared this document solely for informational purposes. You should not definitively rely upon it or use it to form the definitive basis for any decision, contract, commitment or action whatsoever, with respect to any proposed transaction or otherwise. You and your directors, officers, employees, agents and affiliates must hold this document and any oral information provided in connection with this document in strict confidence and may not communicate, reproduce, distribute or disclose it to any other person, or refer to it publicly, in whole or in part at any time except with our prior written consent. If you are not the intended recipient of this document, please delete and destroy all copies immediately.

We have prepared this document and the analyses contained in it based, in part, on certain assumptions and information obtained by the directors, officers, employees, agents, affiliates and/or from other sources. We and our affiliates and our and their respective officers, employees and agents expressly disclaim any and all liability which may be based on this document and any errors therein or omissions therefrom. Neither we nor any of our affiliates, or our or their respective officers, employees or agents, make any representation or warranty, express or implied, that any transaction has been or may be effected on the terms or in the manner stated in this document, or as to the achievement or reasonableness of future projections, management targets, estimates, prospects or returns, if any. Any views or terms contained herein are preliminary only, and are based on financial, economic, market and other conditions prevailing as of the date of this document and are therefore subject to change. We undertake no obligation or responsibility to update any of the information contained in this document. Past performance does not guarantee or predict future performance.

This document and the information contained herein do not constitute an offer to sell or the solicitation of an offer to buy any security, commodity or instrument or related derivative, nor do they constitute an offer or commitment to lend, syndicate or arrange a financing, underwrite or purchase or act as an agent or advisor or in any other capacity with respect to any transaction, or commit capital, or to participate in any trading strategies, and do not constitute legal, regulatory, accounting or tax advice to the recipient. We recommend that the recipient seek independent third party legal, regulatory, accounting and tax advice regarding the contents of this document. This document does not constitute and should not be considered as any form of financial opinion or recommendation by us or any of our affiliates.

Notwithstanding anything herein to the contrary, each recipient hereof (and their employees, representatives, and other agents) may disclose to any and all persons, without limitation of any kind from the commencement of discussions, the U.S. federal and state income tax treatment and tax structure of the proposed transaction and all materials of any kind (including opinions or other tax analyses) that are provided relating to the tax treatment and tax structure. For this purpose, "tax structure" is limited to facts relevant to the U.S. federal and state income tax treatment of the proposed transaction and does not include information relating to the identity of the parties, their affiliates, agents or advisors.

This document is provided by Terna Energy ABETE, you must contact Terna Energy ABETE regarding this document or any of the information contained herein.



FY 2023 Highlights (1/2)

- Installed capacity increases to 1.2GW following Kafireas full commissioning on-time and on-budget
- Load factor at 28.6% (vs. 31.7% last year) due to lower wind dynamics in the beginning of the year
- Start of commercial operation of Peloponnese Waste management (200kt year)
- FY 2023 Revenues and adj.EBITDA increase on higher production (+10.0% and +8.3% y-o-y respectively)
- adj. Net Profit at € 64.6m vs. € 69.7m in 2022 on the back of higher interest and D&A due to investments
- Reported Net Profit from continued ops € 62.1m vs. € 21.7m in 2022 // EPS € 0.51 (vs. € 0.17)
- 4Q 23 first full quarter of Kafireas operation adj. EBITDA +41.2% y-o-y and adj. Net Profit +32.9%
- Capex at € 205.8m for Kafireas and Amfilochia
- Net Debt at € 844.6m (4.7x leverage)
- BoD to decide on FY 2023 DPS ahead of AGM



FY 2023 Highlights (2/2)

Recent developments:

- 12-year PPA (8+4) with State water utility for 100GWh p.a. signed
- 40 MW (80 MWh) BESS capacity secured in the last tender round in Greece
- ENTSO-E included 2 new hydro pump storage projects of TERNA ENERGY Group with a total capacity of c.1.0 GW in its 2024 10-year network development plan
- TERNA ENERGY has been granted one out of the two first Exploration and Survey Licenses issued for pilot off-shore wind projects in Greece with a total capacity of 400 MW.

• Portfolio Update:

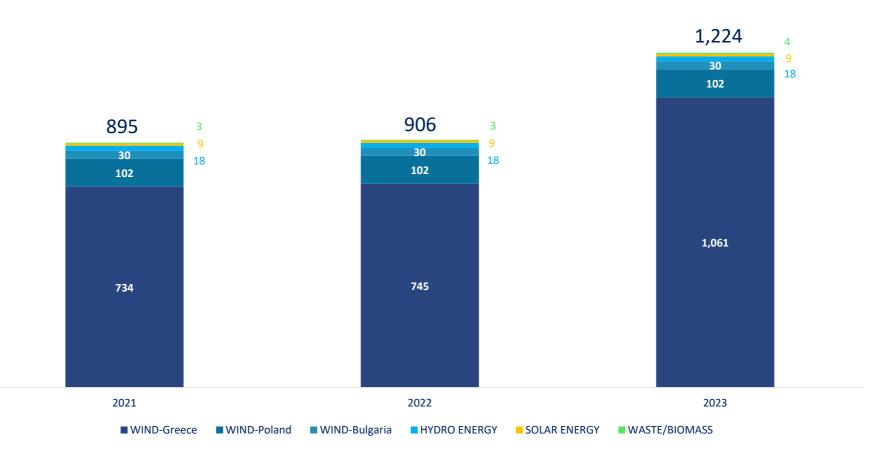
- 10 projects with a total capacity of ~600 MW (solar, wind and BESS) to come online in 2024-25 in Greece and Bulgaria
- Amfilochia hydro-pump storage 680MW construction in progress (completion post 2025)
- On track to meet target of total installed capacity of >6.0GW by 2030



Operations Overview (1/2)

Installed capacity increases following the commissioning of Kafireas WP in Greece (327MW) and Peloponnese WM

Group Installed Capacity (MW)



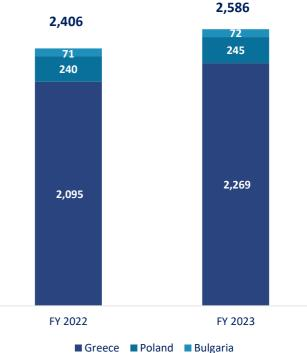
Operations Overview (2/2)

Increased capacity and normalized wind conditions in the second half of the year drive generation higher

Group Load Factor

Electricity Generation (GWh)

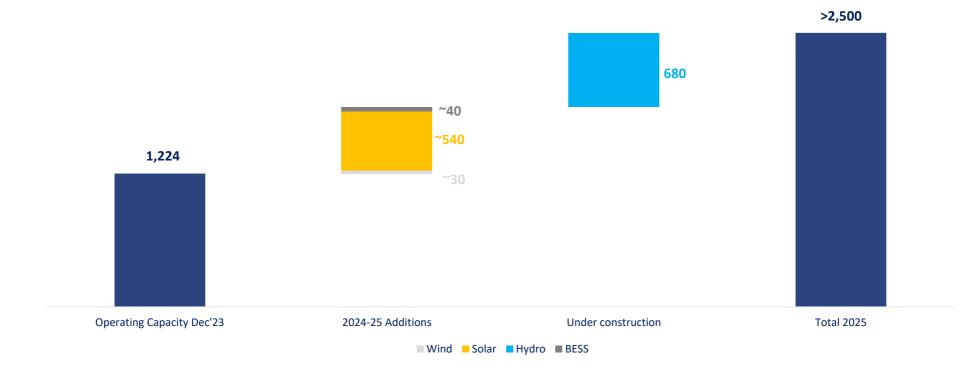




Capacity Outlook

>600MW to be commissioned in 2024-25, while Amfilochia construction progresses further On track with target to reach>6.0GW by 2030

Group Installed Capacity (MW)



TERNA ENERGY

7 🔇 🔊



Financial Performance by Business Segment

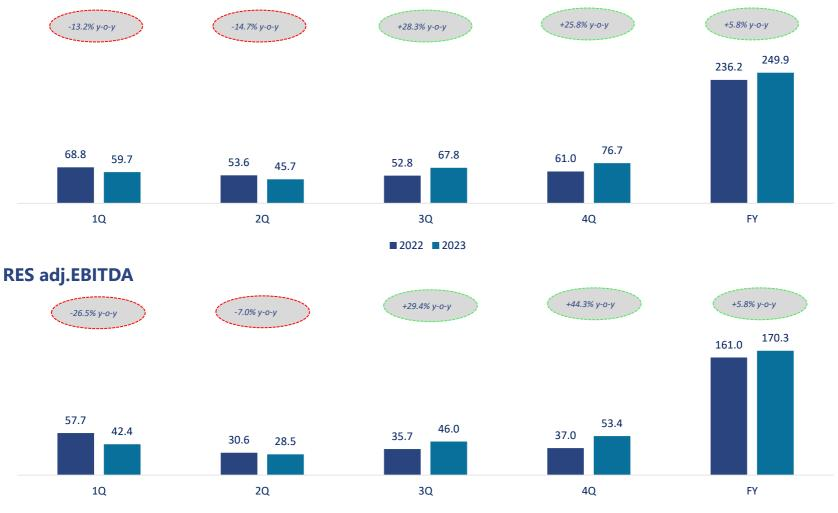
€m	4Q 2022	4Q 2023	у-о-у	FY 2022	FY 2023	у-о-у
Group revenues	79.2	91.9	16.0%	298.0	327.8	10.0%
RES	61.0	76.7	25.8%	236.2	249.9	5.8%
Waste Management	3.1	6.4	108.5%	8.9	18.1	104.1%
E-Ticket	3.3	3.1	-6.0%	12.6	13.3	5.6%
Construction	11.7	5.6	-52.4%	40.3	46.5	15.4%
Group adj. EBITDA	38.2	53.9	41.2%	164.7	178.4	8.3%
RES	37.0	53.4	44.3%	161.0	170.3	5.8%
Waste Management	0.9	2.3	153.9%	1.8	6.5	260.3%
E-Ticket	0.5	0.3	-38.3%	1.5	2.7	78.4%
Construction	-0.3	-2.0	NM	0.3	-1.1	NM
Group adj. EBITDA margin	48.2%	58.6%		55.3%	54.4%	
RES segment adj. EBITDA margin	60.7%	69.6%		68.2%	68.2%	
Group adj. Net Profit	16.5	23.0	32.9%	69.7	64.6	(7.3%)



Financial Performance - RES Segment

Strong performance in 2H following wind conditions normalization and Kafireas commissioning allow recovery of slow start of the year

RES Revenues



2022 2023

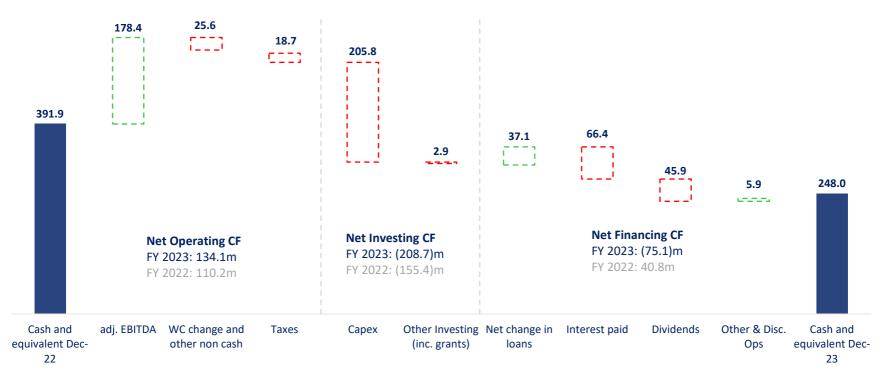


Cash Flow

Strong operating cash flow generation continues, supporting the investment program

Cash flow bridge

€m





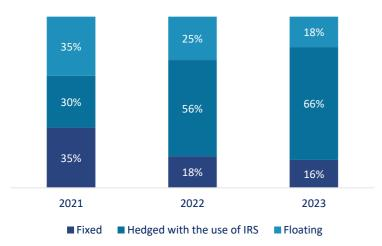
Group Leverage and Debt Structure

Leverage increases (on a non-recourse basis) following Kafireas completion – 82% of debt fixed or hedged



Group Net Debt

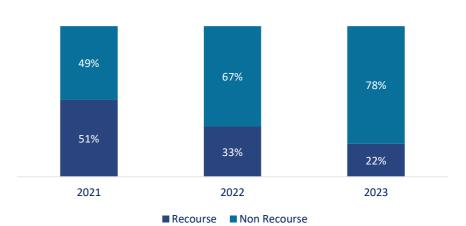
Group Debt by Coupon Type



Group Effective Cost of Debt



Group Debt Structure



FY 2023 Results | April 2024

12 🚫

Group Income Statement

€m	FY 2022	FY 2023
Revenue	298.0	327.8
Cost of sales	(152.7)	(168.8)
Gross profit	145.3	159.0
Administrative & distribution expenses	(77.8)	(33.9)
Research and development	(7.4)	(7.3)
Other income, net	14.1	10.5
Operating profit	74.2	128.3
Financial expenses, net	(35.4)	(47.2)
ЕВТ	38.7	81.1
Income tax expense	(17.0)	(19.0)
Net Profit	21.7	62.1
Discontinued ops	35.3	0.0
Net Profit from continued & discontinued ops	57.0	62.1
EBITDA	115.9	177.8
adj. EBITDA ⁽¹⁾	164.7	178.4
adj. Net Profit ⁽¹⁾ from continued ops	69.7	64.6

- Revenues increase on the back of higher energy generation and sales as well as increased contribution from other segments (Waste Management, E-ticket, Construction)
- Admin expenses decline as 2022 figures included non-cash cost of share bonus scheme of € 48.2m
- Net financial expenses increase following the increase in gross debt on behalf of new projects (i.e. Kafireas-related loans)



Balance Sheet and Cash Flow Summary

Balance Sheet Summary

	FY 2021	FY 2022	FY 2023
Tangible and Intangible fixed assets	1,053.8	1,256.9	1,433.1
Investments	68.3	78.6	70.0
Other long-term assets	18.4	51.4	45.3
Inventories and Receivables	232.0	256.7	282.4
Cash and cash equivalent	397.4	391.9	248.0
Total assets	1,769.9	2,035.4	2,078.8
Total loans	983.5	1,123.1	1,167.1
Grants	76.7	167.1	162.8
Other Long-term liabilities	87.5	118.0	124.0
Other Short-term liabilities	190.5	136.1	118.7
Total Liabilities	1,338.3	1,544.2	1,572.6
Total Equity	431.6	491.2	506.2
Non controlling interest	10.8	10.1	11.0
Shareholders equity	420.9	481.1	495.2

Cash Flow Summary

	FY 2021	FY 2022	FY 2023
adj. EBITDA	162.0	164.7	178.4
WC change and other non-cash	2.3	(39.5)	(25.6)
Taxes	(18.2)	(15.0)	(18.7)
Net Operating CF	146.1	110.2	134.1
Сарех	(181.6)	(240.0)	(205.8)
Other Investing	20.6	84.6	(2.9)
Net Investment CF	(161.0)	(155.4)	(208.7)
Interest paid	(29.8)	(39.3)	(66.4)
Net change in loans	193.0	127.2	37.1
Dividends and share buy back	(44.2)	(47.1)	(45.9)
Net financing CF	118.9	40.8	(75.1)
Disc. Ops and FX	2.5	(1.1)	5.9



Environment





TERNA ENERGY

- Energy production from RES: 2,596 GWh
- Avoided emissions: 1,079,844 tnCO2eq
- Contribution to the target of reduction of intensity of greenhouse gas emissions by 25% by 2025 of the parent company.
- Zero Scope 2 (market-based) emissions, due to the usage of 100% green electricity.
- More than **60 internal and external** environmental compliance audits.
- Participation in **CDP** (climate change, water security), receiving a **B ranking**.
- Participation in European Union's EMAS Register.
- ISS rank for Environmental pillar: 2

- Employees: 594
- **Zero fatalities** as a result of work-related injury.
- CSR program: €4.3 million to support local communities
- Offset benefits to the municipalities where the Group's projects are located: €6.5 million. (3% of gross revenue from RES projects)
- New hires amounting to 183, while 111 of them are between 30-50 years.
- Significant increase in employee training hours.
- ISS rank for Social pillar: 2

• Percentage of Women employees: 21.5%.

14 $(\langle \rangle)$

- Risk Management System: risk & opportunities assessment in line with TCFD recommendations.
- Policy against Violence and Harassment at the Workplace.
- Implementation of Procurement Policy.
- Implementation of a Supplier Assessment system that includes ESG criteria.
- o ISS rank for Governance pillar: 5



ESG KPIs

	2022	2023
People		
Total number of employees	556	594
Percentage of female employees	21,8%	21.5%
Percentage of female employees at the top 10% of employees by total compensation	16,1%	20.7%
Number of fatalities as a result of work-related injury	0	0
Environment		
Renewable production (GWh)	2,415	2,596
Percentage of energy consumed from renewable sources (in MWh)	95%	95%
Total gross direct (Scope 1) GHG emissions (in tCO ₂ e)	372.4	381.5
Scope 2 emissions-Location-based emissions (in tCO ₂ e)	2,672.4	2,679.05
Scope 2 emissions-Market-based emissions (in tCO ₂ e)	0	0
Avoided emissions (tCO2eq)	1,010,930	1,079,844
Taxonomy - Aligned (% of total)		
Revenues	79%	76%
СарЕх	93%	95%
OpEx	94%	89%



Investors Contacts

Argyris Gkonis - IR Officer agkonis@terna-energy.com +30 210 6968499

Investor Relations Desk ir@terna-energy.com +30 210 6968457

85, Mesogeion Ave, Athens, 115 26, Greece T: +30 210 6968000, E: info@terna-energy.com, www.terna-energy.com