

Hellenic Exchanges – Athens Stock Exchange S.A.

2016

δελτιο ημερησιων συναλλαγων

daily official list

Thursday, 25 February, 2016 Year: 137 Trading Day No: 38 Daily Official List

Year: 137 Trading Day No: 38
Thursday, 25 February, 2016

Disclaimer:

Hellenic Exchanges-Athens Stock Exchange S.A endeavours to ensure that the data and other material ("Information") presented on the Daily Official List are accurate and complete, but it is not liable for any errors or omissions of data or /and for the accuracy, credibility, updating and completeness of the aforesaid information nor it has any liability arising directly or indirectly from the use of the above Information.

The Company is not liable for the accuracy of the data included in listed companies' announcements. Only the sender of such an announcement is fully and solely liable for any infringement of third party's rights from the content of such announcement, All contents of the Daily Official List are provided only for information purposes and do not constitute investment advice or solicitation to invest in securities or other products listed for trading on the Exchange.

You acknowledge and agree that the Company is the owner of any property rights related to any Information appearing on the Daily Official List including intellectual property rights copyright, trademarks, etc.

The above data are a property of the Hellenic Exchanges-Athens Exchange and are copyright protected. Users are forbidden to reproduce, modify, copy, sale, transmit or redistribute, by all reproduction means and methods, part or the whole of the above data, without reference to their source.

The commercial exploitation of these data is, also, forbidden by third parties. Hellenic Exchanges-Athens Exchange does not carry any responsibility, direct or indirect, derived from usage or accidental alteration of the above data when used by third parties.

Hellenic Exchanges – Athens Stock Exchange S.A.

110 Athinon Ave.,10442 Athens, Tel: (210) 33.66.800, Fax: (210) 32.13.938

www.helex.gr

Thessalonica Stock Exchange Center (T.S.E.C)

Athex Members Guarantee Fund

16-18 Katouni Str., Thessalonica 546 25 Tel: (2310) 567.667, Fax: (2310) 530.545

14-16 Fidiou Str., Athens 106 78, Tel: (210) 33.04.682, Fax: (210) 33.04.155

Hellenic Republic Capital Market Commission

1 Kolokotroni Str. & 1 Stadiou Str., Athens 10562 Tel: (210) 33.77.100 Fax: (210) 33.77.173

Hellenic Exchanges - Athens Stock Exchange S.A.

Daily Official List

Year: 137 Trading Day No: 38
Thursday, 25 February, 2016

Table of Contents

Section 1: Statistical Figures of Securities, Derivatives and Lending

Summary of Markets

Athex Indices

Analytic Figures for Athex Market's Boards and Categories

Trading Details by Athex Sectors and Financial Instruments (ETFs)

Top 10 best & worst performing Shares

Derivatives Summary

Section 2: Analytic Figures of Shares Transactions

Analytic Figures of Shares Transactions

Shares' Notes

Section 3: Figures of Securities Transactions

Securities Blocks Details

Shares Rights Details

Stock Borrowing

Shares Forced Sales

Forced Sales Registered Shares

Exchange Traded Funds (ETFs) Characteristics

Section 5: Bonds traded in Fixed Income Assets Market

Corporate Bonds

Government Bonds

Treasury Bills & Zero Coupon Government Bonds

Government Bonds Traded with the Open Outcry Method

State Banks Bonds

Section 6: Additional Infos

Athex & ATHEXClear Members List

List of Stocks under Market Making operations

Section 7: Derivatives Market Analytic Figures

Index Futures

Stock Futures

Index Options

Stock Options

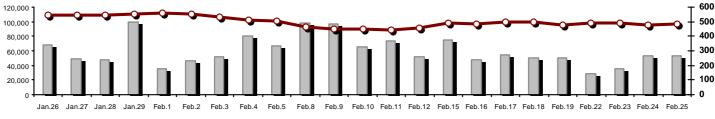
Stock Lending Analytic Figures

Appendix A: Sectors codification for listed companies

Section codification follows the corresponding from the Greek version of Daily Official List for reference purposes.

Summary of Markets



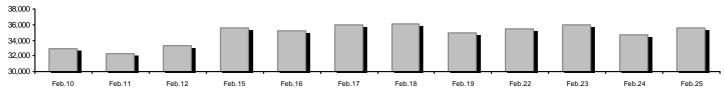


Securities' Transactions Value with Block Trades Method 6-1 (thou. €) Athex Composite Share Price Index | % daily chnq Athex Capitalisation (mill. €) **: 35,563.06 **Derivatives Total Open Interest** 214,886 Daily change: mill. € | % 872.48 2.52% in Index Futures | % daily chnq 14.047 5.35% 38,658.98 Yearly Avg Capitalisation: mill. € | % chng prev year Avg -11.39% in Stock Futures | % daily chnq 196,454 -0.46% Athex Composite Share Price Index | % daily chng 483.98 2.05% 3.418 in Index Options | % daily chng 4.08% Athex Composite Share Price Index Capitalisation (mill. €) 31,075.18 967 0.00% in Stock Options | % daily chng Daily change (mill. €) 690.42 Securities' Transactions Value with Block Trades Method 6-1 (52,801.13 **Derivatives Contracts Volume:** 40,864 -1.49% Daily change: thou. € | % -798.31 Daily change: pieces | % -33,775 -45.25% YtD Avg Trans. Value: thou. € | % chng prev year Avg 66,647.93 -22.15% YtD Avg Derivatives Contracts | % chng prev year Avg 59.070 -10.10% Derivatives Trades Number: 2,609 Blocks Transactions Value of Method 6-1 (thou. €) 10.008.71 Blocks Transactions Value of Method 6-2 & 6-3 (thou. €) Daily change: number | % 79.51 -576 -18.08% YtD Avg Derivatives Trades number | % chng prev year Avg 2,685 -17.84% 0.00 Bonds Transactions Value (thou. €) Securities' Transactions Volume with Block Trades Method 6-1 (th 110,761.27 962,365 **Lending Total Open Interest** -2,822 -0.29% Daily change: pieces | % Daily change: thou. pieces | % -959.72 -0.86% 124,441.39 -35.54% YtD Avg Volume: thou. pieces | % chng prev year Avg Lending Volume (Multilateral/Bilateral) 288,192 Daily change: pieces | % -236,084 -45.03% Blocks Transactions Volume of Method 6-1 (thou. Pieces) 36,585.83 Blocks Transactions Volume of Method 6-2 & 6-3 (thou. Pieces 67.10 Multilateral Lending 87.192 Bilateral Lending 201,000 0.00 Bonds Transactions Volume (thou. pieces) Securities' Trades Number with Block Trades Method 6-1 19.664 Lending Trades Number: 49 Daily change: thou. € | % 18 58.06% Daily change: number | % -3,338 -14.51% YtD Avg Derivatives Trades number | % chng prev year Avg 23,022 -14.75% **Multilateral Lending Trades Number** 44

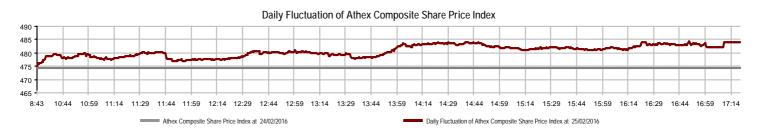
Athex Capitalisation (mill. €) **

11

2 0



Bilateral Lending Trades Number



Number of Blocks Method 6-1

Number of Bonds Transactions

Number of Blocks Method 6-2 & 6-3

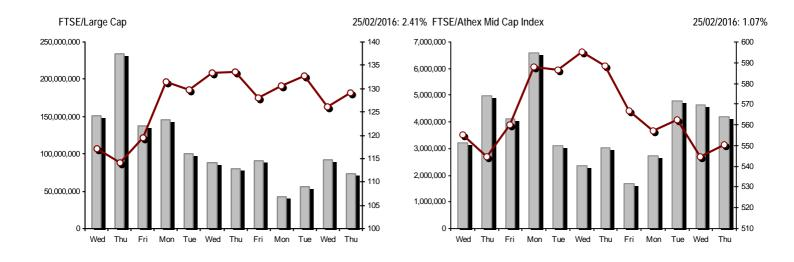
5

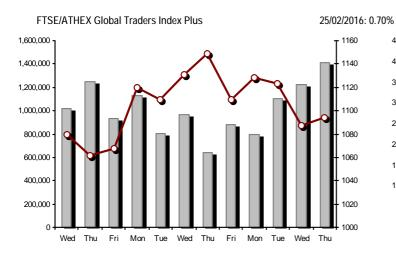
Athex Indices									
Index name	25/02/2016	24/02/2016	pts.	%	Min	Max	Year min	Year max	Year change
Athex Composite Share Price Index	483.98 #	474.28	9.70	2.05%	474.28	484.33	420.82	631.35	-23.34% Œ
FTSE/Athex Large Cap	129.11 #	126.07	3.04	2.41%	126.07	129.44	107.52	183.34	-29.58% @
FTSE/ATHEX Custom Capped	425.96 Œ	447.40	-21.44	-4.79%			390.34	576.80	-27.54% Q
FTSE/ATHEX Custom Capped - USD	336.60 Œ	353.61	-17.01	-4.81%			317.45	446.81	-26.48% Q
FTSE/Athex Mid Cap Index	550.62 #	544.78	5.84	1.07%	540.79	551.75	515.21	820.16	-32.56% (E
FTSE/ATHEX-CSE Banking Index	20.84 #	19.91	0.93	4.67%	19.91	21.05	13.57	44.84	-53.27% Œ
FTSE/ATHEX Global Traders Index Plus	1,094.48 #	1,086.90	7.58	0.70%	1,085.43	1,100.04	1,031.55	1,278.16	-14.13% Œ
FTSE/ATHEX Global Traders Index	1,242.59 #	1,216.30	26.29	2.16%	1,216.30	1,242.89	1,129.41	1,426.71	-12.91% Œ
FTSE/ATHEX Mid & Small Cap Factor-Weighted Ind	1,100.92 Œ	1,113.46	-12.54	-1.13%	1,095.35	1,128.77	1,066.64	1,261.08	-12.32% (E
Greece & Turkey 30 Price Index	445.69 #	433.47	12.22	2.82%	433.47	447.78	396.10	455.35	-3.99% Œ
ATHEX Mid & SmallCap Price Index	1,907.97 Œ	1,930.80	-22.83	-1.18%	1,890.05	1,938.91	1,848.24	2,183.18	-12.15% Œ
FTSE/Athex Market Index	316.56 #	309.31	7.25	2.34%	309.31	317.26	265.17	449.96	-29.65% Œ
FTSE Med Index	4,709.43 Œ	4,807.98	-98.55	-2.05%			4,396.47	5,530.53	-14.84% Œ
Athex Composite Index Total Return Index	720.13 #	705.71	14.42	2.04%	705.71	720.66	626.16	939.41	-23.34% Œ
FTSE/Athex Large Cap Total Return	178.10 #	173.91	4.19	2.41%			157.44	246.77	-29.57% Œ
FTSE/ATHEX Large Cap Net Total Return	532.02 #	519.52	12.50	2.41%	519.52	533.40	443.06	755.50	-29.58% Œ
FTSE/ATHEX Custom Capped Total Return	457.10 Œ	480.11	-23.01	-4.79%			418.87	618.97	-27.54% Q
FTSE/ATHEX Custom Capped - USD Total Return	361.21 Œ	379.47	-18.25	-4.81%			340.66	479.47	-26.48% Œ
FTSE/Athex Mid Cap Total Return	676.94 #	669.76	7.18	1.07%			669.55	1,008.35	-32.56% Œ
FTSE/ATHEX-CSE Banking Total Return Index	19.43 #	18.56	0.87	4.69%			15.92	42.34	-55.32% Œ
Greece & Turkey 30 Total Return Index	537.57 Œ	552.12	-14.55	-2.64%			502.35	562.63	-6.62% Œ
Hellenic Mid & Small Cap Index	602.49 #	597.44	5.05	0.85%	596.52	604.49	560.15	722.84	-15.80% (
FTSE/Athex Banks	27.53 #	26.30	1.23	4.68%	26.30	27.81	17.93	59.24	-53.28% (E
FTSE/Athex Insurance	1,369.77 Œ	1,390.84	-21.07	-1.51%	1,369.77	1,390.84	1,274.94	1,517.28	-7.14% G
FTSE/Athex Financial Services	813.62 #	776.42	37.20	4.79%	776.42	816.61	634.69	996.19	-16.46% (
FTSE/Athex Industrial Goods & Services	1,392.62 Œ	1,397.30	-4.68	-0.33%	1,369.56	1,408.13	1,369.56	1,844.00	-23.68% (
FTSE/Athex Retail	2,117.88 #	2,045.32	72.56	3.55%	2,045.32	2,129.53	1,826.41	2,526.06	-16.16% (
FTSE/ATHEX Real Estate	2,286.27 #	2,280.11	6.16	0.27%	2,254.60	2,305.81	2,179.99	2,502.99	-5.53% Q
FTSE/Athex Personal & Household Goods	5,108.28 #	5,099.04	9.24	0.18%	5,089.34	5,291.34	4,433.32	5,291.34	0.89% #
FTSE/Athex Food & Beverage	6,567.92 Œ	6,642.47	-74.55	-1.12%	6,567.92	6,690.92	5,952.97	7,376.68	-10.96% (
FTSE/Athex Basic Resources	1,304.15 #	1,275.60	28.55	2.24%	1,275.16	1,308.39	1,200.24	1,648.25	-20.22% (E
FTSE/Athex Construction & Materials	1,606.74 #	1,596.48	10.26	0.64%	1,582.05	1,631.02	1,500.04	1,915.96	-14.46% Œ
FTSE/Athex Oil & Gas	2,193.96 #	2,160.98	32.98	1.53%	2,160.98	2,213.17	1,860.37	2,447.68	-9.04% G
FTSE/Athex Chemicals	6,758.13	6,758.13	0.00	0.00%	6,661.36	6,758.13	6,190.46	6,951.67	-0.79% G
FTSE/Athex Travel & Leisure	1,103.52 #	1,086.70	16.82	1.55%	1,085.44	1,110.55	982.74	1,426.44	-22.55% (
FTSE/Athex Technology	507.47 Œ	511.84	-4.37	-0.85%	503.66	514.53	489.05	598.90	-11.28% G
FTSE/Athex Telecommunications	2,061.67 #	1,899.27	162.40	8.55%	1,880.01	2,061.67	1,802.93	2,543.37	-11.20% G
FTSE/Athex Utilities	1,249.38 #	1,239.93	9.45	0.76%	1,233.33	1,265.71	1,136.34	1,734.68	-25.43% (
FTSE/Athex Health Care	80.89 #	80.10	0.79	0.70%	80.10	84.86	61.86	94.38	-25.43% u -4.68% u
Athex All Share Index	125.28 #				125.28	125.28	113.39		
		122.20	3.08	2.52%	120.20	123.20		162.12	-23.81% (F
Hellenic Corporate Bond Index	97.20 Œ	97.32	-0.12	-0.12%			96.90	100.40	-3.26% (E
Hellenic Corporate Bond Price Index	90.77 Œ	90.90	-0.13	-0.14%			90.58	94.61	-4.20% Œ

Note 1: Greece & Turkey 30 Pr data is the indicative at 17:20, whereas FTSE/ATHEX Custom Capped, FTSE/ATHEX Custom Capped - USD, FTSE/ATHEX Custom Capped TR, FTSE/ATHEX Custom Capped - USD TR, FTSE/Med 100 & Greece & Turkey 30 Rt., Hellenic Corporate Bond Price Index, Hellenic Corporate Bond Index closing prices reffer to the previous trading day of 23/02/2016.

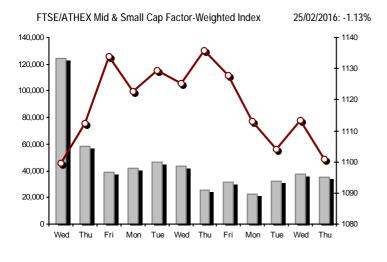
Note 2: The Hellenic Mid & Small Cap Index is a Customized index calculated by the Athens Exchange.

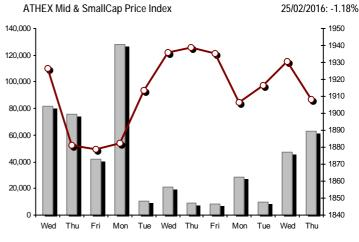
Athex Indices











Indices volume of transactions

Indices closing prices

Analytic Figures for Athex Market's Boards and Categories

	Total Traded Securities	Main Market	Low Dispersion	Other Categories (*)	Exchange Traded Funds (ETFs)	Warrants
Totals	122	99	6	11	3	3
Gain / Lose / Same:	55 / 46 / 21	44 / 43 / 12	4/1/1	3/2/6	3/0/0	1/0/2
Athex Capitalisation (mill. €) **	35,563.06	32,626.23	2,788.31	148.52		
Daily Average Trans/ons Value(thou.€)	66,647.93	66,639.39	56.80	6.24	19.33	4.12
Transactions Value	52,880.64	52,840.24	28.28	9.78	0.02	2.32
Main Board:	42,792.42	42,752.02	28.28	9.78	0.02	2.32
Blocks Board 6_2_3:	10,088.22	10,088.22	0.00	0.00	0.00	0.00
Forced Sales Board:	0.00	0.00	0.00	0.00	0.00	0.00
Special Terms Board:	0.00	0.00	0.00	0.00	0.00	0.00
Daily Average Transactions Volume	124,441,394	121,924,223	20,966	103,504	13,555	2,489,955
Transactions Volume	110,828,371	109,204,303	16,598	198,744	5	1,408,721
Main Board:	74,175,439	72,551,371	16,598	198,744	5	1,408,721
Blocks Board 6_2_3:	36,652,932	36,652,932	0	0	0	0
Forced Sales Board:	0	0	0	0	0	0
Special Terms Board:	0	0	0	0	0	0
Daily Average Number of Trades	23,022	22,879	41	56	5	42
Number of Trades	19,666	19,582	47	21	3	13
Main Board:	19,653	19,569	47	21	3	13
Blocks Board 6_2_3:	13	13	0	0	0	0
Forced Sales Board:	0	0	0	0	0	0
Special Terms Board:	0	0	0	0	0	0

^(*) Summarised Transactions figures for Under Deletion and Under Superivision Categories.(**) The Market Capitalization of the Companies that belong in the Under Supervision Status is not included.

Trading Details by Athex Sectors and Financial Instruments (ETFs)

Code	Sectors	Gain / Lose / Same	Number of Trades	Transactions Volume	Transactions Value	% of Total Trans. Value
8300 -	- Banks	7/0/3	7,385	102,456,338	22,657,924.06	42.85%
1700 -	- Basic Resources	2/5/2	704	311,714	630,143.95	1.19%
1300 -	- Chemicals	1/1/1	26	8,674	8,843.60	0.02%
2300 -	- Construction & Materials	4/5/4	1,025	405,186	764,849.79	1.45%
12000 -	- Financial Instruments	3/0/0	3	5	23.28	0.00%
8700 -	- Financial Services	2/1/1	641	2,381,437	480,084.89	0.91%
3500 -	- Food & Beverage	3/4/1	161	42,234	434,970.14	0.82%
4500 -	- Health Care	1/2/1	21	3,451	1,607.93	0.00%
2700 -	- Industrial Goods & Services	5/5/3	1,540	752,028	804,012.95	1.52%
8500 -	- Insurance	0/1/0	6	3,570	4,641.50	0.01%
5500 -	- Media	1/1/2	11	134,358	8,521.28	0.02%
500 -	- Oil & Gas	1/0/1	918	405,740	1,863,287.64	3.52%
3700 -	- Personal & Household Goods	7/6/1	1,262	691,343	6,734,164.40	12.73%
8600 -	- Real Estate	4/1/0	306	60,222	332,775.60	0.63%
5300 -	- Retail	2/3/0	648	142,562	1,200,989.51	2.27%
9500 -	- Technology	3/6/1	216	130,738	187,260.52	0.35%
6500 -	- Telecommunications	1/0/0	1,883	1,553,350	11,047,122.37	20.89%
5700 -	- Travel & Leisure	5/3/0	1,406	903,649	4,536,062.52	8.58%
7500 -	- Utilities	3/2/0	1,504	441,772	1,183,358.98	2.24%

Top 10 best & worst performing Shares

		Mair	ı Market		
With positive Price change	Closing price	change	With negative Price change	Closing price	change
MARFIN INVESTMENT GROUP (CR)	0.069	13.12% #	FRIGOGLASS SA (CR)	0.674	-15.11% Œ
OTE (CR)	7.49	8.55% #	NAKAS MUSIC	0.743	-9.94% Œ
NATIONAL BANK (CR)	0.165	7.14% #	ELVAL HOLDINGS (CB)	0.745	-8.03% Œ
BANK OF CYPRUS (CR)	0.140	6.06% #	ELLAKTOR (CR)	1.11	-5.13% Œ
EUROBANK ERGASIAS (CR)	0.406	6.00% #	MLS MULTIMEDIA SA (CR)	3.05	-3.78% Œ
ALPHA BANK (CR)	1.32	4.76% #	SPACE HELLAS SA (CR)	0.949	-3.16% Œ
HELLENIC PETROLEUM (CR)	3.56	4.71% #	KORRES (CR)	3.55	-2.74% Œ
ATTICA BANK S.A. (CR)	0.074	4.22% #	THESSALONIKA WATER & SEWERAGE	2.76	-1.43% Œ
HELLENIC EXCHANGES-A.S.E. (CR)	4.35	3.82% #	ELTECH ANEMOS S.A. (CR)	0.577	-1.37% Œ
FOLLI FOLLIE (CR)	14.50	3.57% #	CC HBC AG (CR)	17.62	-1.12% Œ
With the highest Transactions Value	Value (thou. €)	change	With the highest Transactions Volume	Volume	change
OTE (CR)	11,047.12	8.55%	BANK OF CYPRUS (CR)	31,127,570	6.06% #
ALPHA BANK (CR)	7,360.52	4.76%	NATIONAL BANK (CR)	29,658,293	7.14% #
JUMBO SA (CR)	6,673.89	0.20%	PIRAEUS BANK (CR)	25,680,152	0.82% #
NATIONAL BANK (CR)	4,747.16	7.14%	EUROBANK ERGASIAS (CR)	7,725,500	6.00% #
BANK OF CYPRUS (CR)	4,153.21	6.06%	ALPHA BANK (CR)	5,625,530	4.76% #
OPAP (CR)	4,131.10	1.54%	MARFIN INVESTMENT GROUP (CR)	2,305,980	13.12% #
PIRAEUS BANK (CR)	3,162.64	0.82%	OTE (CR)	1,553,350	8.55% #
EUROBANK ERGASIAS (CR)	3,124.60	6.00%	ATTICA BANK S.A. (CR)	1,228,589	4.22% #
FOLLI FOLLIE (CR)	1,157.53	3.57%	PAP (CR)	701,631	1.54% #
HELLENIC PETROLEUM (CR)	1,150.44	4.71%	JUMBO SA (CR)	648,505	0.20% #

Note: Stocks that are not included in the "Low Dispersion" and "Under Supervision" categories, and the transactions value is more than 10,000 €.

Derivatives Summary

	Number of Trades	Volume	Open Interest
Index Futures	356	3,314	14,047
FTSE/Athex Large Cap	356	3,314	14,047
Stock Futures	2,228	37,348	196,454
ALPHA BANK (CR)	368	7,577	11,059
CC HBC AG (CR)	1	5	132
CORINTH PIPEWORKS SA (CR)	0	0	621
ELLAKTOR (CR)	18	75	1,505
EUROBANK ERGASIAS (CR)	226	3,996	17,976
EYDAP S.A. (CR)	20	63	345
FOLLI FOLLIE (CR)	9	17	288
FRIGOGLASS SA (CR)	72	200	1,235
GEK TERNA (CR)	4	7	7,594
GRIVALIA PROPERTIES (CR)	3	11	65
HELLENIC EXCHANGES-A.S.E. (CR)	17	28	642
HELLENIC PETROLEUM (CR)	87	187	4,759
NTRALOT (CR)	3	8	245
UMBO SA (CR)	69	155	650
MARFIN INVESTMENT GROUP (CR)	65	1,763	35,084
METKA (CR)	4	4	347
MOTOR OIL (CR)	10	35	454
//YTILINEOS HOLDINGS (CR)	33	90	5,525
NATIONAL BANK (CR)	238	6,900	61,171
DPAP (CR)	83	329	2,498
OTE (CR)	331	1,673	4,675
P.P.A. S.A. (CR)	8	27	394
PIRAEUS BANK (CR)	299	13,213	31,074
PPC (CR)	234	922	5,446
ERNA ENERGY (CR)	1	1	1,157
TTAN CEMENT (CR)	8	24	502
/IOHALCO SA/NV (CB)	17	38	1,011
ndex Options	25	202	3,418
TSE/Athex Large Cap	25	202	3,418
itock Options	0	0	967
LPHA BANK (CR)	0	0	82
IATIONAL BANK (CR)	0	0	0
OPAP (CR)	0	0	320
OTE (CR)	0	0	445
PIRAEUS BANK (CR)	0	0	0
PPC (CR)	0	0	120
Total Derivatives Traded	2,609	40,864	214,886

Daily Official List Year: 137 Trading Day No: 38 Thursday, 25 February, 2016

Number of Outstanding Securities Nomina Value		dends [1] 2014 20	Date of Las 15 Dividend [2]		Note	Shares	Closing price	% change	Previous closing price/date	Open price	Price Pric	e Last A x price p	wy	ast Bid [7]	Last Ask [7]	P/E after	Year	Volume	Frades -		Company Mkt Value (thou. €)	Year Year low high	
Warrants																							
1,141,734,167				11/06/2013		ALPHA BANK (W)	0.002	¬	0.002 24/02/2016	0.002	0.001 0.0	02 0.002	0.001				2014	1,060,010	8	1,070.02	2,028,683.18	0.001 0.	0.002 83
245,745,725				27/06/2013		NATIONAL BANK (W)	0.004	33.33 #	0.003 24/02/2016	0.003	0.003 0.0	04 0.004	0.004				2014	312,711	3	1,209.13	1,509,280.00	0.002 0.	.007 83
843,637,022				03/07/2013		PIRAEUS BANK (W)	0.001	¬	0.001 24/02/2016	0.001	0.001 0.0	01 0.001	0.001				2014	36,000	2	36.00	1,074,181.54	0.001 0.	0.001 83
Main Market																							
71,417,100 0.650		0.7	14/05/2015	5 27/06/2014		AEGEAN AIRLINES (CR)	6.43	1.26 #	6.35 24/02/2016	6.35	6.28 6.	45 6.43	6.37			8.08	2014	31,815	224	202,680.92	459,211.95	6.13	7.44 57
11,178,000 1.12			21/04/2010	0 15/12/2014		AEOLIAN INVESTMENT FUND (CR)	0.500		0.500 24/02/2016	0.500	0.500 0.5	01 0.500	0.500				2014	438	5	219.10	5,589.00	0.496 0.	.680 89
1,536,881,200 0.300			07/04/2008	8 27/11/2015		ALPHA BANK (CR)	1.32	4.76 #	1.26 24/02/2016	1.28	1.26 1.	36 1.32	1.31				2014	5,625,530	1,645	7,360,517.63	2,028,683.18	0.949 2	2.50 83
22,016,250 0.370			15/07/2009	9 11/05/2000		ALUMIL (CR)	0.255		0.255 24/02/2016	0.255	0.255 0.2	55 0.255	0.255				2014	22	1	5.61	5,614.14	0.228 0.	.259 17
417,608 16.00	0.8		29/04/2014	4 05/03/2013		ANDROMEDA SA (CR)	12.00	-0.25 Œ	12.03 24/02/2016	11.83	11.83 12.	00 12.00	11.99				2015	54	2	647.32	5,011.30	11.53 13	3.90 89
26,252,040 0.340			08/07/2010	0 10/06/2015		AS COMPANY SA (CR)	0.318	-1.55 Œ	0.323 24/02/2016	0.316	0.316 0.3	18 0.318	0.318			4.47	2014	5,500	4	1,747.40	8,348.15	0.309 0.	.379 53
86,735,980 0.310			06/07/2009	9 02/01/2002		ATHENS MEDICAL CENTER SA (CR)	0.640	-5.74 Œ	0.679 24/02/2016	0.675	0.636 0.6	75 0.640	0.642				2014	2,263	15	1,451.86	55,511.03	0.550 0.	.737 45
2,339,353,394 0.300			04/06/2008	8 01/12/2015	5103	ATTICA BANK S.A. (CR)	0.074	4.22 #	0.071 24/02/2016	0.072	0.070 0.0	76 0.074	0.072				2014	1,228,589	192	88,846.57	173,112.15	0.066 0.	.279 83
15,300,000 0.300			30/07/2009	9 13/12/1999		ATTICA PUBLICATIONS SA (CR)	1.00		1.00 24/02/2016							36.07	2014				15,300.00	0.706	1.00 55
46,821,187 0.700			01/07/2008	8 01/03/2010		AUDIO VISUAL ENTERPRISES (CR)	0.039	-4.88 Œ	0.041 24/02/2016	0.041	0.039 0.0	44 0.039	0.039				2014	24,140	6	941.57	1,826.03	0.028 0.	.060 55
12,157,500 0.320		0.8	20/05/2015	5 22/11/2013		AUTOHELLAS SA (CR)	10.40	¬	10.40 24/02/2016							12.55	2014				126,438.00	9.51 11	1.24 57
8,922,944,533 0.100			31/05/2011	1 02/02/2015	4857	BANK OF CYPRUS (CR)	0.140	6.06 #	0.132 24/02/2016	0.132	0.132 0.1	40 0.140	0.133				2014	31,127,570	451	4,153,207.78	1,249,212.23	0.121 0.	.154 83
19,864,886 5.60	0.672	0.672	05/03/2015	5 02/07/2008		BANK OF GREECE (CR)	9.49		9.49 24/02/2016	9.54	9.30 9.	54 9.49	9.40					1,983	37	18,632.83	188,517.77	8.70	9.69 83
23,986,500 1.05			26/06/2009	9 15/03/2000		BIOKARPET S.A.(CR)	0.154	¬	0.154 24/02/2016								2014				3,693.92	0.148 0.	.250 37
15,842,391 1.51			15/07/2009	9 12/05/2000		BITROS HOLDING SA (CR)	0.205		0.205 24/02/2016								2014				3,247.69	0.205 0.	.227 17
15,816,009 0.300			01/07/2009	9 17/07/2000		BYTE COMPUTER SA (CR)	0.280	-2.10 Œ	0.286 24/02/2016	0.280	0.280 0.2	82 0.280	0.282			4.21	2014	6,460	3	1,821.60	4,428.48	0.257 0.	.318 95
368,141,297 6.70	0.354	0.36	02/07/2015	5 29/04/2013		CC HBC AG (CR)	17.62	-1.12 Œ	17.82 24/02/2016	17.81	17.62 17.	95 17.62	17.88					24,069	92	430,394.37	6,486,649.65	15.97 19	9.58 35
101,123,806 0.360			22/07/2010	28/06/2011		CENTRIC HOLDINGS (CR)	0.082	-7.86 Œ	0.089 24/02/2016	0.096	0.082 0.0	96 0.082	0.095			13.54	2014	52	3	4.96	8,292.15	0.067 0.	.100 57
4,034,950 0.680			01/07/2005	5 30/12/2010		CHATZIKRANIOTIS & SONS SA (CR)	0.090		0.090 24/02/2016								2014				363.15	0.063 0.	.119 35
124,170,201 0.780			28/06/2002	2 07/02/2005		CORINTH PIPEWORKS SA (CR)	0.736	-0.41 Œ	0.739 24/02/2016	0.720	0.692 0.7	38 0.736	0.708				2014	32,586	90	23,084.65	91,389.27	0.672	1.03 17
9,907,500 0.300			06/10/2005	5 13/02/2002		CPI SA (CR)	0.102		0.102 24/02/2016							36.29	2015				1,010.57	0.102 0.	.150 9 5
41,068,800 0.420	(0.0667)	(0.03)	24/07/2015	5 17/02/2016		CRETE PLASTICS SA (CR)	3.62	-1.90 Œ	3.69 24/02/2016	3.62	3.62 3.	62 3.62	3.62			15.73	2014	1	1	3.62	148,669.06	3.37	4.12 13
15,000,000 0.300			06/07/2007	7 18/07/2000		DAIOS PLASTICS SA (CR)	2.78	¬	2.78 24/02/2016							-(6)-	2014				41,700.00	2.70 2	2.82 13
34,720,000 0.310			16/06/2010	0 01/08/2007		DROMEAS SA (CR)	0.085	8.97 #	0.078 24/02/2016	0.075	0.075 0.0	85 0.085	0.075				2014	4,534	2	340.15	2,951.20	0.066 0.	.128 37
3,873,120 0.300			07/07/2008	8 04/10/2012		DRUCKFARBEN HELLAS (CR)	0.450	¬	0.450 24/02/2016								2014				1,742.90	0.450 0.	.550 13
11,250,000 0.520			26/07/2010	0 09/11/2015		EKTER SA (CR)	0.441	29.71 #	0.340 24/02/2016	0.441	0.441 0.4	41 0.441	0.441				2014	10	2	4.41	4,961.25	0.301 0.	.499 23
32,188,050 1.04			21/07/2008	8 20/01/2000		EL. D. MOUZAKIS SA (CB)	0.121	10.00 #	0.110 24/02/2016	0.099	0.099 0.1	21 0.121	0.100				2014	660	6	66.32	3,894.75	0.084 0.	.215 37
18,435,000 1.00			07/07/2009	9 10/09/2010		ELASTRON (CR)	0.335	-9.46 Œ	0.370 24/02/2016	0.335	0.335 0.3	35 0.335	0.335				2014	550	1	184.25	6,175.73	0.324 0.	.405 17
31,734,530 1.60			09/07/2007	7 19/07/2006		ELGEKA SA (CR)	0.169		0.169 24/02/2016								2014				5,363.14	0.144 0.	.210 35
23,828,130 0.500			07/07/2010	0 17/02/2009		ELINOIL S.A. (CR)	0.790	7	0.790 24/02/2016							19.82	2014				18,824.22	0.780 0.	.850
177,001,313 1.03			05/07/2011	1 20/12/2007		ELLAKTOR (CR)	1.11	-5.13 Œ	1.17 24/02/2016	1.17	1.11 1.	21 1.11	1.14				2014	266,719	439	305,133.70	196,471.46	0.857 1	1.45 23
82,667,000 0.300				22/07/2014		ELTECH ANEMOS S.A. (CR)	0.577	-1.37 Œ	0.585 24/02/2016	0.561	0.561 0.5	86 0.577	0.578			9.79	2014	28,906	44	16,706.25	47,698.86	0.533 0.	.730 75
26,730,187 0.600	0.05		23/06/2014	4 30/12/2010		ELTON SA (CR)	0.930	1.09 #	0.920 24/02/2016	0.950	0.929 0.9	50 0.930	0.929			10.16	2014	6,855	5	6,370.42	24,859.07	0.869	1.00 13

Hellenic Exchanges – Athens Stock Exchange S.A.

	Thursday, 25 February, 2016

Number of Outstanding Securities Nominal Value		vidends [1] 2014 201	Date of Last Co 5 Dividend [2] R	oupon Right	ote \$	Shares	Closing price	% change	Previous price/		Open price		ce Last ax price		Last Bid [7]	Last Ask [7]	P/E after	Year	Volume	Frades	Transactions Value[8]	Company Mkt Value (thou. €)	Year Year Sector[low high 4]
Main Market																							
14,050,971 0.340			06/07/2011 17	//10/2002		ELTRAK SA (CR)	1.16	¬	1.16 24	4/02/2016	1.15	1.15	1.16 1.16	1.1	5			2014	155	2	178.80	16,299.13	0.990 1.35 2753
125,562,262 0.320			30/05/2014 02	2/12/2014		ELVAL HOLDINGS (CB)	0.745	-8.03 Œ	0.810 24	4/02/2016	0.838	0.740 0.	838 0.745	0.76	1		5.36	2014	84,151	123	64,018.49	93,543.89	0.670 1.23 1753
13,230,000 0.300			11/08/2010 24	1/09/2015		ELVE SA (CR)	0.360	-10.00 Œ	0.400 24	4/02/2016	0.360	0.360 0.	360 0.360	0.36	0		0.85	2014	1,500	2	540.00	4,762.80	0.327 0.410 3763
2,185,998,765 0.300			02/05/2008 27	//11/2015		EUROBANK ERGASIAS (CR)	0.406	6.00 #	0.383 24	4/02/2016	0.390	0.387 0.	421 0.406	0.40	4			2014	7,725,500	1,683	3,124,603.42	887,515.50	0.241 1.03 8355
7,959,900 0.600			02/06/2010 10)/12/2013 5	031	EUROCONSULTANTS S.A. (CR)	1.27	¬	1.27 24	4/02/2016							88.21	2014				10,109.07	1.12 1.74 2791
27,503,677 0.630			11/07/2013 18	3/10/1999		EUROPEAN RELIANCE INSUR. (CR)	1.30	-1.52 Œ	1.32 24	4/02/2016	1.30	1.30	1.31 1.30	1.3	0		3.49	2014	3,570	6	4,641.50	35,754.78	1.21 1.44 8536
13,673,200 0.880			18/07/2008 26	/07/2001		EVROFARMA SA (CR)	0.152	¬	0.152 24	4/02/2016	0.142	0.141 0.	152 0.152	0.14	1			2014	2,010	4	283.72	2,078.33	0.141 0.270 3577
106,500,000 0.600	0.36	0.2	05/05/2015 28	3/01/2000		EYDAP S.A. (CR)	3.80	1.60 #	3.74 2	4/02/2016	3.74	3.65	3.80 3.80	3.7	3		9.65	2014	58,491	363	218,270.79	404,700.00	3.60 5.20 7577
52,800,154 0.300	0.2		20/08/2014 21	/06/2004		F.G. EUROPE S.A. (CR)	0.550	¬	0.550 24	4/02/2016								2014				29,040.08	0.441 0.649 3722
10,203,575 0.730			16/07/2007 18	3/10/1999		FIERATEX SA (CR)	0.057	-9.52 Œ	0.063 24	4/02/2016	0.057	0.057 0.	057 0.057	0.05	7			2014	700	1	39.90	581.60	0.057 0.099 3763
11,720,024 0.540	0.0394		21/08/2014 04	1/11/2015		FLEXOPACK SA (CR)	2.51	-9.71 Œ	2.78 2	4/02/2016	2.51	2.51	2.51 2.51	2.5	1		7.69	2014	1,650	10	4,141.50	29,417.26	2.25 3.00 2723
4,181,450 0.500			21/08/2000 05	6/03/2002		FLOUR MILLS SARANTOPOULOS SA	0.899	¬	0.899 24	4/02/2016								2014				3,759.12	0.899 1.01 3577
66,948,210 0.300		0.1005	22/09/2015 22	2/09/2015		FOLLI FOLLIE (CR)	14.50	3.57 #	14.00 24	4/02/2016	14.10	14.09 14	4.60 14.50	14.4	0			2014	80,372	638	1,157,525.83	970,749.05	12.50 17.02 5379
50,992,322 1.07			21/06/2010 16	/07/2002		FOURLIS (CR)	2.30	0.88 #	2.28 24	4/02/2016	2.31	2.25	2.32 2.30	2.2	9			2014	12,897	37	29,530.53	3 117,282.34	2.00 3.06 3722
50,593,832 0.300			07/07/2010 07	7/09/2011		FRIGOGLASS SA (CR)	0.674	-15.11 Œ	0.794 24	4/02/2016	0.799	0.599 0.	810 0.674	0.68	1			2014	338,860	864	230,653.44	34,100.24	0.599 1.87 2757
14,076,360 0.370			19/08/2008 22	2/07/2003		GALAXIDI S.A. (CR)	0.217	¬	0.217 24	4/02/2016							7.29	2014				3,054.57	0.217 0.570 3573
103,144,548 0.570			01/08/2011 07	//08/2015		GEK TERNA (CR)	1.17	0.86 #	1.16 24	4/02/2016	1.15	1.13	1.18 1.17	1.1	6		19.42	2014	65,588	174	75,750.78	120,679.12	1.05 1.55 2357
8,418,750 0.300		(0.12 16/12/2015 27	7/06/2012		GEKE SA (CB)	4.71	¬	4.71 24	4/02/2016								2014				- 39,652.31	3.90 4.71 5753
24,060,000 0.300	0.017	0.02	03/08/2015 21	/01/2000		GEN. COMMERCIAL & IND.SA (CR)	0.291	3.93 #	0.280 24	4/02/2016	0.299	0.291 0.	300 0.291	0.29	6		10.24	2014	1,380	3	408.19	7,001.46	0.253 0.333 2797
34,770,982 1.55	0.3	0.15	15/05/2015 27	//07/2000		GR. SARANTIS SA (CR)	6.64	1.22 #	6.56 24	4/02/2016	6.80	6.62	5.80 6.64	6.6	4		14.06	2014	881	15	5,848.65	230,879.32	6.56 8.00 3767
101,260,000 2.13	0.1821	0.3037	19/03/2015 08	3/01/2014		GRIVALIA PROPERTIES (CR)	7.25	-0.96 Œ	7.32 2	4/02/2016	7.35	7.18	7.40 7.25	7.2	6		13.62	2015	37,082	183	269,274.39	734,135.00	6.95 7.64 8675
8,340,750 1.18			25/06/2009 09	/09/2015		HAIDEMENOS SA (CR)	1.04	¬	1.04 24	4/02/2016				-				2014				8,674.38	0.954 1.04 2791
101,279,627 0.380			26/06/2008 14	1/07/2006		HALKOR SA (CB)	0.201	-3.83 Œ	0.209 24	4/02/2016	0.208	0.193 0.	210 0.201	0.19	6			2014	5,100	15	999.38	3 20,357.21	0.193 0.305 1755
29,546,360 0.710			20/06/2008 23	3/08/2000		HELLENIC CABLES SA (CR)	0.728		0.728 24	4/02/2016				-				2014				- 21,509.75	0.567 0.749 2733
65,368,563 1.30		0.21	26/05/2015 07	//08/2015		HELLENIC EXCHANGES-A.S.E. (CR)	4.35	3.82 #	4.19 24	4/02/2016	4.29	4.23	4.36 4.35	4.3	0		27.53	2014	74,965	245	322,524.79	284,353.25	3.40 5.33 8777
305,635,185 2.18			31/12/2014 01	/10/2003 4	795	HELLENIC PETROLEUM (CR)	3.56	4.71 #	3.40 24	4/02/2016	3.40	3.40	3.57 3.56	3.5	0			2014	328,988	714	1,150,444.63	3 1,088,061.26	2.74 4.15 537
305,732,436 0.410			08/07/2009 28	3/09/2011		HYGEIA SA (CR)	0.102	0.99 #	0.101 24	4/02/2016	0.107	0.101 0.	107 0.102	0.10	5			2014	890	4	93.19	31,184.71	0.078 0.119 4533
65,441,118 0.440			24/11/2014 11	/08/2015		IASO SA (CR)	0.390	-9.30 Œ	0.430 24	4/02/2016	0.390	0.390 0.	390 0.390	0.39	0			2014	88	1	34.32	25,522.04	0.360 0.563 4533
8,298,467 0.400			30/08/1993 08	3/05/2013		IDEAL GROUP SA (CR)	0.730	8.96 #	0.670 24	4/02/2016	0.680	0.680 0.	737 0.730	0.68	1			2014	12,196	7	8,299.73	6,057.88	0.568 0.822 9574
28,580,100 0.400	0.025		18/08/2014 10	/10/2013		IKTINOS HELLAS SA (CR)	0.939	-1.78 Œ	0.956 24	4/02/2016	0.930	0.900 0.	940 0.939	0.93	3		8.97	2014	3,484	28	3,248.87	7 26,836.71	0.891 1.15 2353
9,090,000 0.900			15/05/2009 13	3/10/2014		ILYDA S.A. (CR)	0.555		0.555 24	4/02/2016								2014				5,044.95	0.520 0.590 9537
20,578,374 0.620		0.4	04/06/2015 18	8/05/2015		INFORM P. LYKOS SA (CR)	0.512		0.512 24	4/02/2016				-			0.42	2014				- 10,536.13	0.420 0.594 2791
11,233,200 0.730			12/07/2010 30)/07/1999		INTERTECH SA (CR)	0.207	-9.61 Œ	0.229 24	4/02/2016	0.207	0.207 0.	207 0.207	0.20	7			2014	200	1	41.40	2,325.27	0.168 0.229 9572
34,986,430 0.440			25/07/2008 23	3/02/2010		INTERWOOD-XYLEMPORIA (CR)	0.063	¬	0.063 24	4/02/2016								2014				2,643.07	0.063 0.093 2353
2,566,836 0.440			13/08/2010 09	9/01/2007		INTERWOOD-XYLEMPORIA (PR)	0.171	¬	0.171 24	4/02/2016								2014				- 2,643.07	0.171 0.189 2353
23,154,250 1.36			12/08/2008 02	2/08/2010		INTRACOM CONSTR. (CR)	0.290	¬	0.290 24	4/02/2016							2.34	2014				6,714.73	0.222 0.330 2357
133,025,996 1.41			03/07/2007 07	//01/2002		INTRACOM HOLDINGS (CR)	0.268	1.13 #	0.265 24	4/02/2016	0.269	0.263 0.	269 0.268	0.26	5			2014	35,523	17	9,399.27	7 35,650.97	0.245 0.345 9578
158,961,721 0.300			30/05/2013 14	1/11/2007		INTRALOT (CR)	1.16	2.66 #	1.13 24	4/02/2016	1.15	1.12	1.17 1.16	1.1	6			2014	153,699	71	178,414.81	184,395.60	1.01 1.21 5752
						. ,		-											•				

Hellenic Exchanges – Athens Stock Exchange S.A.

Thursday, 25 February, 2016

Number of Outstanding Securities Nominal Value		dends [1] 2014 2	Date of Last Coupon 2015 Dividend [2] Right	Note	Shares	Closing price	% change	Previous closing price/date	Open price		rice Last <i>A</i> nax price p	wg	ast Bid [7]	Last Ask [7]	P/E after Y	ear Volume	Trades	Transactions Value[8]	Company Mkt Value (thou. €)	Year Year S low high	Secto 4]
Main Market																					
77,654,850 0.580			01/07/2011 21/02/200	3	J & P - AVAX SA (CR)	0.208	-5.45 Œ	0.220 24/02/2016	0.224	0.208 0	.224 0.208	0.214			0.97 20	14 18,93	0 25	4,052.83	16,152.21	0.208 0.358	8 23
136,059,759 1.19	0.18	0.18	23/12/2014 05/03/201	4	JUMBO SA (CR)	10.10	0.20 #	10.08 24/02/2016	10.33	10.05 1	0.50 10.10	10.29			18.41 20	15 648,50	5 1,155	6,673,890.51	1,374,203.57	8.75 10.50	0 37
9,742,920 0.400	0.01	0.01	10/08/2015 14/07/200	0	KARAMOLEGOS SA (CR)	0.819	¬	0.819 24/02/2016							7.87 20	14			7,979.45	0.601 1.14	4 35
14,679,792 1.68			24/06/2014 04/09/200	0	KARATZIS SA (CR)	3.74		3.74 24/02/2016							9.05 20	14			54,902.42	3.50 3.95	5 27
13,202,756 0.350			01/07/2004 05/08/201	4	KEKROPS SA (CR)	0.214	0.47 #	0.213 24/02/2016	0.230	0.211	.230 0.215	0.213			20	14 3,92	5 18	835.6	2,825.39	0.195 0.330	0 86
7,595,160 0.600			08/08/2008 18/08/201	0	KIRIAKOULIS SHIPPING SA (CR)	0.286		0.286 24/02/2016							20	14			2,172.22	0.220 0.586	6 57
23,648,700 0.350			13/07/2011 31/03/201	5	KLEEMAN HELLAS SA (CR)	1.25	0.81 #	1.24 24/02/2016	1.25	1.25	1.25 1.25	1.25			5.03 20	14 1,00	0 3	1,250.00	29,560.88	1.21 1.54	4 27
40,219,218 0.300			25/05/2009 09/07/201	3	KLOUKINAS - LAPPAS SA (CR)	0.280	8.95 #	0.257 24/02/2016	0.257	0.257	.280 0.280	0.258			20	14 11	4 5	29.46	11,261.38	0.241 0.299	9 23
21,224,340 0.420			02/07/2008 25/04/200	6	KORDELLOS BROS SA (CR)	0.265		0.265 24/02/2016							20	14			5,624.45	0.265 0.265	5 17
13,586,500 0.390			25/06/2010 28/05/200	8	KORRES (CR)	3.55	-2.74 Œ	3.65 24/02/2016	3.62	3.55	3.62 3.55	3.61			20	14 5,49	9 7	19,871.38	48,232.08	2.92 3.90	0 37
29,480,000 0.420			19/07/2010 01/08/200	7	KRETA FARM SA (CR)	0.369	-3.15 (E	0.381 24/02/2016	0.368	0.368 0	.369 0.369	0.369			10.14 20	14 5	5 2	20.29	10,878.12	0.330 0.416	6 35
33,065,136 0.380		0.06	04/08/2015 16/09/201	3	KRI-KRI S.A. (CR)	1.52	-3.18 Œ	1.57 24/02/2016	1.52	1.52	1.52 1.52	1.52			14.07 20	14 20	0 2	304.00	50,259.01	1.52 1.90	0 35
15,804,800 0.360			15/06/2010 12/03/200	4	KTIMA KOSTAS LAZARIDIS SA (CR)	0.210	¬	0.210 24/02/2016							20	14			3,319.01	0.203 0.310	0 35
23,719,554 0.990	(0.2406	14/08/2015 15/09/201	4	KYRIAKIDIS MARBLES SA (CR)	2.35		2.35 24/02/2016							8.93 20	14			55,740.95	2.11 2.44	4 23
79,721,775 0.300			30/05/2007 23/06/201	4	LAMDA DEVELOPMENT SA (CR)	3.53	2.91 #	3.43 24/02/2016	3.43	3.39	3.53 3.53	3.48			20	14 17,70	0 97	61,543.88	281,417.87	3.12 4.24	4 86
21,364,000 1.12			05/07/2010 10/08/200	5	LAMPSA HOTEL SA (CR)	15.54	-2.88 (E	16.00 24/02/2016	15.51	15.51 1	6.00 15.54	15.55			94.34 20	14 20	0 6	3,109.60	331,996.56	15.51 17.00	0 57
5,939,268 0.620			10/07/2003 03/01/200	2	LANAKAM SA (CR)	0.638		0.638 24/02/2016							20	14			3,789.25	0.638 0.638	8 37
7,734,375 1.00			09/07/2007 07/01/201	1	LIVANIS SA (CR)	0.125	9.65 #	0.114 24/02/2016	0.114	0.114 0	.125 0.125	0.124			20	14 35	0 3	43.34	966.80	0.072 0.148	8 55
4,740,000 0.860			14/03/200	3	LOGISMOS S.A. (CR)	0.432		0.432 24/02/2016							20	14			2,047.68	0.432 0.489	9 95
17,125,062 0.940			01/06/2010 02/02/201	5	LOULIS MILLS SA (CR)	1.54	-3.14 Œ	1.59 24/02/2016	1.44	1.44	1.54 1.54	1.46			7.53 20	14 63	1 5	923.74	26,372.60	1.35 1.67	7 35
939,385,586 0.300			26/04/2007 29/08/201	4	MARFIN INVESTMENT GROUP (CR)	0.069	13.12 #	0.061 24/02/2016	0.062	0.062 0	.072 0.069	0.068			20	14 2,305,98	0 389	156,693.68	64,817.61	0.048 0.085	5 87
9,819,370 0.690			14/08/2007 09/01/200	4	MATHIOS REFRACTORY SA (CR)	0.324	¬	0.324 24/02/2016							20	14			3,181.48	0.324 0.324	4 23
468,700	0.65	1	25/06/2015 21/05/200	4	MERMEREN KOMB. A.D. PR. (GDR)	5.10	-0.78 (E	5.14 24/02/2016	5.10	5.10	5.10 5.10	5.10			0.35 20	14	5 1	25.50	2,390.37	4.87 8.49	9 17
51,950,600 0.320	0.3	0.5	08/05/2015 21/10/200	5	METKA (CR)	6.40	1.11 #	6.33 24/02/2016	6.40	6.24	6.42 6.40	6.37			4.50 20	14 51,90	4 176	330,702.60	332,483.84	6.24 7.30	0 27
10,500,000 0.950			24/06/2008 19/12/201	3	MEVACO SA (CR)	1.00	6.38 #	0.940 24/02/2016	0.940	0.861	1.00 1.00	0.941			20	14 1,02	1 4	960.86	10,500.00	0.705 1.02	2 27
6,700,000 0.800	0.16	0.03	26/06/2015 29/05/201	4	MILLS KEPENOS (CR)	1.76		1.76 24/02/2016							7.65 20	14			11,792.00	1.54 1.89	9 35
6,200,000 0.500			22/06/2010 01/11/199	5	MINERVA KNITWEAR SA (CB)	0.062	-1.59 (E	0.063 24/02/2016	0.062	0.062 0	.062 0.062	0.062			20	14 10	0 1	6.20	384.40	0.062 0.092	2 37
12,417,000 0.480			28/07/2008 06/09/201	1	MLS MULTIMEDIA SA (CR)	3.05	-3.78 Œ	3.17 24/02/2016	3.09	2.96	3.11 3.05	3.04			22.45 20	14 25,95	9 130	78,993.84	37,871.85	2.75 3.77	7 95
11,700,000 0.590			02/06/2009 24/07/201	2	MOTODYNAMICS S.A. (CR)	0.515		0.515 24/02/2016							20	14			6,025.50	0.457 0.549	9 53
110,782,980 0.750	0.2		0.15 07/12/2015 04/11/201	3	MOTOR OIL (CR)	9.20	¬	9.20 24/02/2016	9.20	9.02	9.36 9.20	9.29			20	14 76,75	2 204	712,843.01	1,019,203.42	8.13 10.40	0 5
116,915,862 0.970			11/05/2009 19/10/201	5	MYTILINEOS HOLDINGS (CR)	2.95	2.43 #	2.88 24/02/2016	2.90	2.88	2.96 2.95	2.93			20	14 184,99	9 470	541,167.91	344,901.79	2.70 3.70	0 17
8,321,682 0.670			17/08/2007 23/11/199	9	N. LEVEDERIS SA (CB)	0.153		0.153 24/02/2016	0.153	0.153	.153 0.153	0.153			20	14 4,30	0 2	657.90	3,952.27	0.144 0.195	5 17
2,160,524 0.670	0.0436	0.0436	29/07/2015 23/11/199	9	N. LEVEDERIS SA (PB)	1.24		1.24 24/02/2016							20	14			3,952.27	1.24 1.25	5 17
11,510,102 0.890			24/06/2005 06/10/199	9	NAFPAKTOS TEXTILE IND. SA (CB)	0.188		0.188 24/02/2016							20	14			2,163.90	0.153 0.313	3 37
6,340,000 0.600			30/11/2009 04/12/201	5	NAKAS MUSIC	0.743	-9.94 Œ	0.825 24/02/2016	0.743	0.743	.743 0.743	0.743			7.73 20	15 55,46	0 3	41,206.78	3 4,710.62	0.700 0.825	5 53
9,147,151,527 0.300			16/05/2008 30/11/201	5	NATIONAL BANK (CR)	0.165	7.14 #	0.154 24/02/2016	0.157	0.155 0	.165 0.165	0.160			20	14 29,658,29	3 1,865	4,747,159.88	1,509,280.00	0.099 0.340	0 83
23,935,280 0.300			29/06/2009 13/06/200	0	NAYTEMPORIKI PUBLISHING SA(CR	0.069	7	0.069 24/02/2016	0.069	0.069	.069 0.069	0.069			20	14 106,90	0 1	7,376.10	1,651.53	0.053 0.084	4 55
27,848,000 0.300	0.004 (0.0032	18/08/2015 02/09/200	3	NEWSPHONE HELLAS SA (CR)	0.216		0.216 24/02/2016							24.56 20	14			6,015.17	0.135 0.250	0 27

Hellenic Exchanges – Athens Stock Exchange S.A.

Thursday, 25 February, 2016

Number of Outstanding Securities Nominal Value	Dividends [1] 2013 2014 2	Date of Last Coupon 2015 Dividend [2] Right	Note	Shares	Closing price	% change	Previous closing price/date	Open price		e Last Av x price pric	9	ast Bid [7]	Last Ask [7]	P/E after	Year	Volume	rades 1		Company Mkt Value (thou. €)	Year Yea low high	
Main Market																					
22,996,875 1.25		24/06/2011 02/02/20	6	NEXANS HELLAS SA (CR)	0.982	7	0.982 24/02/2016						***		2014				22,582.93	0.781	1.09 27
259,030,486 0.300		08/07/2008 10/11/20)8	NIREFS SA (CR)	0.093	5.68 #	0.088 24/02/2016	0.081	0.081 0.0	94 0.093	0.091				2014	14,070	42	1,287.40	24,089.84	0.072 0.).115 35
319,000,000 0.300	0.25 0.7017	0.17 11/09/2015 25/04/20)1	OPAP (CR)	5.94	1.54 #	5.85 24/02/2016	5.85	5.84 6	.01 5.94	5.89			9.80	2014	701,631	1,070	4,131,098.73	1,894,860.00	5.16	7.65 57
490,150,389 2.83	0.08	25/06/2015 18/06/19	8	OTE (CR)	7.49	8.55 #	6.90 24/02/2016	6.90	6.75 7	.49 7.49	7.11			33.34	2014	1,553,350	1,883	11,047,122.37	3,671,226.41	6.55	9.19 65
25,000,000 2.00	0.12 0.099	25/06/2015 08/08/200	3	P.P.A. S.A. (CR)	10.71	-0.28 Œ	10.74 24/02/2016	10.66	10.52 10	76 10.71	10.65			39.59	2014	3,702	52	39,413.86	267,750.00	9.80 14	14.78 27
4,971,466 1.46		04/07/2007 08/10/200	3	PAIRIS SA (CR)	0.179	¬	0.179 24/02/2016								2014				889.89	0.179 0.	.179 27
3,953,090 0.900	0.067	27/05/2015 05/12/20	2	PAPERPACK (CR)	0.880	-1.01 Œ	0.889 24/02/2016	0.801	0.801 0.8	80 0.880	0.818			2.70	2014	3,684	10	3,014.21	3,478.72	0.651	1.00 27
50,797,369 0.310		17/08/2000 12/10/20	0	PAPOUTSANIS (CR)	0.198	10.00 #	0.180 24/02/2016	0.198	0.198 0.1	98 0.198	0.198				2014	25	1	4.95	10,057.88	0.174 0.).217 37
7,070,400 0.930		18/05/2010 25/05/20	5	PETROPOULOS PETROS (CR)	3.60	¬	3.60 24/02/2016	3.57	3.57 3	.60 3.60	3.59			22.17	2014	183	6	656.20	25,453.44	3.43	3.66 27
8,733,183,280 0.300		16/05/2008 27/11/20	5	PIRAEUS BANK (CR)	0.123	0.82 #	0.122 24/02/2016	0.122	0.119 0.1	28 0.123	0.123				2014	25,680,152	1,499	3,162,640.80	1,074,181.54	0.067 0.	.293 83
22,080,000 0.330	0.2	21/05/2014 27/04/20	5	PLAISIO COMPUTERS SA (CR)	4.00	-0.50 Œ	4.02 24/02/2016	4.10	3.96 4	.10 4.00	4.00			5.51	2014	16,750	25	66,934.18	88,320.00	3.96	4.56 95
232,000,000 4.60	0.05	20/07/2015 12/12/20	1	PPC (CR)	2.70	0.37 #	2.69 24/02/2016	2.77	2.67 2	.80 2.70	2.73			18.30	2014	319,160	965	870,941.39	626,400.00	2.34	4.08 75
11,812,193 0.470	0.02	26/03/2015 15/11/20)6	PROFILE SA (CR)	0.448	0.45 #	0.446 24/02/2016	0.445	0.445 0.4	48 0.448	0.445			11.86	2014	18,516	3	8,239.67	5,291.86	0.399 0.	.546 9
27,345,120 0.470		18/07/2005 26/02/20	4	QUALITY & RELIABILITY SA (CR)	0.290	-3.33 Œ	0.300 24/02/2016	0.300	0.290 0.3	00 0.290	0.291			10.89	2014	104	2	30.26	7,930.08	0.251 0.	.303 9
11,962,443 0.300		05/09/2008 21/01/20	6	QUEST HOLDINGS (CR)	3.68	¬	3.68 24/02/2016	3.37	3.37 3	.68 3.68	3.58			19.42	2014	30	2	107.30	44,021.79	3.30	4.05 9
57,434,884 1.31		05/06/2008 12/06/200	19	REDS S.A. (CR)	0.300	¬	0.300 24/02/2016								2014				17,230.47	0.300 0.	.340 8
22,280,000 0.300		11/04/2011 23/02/20)7	REVOIL (CR)	0.230	-4.17 Œ	0.240 24/02/2016	0.230	0.230 0.2	30 0.230	0.230				2014	200	1	46.00	5,124.40	0.169 0.	.250 5
7,500,000 0.800	0.0863 0.1	19/06/2015 10/02/20	4	S.KANAKIS SA (CR)	1.96	1.03 #	1.94 24/02/2016	1.94	1.90 1	96 1.96	1.91			8.84	2014	905	11	1,731.90	14,700.00	1.75	2.00 3
52,067,296 0.300		23/12/2003 24/01/200)7	SELECTED TEXT. IND. ASSOC (CR)	0.135	-2.17 Œ	0.138 24/02/2016	0.125	0.125 0.1	35 0.135	0.135				2015	9,544	7	1,283.83	7,029.08	0.084 0.	.188 3
204,235,184 0.300		01/07/2008 30/07/20	2	SELONDA AQUACULTURE SA (CR)	0.093	9.41 #	0.085 24/02/2016	0.084	0.084 0.0	93 0.093	0.084			1.03	2014	294	3	24.72	18,993.87	0.074 0.	.108 3
6,456,530 1.61		29/06/2001 02/08/20	0	SPACE HELLAS SA (CR)	0.949	-3.16 Œ	0.980 24/02/2016	0.900	0.882 0.9	49 0.949	0.893			7.23	2015	15,000	26	13,393.27	6,127.25	0.882	1.28 9
28,438,268 0.300		21/08/2006 24/11/19	9	SPIROY AGRICULTURE SA (CR)	0.700	¬	0.700 24/02/2016								2014				19,906.79	0.700 0.	.700 1
40,693,350 5.00		03/07/2006 26/05/20	5	TECHNICAL OLYMPIC SA (CR)	0.666	-2.35 Œ	0.682 24/02/2016	0.650	0.630 0.6	70 0.670	0.662				2014	1,498	26	992.38	27,101.77	0.565 0.	.831 37
109,314,400 0.300		28/05/2012 05/08/20	5	TERNA ENERGY (CR)	2.11	1.44 #	2.08 24/02/2016	2.08	2.06 2	.12 2.11	2.09				2014	29,815	128	62,336.55	230,653.38	1.92	2.47 75
36,300,000 1.12	0.285 0.24	03/08/2015 12/12/20)7	THESSALONIKA WATER & SEWERAGI	2.76	-1.43 Œ	2.80 24/02/2016	2.80	2.76 2	.80 2.76	2.80			7.57	2014	5,400	4	15,104.00	100,188.00	2.65	3.05 75
45,094,620 0.660	0.05 0.0225	20/04/2015 01/11/19	9	THRACE PLASTICS SA (CR)	1.37	¬	1.37 24/02/2016	1.36	1.35 1	.37 1.37	1.36				2014	1,818	20	2,469.56	61,779.63	1.25	1.41 13
77,063,568 4.00	0.1551	24/06/2015 25/06/200)4	TITAN CEMENT (CR)	15.64	1.89 #	15.35 24/02/2016	15.35	15.27 15	67 15.64	15.46			14.43	2014	23,715	329	366,509.58	1,263,555.20	14.86 18	8.16 2
7,568,960 4.00	0.1551	24/06/2015 25/06/200)4	TITAN CEMENT CO. (PR)	7.70	¬	7.70 24/02/2016	7.70	7.70 7	.70 7.70	7.70			7.10	2014	260	3	2,002.00	1,263,555.20	7.36	8.88 2
10,080,000 3.00	0.6 1.95	04/05/2015 27/08/200)1	TPA SA (CR)	19.76	1.38 #	19.49 24/02/2016	18.58	18.58 19	78 19.78	19.52			9.35	2014	58	7	1,132.28	199,180.80	18.10 24	24.10 2
15,627,315 0.300		16/11/1992 03/12/20	2	UNIBIOS (CR)	0.064	¬	0.064 24/02/2016								2014				1,000.15	0.054 0.	.091 2
18,810,000 0.400		08/07/2010 14/11/20)7	VARVERIS - MODA BAGNO SA (CR)	0.150	7	0.150 24/02/2016								2014				2,821.50	0.115 0.	.165 2
233,164,646		23/07/20	5	VIOHALCO SA/NV (CB)	0.995	-0.30 Œ	0.998 24/02/2016	1.00	0.970 1	.02 0.995	0.997					186,431	402	185,831.01	231,998.82	0.928	1.67 2
4,968,600 2.88		01/07/1998 14/12/19	98	VIS SA (CR)	0.900	¬	0.900 24/02/2016								2014				4,471.74	0.611	1.00 2
6,325,000 0.600		02/05/2014 17/02/20	4	VOGIATZOGLOU SYSTEMS SA (CR)	1.12	7	1.12 24/02/2016							32.65	2014				7,084.00	0.978	1.12 2
Exchange Trac	ded Funds (ETFs)																			
6,030,903		24/01/20)8	ALPHA ETF FTSE Athex Large Cap	1.30	2.77 #	1.27 24/02/2016	1.30	1.30 1	30 1.30	1.30					1	1	1.30		1.13	1.81 120
294,878		29/06/20)9	NBGAM ETF	5.66	2 35 #	5.53 24/02/2016	5.66	5.66 5	.66 5.66	5.66					2	1	11.32		5.02	7.23 120

Hellenic Exchanges – Athens Stock Exchange S.A. Strategic Communication & Market Analysis Division - Market Analysis Department Daily Official List

Year: 137 Trading Day No: 38

Section 2: Analytic Figures of Shares Transactions

Thursday, 25 February, 2016

Number of Outstanding Securities Nominal Value		dends [1] 2014 20	Date of Last (15 Dividend [2]	Note	Shares	Closing price	% change	Previous closing price/date	Open price	Price Price min max			st Bid [7]	Last Ask [7]	P/E after	Year	Volume	Frades		Company Mkt Value (thou. €)	Year Year low high	
Exchange Trad	ed Fu	nds (E	TFs)																			
388,550			(03/11/2010	NBGAM ETF GREECE & TURKEY 30	5.33	3.10 #	5.17 24/02/2016	5.33	5.33 5.33	5.33	5.33					2	1	10.66		4.90 5.	.34 1200
Low Dispersion	1																					
14,000,000 4.15			23/04/2010 2	29/06/1999 4815	ALPHA REAL ESTATE SA(CR)	4.35	¬	4.35 24/02/2016							23.41	2014				60,900.00	4.20 6.	.00 863
63,900,000 3.00			23/06/2003 0	04/11/2008 4816	ASTIR PALACE SA (CR)	3.02	-0.33 Œ	3.03 24/02/2016	3.19	2.94 3.19	3.00	3.02				2014	6,002	19	18,127.00	192,978.00	2.90 3.	.51 575
134,652,904 0.800			09/08/2004 0	08/03/2006 4814	ATHENA SA (CR)	0.041		0.041 24/02/2016								2014				5,520.77	0.018 0.0	43 235
191,660,320 0.300			20/07/2009 2	29/12/2010 4817	ATTICA HOLDINGS (CR)	0.595	2.59 #	0.580 24/02/2016	0.610	0.585 0.610	0.585	0.595				2014	3,750	8	2,229.50	114,037.89	0.490 0.7	00 575
71,082,707 1.70			01/07/2010 2	21/11/2012 4820	HERACLES GEN.CEMENT CO. (CR)	1.23	7	1.23 24/02/2016	1.23	1.23 1.23	1.23	1.23				2014	5,330	11	6,555.90	87,431.73	1.23 1.	.23 235
13,404,440 8.63			02/04/2001 0	06/03/1992 4822	IONIAN HOTELS SA (CR)	7.32		7.32 24/02/2016							-(6)-	2014				98,120.50	5.64 8.	.13 575
2,760,000 11.83	8.5	9.3	23/06/2015 1	16/07/1990 4823	KARELIA TOBACCO CO. SA (CB)	249.90	4.98 #	238.05 24/02/2016	249.90	249.90 249.90	249.90 2	249.90			11.14	2014	1	1	249.90	689,724.00	228.00 265.	.00 378
106,980,050 2.25			25/07/2008 2	24/02/2014 5046	MINOAN LINES SA (CR)	2.05	7	2.05 24/02/2016								2014				219,309.10	2.00 2.	.06 575
255,494,534 3.00			02/03/2012 2	23/12/2015 5104	NBG PANGAEA (CR)	4.98	13.18 #	4.40 24/02/2016	4.98	4.98 4.98	4.98	4.98			16.81	2014	1	1	4.98	1,272,362.78	3.45 6.	.03 867
17,240,776 0.370			14/07/2005 3	30/09/2003 4827	PERSEUS SA (CR)	0.430	7	0.430 24/02/2016							2.07	2014				7,413.53	0.277 0.4	30 357
54,888,240 1.13	0.09		25/04/2014 2	22/03/2006 5100	TRASTOR REAL EST. INV. CO.(CR)	0.738	1.65 #	0.726 24/02/2016	0.726	0.726 0.770	0.770	0.738				2015	1,514	7	1,116.74	40,507.52	0.611 1.	.25 867
Surveillance																						
33,301,715 0.320			27/06/2003 0	08/07/2009 4978	AEGEK (CR)	0.031	7	0.031 24/02/2016	0.031	0.031 0.031	0.031	0.031				2014	254	1	7.87	1,032.35	0.029 0.0	72 23
13,000,000 1.00			01/08/2007 0	07/04/2000 5093	AKRITAS SA (CR)	0.064	-20.00 Œ	0.080 24/02/2016	0.064	0.064 0.064	0.064	0.064				2014	20	1	1.28	832.00	0.064 0.5	30 23
14,870,100 0.300			15/05/2008 2	26/09/2011 4844	ALPHA GRISSIN S.A. (CR)	0.023	¬	0.023 24/02/2016								2014				342.01	0.023 0.0	23 95
2,969,713 0.300			02/07/2008 2	28/02/2011 4958	ANEK LINES SA (PR, issue '96)	0.192		0.192 24/02/2016								2014				12,137.66	0.192 0.2	40 57
312,163 0.300			02/07/2008 2	28/02/2011 4959	ANEK LINES SA (PR, issue '90)	0.832		0.832 24/02/2016								2014				12,137.66	0.832 1.	.04 57
185,373,016 0.300			02/07/2008 2	28/02/2011 4957	ANEK LINES SA (CR)	0.061	1.67 #	0.060 24/02/2016	0.065	0.060 0.065	0.060	0.061				2014	6,500	5	397.00	12,137.66	0.050 0.0	79 57
20,255,805 0.300			22/08/2006 0	02/08/2010 4881	AXON HOLDING SA (CR)	0.013		0.013 24/02/2016								2014				263.33	0.013 0.0	70 45
17,579,754 4.16					BIOTER SA (CR)	0.038	-17.39 Œ	0.046 24/02/2016	0.038	0.038 0.038	0.038	0.038				2014	116	2	4.41	668.03	0.038 0.1	
14,173,104 0.300			11/08/2010 2	28/11/2013 5055	DIONIC (CR)	0.035	7	0.035 24/02/2016	0.035	0.035 0.035	0.035	0.035				2014	162,000	1	5,670.00	496.06	0.024 0.0	54 27
15,878,748 0.480					DOMIKI KRITIS SA (CR)	0.318		0.318 24/02/2016								2014				5,049.44	0.318 0.3	
3,961,300 1.28					DUROS SA (CR)	0.300		0.300 24/02/2016	0.300	0.300 0.300	0.300	0.300				2014	4,999	1	1,499.70	1,188.39	0.300 0.3	00 37
7,085,888 1.59			02/07/1996 0	06/09/2010 4690	ELVIEMEK (CR)	3.97	7	3.97 24/02/2016								2014				28,130.98	3.97 3.	.97 86
6,000,000 0.600					EUROBROKERS S.A. (CR)	0.009	7	0.009 24/02/2016								2014				54.00	0.009 0.0	
21,820,410 0.800					EUROMEDICA SA (CR)	0.012	7	0.012 24/02/2016								2014				261.84	0.012 0.0	
110,097,185 0.300				04/12/2013 5033		0.417		0.417 24/02/2016												45,910.53	0.354 0.7	
77,376,446 0.340					G.E. DIMITRIOU (CR)	0.007	7									2014				541.64	0.006 0.0	
1,270,000 0.300					GIRAKIAN PROFIL SA (CB)	0.104		0.104 24/02/2016								2014				132.08	0.104 0.1	
36,748,909 0.730					HEL. SUGAR INDUSTRY SA (CB)	0.093		0.093 24/02/2016								2015				3,417.65	0.064 0.1	
1,540,000 0.600					J.BOUTARIS & SON HOLD. (PB)	0.031		0.031 24/02/2016								2014				1,785.14	0.006 0.0	
25,179,640 0.600					J.BOUTARIS & SON HOLD. SA (CB)	0.069		0.069 24/02/2016								2014				1,785.14	0.025 0.0	
7,125,216 0.650					KRE.KA SA (CR)	0.122		0.122 24/02/2016						***		2014				869.28	0.090 0.1	
51,081,030 1.00					LAVIPHARM SA (CR)	0.122		0.136 24/02/2016	0.136	0.136 0.136	0.136	0.136				2014	210	1	28.56	6.947.02	0.092 0.1	
31,001,030 1.00			ZUIUUIZUUI (JJIO 712001 4912	LAVII HANNI SA (CN)	0.130	7	0.130 24/02/2010	0.130	0.130 0.130	0.130	0.130				2014	210	'	20.30	0,741.02	0.072 0.1	JJ 40

Hellenic Exchanges – Athens Stock Exchange S.A. Strategic Communication & Market Analysis Division - Market Analysis Department

Year: 137 Trading Day No: 38 Thursday, 25 February, 2016

Number of Outstanding Securities Nominal Value		dends [1] 2014 20	Date of Last 15 Dividend [2]	t Coupon Right No	te Shares	Closing price	% change	Previous closing price/date	Open price	Price P min i	Price Last A max price pr	vy	ast Bid [7]	Last Ask [7]	P/E after	Year	Volume	rades	Transactions Value[8]	Company Mkt Value (thou. €)	Year Year S low high	Sector[4]
Surveillance																						
4,419,616 1.58			21/07/2011	04/03/2015 49	83 MEDICON S.A (CR)	0.465	¬	0.465 24/02/2016							2.66	2014				2,055.12	0.465 0.465	4535
20,231,328 0.600			15/07/2008	25/06/2004 48	79 NIKAS SA (CR)	0.100	¬	0.100 24/02/2016								2014				2,023.13	0.070 0.100	3577
14,967,940 0.500			21/05/2008	04/01/2008 49	56 PASAL DEVELOPMENT S.A. (CR)	0.110		0.110 24/02/2016								2014				1,646.47	0.058 0.112	8633
40,946,303 0.360			18/07/2005	27/11/2007 50	89 PC SYSTEMS SA (CR)	0.011		0.011 24/02/2016								2014				450.41	0.007 0.014	9533
18,750,000 0.300			02/07/2001	31/12/2012 49	95 PEGASUS PUBLISHING S.A. (CR)	0.093		0.093 24/02/2016								2014				1,743.75	0.052 0.120	5557
24,319,250 0.300			09/07/2002	04/07/2007 50	54 PROODEFTIKH SA (CR)	0.075		0.075 24/02/2016	0.060	0.060	0.080 0.075	0.075			2.63	2014	20,646	5	1,548.70	1,823.94	0.052 0.092	2357
65,326,268 0.530			04/07/2007	19/07/2006 47	50 SATO SA (CR)	0.103		0.103 24/02/2016								2014				6,728.61	0.103 0.103	3726
7,914,480 0.300			23/06/2008	29/06/2011 48	188 SFAKIANAKIS SA (CR)	0.450	19.05 #	0.378 24/02/2016	0.450	0.450	0.450 0.450	0.450				2014	1,030	2	463.50	3,561.52	0.378 5.64	5379
10,186,667 1.35			24/06/2008	02/02/2016 48	87 SIDMA SA (CR)	0.262	19.63 #	0.219 24/02/2016	0.262	0.262	0.262 0.262	0.260				2014	1	1	0.26	2,668.91	0.096 0.262	1757
151,189,500 0.300			16/07/2009	11/02/2016 51	08 TELETIPOS SA (CR)	0.054	¬	0.054 24/02/2016	0.054	0.054	0.054 0.054	0.054				2014	2,968	1	160.27	8,164.23	0.054 0.070	5553
16,383,428 0.300			25/06/2002	21/06/2013 49	97 VARVARESSOS SA (CB)	0.007		0.007 24/02/2016							0.17	2014				114.68	0.006 0.007	3763
13,191,620 0.620			04/08/2010	09/09/2002 49	777 YALCO - CONSTANTINOU SA (CB)	0.112	¬	0.112 24/02/2016								2014				1,477.46	0.112 0.143	3722
Under Deletion																						
1,130,180 0.440			20/06/2003	02/07/2014 50	92 COMPUCON SA (CR)	0.019	¬	0.019 24/02/2016								2014				21.47	0.018 0.019	9537
9,567,289 0.300			01/07/2004	19/11/2007 50	62 MARAC ELECTRONICS (CR)	0.298		0.298 24/02/2016								2014				2,851.05	0.298 0.298	9578
766,000 1.00			01/07/2004	11/12/2012 49	37 TRIA ALFA SA (CR)	1.80		1.80 24/02/2016								2014				1,712.00	1.80 1.80	3763
245,000 1.00			19/07/2010	11/12/2012 49	38 TRIA ALFA SA (PR)	1.36		1.36 24/02/2016								2014				1,712.00	1.36 1.36	3763
4,737,503 0.320			22/06/2005	22/09/2015 50	91 VARANGIS AVEPE S.A. (CR)	0.300	¬	0.300 24/02/2016								2014				1,421.25	0.300 0.300	3726
Suspension Sta	atus																					
5,000,000 0.400			03/06/2009	01/09/2014 50	87 ALCO HELLAS SA (CR)	0.180		0.180 31/03/2015												900.00	0.180 0.180	1753
5,025,000 0.300			05/07/2005	14/03/2002 50	23 ALSINCO S.A (CR)	0.043		0.043 29/11/2013												216.08	0.043 0.043	3763
215,246,452 0.300			25/06/2001	24/09/2001 44	46 ALTEC SA (CR)	0.012		0.012 30/11/2015												2,582.96	0.012 0.012	9533
1,750,955,549 0.600			19/05/2008	08/12/2011 49	11 ATE (CR)	0.155		0.155 27/07/2012												271,398.11	0.155 0.155	8355
21,382,067 0.300			02/10/2006	15/02/2006 46	28 ATERMON (CR)	0.120		0.120 31/03/2010												2,565.85	0.120 0.120	5555
81,644,555 0.300			01/07/2008	02/09/2002 50	98 ATTI - KAT SA (CR)	0.012		0.012 29/05/2015												979.73	0.012 0.012	2357
105,423,498 0.510			01/07/2004	28/12/2005 49	20 AVENIR S.A. (CR)	0.046	¬	0.046 30/08/2012												4,849.48	0.046 0.046	5752
33,930,000 0.300			03/07/2006	30/05/2001 48	65 BABIS VOVOS SA (CR)	0.304	¬	0.304 30/03/2012												10,314.72	0.304 0.304	8633
20,121,710 1.21			27/07/1992	12/03/2003 50	02 BALKAN R.E. (CR)	0.190	¬	0.190 29/08/2013												3,823.12	0.190 0.190	8633
21,920,570 0.300			03/07/2007	13/12/1999 47	02 CARDASSILARIS SA (CR)	0.140	¬	0.140 30/11/2010												3,068.88	0.140 0.140	3577
54,547,634 0.500			25/04/2005	21/01/2009 48	60 CH.TEGOPOULOS PUBL. SA (CR)	0.038	¬	0.038 29/03/2012												2,072.81	0.038 0.038	5557
30,159,583 0.470			26/06/2008	29/12/2010 50	47 DIAS A/C (CR)	0.050		0.050 26/03/2014												1,507.98	0.050 0.050	3573
7,847,611 1.20			01/08/2007	28/09/2011 49	39 EDRASIS - C. PSALLIDAS SA (CR)	0.150		0.150 29/11/2012												1,177.14	0.150 0.150	2357
5,750,000 0.300			12/12/2008	12/12/2011 49	29 ELECTRONIKI ATHINON SA (CR)	0.480		0.480 28/09/2012												2,760.00	0.480 0.480	5375
24,605,397 0.400			29/06/1995	27/05/2002 46	51 EMPORIKOS DESMOS SA (CR)	0.080		0.080 31/05/2010												2,134.04	0.080 0.080	3722
1,182,903 0.400			01/07/1996	27/05/2002 46	52 EMPORIKOS DESMOS SA (PR)	0.140		0.140 31/05/2010												2,134.04	0.140 0.140	3722
7,326,648 1.00			26/07/2006	24/07/2001 49	21 FINTEXPORT SA (CR)	0.328	¬	0.328 30/08/2012												2,403.14	0.328 0.328	3763

Hellenic Exchanges – Athens Stock Exchange S.A. Strategic Communication & Market Analysis Division - Market Analysis Department

Thursday,	25	February.	2016

Number of Outstanding Securities Nominal Value		ends [1] (014 2)	Date of Last Coupor D15 Dividend [2] Right	Note	Shares	Closing price	% change	Previous closing price/date	Open price	Price Last Av max price pr	/y	st Bid [7]	Last Ask [7]	P/E after	Year	Volume Tr	rades Transactions Value[8]	Company Mkl Value (thou. €			
Suspension Sta	atus																				
13,692,227 1.47			07/07/2006 08/10/19	999 5049	HELLENIC FABRICS SA (CR)	0.117	¬	0.117 31/03/2014		 								1,601	.99	0.117 0.1	17 3763
30,390,000 0.310			18/08/2008 29/12/20	006 5099	HELLENIC FISHFARMING SA (CR)	0.070	¬	0.070 02/06/2015		 								2,127	.30	0.070 0.0	70 3573
24,619,524 0.500			10/10/1986 30/12/20	002 4914	KERAMIA-ALLATINI (CR)	0.088	¬	0.088 30/08/2012		 								2,166	.52	0.088 0.0	88 8633
7,840,373 1.20			18/07/2002 05/03/20	003 4765	KLONATEX SA (PR)	0.080	¬	0.080 16/05/2011		 								1,453	.75	0.080 0.0	80 3763
20,663,047 1.20			21/08/2000 05/03/20	003 4764	KLONATEX SA (CR)	0.040	¬	0.040 16/05/2011		 								1,453	.75	0.040 0.0	40 3763
17,544,600 0.600			03/07/2000 01/08/20	000 4868	KOYMBAS SYNERGY GROUP (CR)	0.132		0.132 30/03/2012		 								2,315	.89	0.132 0.1	32 8775
66,937,526 0.700			13/08/2010 21/05/20	003 5003	MICHANIKI SA (CR)	0.100	¬	0.100 29/08/2013		 								9,186	.78	0.100 0.1	00 2357
25,968,987 0.700			13/08/2010 21/05/20	003 5004	MICHANIKI SA (PR)	0.096		0.096 29/08/2013		 								9,186	.78	0.096 0.0	96 2357
13,555,100 1.00			08/07/20	005 4576	MICROLAND COMPUTERS SA (CR)	0.640	¬	0.640 14/07/2009		 								8,675	.26	0.640 0.6	40 5379
255,459,600 0.300			26/06/2000 03/12/20	010 5101	NEL SA (CR)	0.070	¬	0.070 31/08/2015		 								17,882	.17	0.070 0.0	70 5759
23,463,874 0.800			23/05/2003 21/12/19	999 4918	NEORION SA (CR)	0.125	¬	0.125 30/08/2012		 								2,932	.98	0.125 0.1	25 2753
42,501,273 0.300			26/06/2007 10/08/20	009 4993	NUTRIART (CR)	0.049	¬	0.047 # 20/06/2013		 								2,082	.56	0.049 0.0	49 3577
20,210,127 1.53			27/06/1997 20/03/20	000 5061	PARNASSOS ENTERP. (CR)	0.070	7	0.070 30/05/2014		 								1,414	.71	0.070 0.0	70 8775
25,583,146 0.300			25/06/2001 03/12/20	008 4723	PETZETAKIS SA (CR)	0.260	¬	0.260 28/01/2011		 								6,651	.62	0.260 0.2	60 1357
9,550,386 0.500			01/07/1997 12/06/20	008 4626	PRAXITELIO SA (CR)	0.390		0.390 31/03/2010		 								4,430	.09	0.390 0.3	90 4533
1,306,368 0.500			01/07/1997 12/06/20	008 4627	PRAXITELIO SA (PR)	0.540	7	0.540 31/03/2010		 								4,430	.09	0.540 0.5	40 4533
62,683,822 0.300			27/05/2008 09/01/20	006 4830	PROTON BANK S.A. (CR)	0.180		0.180 07/10/2011		 								11,283	.09	0.180 0.1	80 8355
25,667,143 0.320			03/07/2000 18/12/20	007 4548	S SAOS (CR)	1.56	¬	0.780 #31/03/2009		 								40,040	.74	1.56 1.	.56 2773
26,408,040 0.300			01/07/1997 26/05/19	999 4464	SHEET STEEL SA (CR)	0.120	¬	0.120 28/11/2008		 								3,168	.96	0.120 0.1	20 1757
60,221,300 0.400			01/07/2002 01/11/20	010 5022	SHELMAN SA (CR)	0.080	¬	0.080 29/11/2013		 								4,817	.70	0.080 0.0	80 2353
29,060,950 0.340			20/08/2007 24/10/20	001 5088	B SPIDER METAL INDUSTRY SA (CR)	0.008		0.008 31/03/2015		 								232	.49	0.008 0.0	08 2757
26,262,660 0.900					SPRIDER STORES (CR)	0.031		0.031 28/03/2013		 								814		0.031 0.0	
144,688,060 0.600			21/04/2008 10/03/20	010 4982	? T BANK (CR)	0.048	¬	0.052 # 29/11/2011		 								6,945		0.048 0.0	
6,523,780 0.530					TECHNICAL PUBLICATIONS SA (CR)	0.006		0.006 31/05/2013		 								39		0.006 0.0	
13,920,000 0.320			19/11/2001 01/08/20		* *	0.080		0.080 28/02/2011		 								1,113		0.080 0.0	
510,840 1.00					TROPEA HOLDING (CR)	2.00		0.020 # 30/03/2012		 								1,021			.00 3722
284,465,964 3.70					TT HELLENIC POSTBANK (CR)	0.168		0.239 # 29/08/2012		 								47,790		0.168 0.1	
89,616,200 0.300					UNITED TEXTILES (CR)	0.050		0.050 24/02/2010		 								4,480		0.050 0.0	
71,683,906 0.400			15/06/2005 05/02/20	008 4953	XATZIOANNOU (CR)	0.026	¬	0.026 28/03/2013		 								1,863	.78	0.026 0.0	26 3763

Daily Official List
Section 2: Shares' Notes
Year: 137 Trading Day No: 38
Thursday, 25 February, 2016

Shares' Notes

Code Note text

- () Adjusted dividends
 - Last adjusted closing price.
- [1] Net dividends
- [2] The "Date of Last Coupon" for New listings refers to the date company's stocks started to trade in Athex
- [3] The Company Market Value is referred to the number of outstanding shares
- [4] Sectors codification can be found in Appendix A
- [5] The Market Value refers to the total number of shares listed (including their several classes) in the exchange by the company.
- [6] P/E greater than 100
- [7] Last view of the Order Book before the end of the trading session
- [8] All Blocks Methods' Transactions Value are included
- 4446 Transfer to the "Under Supervision" Category as of 20/10/2008
- 4464 Suspension of trading as of 1/12/2008
- 4548 Suspension of trading as of 1/4/2009.
- 4576 Suspension of trading as of 14/7/2009
- 4616 Suspension of trading as of 25/2/2010
- 4626 Suspension of trading as of 1/4/2010.
- 4627 Suspension of trading as of 1/4/2010.
- 4628 Suspension of trading as of 1/4/2010.
- 4651 Suspension of trading as of 1/6/2010
- 4652 Suspension of trading as of 1/6/2010.
- 4690 Transfer to Surveillance category as of 4/4/2006
- 4702 Suspension of trading as of 1/12/2010
- 4723 Suspension of trading as of 31/1/2011
- 4726 Suspension of trading as of 1/3/2011.
- 4750 Transfer to the "Under Surveillance Category" from 8/4/2011.
- 4764 Suspension of trading as of 20/5/2011.
- 4765 Suspension of trading as of 20/5/2011.
- 4795 The final gross (pre-tax) dividend is � 0.30 per share and subject to withholding tax on the full dividend amount, i.e. 0,45 per share, for those shareholders liable to withholding tax, in accordance with the applicable tax law provisions.
- 4814 Transfer to the Low Dispersion Category as of 30/5/2011.
- 4815 Transfer to the Low Dispersion Category as of 30/5/2011
- 4816 Transfer to the Low Dispersion Category as of 30/5/2011.
- 4817 Transfer to the Low Dispersion Category as of 30/5/2011.
- 4820 Transfer to the Low Dispersion category as of 18/4/2008
- 4822 Transfer to the Low Dispersion category as of 30/5/2011.
- 4823 Transfer to the Low Dispersion category as of 4/4/2006.
- 4827 Transfer to the Low Dispersion category as of 5/5/2010.
- 4830 Suspension of trading as of 10/10/2011.
- 4844 Transfer to the Surveillance category from 8/4/2011.
- 4857 The 793,906,274 new (CR) shares, resulting from the recent share capital increase through a rights issue, are not yet admitted to trading on the ATHEX.
- 4860 Suspension of trading as of 30/3/2012.
- 4865 Suspension of trading as of 2/4/2012.
- 4868 Suspension of trading as of 2/4/2012.
- 4879 Transfer to the Surveillance Category as of 10/4/2012.
- 4881 Transfer to the Surveillance Category as of 10/4/2012.
- 4882 Transfer to the Surveillance Category as of 10/4/2012.
- 4886 Transfer to the Surveillance Category as of 10/4/2012.
- 4887 Transfer to the Surveillance Category as of 10/4/2012.
- 4888 Transfer to the Surveillance Category as of 10/4/2012.
- 4911 Lift of suspension from 30/7/2012
- 4912 Transfer to the Surveillance Category as of 31/7/2012.
- 4913 Suspension of trading as of 30/8/2012.

Daily Official List
Section 2: Shares' Notes
Year: 137 Trading Day No: 38
Thursday, 25 February, 2016

Shares' Notes

Code	Note text

- 4914 Suspension of trading as of 31/8/2012.
- 4918 Suspension of trading as of 31/8/2012.
- 4920 Suspension of trading as of 31/8/2012.
- 4921 Suspension of trading as of 31/8/2012.
- 4929 Suspension of trading as of 1/10/2012.
- 4937 Transfer to the UNDER DELETION category as of 30/11/2012.
- 4938 Transfer to the UNDER DELETION category as of 30/11/2012.
- 4939 Suspension of trading as of 30/11/2012.
- 4953 Suspension of trading as of 2/4/2013
- 4954 Suspension of trading as of 2/4/2013.
- 4955 Transfer to the Surveillance Category as from 5/4/2013.
- 4956 Transfer to the Surveillance Category as from 5/4/2013.
- 4957 Transfer to the Surveillance Category as from 5/4/2013.
- 4958 Transfer to the Surveillance Category as from 5/4/2013.
- 4959 Transfer to the Surveillance Category as from 5/4/2013.
- 4971 Suspension of trading as of 3/6/2013.
- 4977 Transfer to the "Under Surveillance Category" from 11/6/2013.
- 4978 Transfer to the Under Supervision Category as of 11/6/2013
- 4982 Suspension of trading as of 1/12/2011
- 4983 Transfer to the Surveillance Category as of 5/4/2013.
- 4985 Transfer to the "Under Surveillance Category" from 8/4/2011
- 4993 Suspension of trading as of 21/6/2013 (15:18)
- 4997 Transfer to the Under Supervision Category as of 21/12/2009. The 6,870,053 new (CB) shares, resulting from the recent share capital increase through a rights issue, are not yet admitted to trading on the ATHEX.
- 5002 Suspension of trading as of 30/08/2013.
- 5003 Suspension of trading as of 30/08/2013
- 5004 Suspension of trading as of 30/08/2013
- 5007 Transfer to the Surveillance category, as of 11/10/2013.
- 5022 Suspension of trading as of 2/12/2013.
- 5023 Suspension of trading as of 2/12/2013.
- 5031 The 612,300 new (CR) shares, resulting from the recent share capital increase through a rights issue, are not yet admitted to trading on the ATHEX.
- Transfer to the Surveillance Category as of 25/11/2011. The 97,144,575new (CR) shares, resulting from the recent share capital increase through a rights issue, are not yet admitted to trading on the ATHEX.
- 5036 The company's share is under suspension of trading as of 2/4/2012. During suspension, the company proceeded and concluded a share reverse split, according to which after the conclusion of the corporate action the total number of the company's shares, as well as, the last closing price of 30/03/2012 were adjusted.
- 5046 Transfer to the Low Dispersion category as of 8/4/2011.
- 5047 Suspension of trading as of 27/3/2014.
- 5049 Under suspension of trading as of 1/4/2014.
- 5054 Transfer to the Surveillance Category as of 10/4/2014
- 5055 Transfer to the Surveillance Category as of 10/4/2014.
- 5057 Transfer to the Surveillance Category as of 29/12/2011.
- 5058 Transfer to the Surveillance Category as of 29/12/2011.
- 5061 Suspension of trading as of 2/6/2014
- 5062 Transfer to the UNDER DELETION category as of 4/6/2014.
- 5080 Suspension of trading as of 6/9/2011
- 5083 Transfer to the Surveillance Category as of 06/03/2015.
- 5087 Suspension of trading as of 1/4/2015.
- 5088 Suspension of trading as of 1/4/2015
- 5089 Transfer to the Surveillance Category as of 8/4/2015.
- 5091 Transfer to the UNDER DELETION category as of 8/4/2015.
- 5092 Transfer to the UNDER DELETION category as of 8/4/2015
- 5093 Transfer to the Surveillance Category as of 8/4/2015.
- 5094 Transfer to the Surveillance Category as of 8/4/2015.
- 5095 Transfer to the Surveillance Category as from 9/4/2015.

Daily Official ListYear: 137 Trading Day No: 38Section 2: Shares' NotesThursday, 25 February, 2016

Shares' Notes

5104

Code	Note text
CODE	NOIE IEXI

5097 - Transfer to the Surveillance Category as of 10/4/2012.

5098 - Suspension of trading as of 2/6/2015.

5099 - Suspension of trading as of 3/6/2015.

5100 - Transfer to the Low Dispersion Category as of 24/6/2015.

5101 - Suspension of trading as of 1/9/2015.

5103 - The 2,495,784,996 new (CR) shares, resulting from the recent share capital increase through a rights issue, are not yet admitted to trading on the ATHEX.

Transfer to the "Low Dispersion" Category as of 31/10/2014. Change of the company name from "MIG REAL ESTATE R.E.I.C." to " NBG PANGAEA R.E.I.C." as of 30/12/2015.

5108 - Share capital increase in progress through a rights issue. Rights' trading period on ATHEX: 16/02/2016 - 25/02/2016, pre-emption rights' subscription period: 16/02/2016 -

01/03/2016. Transfer to the Surveillance Category from 8/4/2011.

Daily Official List	Year: 137 Trading Day No: 38
Section 3: Figures of Securities Transactions	Thursday, 25 February, 2016

Securities Blocks Details					
Securities	Block Volume	Price	Block Trade Value	Time of approval	Note
OPAP (CR)	50,000	5.85	292,500.00	11:22:16	20
OPAP (CR)	186,193	5.85	1,088,298.09	11:24:05	20
BANK OF CYPRUS (CR)	10,000,000	0.132	1,320,000.00	11:44:29	20
BANK OF CYPRUS (CR)	15,000,000	0.133	1,995,000.00	11:44:59	20
OTE (CR)	250,000	6.91	1,726,250.00	11:56:39	20
HELLENIC PETROLEUM (CR)	205,200	3.50	718,200.00	13:11:01	20
NATIONAL BANK (CR)	4,000,000	0.160	640,000.00	15:44:02	20
OTE (CR)	50,000	7.17	358,500.00	15:47:17	20
NATIONAL BANK (CR)	4,439,352	0.160	710,296.32	15:59:14	20
EUROBANK ERGASIAS (CR)	2,200,000	0.405	891,000.00	16:03:23	20
ALPHA BANK (CR)	205,087	1.31	268,663.97	16:07:30	20
INTRALOT (CR)	18,000	1.19	21,330.00	16:51:04	18
INTRALOT (CR)	49,100	1.19	58,183.50	16:51:31	18

Blocks Notes

9 - Method 6-1 / Special Fees

10 - Method 6-1 / Special Fees, SDS

14 - Method 6-3 / Settlement, Incomplete Buy and Sell

18 - Method 6-2 / SPOT 1

19 - Method 6-2 / SPOT 2

20 - Method 6-1 and Method 6-1 Same Day Settlement

21 - Other Pre-agreed

Daily Official List
Section 3: Figures of Securities Transactions
Year: 137 Trading Day No: 38
Thursday, 25 February, 2016

Shares R	Rights De	tails										
Occured date	Exercise from	Exercise until	Trading until	Rights	Price min	Price max	Closing price	Last Bid	Last Ask	Volume	Trades	Transactions Value
11/02/2016	16/02/2016	01/03/2016	25/02/2016	TELETIPOS S.A. (CR)								

Daily Official List			Year: 137 Trading	Day No: 38
Section 3: Figures of Securities Transactions			Thursday, 25 Fel	bruary, 2016
Shares Forced Sales				
Securities	Transaction s Volume	Number of Trades	Transactions Value	Note

Forced Sales Notes

1 - Normal Forced Sale.

No Forced Transactions.

- 2 Forced Sales of Fixed Registered Shares.
- 3 Forced Sales of Remaining Stock Fractions.

Daily Official ListYear: 137 Trading Day No: 38Section 3: Figures of Securities TransactionsThursday, 25 February, 2016

Forced Sales Registered Shares

Start Date End Date Transactions Transactions Initial Remaining Avg price Avg price Number of Securities Date Volume Trades Volume Volume (day) (period) Value

No Fixed Registered Shares Forced Sales.

Forced Sales Notes

According to Decision 1/380/04.05.2008 of the Hellenic Republic Capital Market Commission, the certificated registered shares that have not been deposited to the issuer for dematerialisation, will be auctioned in the Athens Exchange by the supervising issuer. Forced sales procedure is held according to Article 99A of the Athens Exchange Rulebook. The average price of the period is calculated by dividing the Total transactions value by the Total volume and includes all the transactions made until the current date.

Daily Official ListYear: 137 Trading Day No: 38Section 3: Figures of Securities TransactionsThursday, 25 February, 2016

Exchange Traded Funds (ETFs) Characteristics

	Transactions Date (T)	Creation / Redemption	Units (T-1)	New Units (T-1)	Redemptio n Units (T-	Units (T) [1]	Fund Assets [2]	Net Unit Price	Dividen d per	Dividend Date
NBGAM ETF Г∆ X.A .	25/02/2016	25,000	294,878			294,878	1,639,447.00	5.5597		27/10/2011
ALPHA ETF FTSE Athex Large Cap	25/02/2016	50,000	6,030,903			6,030,903	7,663,604.00	1.2707	0.06	03/08/2015
NBGAM ETF GREECE & TURKEY 30	25/02/2016	25,000	388,550			388,550	2,006,782.00	5.1648		27/10/2011

ETFs Notes

^{[1] -} Units (T) = Units (T-1) + New Units (T-1) - Redemption Units (T-1)

^{[2] -} The Creation / Redemption Units of T-1 are included.

Daily Official List

Section 5: Bonds traded in Fixed Income Assets Market

Year: 137 Trading Day No: 38 Thursday, 25 February, 2016

Corporate Bonds

Num Listed Bonds	Nominal price	Issue price	Today's Rate	Exp. Date	Duration (years)	Note	Coupon a	attached Preffered	Tradin g	Corporate Bonds	Price min	Price max	Closing price	Previous closing price/date	Volume	Transactions Value	Last or Price	der Buy / Sell	Date	ear min	Year max
1,794,284	13.76	9.77	0.00	21/10/2025	18				1	NIREUS S.A. (Convertible to CR shares)				12.0000 29/01/2014			11.0000	В	17/11/2014	12.0000	12.0000
212,237,880	1.00	1.00	6.30	29/07/2020	7		11		1	MARFIN INVESTMENT GROUP S.A. SERIES B (BOND)				0.8500 23/08/2013			1.0000	В	28/11/2014	0.8500	0.8500
163,076,727	1.00	1.00	7.00	29/07/2019	6		11		1	MARFIN INVESTMENT GROUP S.A. SERIES A (BOND)				1.0000 23/08/2013			1.0000	В	28/11/2014	1.0000	1.0000

Corporate Bonds Notes

Transactions Volume = (Pieces) * (Nominal Price). Transactions Value = (Pieces) * (Nominal Price) * (price %) + (Accrued interest).

The price of a Bond is stated as a percentage (%) of Bond's Nominal Price.

Nominal Price in Euros (€), except if it is noted differently.

Daily Official List

Section 5: Bonds traded in Fixed Income Assets Market

Year: 137 Trading Day No: 38 Thursday, 25 February, 2016

Government Bonds

Number Listed Bonds	Nominal price	Today's Rate	Accrued Interest Calc	Exp. Date [1]	Duration (years)	Note	Coupons Date	Curr. coupon value	Tradin Unit	Government Bonds	Price min	Price max	Closing price	Previous closing price/date	Volume	Transactions Value	Price	Last order Buy / Sell	Date
1,792,455,803	1.00	4.30	Actual/Actual	24/02/2023	11		24/02	4.30	1	GGB-FXD-240223-11Y-2.000-1.00				10.0000 22/06/2015		***			
1,771,485,249	1.00	4.30	Actual/Actual	24/02/2024	12		24/02	4.30	1	GGB-FXD-240224-12Y-2.000-1.00				10.0000 22/06/2015					
1,744,316,583	1.00	4.30	Actual/Actual	24/02/2025	13		24/02	4.30	1	GGB-FXD-240225-13Y-2.000-1.00				10.0000 22/06/2015					
1,498,761,836	1.00	4.30	Actual/Actual	24/02/2026	14		24/02	4.30	1	GGB-FXD-240226-14Y-2.000-1.00				10.0000 22/06/2015					
1,469,952,920	1.00	4.30	Actual/Actual	24/02/2027	15		24/02	4.30	1	GGB-FXD-240227-15Y-2.000-1.00				10.0000 22/06/2015		***			
1,525,434,082	1.00	4.30	Actual/Actual	24/02/2028	16		24/02	4.30	1	GGB-FXD-240228-16Y-2.000-1.00				10.0000 22/06/2015					
1,503,860,546	1.00	4.30	Actual/Actual	24/02/2029	17		24/02	4.30	1	GGB-FXD-240229-17Y-2.000-1.00				10.0000 22/06/2015					
1,435,418,132	1.00	4.30	Actual/Actual	24/02/2030	18		24/02	4.30	1	GGB-FXD-240230-18Y-2.000-1.00				10.0000 22/06/2015					
1,368,045,727	1.00	4.30	Actual/Actual	24/02/2031	19		24/02	4.30	1	GGB-FXD-240231-19Y-2.000-1.00				10.0000 22/06/2015					
1,373,758,194	1.00	4.30	Actual/Actual	24/02/2032	20		24/02	4.30	1	GGB-FXD-240232-20Y-2.000-1.00				10.0000 22/06/2015					
1,452,639,893	1.00	4.30	Actual/Actual	24/02/2033	21		24/02	4.30	1	GGB-FXD-240233-21Y-2.000-1.00				10.0000 22/06/2015					
1,410,344,954	1.00	4.30	Actual/Actual	24/02/2034	22		24/02	4.30	1	GGB-FXD-240234-22Y-2.000-1.00				10.0000 22/06/2015					
1,444,202,190	1.00	4.30	Actual/Actual	24/02/2035	23		24/02	4.30	1	GGB-FXD-240235-23Y-2.000-1.00				10.0000 22/06/2015		***			
1,505,138,031	1.00	4.30	Actual/Actual	24/02/2036	24		24/02	4.30	1	GGB-FXD-240236-24Y-2.000-1.00				10.0000 22/06/2015					
1,396,254,095	1.00	4.30	Actual/Actual	24/02/2037	25		24/02	4.30	1	GGB-FXD-240237-25Y-2.000-1.00				10.0000 22/06/2015		***			
1,382,167,704	1.00	4.30	Actual/Actual	24/02/2038	26		24/02	4.30	1	GGB-FXD-240238-26Y-2.000-1.00				10.0000 22/06/2015					
1,337,331,257	1.00	4.30	Actual/Actual	24/02/2039	27		24/02	4.30	1	GGB-FXD-240239-27Y-2.000-1.00				10.0000 22/06/2015					
1,371,908,706	1.00	4.30	Actual/Actual	24/02/2040	28		24/02	4.30	1	GGB-FXD-240240-28Y-2.000-1.00				10.0000 22/06/2015					
1,360,659,778	1.00	4.30	Actual/Actual	24/02/2041	29		24/02	4.30	1	GGB-FXD-240241-29Y-2.000-1.00				10.0000 22/06/2015					
1,432,747,403		4.30	Actual/Actual	24/02/2042	30		24/02	4.30	1	GGB-FXD-240242-30Y-2.000-1.00				10.0000 22/06/2015					
742,153	1,000.00	0.93 FLR	Actual/360	10/08/2019	5		10/02 - 10/08		1	GGB-FLT-100819-05Y-0.934-1,000									
4,030,827		4.75	Actual/Actual	17/04/2019	5		17/04	4.75	1	GGB-FXD-170419-05Y-4.750-1,000									
2,089,066	1,000.00	3.38	Actual/Actual	17/07/2017	3		17/07	3.38	1	GGB-FXD-170717-03Y-3.375-1,000									

Government Bonds Notes

Transactions Volume = (Pieces) * (Nominal Price) * (Pieces) * (Pi

The Value of current coupon for the issues with NV 0.01 euro refers to NV 100 euros

FLR: Floating Interest Rate.

[1] - The Expiration Date of the interest bearing period and the Date for coupon payment.

Hellenic Exchanges – Athens Stock Exchange S.A.

Daily Official List

Year: 137 Trading Day No: 38

Section 5: Government Bonds Traded with the Open Outcry Method

Thursday, 25 February, 2016

Bonds in Circulation	Currency / Min nominal traded Value	Coupons Payment Date	Current Coupon Value	Note	Coupon Attached	Trading Unit	Issue Date	Duration (years)	Today's Interest	A.I.C in days	Bonds		price of ous days		itcry in Cas Buy / Sell	. ,	Trades in Pieces	Life min	Life Max
Bonds of I	nternational Org	ganizations	S																
1,000,000	EUR / 1000	21/07			10	1	21/07/2006	10	5.0 FLR	360	EUROPEAN INVESTMENT BANK BOND	97.50	16/04/2007						
Corporate	Bonds in Foreig	gn Currenc	y and Euro)															
103,746	GBP / 10	01/12	0.25		57	1	01/12/1930	98	2.5	360	National Mortgage Bank	2.27	05/02/1996	2.27	S	05/02/1996		2.27	2.27
0	GBP / 10	01/12	0.25		59	1	01/12/1928	100	2.5	360	National Mortgage Bank								

Government Bonds Notes

A.I.C: Accrued Interest Calculation base.

FLR: Floating Interest Rate.

The minimum tradeable Nominal Value for all Demeterialised Government Titles is 100 Euros.

Section 5, 1/1

Daily Official List
Section 6: Additional Infos
Year: 137 Trading Day No: 38
Thursday, 25 February, 2016

Athex & ATHEXClear Members List

Marcine Preside Preside Preside Marcine Marc	Member Name				Stock Market		Derivat	ives Market	ATHE	XClear Member
A PRINCE AND PRINCE STATE OF THE PRINCE STATE	Address	Phone	Fax				Proprietary			
C. BERGEL STATE AT PRIVATE C. BERGEL STATE C. BERGE STATE C. B					Member	Maker	- ropnotary	Maker	Clearing	Clearing
ARIAN PARA PROCESSOR SALES SAL				а						
M. MARIE AND A. P. M.		+30 2103367700	210-3312324							
ALPHA DARMA C. E. - 2, MARILLES SAD FARMA - (700, 200407) - 2, MARILLES SAD FARMA - (700, 200407) - 2, MARILLES SAD FARMA - (700, 200407) - 3, MARILLES SAD FARMA - (((2.2)	а		а	а	а		а
\$1,000 \$		(210)-3677400	(210)-3311193							
Prof. 1998		()	()						а	
AROUS STONES SCHOOL STRUCKES LINTED	40, STADIOU STR ATHINA									
79. APPAIR PASKERS SERVERICOSAN 3-39 777 MINI MINI MINI MINI MINI MINI MINI		(210)-3260000	(210)-3264116							
ATLANTA SOCIORIES MATTO TO PROPRIADAD INTO SOS A 1.57 2146-950 TO PROPRIADA INTO SOS A 1.57 2146-950 TO PROPRIADA INTO SOS A TO PROPRIADA INTO SOS A 1.57 2146-950 TO PROPRIADA INTO SOS A	ARGUS STOCKBROKERS LTD			а	а		а			
ADMINISTRATION ADMINISTRATE AD	25 , AVENUE DEMOSTHENI SEVERI NICOSIA	+357 22717000	0035722717070							
ALTA SECTIONES S.A. ALTO CARRIER S.P. ALTO CARRIE	ATLANTIC SECURITIES LIMITED			а	а					
METHALAROPOLIQUI DE SA VERPANDOR I 1-18 ATTIMO102 (2019-3000) 15. ALAROPOLIS SE ATTIMO100 (2019-3000)	37, PRODROMOU NICOSIA	+357 22445400	00357 22661914							
ARTICLE RANKE X.A. **ACCIONANS STEEL ATHRINA** (210) 3-3497972 (270) 3-349700 (ATLAS SECURITIES S.A			а			а			
5.4 AACAMAN STR. ATHINA	, MICHALAKOPOULOU 125 & VERVAINON 14-16 ATHINA	+30 2103363300	210-3238925							
22. CURRENT SET ATHERM (P10) 244900 (P10) 244900 (P10) 244900 (P10) 244900 (P10) (P10) P10 (P10)	ATTICA BANK S.A.								а	
ANA WASHINES GROUP LTD ANABOOUT 110 GPETE TO RIOCOSA A 190 720 2470000 ANABOOUT 110 GPETE TO RIOCOSA A 190 720 2470000 ANABOOUT 110 GPETE TO RIOCOSA A 190 720 2470000 A 190 720 24700000 A 190 720 2470000 A 190 720 2470000 A 190 720 2470000 A 190 720 24700000 A 190 720 2470000 A 190 720 24700000 A 190 720 24700000 A 190 720 24700000 A 190 720 24700000 A 190 720 247000000 A 190 720 2470000000000000000000000000000000	54, AKADIMIAS STR. ATHINA	(210)-3390757	(210)-3646090							
MANUADIC TO CONTECT TO ANDOSA	23, OMIROU STR. ATHINA	(210)-3669000	(210)-3669410							
AMON SECURITIES S.A 4.5 STADIOU ATHINA 4.5 OZ 1003469800 210-6410139 8.6 III III III III III III III III III I	AXIA VENTURES GROUP LTD			а	а					
48. STANDOL ATHUM.	, KRANIDIOTI 10, OFFICE 102 NICOSIA	+357 22742000	357 22742001							
### STATION OF THE PRIVATE SERVICES SA ### PRIVATE SERVICES SERVICES SA ### PRIVATE SER	AXON SECURITIES S.A.			а			а			
BABK OF AMERICA MERREL LIVINCH 2. FUNC ELEMAND STREET LONDON BETA SECURITIES S.A. 3. ALEXANDROS AND ILLA VARIALA ANTIMA BETA SECURITIES S.A. 3. ALEXANDROS AND ILLA VARIALA ANTIMA 3. DI DIVAMBRODI 7. ALEXANDROS AND ILLA VARIALA ANTIMA 3. DI DIVAMBRODI 7. ALEXANDROS AND ILLA VARIALA ANTIMA 3. DI DIVAMBRODI 7. ALEXANDROS AND ILLA VARIALA ANTIMA 3. DI DIVAMBRODI 7. ALEXANDROS AND ILLA VARIALA ANTIMA 3. DI DIVAMBRODI 7. ALEXANDROS ANTIMA 3. DI DIVAMBRODI 7. ALEXANDROS ANTIMA 3. DI DIVAMBRODI 7. ALEXANDROS ANDIMA 3. DI DIVAMBRODI 7. ALEXANDROS A		+30 2103363800	210-3243903							
2, RINGERIANDO SINCERI CONDON 44 2070-201000 80 PARABAS SECURITIES SER VARILA ATHINA 430 21064789700 210-4408179-581 80 PARABAS SECURITIES SERVICES S.A. 29, RICHARDARDOS AVERIA A VARILA ATHINA 430 2103489800 210-4408179-581 80 PARABAS SECURITIES SERVICES S.A. 80 PARABAS SECURITIES SERVICES S.A. 80 PARABAS SECURITIES SERVICES S.A. 80 PARABAS SECURITIES S.A. 80 PARABAS SE	BANK OF AMERICA MERRILL LYNCH			а	а					
BETA SECURITIES S.A		+44 20276281000								
29. ALEXANDRAS ARVIN. A VARBAL AATHAIA. 4.00 2109-469000 210 4-101399 INVASIANSS SCOURTES SERVINCES S.A. INVASIANSS SCOURTES SERVINCES S.A. INVASIANSS SCOURTES S.A. INVASIANSS SCOURTES S.A. INVASIANS SCOURTES S.A. INVASIANS SA MA KERASOURTOS I ATHINA 10. 21033-69700 102103-340900 10. 21033-469800 10. 21033-4				а		а	а	а		а
MAY DERIBIAS SECURITIES SERVICES A.		+30 2106478900	210-6410139							
VASILISS SOPINS 94 & KERASOUNTOS 1 ATHINNA									а	
ARTHAL SECURITIES S.A. 18, MITROPOLEOS ATHRINA		20 2107//60500	210 7469570 501						•	
158. MITROPOLEOS ATHINA		+30 2107400300	210-7400379-301	_			_			
CFS SECURITIES NIVESTMENT SERVICES S.A. D. RACATSANIOU ATHINA +30 21033369800 +30 210 3369980 1. CITIGROUP GENTER, CAMADA SO, CANARY WHARF LONDON 444 02079864000 CREDIT SUISSE SECURITIES (EUROPE) LIMITED ONE CARDIT SUISSE SECURITIES (EUROPE) LIMITED ONE CARDIT SUISSE SECURITIES S.A. D. A. TEKCURAS SEC. S.A. 3. STARIOU ATHINA 10 2103345100 210 3211977 DELITSCHE BANK S.A. DELITSCHE BANK S.A. 0. ORIGINAL ATHINA 10 2103377700 210 3277777 DELITSCHE BANK S.A. 0. ORIGINAL ATHINA 10 2103213928 400 217227871 DELITSCHE BANK S.A. 0. ORIGINAL ATHINA 10 2103213928 400 217227871 DELITSCHE BANK S.A. 0. ORIGINAL SECURITIES S.A. 0. ORIGINAL STREET HORDON 14 40 2072238900 440 237223771 DELITSCHE BANK S.A. 10 10 10 10 10 10 10 10 10 10 10 10 10 1		00.04000.0700	00.040.0040000	а			а			
6. DRGATSANIOU ATHINA		+30 2103369700	+30 210 3369820							
CHICROUP CENTER, CANADA SO, CANARY WHARF LONDON				а						
CRIGIROUP CENTER CAMADA SO, CANARY WHARF LONDON		+30 2103360800	+30 210-3360980							
CREDIT SUISSE SECURITIES (EUROPE) LIMITED .0 NE CAROT SOLUARE (LONDON .444 2078888888 39, PANEPISTMIOU ATHINA .430 2103364300 .430 21032399122 DA. TSEKOURAS SEC. S.A. 39, PANEPISTMIOU ATHINA .430 2103245100 .210 3211997 DELTASTOCK AD 115, MECAPHAR NOFFICE BUILDING, OFFICE AREA E, G TSARIGRADSKO 899-28115051 .159 28115049 DELTASTOCK AD .15, MECAPHAR NOFFICE BUILDING, OFFICE AREA E, G TSARIGRADSKO 899-28115051 .159 28115049 DELTASTOCK AD .16 A A A A A A A A A A A A A A A A A A A				а	а					
ONE CABOT SQUARE LONDON		+44 02079864000								
CYCLOS SECURITIES S.A				а	а					
99, PANEPISTMINIOU ATHINA	, ONE CABOT SQUARE LONDON	+44 2078888888								
DA. TSEKOURAS SEC. S.A. 33. STAIOU ATHINA	CYCLOS SECURITIES S.A.			а			а			а
33. STADIOU ATHINA	39, PANEPISTIMIOU ATHINA	+30 2103364300	+30 210-3239122							
DELITASTOCK AD 115. MECAPARK OFFICE BUILDING, OFFICE AREA E, G TSARIGRADSKG 399428115051	D.A. TSEKOURAS SEC. S.A.			а						
115, MEGAPARK OFFICE BUILDING, OFFICE AREA E, G TSARIGRADSKØ 399-28115051 DEUTSCHE BANK S.A. 1, GREAT WINCHESTER STREET LONDON 1, 44 20 754 54209 00441133361437 DYNAMIC SECURITIES S.A. 8, OMIROU ATHINA 1, 30 2103677770 210-3677777 EL PETROPOULAKIS SECURITIES S.A. 9, ARISTEIDOU ATHINA 1, 30 2103213928 1, 30 210-3216810 8, OMIROU ATHINA 1, 30 2103213928 1, 30 210-3216810 8, OTHOROS STR. ATHINA 1, 20 2103, 3337969 1, 2103, 333796 1, 2103, 333796 1, 2103, 333796 1, 2103, 333796 1, 2103, 333796 1, 2103, 333796 1, 2103, 333796 1, 2103, 333796 1, 2103, 333796 1, 2103, 333796 1, 2103	33, STADIOU ATHINA	+30 2103245100	210-3211997							
DEUTSCHE BANK S.A. 1, GREAT WINCHESTER STREET LONDON +44 20 754 54209 00441133361437 DYNAMIC SECURITIES S.A. 8, OMIROU ATHINA +30 2103677700 210-3677777 EL. PETROPODILAKIS SECURITIES S.A. 9, ARISTEIDOU ATHINA +30 2103219728 +30 210-3219880 +40 237238900 +40 237237471 EUROBANK ERGASIAS S.A. 8, OTHONOS STR. ATHINA (210)-3337000 (210)-3233866 EUROBANK SECURITIES INVESTMENT FIRM S.A FILELLINON 10 & XENOFONTOS 13 ATHINA +30 210372000 210-3720001 EUROCORP SECURITIES S.A. 113, SOFILIKIS ETAIRIAS ATHINA +30 2103763500 210-7263666 EUROTRUST BROKERAGE S.A. 113, SEVASTOUPOLEOS ATHINA +30 2103363100 +30 210-3283844 EUROXX SECURITIES S.A. 7, PALAIOLOGOU CHALANDRI G. 210)-6879400 (210)-6879401 GLOBAL CAPITAL SECURITIES INVESTMENT SERVICES CO S.A. 7-9, SOFOKLEOUS ATHINA +30 2103727200 210-3210-291 GLOBAL CAPITAL SECURITIES AND FINANCIAL SERVICES LOTD A B B B B B B B B B B B B B B B B B B	DELTASTOCK AD									а
The Composition of the Composi	115, MEGAPARK OFFICE BUILDING, OFFICE AREA E, G TSARIGRAD	SK G-355H9 28115051	+35928115049							
March Marc	DEUTSCHE BANK S.A.			а	а		а			
8, OMIROU ATHINA +30 2103677700 210-3677777 EL PETROPOULAKIS SECURITIES S.A. 9, ARISTEIDOU ATHINA +30 2103213928 +30 210-3216810 ESTINVEST S.A. 9, TH REPUBLICII STREET FOCSANI +40 237238900 +40 237237471 EUROBANK ERGASIAS S.A. 8, OTHONOS STR. ATHINA (210)-3337000 (210)-3233866 EUROBANK SECURITIES INVESTMENT FIRM S.A FILELLINON 10 & XENOFONTOS 13 ATHINA +30 210372000 210-3720001 EUROCORP SECURITIES S.A. 14, SO-FILIKIS ETARIAS ATHINA +30 2107263500 210-7263666 EUROS ATHINA +30 2103363100 +30 210-323834 EUROX SECURITIES S.A. 13, SEVASTOUPOLEOS ATHINA +30 2103363100 +30 210-323834 EUROX SECURITIES S.A. 20 210-263666 EUROX SECURITIES S.A. 210-7663666 EUROX SECURITIES S.A. 310-7663666 EUROX SECURITIES S.A. 311.3 SEVASTOUPOLEOS ATHINA 430 210372700 (210)-6879401 CAD -6879401 C	1 , GREAT WINCHESTER STREET LONDON	+44 20 754 54209	00441133361437							
EL PETROPOULAKIS SECURITIES S.A.	DYNAMIC SECURITIES S.A.			а			а			а
EL PETROPOULAKIS SECURITIES S.A. 30 2103213928		+30 2103677700	210-3677777							
9, ARISTEIDOU ATHINA				а			a			
ESTINVEST S.A. 9, TH REPUBLICII STREET FOCSANI +40 237238900 +40 237238717 EUROBANK ERGASIAS S.A. 8, OTHONOS STR. ATHINA (210)-3337090 (210)-3233866 EUROBANK SECURITIES INVESTMENT FIRM S.A FILELLINON 10 & XENDFONTOS 13 ATHINA 430 210372000 210-3720001 EUROCORP SECURITIES S.A. 14, SO. FILIKIS ETAIRIAS ATHINA 430 2107263500 210-7263666 EUROBANK SECURITIES S.A. 133, SEVASTOUPOLEOS ATHINA 430 2103363100 430 210-3238344 EUROXX SECURITIES S.A. 7, PALAIOLOGOU CHALANDRI 6A. PERVANAS SECURITIES INVESTMENT SERVICES CO S.A. 7-9, SOFOKLEOUS ATHINA 430 2103727200 210-3210-291 GLOBAL CAPITAL SECURITIES AND FINANCIAL SERVICES LTD 4A. B.		+30 2103213928	+30 210-3216810							
9, TH REPUBLICII STREET FOCSANI										a
EUROBANK ERGASIAS S.A. 8, OTHONOS STR. ATHINA (210)-3337099 (210)-3237866 EUROBANK SECURITIES INVESTMENT FIRM S.A FILELLINON 10 & XENOFONTOS 13 ATHINA 430 2103720000 210-3720001 EUROCORP SECURITIES S.A. 14, SQ.FILIKIS ETAIRIAS ATHINA 430 2107263500 210-7263666 EUROTRUST BROKERAGE S.A. 113, SEVASTOUPOLEOS ATHINA 430 2103363100 430 210-3238334 EUROXX SECURITIES S.A. 7, PALAIOLOGOU CHALANDRI G.A. PERVANAS SECURITIES-INVESTMENT SERVICES CO S.A. 7-9, SOFOKLEOUS ATHINA 430 2103727200 210-3210-291 GLOBAL CAPITAL SECURITIES AND FINANCIAL SERVICES LTD A A A A A A A A A A A A A A A A A A		+40 237238900	+40 237237471							
8, OTHONOS STR. ATHINA (210)-3337969 (210)-3233866 EUROBANK SECURITIES INVESTMENT FIRM S.A , FILELLINON 10 & XENOFONTOS 13 ATHINA +30 2103720000 210-3720001 EUROCORP SECURITIES S.A. 14, SOLFILIKIS ETAIRIAS ATHINA +30 2107263500 210-7263666 EUROTRUST BROKERAGE S.A. 113, SEVASTOUPOLEOS ATHINA +30 2103363100 +30 210-3238334 EUROX SECURITIES S.A. 2 2 2 2 2 2 2 2 2 2 2 2 2 2 2 2 2 2 2		0, _0, ,00	5, _5, _7, _7						а	
(210)-3337000 (210)-3233866 EUROBANK SECURITIES INVESTMENT FIRM S.A , FILELLINON 10 & XENOFONTOS 13 ATHINA +30 2103720000 210-3720001 EUROCORP SECURITIES S.A. 14, SO.FILIKIS ETAIRIAS ATHINA +30 2107263500 210-7263666 EUROTRUST BROKERAGE S.A. 113, SEVASTOUPOLEOS ATHINA +30 2103363100 +30 210-3238334 EUROXX SECURITIES S.A. 2		(210)-3337969	(210)-3245916						u	
EUROBANK SECURITIES INVESTMENT FIRM S.A , FILELLINON 10 & XENOFONTOS 13 ATHINA	-,									
### ### ##############################	ELIDODANIA CEGLIDITIES MA COTA ELIT. ELET.	(210)-333/000	(210)-3233800	_		_	~	-		_
EUROCORP SECURITIES S.A. 14, SQ.FILIKIS ETAIRIAS ATHINA +30 2107263500 210-7263666 EUROTRUST BROKERAGE S.A. 113, SEVASTOUPOLEOS ATHINA +30 2103363100 +30 210-3238334 EUROXX SECURITIES S.A. 2 2 2 2 2 2 2 2 2 2 2 2 2 2 2 2 2 2 2		20.240270200	210 2720224	а		а	a	а		а
14, SQ.FILIKIS ETAIRIAS ATHINA		+30 2103/20000	210-3/20001							
EUROTRUST BROKERAGE S.A. 113, SEVASTOUPOLEOS ATHINA +30 2103363100 +30 210-3238334 EUROXX SECURITIES S.A. 2 2 2 2 2 2 2 2 2 2 2 2 2 2 2 2 2 2 2				а			а			а
113, SEVASTOUPOLEOS ATHINA		+30 2107263500	210-7263666							
EUROXX SECURITIES S.A. a a a a a a a a a case a ca				а						
7, PALAIOLOGOU CHALANDRI (210)-6879400 (210)-6879401 G.A. PERVANAS SECURITIES-INVESTMENT SERVICES CO S.A. 7-9, SOFOKLEOUS ATHINA +30 2103727200 210-3210-291 GLOBAL CAPITAL SECURITIES AND FINANCIAL SERVICES LTD a a	113, SEVASTOUPOLEOS ATHINA	+30 2103363100	+30 210-3238334							
G.A. PERVANAS SECURITIES-INVESTMENT SERVICES CO S.A. 7-9, SOFOKLEOUS ATHINA +30 2103727200 210-3210-291 GLOBAL CAPITAL SECURITIES AND FINANCIAL SERVICES LTD a a				а		а	а	а		а
7-9, SOFOKLEOUS ATHINA +30 2103727200 210-3210-291 GLOBAL CAPITAL SECURITIES AND FINANCIAL SERVICES LTD a a	7, PALAIOLOGOU CHALANDRI	(210)-6879400	(210)-6879401							
GLOBAL CAPITAL SECURITIES AND FINANCIAL SERVICES LTD a a	G.A. PERVANAS SECURITIES-INVESTMENT SERVICES CO S.A.			а						
	7-9, SOFOKLEOUS ATHINA	+30 2103727200	210-3210-291							
, AVE. ARCHIEPISKOPOU MAKARIOU NICOSIA +357 22710710 357 22339332	GLOBAL CAPITAL SECURITIES AND FINANCIAL SERVICES LTD			а	а					
	, AVE. ARCHIEPISKOPOU MAKARIOU NICOSIA	+357 22710710	357 22339332							

Athex & ATHEXClear Members List

Member Name				Stock Market		Derivat	ives Market	ATHE	XClear Member
Address	Phone	Fax	Market Member	Remote Member	Market Maker	Proprietary	Market Maker	General Clearing	Direct Clearing
GUARDIAN TRUST SECURITIES S.A			а			а		Cicumg	olcumg
31, ERMOU ATHINA	+30 2103378700	210-3220498							
HELLENIC BANK (INVESTMENTS) LTD			а	а					
AVE.KYRIAKOU MATSI 31 - PO BOX 24747 NICOSIA	+357 22500100	357 22500110							
HELLENICAMERICAN SEC. S.A.			а		а	а			а
7, andrea Papandreou Athina	+30 2103311100	+30 210-3215968							
HSBC BANK PLC								а	
09-111, AVE. MESOGION ATHINA	+30 2106960000	210-6928000							
NDEX SECURITIES S.A.			а						
, DRAGATSANIOU ATHINA	+30 2103213920	+30 210-3213216							
NTERFINBROK CORPORATION S.A.									а
, STR.CALARASI NR. CONSTANTA	+40 241639071	0241-547829							
NVESTMENT BANK OF GREECE S.A.			а		а	а	а	а	
2 , EGIALIAS & PARADISOU MAROUSI	+30 2108173111	+30 210-6896325							
. CHR. MAVRIKIS SECURITIES S.A.	. 20 210221/720	210 22177/7	а						
, SOFOKLEOUS ATHINA	+30 2103216730	210-3217767	9			9			
APPA SECURITIES S.A. 5, VALAORITOU ATHINA	+30 2103678600	+30 210-3641002	а			а			
ARAMANOF SECURITIES-INV. SERVICES S.A.	T3U Z 1U30 / 80UU	+30 2 IU-304 IUUZ	а			а			
, SQ. AGION THEODORON ATHINA	+30 2103212947	+30 210-3217088	-			-			
AIKI FINANCIAL SERVICES LTD	.30 2 1032 12747	. 33 210 3217000		а					
6, AVE. VYRONOS NICOSIA	357 22367367	357 22718567							
EON DEPOLAS SECURITIES S.A.			а		а	а			
, CHRISTOU LADA ATHINA	+30 2103213276	+30 210-3211618							
IAGNA TRUST SECURITIES S.A			а						
GEORGE ATHINA	+30 2103800820	210-3220910							
EGA EQUITY SECURITIES-FINANCIAL SERVICES LTD			а	а		а			
2-44, AVE. GRIVA DIGENI NICOSIA	+357 22711711	357 22711811							
ERIT SECURITIES S.A			а		а	а			а
GEORGIOU SOURI ATHINA	+30 2103671890	210-3671830							
IIDAS BROKERAGE S.A.			а		а				
, SOFOKLEOUS ATHINA	+30 2141008800	+30 210-3253205							
I. CHRYSSOCHOIDIS STOCK BROKERAGE I.S.S.A.			а			а			а
-9, SOFOKLEOUS ATHINA	+30 2103213913	+30 210-3216115							
ATIONAL BANK OF GREECE S.A.			а			а		а	
8, AKADIMIAS STR. ATHINA	(210)-3328817	(210)-3328678							
6, AIOLOU STR. ATHINA	(210)-3341000	(210)-3228187							
ATIONAL SECURITIES S.A			а		а	а	а		
1, MICHALAKOPOULOU ATHINA	+30 2107720000	+30 210-7720002							
UNTIUS SECURITIES S.A	00.0400050500	00040 0054044	а						
DRAGATSANIOU ATHINA	+30 2103350599	+30210-3254846	_	_					
NE PLUS CAPITAL LIMITED 75 PRODROMOU AVENUE, ONEWORLD PARKVIEW HOUSE, 3R	D EL OOD \$11222272740		а	а		а			
75 PRODROMOU AVENUE, ONEWORLD PARKVIEW HOUSE, 3R ANTELAKIS SECURITIES S.A.	DILOURNIMIZZO/3/00		а			a			
7, ETHNIKIS ANTISTASIS B CHALANDRI	+30 2106965000	210-6929550	a			a			
EGASUS BROKERAGE FIRM S.A	130 2100703000	210 0727000	а			а			
7 , VALAORITOU & AMERIKIS ATHINA	+30 2103670700	+30 210-3670760							
IRAEUS BANK S.A.			а			а		а	
, AMERIKIS STR. ATHINA	(210)-3335000	(210)-3335079							
AMERIKIS STR ATHINA	(210)-3335918	(210)-3254207							
IRAEUS SECURITIES S.A.	, ,, ,,,,,,,,,,,,,,,,,,,,,,,,,,,,,,,,,,	, ,,,,,,,,,,,,,,,,,,,,,,,,,,,,,,,,,,,,,	а		а	а	а		а
KORAI ATHINA	+30 2103354100	210-3354170							
RELIUM SECURITIES-INVESTMENT SERVICES S.A.			а			а			
, DAVAKI & KIFISIAS AVE. ATHINA	+30 2103677000	+30 210-6926403							
ROCHOICE SECURITIES LTD			а	а					
7, SPYROY KYPRIANOY NICOSIA	+357-24-661192	+357-24-662464							
HARELINK SECURITIES-FINANCIAL SERVICES LTD			а	а		а			
, THEOTOKI MEGARO ELLINA NICOSIA	+357 22554200	+357 22750852							
OCIETE GENERALE S.A.			а	а		а			
17 COURS VALMY 92987 PUTEAUX - LA DEFENSE PARIS	+33 157290504	+33142138697							
OLIDUS SECURITIES S.A			а			а			а
4, LOUIZIS RIANCOUR ATHINA	+30 2106900600	210-6985421							

Daily Official List

Section 6: Additional Infos

Year: 137 Trading Day No: 38
Thursday, 25 February, 2016

Athex & ATHEXClear Members List

Member Name				Stock Market		Derivat	ives Market	ATHE	XClear Member
Address	Phone	Fax	Market Member	Remote Member	Market Maker	Proprietary	Market Maker	General Clearing	Direct Clearing
SSIF BROKER SA								_	а
119 , CALEA MOTILOR NAPOCA	+40 364401709	0040364401710							
SSIF VIENNA INVESTMENT TRUST S.A.									а
, 4 SPLAIUL UNIRII, BUILDING B3 BUCHAREST	+40 212074880	004 021 207 48 98							
ST. EM. LAVRENTAKIS SECURITIES S.A.			а			а			
7-9, SOFOKLEOUS ATHINA	+30 2103213336	+30 210-3246572							
THE CYPRUS INVESTMENT & SECURITIES CORPORATION LTD			а	а					
154 , LIMASSOL AVENUE, STROVOLOS NICOSIA	+357 22121700	357 22338800							
UBS LIMITED			а	а					
1 , FINSBURY AVENUE LONDON	+44 2075687135								

Daily Official ListYear: 137 Trading Day No: 38Section 6: Additional InfosThursday, 25 February, 2016

List of Stocks under Market Making operations

Securities	Stock Category
Market Maker	Start Market Making
CYPRUS POPULAR BANK (CR)	Suspension Status
PIRAEUS SECURITIES S.A.	02/02/2013
(IOHALCO (CB)	Suspension Status
ALPHA FINANCE INVESTMENT SERVICES S.A.	11/02/2013
EUROBANK SECURITIES INVESTMENT FIRM S.A	20/01/2013
MERIT SECURITIES S.A	13/12/2012
ILPHA BANK (CR)	Main Market
EUROBANK SECURITIES INVESTMENT FIRM S.A	24/10/2012
HELLENICAMERICAN SEC. S.A.	25/07/2014
INVESTMENT BANK OF GREECE S.A.	08/01/2013
LEON DEPOLAS SECURITIES S.A.	04/01/2016
MERIT SECURITIES S.A	03/09/2013
MIDAS BROKERAGE S.A.	11/01/2006
NATIONAL SECURITIES S.A	15/01/2013
PIRAEUS SECURITIES S.A.	28/05/2013
LUMIL (CR)	Main Market
BETA SECURITIES S.A.	18/07/2013
TTICA BANK S.A. (CR)	Main Market
BETA SECURITIES S.A.	02/06/2014
EUROBANK SECURITIES INVESTMENT FIRM S.A	25/07/2014
BANK OF CYPRUS (CR)	Main Market
EUROBANK SECURITIES INVESTMENT FIRM S.A	23/03/2015
NATIONAL SECURITIES S.A	22/06/2015
YTE COMPUTER SA (CR)	Main Market
MERIT SECURITIES S.A	04/08/2013
C HBC AG (CR)	Main Market
EUROBANK SECURITIES INVESTMENT FIRM S.A	23/10/2013
NATIONAL SECURITIES S.A	29/04/2013
PIRAEUS SECURITIES S.A.	04/05/2015
LLAKTOR (CR)	Main Market
EUROBANK SECURITIES INVESTMENT FIRM S.A	01/06/2013
INVESTMENT BANK OF GREECE S.A.	02/01/2013
NATIONAL SECURITIES S.A	25/06/2013
LTON SA (CR)	Main Market
BETA SECURITIES S.A.	03/09/2013
UROBANK ERGASIAS (CR)	Main Market
ALPHA FINANCE INVESTMENT SERVICES S.A. EUROBANK SECURITIES INVESTMENT FIRM S.A	08/01/2013
	01/06/2013
HELLENICAMERICAN SEC. S.A. INVESTMENT BANK OF GREECE S.A.	25/07/2014 08/01/2013
MIDAS BROKERAGE S.A.	07/01/2016
PIRAEUS SECURITIES S.A.	28/09/2013
UROCONSULTANTS S.A. (CR) EUROBANK SECURITIES INVESTMENT FIRM S.A	Main Market 22/07/2014
OLLI FOLLIE (CR)	22/07/2014 Main Market
NATIONAL SECURITIES S.A	17/02/2014
PIRAEUS SECURITIES S.A.	17/02/2014 04/05/2015
OURLIS (CR)	04/05/2015 Main Market
HELLENICAMERICAN SEC. S.A.	маіп магкет 14/09/2005
RIGOGLASS SA (CR)	Main Market
EUROBANK SECURITIES INVESTMENT FIRM S.A	27/10/2014
EK TERNA (CR)	27710/2014 Main Market
HELLENICAMERICAN SEC. S.A.	07/09/2015
INVESTMENT BANK OF GREECE S.A.	02/01/2013
IR. SARANTIS SA (CR)	Main Market
BETA SECURITIES S.A.	14/05/2013
ELLENIC EXCHANGES-A.S.E. (CR)	Main Market
EUROBANK SECURITIES INVESTMENT FIRM S.A	01/06/2013
HELLENICAMERICAN SEC. S.A.	01/09/2014
INVESTMENT BANK OF GREECE S.A.	02/01/2013
NATIONAL SECURITIES S.A	25/06/2013
PIRAEUS SECURITIES S.A.	25/06/2013
ELLENIC PETROLEUM (CR)	04/05/2015 Main Market
	Main Market 14/09/2015
HELLENICAMERICAN SEC. S.A. ITRACOM HOLDINGS (CR)	14/09/2015 Main Market
ATTACONT HOLDINGS (CR)	Main warket

Daily Official ListYear: 137 Trading Day No: 38Section 6: Additional InfosThursday, 25 February, 2016

List of Stocks under Market Making operations

Securities	Stock Category
Market Maker	Start Market Making
INTRALOT (CR)	Main Market
EUROBANK SECURITIES INVESTMENT FIRM S.A	01/06/2013
INVESTMENT BANK OF GREECE S.A.	02/01/2013
PIRAEUS SECURITIES S.A.	28/09/2013
& P - AVAX SA (CR)	Main Market
EUROBANK SECURITIES INVESTMENT FIRM S.A	14/12/2015
(LOUKINAS - LAPPAS SA (CR)	Main Market
BETA SECURITIES S.A.	22/09/2014
AMDA DEVELOPMENT SA (CR)	Main Market
EUROBANK SECURITIES INVESTMENT FIRM S.A	08/12/2014
IARFIN INVESTMENT GROUP (CR)	Main Market
EUROBANK SECURITIES INVESTMENT FIRM S.A	23/03/2015
HELLENICAMERICAN SEC. S.A.	25/07/2014
PIRAEUS SECURITIES S.A.	02/02/2013
ILS MULTIMEDIA SA (CR)	Main Market
HELLENICAMERICAN SEC. S.A.	07/12/2015
IOTOR OIL (CR)	Main Market
EUROBANK SECURITIES INVESTMENT FIRM S.A	23/10/2012
HELLENICAMERICAN SEC. S.A.	01/09/2014
NATIONAL SECURITIES S.A	17/02/2014
PIRAEUS SECURITIES S.A.	04/05/2015
YTILINEOS HOLDINGS (CR)	Main Market
HELLENICAMERICAN SEC. S.A.	25/07/2014
INVESTMENT BANK OF GREECE S.A.	02/01/2013
NATIONAL SECURITIES S.A	25/06/2013
PIRAEUS SECURITIES S.A.	04/05/2015
ATIONAL BANK (CR)	Main Market
ALPHA FINANCE INVESTMENT SERVICES S.A.	08/01/2013
EUROBANK SECURITIES INVESTMENT FIRM S.A	24/10/2012
HELLENICAMERICAN SEC. S.A.	25/07/2014
INVESTMENT BANK OF GREECE S.A.	08/01/2013
LEON DEPOLAS SECURITIES S.A.	20/04/2015
MERIT SECURITIES S.A	03/09/2013
MIDAS BROKERAGE S.A.	07/01/2016
NATIONAL SECURITIES S.A	28/02/2013
PIRAEUS SECURITIES S.A.	08/09/2013
PAP (CR)	Main Market
ALPHA FINANCE INVESTMENT SERVICES S.A.	08/01/2013
EUROBANK SECURITIES INVESTMENT FIRM S.A	24/10/2012
HELLENICAMERICAN SEC. S.A.	25/07/2014
INVESTMENT BANK OF GREECE S.A.	08/01/2013
NATIONAL SECURITIES S.A	15/01/2013
PIRAEUS SECURITIES S.A. TE (CR)	04/05/2015 Main Market
	08/01/2013
ALPHA FINANCE INVESTMENT SERVICES S.A.	
EUROBANK SECURITIES INVESTMENT FIRM S.A	24/10/2012 25/07/2014
HELLENICAMERICAN SEC. S.A.	
INVESTMENT BANK OF GREECE S.A. LEON DEPOLAS SECURITIES S.A.	08/01/2013 20/04/2015
	20/04/2015
MIDAS BROKERAGE S.A. NATIONAL SECURITIES S.A.	01/10/2015 01/12/2012
NATIONAL SECURITIES S.A	
PIRAEUS SECURITIES S.A.	08/09/2013
APOUTSANIS (CR)	Main Market
BETA SECURITIES S.A.	25/11/2013
ETROPOULOS PETROS (CR)	Main Market
BETA SECURITIES S.A.	28/05/2013
RAEUS BANK (CR)	Main Market
EUROBANK SECURITIES INVESTMENT FIRM S.A	23/10/2012
HELLENICAMERICAN SEC. S.A.	25/07/2014
INVESTMENT BANK OF GREECE S.A.	08/01/2013
MERIT SECURITIES S.A	16/09/2013
MIDAS BROKERAGE S.A.	11/01/2016
NATIONAL SECURITIES S.A	02/06/2013
PIRAEUS SECURITIES S.A.	16/02/2013
LAISIO COMPUTERS SA (CR)	Main Market
EAISIO COMPUTERS SA (CR)	
BETA SECURITIES S.A.	05/05/2014

Daily Official ListYear: 137 Trading Day No: 38Section 6: Additional InfosThursday, 25 February, 2016

List of Stocks under Market Making operations

Securities	Stock Category
Market Maker	Start Market Making
PPC (CR)	Main Market
ALPHA FINANCE INVESTMENT SERVICES S.A.	08/01/2013
EUROBANK SECURITIES INVESTMENT FIRM S.A	23/10/2012
HELLENICAMERICAN SEC. S.A.	01/09/2014
INVESTMENT BANK OF GREECE S.A.	08/01/2013
NATIONAL SECURITIES S.A	26/03/2013
PIRAEUS SECURITIES S.A.	28/09/2013
QUALITY & RELIABILITY SA (CR)	Main Market
BETA SECURITIES S.A.	20/08/2014
S.KANAKIS SA (CR)	Main Market
BETA SECURITIES S.A.	01/10/2013
TITAN CEMENT (CR)	Main Market
EUROBANK SECURITIES INVESTMENT FIRM S.A	23/10/2012
NATIONAL SECURITIES S.A	17/02/2014
PIRAEUS SECURITIES S.A.	04/05/2015
VIOHALCO SA/NV (CB)	Main Market
ALPHA FINANCE INVESTMENT SERVICES S.A.	17/02/2014
MERIT SECURITIES S.A	17/03/2014

Daily Official List

Year: 137 Trading Day No: 38
Section 7: Index Futures

Thursday, 25 February, 2016

	Underlyi	ng Asset										Derivatives Market				OW Trades Volume			
Price max	Price min	Closing price	e change	Delivery Month	Open price F	Price max	Price min	Last price (Closing price	Last Bid	Last Ask	Settlement price	Life	high	Life low	Trades	Volume	Open Interest	
FTSE/Atl	nex Larg	е Сар																(Trade Unit: 1 Index Point x 5€, Cash Settlement)	
129.44	126.07	129.11	2.41%	March 2016	126.25	130.00	125.75	128.00	128.00			128.50		170.50		339	2,745	12,716	
				April 2016	126.50	129.50	126.50	128.00	128.00			129.00		133.50		17	569	1,331	
				May 2016					126.75										
				June 2016					126.75										
				September 2016					127.50										
				December 2016					128.25										

Thursday, 25 February, 2016

					vatives Market	Deri									Asset	Jnderlyin	
Open Interest	Volume	Trades	e low	Life high Life	Settlement price	Last Ask	Last Bid	ing price	st price Closi	rice min Las	rice max P	Open price P	Delivery Month	change	osing price	Price min C	Price max
(Contract Size: 100 Securities, Physical Del																ANK (CR)	ALPHA I
10,850	7,577	368		2.64	1.35			1.32	1.32	1.26	1.36	1.28	March 2016	4.76%	1.32	1.26	1.36
209				2.68	1.38			1.27					June 2016				
								1.27					September 2016				
								1.28					December 2016				
(Contract Size: 100 Securities, Physical Del																AG (CR)	СС НВС
132	5	1		21.55	17.63			17.63	17.63	17.63	17.63	17.63	March 2016	-1.12%	17.62	17.62	17.95
								17.93					June 2016				
								18.02					September 2016				
								18.11					December 2016				
(Contract Size: 100 Securities, Physical Del														(CR)	RKS SA	PIPEWO	CORINT
621				1.08	0.743			0.740					March 2016	-0.41%	0.736	0.692	0.738
								0.744					June 2016				
								0.747					September 2016				
								0.751					December 2016				
(Contract Size: 100 Securities, Physical Del																R (CR)	ELLAKT
1,385	75	18		1.87	1.04			1.13	1.13	1.11	1.19	1.16	March 2016	-5.13%	1.11	1.11	1.21
120				1.27	1.01			1.18					June 2016				
								1.18					September 2016				
								1.19					December 2016				
(Contract Size: 100 Securities, Physical Del														R)	SIAS (CI	NK ERGA	EUROB/
17,726	3,996	226		1.14	0.408			0.409	0.409	0.388	0.419	0.395	March 2016	6.00%	0.406	0.387	0.421
250				1.16	0.413			0.385					June 2016				
								0.387					September 2016				
								0.389					December 2016				
(Contract Size: 100 Securities, Physical Del																A. (CR)	EYDAP :
345	63	20		5.18	3.83			3.75	3.75	3.65	3.76	3.72	March 2016	1.60%	3.80	3.65	3.80
								3.76					June 2016				
								3.78					September 2016				
								3.80					December 2016				
(Contract Size: 100 Securities, Physical Del																LLIE (CR)	FOLLI F
288	17	9		18.54	14.39			14.50	14.50	14.05	14.50	14.07	March 2016	3.57%	14.50	14.09	14.60
				15.38	15.12			14.09					June 2016				
								14.16					September 2016				
								14.23					December 2016				
(Contract Size: 100 Securities, Physical Del															CR)	ASS SA	FRIGOG
1,235	200	72		1.98	0.700			0.707	0.707	0.606	0.776	0.775	March 2016	-15.11%	0.674	0.599	0.810
-								0.799					June 2016				
								0.803					September 2016				
								0.807					December 2016				

Hellenic Exchanges – Athens Stock Exchange S.A.
Strategic Communication & Market Analysis Division - Market Analysis Department

Section 7, 1/4

Thursday, 25 February, 2016

						vatives Market	Deriv									Asset	Underlyin	
Open Interest	olume	Vo	Trades	Life low	Life high I	Settlement price	Last Ask	Last Bid	ng price	st price Clos	Price min Las	rice max F	Open price P	Delivery Month	change	osing price	Price min (Price max
(Contract Size: 100 Securities, Physical De																	NA (CR)	GEK TE
7,568	7		4		1.63	1.18			1.16	1.16	1.14	1.16	1.14	March 2016	0.86%	1.17	1.13	1.18
26					1.35	1.16			1.17					June 2016				
									1.17					September 2016				
									1.18					December 2016				
(Contract Size: 100 Securities, Physical De															R)	TIES (C	A PROPE	GRIVAL
65	11		3		8.14	7.17			7.19	7.19	7.19	7.29	7.29	March 2016	-0.96%	7.25	7.18	7.40
									7.37					June 2016				
									7.40					September 2016				
									7.44					December 2016				
(Contract Size: 100 Securities, Physical De															.S.E. (CR)	NGES-A	С ЕХСНА	HELLEN
595	28		17		5.61	4.37			4.34	4.34	4.21	4.34	4.21	March 2016	3.82%	4.35	4.23	4.36
47					4.64	4.35			4.22					June 2016				
									4.24					September 2016				
									4.26					December 2016				
(Contract Size: 100 Securities, Physical De															CR)	EUM (C	C PETRO	HELLEN
4,759	187		87		4.42	3.55			3.56	3.56	3.41	3.56	3.46	March 2016	4.71%	3.56	3.40	3.57
<u></u>									3.42					June 2016				
									3.44					September 2016				
									3.46					December 2016				
(Contract Size: 100 Securities, Physical De																	T (CR)	NTRAL
245	8		3		1.23	1.17			1.14	1.14	1.13	1.14	1.13	March 2016	2.66%	1.16	1.12	1.17
									1.14					June 2016				
									1.14					September 2016				
									1.15					December 2016				
(Contract Size: 100 Securities, Physical De																	SA (CR)	JUMBO
650	155		69		10.42	10.29			10.10	10.10	10.03	10.42	10.37	March 2016	0.20%	10.10	10.05	10.50
									10.14					June 2016				
									10.19					September 2016				
			-						10.25					December 2016				
(Contract Size: 100 Securities, Physical De															OUP (CR)	NT GRO	NVESTM	MARFIN
35,084	1,763		65		0.087	0.070			0.069	0.069	0.062	0.072	0.062	March 2016	13.12%	0.069	0.062	0.072
									0.061					June 2016				
									0.062					September 2016				
									0.062					December 2016				
(Contract Size: 100 Securities, Physical De																	CR)	ЛЕТКА
347	4		4		7.98	6.36			6.36	6.36	6.29	6.36	6.35	March 2016	1.11%	6.40	6.24	6.42
									6.37					June 2016				
									6.40					September 2016				
									6.43					December 2016				

Hellenic Exchanges – Athens Stock Exchange S.A.
Strategic Communication & Market Analysis Division - Market Analysis Department

Section 7, 2/4

Thursday, 25 February, 2016

					vatives Market	Deri									Asset	Jnderlyin	
Open Interest	Volume	Trades	e low	Life high Life lo	Settlement price	Last Ask	Last Bid	ing price	st price Clos	Price min Las	rice max F	Open price Pr	Delivery Month	e change	osing price	Price min C	Price max
(Contract Size: 100 Securities, Physical Deli																OIL (CR)	MOTOR
454	35	10		10.78	9.23			9.23	9.23	9.23	9.33	9.28	March 2016	0.00%	9.20	9.02	9.36
								9.26					June 2016				
								9.30					September 2016				
								9.35					December 2016				
(Contract Size: 100 Securities, Physical Deli														CR)	INGS (C	OS HOLE	MYTILIN
5,525	90	33		4.20	2.96			2.97	2.97	2.89	2.97	2.92	March 2016	2.43%	2.95	2.88	2.96
-				3.14	2.85			2.90					June 2016				
								2.91					September 2016				
								2.93					December 2016				
(Contract Size: 100 Securities, Physical Deli															CR)	L BANK (NATION
60,809	6,900	238		0.551	0.161			0.164	0.164	0.152	0.165	0.152	March 2016	7.14%	0.165	0.155	0.165
362				0.346	0.162			0.155					June 2016				
								0.156					September 2016				
								0.157					December 2016				
(Contract Size: 100 Securities, Physical Deli																R)	OPAP (C
2,496	329	83		8.72	5.93			5.94	5.94	5.83	6.02	5.84	March 2016	1.54%	5.94	5.84	6.01
2				7.25	5.98			5.89					June 2016				
								5.92					September 2016				
								5.95					December 2016				
(Contract Size: 100 Securities, Physical Deli																	OTE (CR
4,609	1,673	331		9.34	7.32			7.46	7.46	6.83	7.48	6.99	March 2016	8.55%	7.49	6.75	7.49
66				7.96	7.39			6.94					June 2016				
								6.98					September 2016				
								7.01					December 2016				
(Contract Size: 100 Securities, Physical Deli																4. (CR)	P.P.A. S
365	27	8		15.50	10.53			10.73	10.73	10.56	10.73	10.69	March 2016	-0.28%	10.71	10.52	10.76
29				14.75	10.48			10.81					June 2016				
								10.86					September 2016				
								10.92					December 2016				
(Contract Size: 100 Securities, Physical Deli															R)	BANK (C	PIRAEU:
30,908	13,213	299		0.312	0.122			0.121	0.121	0.118	0.128	0.118	March 2016	0.82%	0.123	0.119	0.128
166				0.303	0.124			0.123					June 2016				
								0.123					September 2016				
								0.124					December 2016				
(Contract Size: 100 Securities, Physical Deli																	PPC (CR
5,435	920	232		5.53	2.72			2.70	2.70	2.68	2.77	2.70	March 2016	0.37%	2.70	2.67	2.80
11	2	2		3.10	2.79			2.79	2.79	2.79	2.85	2.85	June 2016				
								2.72					September 2016				
								2.73					December 2016				

Hellenic Exchanges – Athens Stock Exchange S.A.
Strategic Communication & Market Analysis Division - Market Analysis Department

Section 7, 3/4

Thursday, 25 February, 2016

Underlying Asset									Deriv	atives Market					
Price max Price min Closing price	change	Delivery Month	Open price Pr	rice max	Price min La	st price Clos	sing price	Last Bid	Last Ask	Settlement price	Life high	Life low	Trades	Volume	Open Interest
ERNA ENERGY (CR)															(Contract Size: 100 Securities, Physical Delivery)
2.12 2.06 2.11	1.44%	March 2016	2.10	2.10	2.10	2.10	2.10			2.16	2.55		1	1	1,157
		June 2016					2.09								
		September 2016					2.10								
		December 2016					2.11	***		***					
TITAN CEMENT (CR)															(Contract Size: 100 Securities, Physical Delivery)
15.67 15.27 15.64	1.89%	March 2016	15.44	15.60	15.33	15.45	15.45			15.44	21.29		8	24	502
		June 2016					15.45			15.35	17.87				
		September 2016					15.52								
		December 2016					15.60								<u></u> .
IOHALCO SA/NV (CB)															(Contract Size: 100 Securities, Physical Delivery)
1.02 0.970 0.995	-0.30%	March 2016	1.01	1.01	0.988	1.00	1.00			1.00	1.95		17	38	1,011
		June 2016					1.00			***					
		September 2016					1.01								
		December 2016					1.01								

Thursday, 25 February, 2016

FTSE/Athex Large Cap

(Trade Unit: 1 Index Point x 5€ - Excercise Style: European, Cash Settlement)

							C	all Optio	IIIS			1 004 /			011 11 11					1 004/				Put O	puoris		0047			0, 11, 11	
					h 2016						_ •	I 2016			Other Months					h 2016						April				Other Months	-
cerise ice	Open price	Price max	Price min	price	Closing price	Volume	Open Interest	Open price	max	Price min	price	Closing price	Volume	Open Interest	Volume Open Interest	Open price	Price max	Price min	Last price	Closing price	Volume	Open Interest	Open price	max	Price min	Last price	Closing price	Volume	Open Interest	Volume Open Interest	Exc
90	0.00	0.00	0.00	-	35.00	-	-	0.00	0.00	0.00	-	35.25	-	-		0.00	0.00	0.00	-	0.01	-		0.00	0.00	0.00	-	0.12	-	-		
95	0.00	0.00	0.00	-	30.00	-	-	0.00	0.00	0.00	-	30.50	-	-		0.00	0.00	0.00	-	0.05	-	-	0.00	0.00	0.00	-	0.29	-	-		
100	0.00	0.00	0.00	-	25.00	-	-	0.00	0.00	0.00	-	25.75	-	-		0.00	0.00	0.00	-	0.15	-	-	0.00	0.00	0.00	-	0.64	-	-		
105	0.00	0.00	0.00	-	20.50	-	348	0.00	0.00	0.00	-	21.50	-	-		0.00	0.00	0.00	-	0.42	-	-	0.00	0.00	0.00	-	1.20		-		
110	0.00	0.00	0.00	-	16.00	-	1	0.00	0.00	0.00	-	17.50	-	30		0.00	0.00	0.00	-	0.99	-	-	0.00	0.00	0.00	-	2.20		-		
115	0.00	0.00	0.00	-	12.00	-	3	0.00	0.00	0.00	-	13.75	-	12		0.00	0.00	0.00	-	2.00	-	1	0.00	0.00	0.00	-	3.60		-		
120	9.30	11.25	9.30	11.25	11.25	3	201	0.00	0.00	0.00	-	10.75	-	-		9.30	11.25	0.00	-	3.60	-	13	0.00	0.00	0.00	-	5.40	-	-		
125	0.00	0.00	0.00		5.90		3	0.00	0.00	0.00	-	8.10	-	-		0.00	0.00	0.00	-	5.90		133	0.00	0.00	0.00		7.80		-		
130	4.00	5.00	3.80	5.00	5.00	129	796	0.00	0.00	0.00	-	5.90	-	-		4.00	5.00	6.00	6.00	6.00	40	52	8.80	8.80	8.80	8.80	8.80	30	30		
135	0.00	0.00	0.00	-	2.40	-	3	0.00	0.00	0.00	-	4.30		-		0.00	0.00	0.00	-	12.50		20	0.00	0.00	0.00	-	14.00	-	-		
140	0.00	0.00	0.00	-	1.40		745	0.00	0.00	0.00		3.00				0.00	0.00	0.00	-	16.50		1	0.00	0.00	0.00		17.75		-		
145	0.00	0.00	0.00	-	0.80	-	537	0.00	0.00	0.00	-	2.10	-	-		0.00	0.00	0.00	-	20.75	-	-	0.00	0.00	0.00	-	21.75		-		
150	0.00	0.00	0.00		0.44	-	171	0.00	0.00	0.00	-	1.40	-	50		0.00	0.00	0.00		25.50		3	0.00	0.00	0.00		26.00		-		
155	0.00	0.00	0.00	-	0.23	-	2	0.00	0.00	0.00	-	0.93	-	-		0.00	0.00	0.00	-	30.25	-	1	0.00	0.00	0.00	-	30.50	-	-		
60	0.00	0.00	0.00		0.11	-	3	0.00	0.00	0.00	-	0.61	-	-		0.00	0.00	0.00	-	35.00	-	-	0.00	0.00	0.00	-	35.25	-	-		
165	0.00	0.00	0.00		0.06	-	6	0.00	0.00	0.00	-	0.39	-	-		0.00	0.00	0.00	-	40.00		-	0.00	0.00	0.00		40.00	-	-		
170	0.00	0.00	0.00	-	0.03	-	10	0.00	0.00	0.00	-	0.25	-	-		0.00	0.00	0.00	-	45.00	-		0.00	0.00	0.00	-	44.75	-	-		
175	0.00	0.00	0.00	-	0.01	-	-	0.00	0.00	0.00	-	0.15	-	-		0.00	0.00	0.00	-	50.00	-	-	0.00	0.00	0.00	-	49.75	-	-		
180	0.00	0.00	0.00		0.01		-	0.00	0.00	0.00	-	0.09		-		0.00	0.00	0.00	-	55.00		5	0.00	0.00	0.00		54.50		-		
185	0.00	0.00	0.00	-	0.01		-	0.00	0.00	0.00	-	0.06	-	-		0.00	0.00	0.00	-	60.00		-	0.00	0.00	0.00	-	59.50		-		
190	0.00	0.00	0.00		0.01		-				-	-		-		0.00	0.00	0.00		65.00		-					-		-		
195	0.00	0.00	0.00		0.01	-	-	-			-	-	-	-		0.00	0.00	0.00	-	70.00	-	-	-	-			-		-		
200	0.00	0.00	0.00		0.01	-	11				-					0.00	0.00	0.00		75.00		187									
205	0.00	0.00	0.00	-	0.01		-	-		-	-	-	-	-		0.00	0.00	0.00	-	80.00		-	-	-	-	-	-		-		
210	0.00	0.00	0.00		0.01		-				-	-		-		0.00	0.00	0.00		85.00		-					-		-		
215	0.00	0.00	0.00	-	0.01	-	-	-		-	-		-	-		0.00	0.00	0.00	-	90.00	-		-	-	-	-					
220	0.00	0.00	0.00		0.01	-					-		-	-		0.00	0.00	0.00		95.00							-				
225	0.00	0.00	0.00		0.01	-	-	-			-	-	-	-		0.00	0.00	0.00	-	100.00		-	-	-			-		-		
230	0.00	0.00	0.00	-	0.01											0.00	0.00	0.00	-	105.00											
235	0.00	0.00	0.00	-	0.03	-	-	-	-	-	-					0.00	0.00	0.00	-	110.00		-		-		-		-	-		
40	0.00	0.00	0.00	-	0.02							-				0.00	0.00	0.00	-	115.00									-		
45	0.00	0.00	0.00		0.01		-	-			-	-				0.00	0.00	0.00	-	120.00		-		-					-		
250	0.00	0.00	0.00		0.01											0.00	0.00	0.00		125.00									-		
255	0.00	0.00	0.00		0.01		-	-			-	-				0.00	0.00	0.00	-	130.00		-	-	-				-	-		
260	0.00	0.00	0.00		0.01							-				0.00	0.00	0.00		135.00		40		-					-		
265	0.00	0.00	0.00		0.01									-		0.00	0.00	0.00		140.00			-								

Daily Official List
Section 7: Index Options

Year: 137 Trading Day No: 38

Thursday, 25 February, 2016

FTSE/Athex Large Cap

(Trade Unit: 1 Index Point x 5€ - Excercise Style: European, Cash Settlement)

								Call Optio	ns																	Put Op	tions							
				Mar	:h 2016						April	2016			C	Other Mo	onths				Marc	h 2016						April	2016			Oth	ner Months	
Excerise Price	Open price	Price max	Price mi	n Last price	Closing p	rice Volume	Open Interest	Open price	Price max	Price min	Last price	Closing price	ce Volume	Open Inter	est Volu	ope me	en Interest	Open price	Price max	Price min	Last price	Closing price	Ce Volume	Open Interest	Open price	Price max	Price min	Last price	Closing pri	ice Volume	Open Interes	Volume	Open Interes	Excerise Price
	Totals:					132	2,840						0	92	0		0						40	456						30	30	0	0	
	Number	of Trade	s:				18							0		0								6							1		0	

Thursday, 25 February, 2016

ALPHA BANK (CR)

(Contract Size: 100 Securities, Excercise Style: American, Physical Delivery) Put Options

							(Call Optio	ns															Put O	ptions						
				March							April 2	2016			Other Months					n 2016						April 2				Other Months	
Excerise Price	Open price	Price max	Price min	Last price	Closing price	Volume	Open Interest	Open price	Price max	Price min	Last (price	Closing price	Volume Ope	n Interest	Volume Open Interest	Open price	Price max	Price min	Last price	Closing price	Volume	Open Interest	Open price	Price max	Price min	Last C price	losing price	Volume	Open Interest	Volume Open Interest	Exceris Price
0.100	0.000	0.000	0.000		1.16	-	-						-	-		0.000	0.000	0.000		0.001	-	-						-	-		0.00
0.200	0.000	0.000	0.000		1.06	-	-						-			0.000	0.000	0.000		0.001	-	-						-	-		0.00
0.300	0.000	0.000	0.000		0.960	-	-						-	-		0.000	0.000	0.000		0.001	-	-						-	-		0.00
0.400	0.000	0.000	0.000		0.861	-	-						-	-		0.000	0.000	0.000		0.001	-	-						-	-		0.00
0.500	0.000	0.000	0.000		0.761	-	-						-	-		0.000	0.000	0.000		0.001	-	-						-	-		0.00
0.600	0.000	0.000	0.000		0.661	-	-						-			0.000	0.000	0.000		0.001	-	-						-	-		0.00
0.700	0.000	0.000	0.000		0.561	-	-						-	-		0.000	0.000	0.000		0.001	-	-						-	-		0.00
0.800	0.000	0.000	0.000		0.462	-	-	0.000	0.000	0.000		0.471	-	-		0.000	0.000	0.000		0.001	-	-	0.000	0.000	0.000		0.009	-	-		0.00
0.850	0.000	0.000	0.000		0.414	-	-	0.000	0.000	0.000		0.427	-			0.000	0.000	0.000		0.003	-	-	0.000	0.000	0.000		0.015	-	-		0.00
0.900	0.000	0.000	0.000		0.367	-	-	0.000	0.000	0.000		0.384	-	-		0.000	0.000	0.000		0.006	-	-	0.000	0.000	0.000		0.022	-	-		0.00
0.950	0.000	0.000	0.000		0.322	-	-	0.000	0.000	0.000		0.344	-	-		0.000	0.000	0.000		0.011	-	-	0.000	0.000	0.000		0.032	-	-		0.01
1.000	0.000	0.000	0.000		0.279	-	-	0.000	0.000	0.000		0.307	-			0.000	0.000	0.000		0.018	-	-	0.000	0.000	0.000		0.044	-	-		0.01
1.100	0.000	0.000	0.000		0.202	-	-	0.000	0.000	0.000		0.240	-	-		0.000	0.000	0.000		0.041	-	-	0.000	0.000	0.000		0.077	-	-		0.0
1.200	0.000	0.000	0.000		0.140	-	-	0.000	0.000	0.000		0.184	-			0.000	0.000	0.000		0.079	-		0.000	0.000	0.000		0.121	-	-		0.0
1.300	0.000	0.000	0.000		0.093	-	10	0.000	0.000	0.000		0.139	-			0.000	0.000	0.000		0.132	-	-	0.000	0.000	0.000		0.176	-	-		0.0
1.400	0.000	0.000	0.000		0.059	-		0.000	0.000	0.000		0.103	-	-		0.000	0.000	0.000		0.198	-		0.000	0.000	0.000		0.240		-		0.01
1.500	0.000	0.000	0.000		0.036	-	-	0.000	0.000	0.000		0.075	-			0.000	0.000	0.000		0.274	-	-	0.000	0.000	0.000		0.311	-	-		0.0
1.600	0.000	0.000	0.000		0.021	-	20	0.000	0.000	0.000		0.055	-			0.000	0.000	0.000		0.360	-		0.000	0.000	0.000		0.391	-	-		0.0
1.700	0.000	0.000	0.000		0.012	-	-	0.000	0.000	0.000		0.040	-	-		0.000	0.000	0.000		0.451	-		0.000	0.000	0.000		0.476	-	-		0.0
1.800	0.000	0.000	0.000		0.007	-	2	0.000	0.000	0.000		0.028	-			0.000	0.000	0.000		0.545	-		0.000	0.000	0.000		0.564	-	-		0.0
1.900	0.000	0.000	0.000		0.004	-	-	0.000	0.000	0.000		0.020	-	-		0.000	0.000	0.000		0.643	-		0.000	0.000	0.000		0.657	-	-		0.01
2.000	0.000	0.000	0.000		0.002	-	-	0.000	0.000	0.000		0.014	-			0.000	0.000	0.000		0.741	-		0.000	0.000	0.000		0.751	-	-		0.02
2.200	0.000	0.000	0.000		0.001	-	50	0.000	0.000	0.000		0.007	-			0.000	0.000	0.000		0.940			0.000	0.000	0.000		0.944	-	-		0.02
2.400	0.000	0.000	0.000		0.001	-		0.000	0.000	0.000		0.003	-			0.000	0.000	0.000		1.14	-		0.000	0.000	0.000		1.14	-	-		0.02
2.600	0.000	0.000	0.000		0.001	-	-	0.000	0.000	0.000		0.002	-			0.000	0.000	0.000		1.34	-	-	0.000	0.000	0.000		1.34	-	-		0.02
2.800	0.000	0.000	0.000		0.002	-	•	0.000	0.000	0.000		0.001				0.000	0.000	0.000		1.54	-		0.000	0.000	0.000		1.54	-	-		0.02
3.000	0.000	0.000	0.000		0.001	-		0.000	0.000	0.000		0.001		-		0.000	0.000	0.000		1.74	-	-	0.000	0.000	0.000		1.74	-	-		0.03
3.200	0.000	0.000	0.000		0.001	-							-	-		0.000	0.000	0.000		1.94	-	-						-	-		0.03
3.400	0.000	0.000	0.000		0.001	-										0.000	0.000	0.000		2.14	-	-						-	-		0.03
3.600	0.000	0.000	0.000		0.001	-								-		0.000	0.000	0.000		2.34	-	-						-	-		0.03
	Totals:					0	82						0	0	0 0						0	0						0	0	0 0	-
	Number	of Trades:					0						0		0							0.00							0	0	

Year: 137 Trading Day No: 38 Thursday, 25 February, 2016

NATIONAL BANK (CR)

(Contract Size: 100 Securities, Excercise Style: American, Physical Delivery)

									Call Option	ons															Put 0	ptions						
				Ma	arch 201							April 201				Other Months				March							April 2				Other Months	
Excerise Price	Open price	Price		min Las pric	t Clos	ing price	Volume	Open Interest	Open price	Price max	Price min	Last Clo price	osing price	Volume	Open Interest	Volume Open Inter-	est Open price	Price max	Price min	Last (Closing price	Volume	Open Interest	Open price	Price max	Price min	Last (Closing price	Volume	Open Interest	Volume Open Interes	Excerise Price
0.050	0.000	0.00	0.00	00	(0.104	-	-	0.000	0.000	0.000		0.104	-	-		0.000	0.000	0.000		0.001	-	-	0.000	0.000	0.000		0.001	-	-		0.001
0.100	0.000	0.00	0.00	00	(0.056	-	-	0.000	0.000	0.000		0.058	-	-		0.000	0.000	0.000		0.002	-	-	0.000	0.000	0.000		0.004	-	-		0.001
0.150	0.000	0.00	0.00	00	(0.022	-	-	0.000	0.000	0.000		0.027	-	-		0.000	0.000	0.000		0.017	-	-	0.000	0.000	0.000		0.023	-	-		0.002
0.200	0.000	0.00	0.00	00	(0.007	-	-	0.000	0.000	0.000		0.011	-	-		0.000	0.000	0.000		0.052	-	-	0.000	0.000	0.000		0.057	-	-		0.002
0.250	0.000	0.00	0.00	00	(0.002	-	-	0.000	0.000	0.000		0.005	-	-		0.000	0.000	0.000		0.098		-	0.000	0.000	0.000		0.100	-	-		0.003
0.300	0.000	0.00	0.00	00	(0.001	-	-	0.000	0.000	0.000		0.002	-	-		0.000	0.000	0.000		0.146	-		0.000	0.000	0.000		0.147	-	-		0.003
0.350	0.000	0.00	0.00	00	(0.001	-	-	0.000	0.000	0.000		0.001	-	-		0.000	0.000	0.000		0.196	-	-	0.000	0.000	0.000		0.196	-	-		0.004
0.400	0.000	0.00	0.00	00	(0.001	-	-	0.000	0.000	0.000		0.001	-	-		0.000	0.000	0.000		0.246	-		0.000	0.000	0.000		0.246	-	-		0.004
0.450	0.000	0.00	0.00	00	(0.001	-	-	0.000	0.000	0.000		0.001	-	-		0.000	0.000	0.000		0.296	-	-	0.000	0.000	0.000		0.296	-	-		0.005
0.500	0.000	0.00	0.00	00	(0.001	-	-	0.000	0.000	0.000		0.001	-	-		0.000	0.000	0.000		0.346	-		0.000	0.000	0.000		0.346	-	-		0.005
0.550	0.000	0.00	0.00	00	(0.001	-	-						-	-		0.000	0.000	0.000		0.396	-	-						-	-		0.006
0.600	0.000	0.00	0.00	00	(0.001	-	-						-	-		0.000	0.000	0.000		0.446	•	-						-	-		0.006
0.700	0.000	0.00	0.00	00	(0.001	-	-						-	-		0.000	0.000	0.000		0.546	-							-	-		0.007
0.800	0.000	0.00	0.00	00	(0.004	-	-						-	-		0.000	0.000	0.000		0.646	•	-						-	-		0.008
0.900	0.000	0.00	0.00	00	(0.002	-	-						-	-		0.000	0.000	0.000		0.746	-	-						-	-		0.009
1.000			0.00			0.001	-	-						-	-				0.000		0.846	•	-						-	-		0.010
1.100			0.00			0.001	-	-						-	-				0.000		0.946	-	-						-	-		0.011
1.200			0.00			0.001	-	-						-	-				0.000		1.05	•	•						-	-		0.012
1.300	0.000	0.00	0.00	00		0.009	-	-						-	-				0.000		1.15	-							-	-		0.013
1.400			0.00			800.0	-	-						-	-				0.000		1.25	•	•						-	-		0.014
1.500			0.00			0.007	-	-						-	-				0.000		1.35	•	•						-	-		0.015
1.600	0.000	0.00	0.00	00	(0.006	-	-						-	-		0.000	0.000	0.000		1.45	•	-						-	-		0.016
	Totals:						0	0						0	0	0 0						0	0						0	0	0 0	
	Number (of Trade	es:					0							0	0							0.00							0	0	

0.000 0.000 0.000

0.000 0.000 0.000

0.000 0.000 0.000

Totals:

Number of Trades:

9.200 9.600

10.000

OPAP (CR)

Year: 137 Trading Day No: 38 Thursday, 25 February, 2016

(Contract Size: 100 Securities, Excercise Style: American, Physical Delivery)

Put Options

							_	un opno																p						
				Marc	h 2016						April 2016			Other Months				March	2016						April	2016			Other Months	
Excerise Price	Open price	Price max	Price min	Last price	Closing price	Volume C	Open Interest	Open price	Price max	Price min	Last Closing p price	rice Volume	Open Interest	Volume Open Interest	Open price	Price max	Price min	Last (Closing price	Volume	Open Interest	Open price	Price max	Price min	Last price	Closing price	Volume	Open Interest	Volume Open Interest	Excerise Price
3.600	0.000	0.000	0.000		2.25	-	-	0.000	0.000	0.000	2.26	-	-		0.000	0.000	0.000		0.001	-	-	0.000	0.000	0.000		0.001	-	-		0.036
3.800	0.000	0.000	0.000		2.05		-	0.000	0.000	0.000	2.06		-		0.000	0.000	0.000		0.001	-	-	0.000	0.000	0.000		0.001	-			0.038
4.000	0.000	0.000	0.000		1.86	-	-	0.000	0.000	0.000	1.86	-	-		0.000	0.000	0.000		0.001	-	-	0.000	0.000	0.000		0.003				0.040
4.400	0.000	0.000	0.000		1.46		-	0.000	0.000	0.000	1.48		-		0.000	0.000	0.000		0.001	-	-	0.000	0.000	0.000		0.015	-			0.044
4.800	0.000	0.000	0.000		1.07	-	-	0.000	0.000	0.000	1.11	-	-		0.000	0.000	0.000		0.010	-	-	0.000	0.000	0.000		0.051				0.048
5.200	0.000	0.000	0.000		0.708	-	-	0.000	0.000	0.000	0.795	-	-		0.000	0.000	0.000		0.051	-	-	0.000	0.000	0.000		0.131	-	-		0.052
5.600	0.000	0.000	0.000		0.414	-	5	0.000	0.000	0.000	0.531	-	-		0.000	0.000	0.000		0.157	-	-	0.000	0.000	0.000		0.266				0.056
6.000	0.000	0.000	0.000		0.210		-	0.000	0.000	0.000	0.337		-		0.000	0.000	0.000		0.353	-	100	0.000	0.000	0.000		0.471	-			0.060
6.400	0.000	0.000	0.000		0.092	-	-	0.000	0.000	0.000	0.198	-	-		0.000	0.000	0.000		0.635	-	-	0.000	0.000	0.000		0.733				0.064
6.800	0.000	0.000	0.000		0.035		15	0.000	0.000	0.000	0.111		-		0.000	0.000	0.000		0.979	-	200	0.000	0.000	0.000		1.05	-			0.068
7.200	0.000	0.000	0.000		0.011	-	-	0.000	0.000	0.000	0.060	-	-		0.000	0.000	0.000		1.36	-	-	0.000	0.000	0.000		1.40	-	-		0.072
7.600	0.000	0.000	0.000		0.003	-	-	0.000	0.000	0.000	0.030	-	-		0.000	0.000	0.000		1.75	-	-	0.000	0.000	0.000		1.77	-	-		0.076
8.000	0.000	0.000	0.000		0.001	-	-	0.000	0.000	0.000	0.015	-	-		0.000	0.000	0.000		2.15	-	-	0.000	0.000	0.000		2.15				0.080
8.400	0.000	0.000	0.000		0.001		-	0.000	0.000	0.000	0.007		-		0.000	0.000	0.000		2.55	-	-	0.000	0.000	0.000		2.55	-			0.084
8.800	0.000	0.000	0.000		0.001	-	-	0.000	0.000	0.000	0.003	-	-		0.000	0.000	0.000		2.95	-	-	0.000	0.000	0.000		2.95	-	-		0.088

0.000 0.000 0.000

0.000 0.000 0.000

0.000 0.000 0.000

3.35

3.75

4.15

300

0.00

Call Options

0.092

0.096

0.100

0

0.001

0.001

0.001

20

Year: 137 Trading Day No: 38 Thursday, 25 February, 2016

(Contract Size: 100 Securities, Excercise Style: American, Physical Delivery)

OTE (CR)		
Call Op	ptions	Put Options

							`	ali Optio	113															1 ut o	puons						
				Marcl	h 2016						April 20	016			Other Months				March	h 2016						April 20	016			Other Mon	ths
Excerise Price	Open price	Price max	Price min	Last price	Closing price	Volume	Open Interest	Open price	Price max	Price min	Last C price	losing price	Volume	Open Interest	Volume Open Interest	Open price	Price max	Price min	Last price	Closing price	Volume	Open Interest	Open price	Price max	Price min	Last C price	Closing price	Volume	Open Interest	Volume Open	nterest Excerise Price
4.800	0.000	0.000	0.000		2.11	-	-	0.000	0.000	0.000		2.12	-	-		0.000	0.000	0.000		0.001		-	0.000	0.000	0.000		0.005	-	-		0.048
5.200	0.000	0.000	0.000		1.71	-	-	0.000	0.000	0.000		1.73	-	-		0.000	0.000	0.000		0.001	-	-	0.000	0.000	0.000		0.017	-	-		0.052
5.600	0.000	0.000	0.000		1.32	-		0.000	0.000	0.000		1.37	-	-		0.000	0.000	0.000		0.010		-	0.000	0.000	0.000		0.052		-		0.056
6.000	0.000	0.000	0.000		0.947	-		0.000	0.000	0.000		1.03	-	-		0.000	0.000	0.000		0.040	-	-	0.000	0.000	0.000		0.117		-		0.060
6.400	0.000	0.000	0.000		0.625	-		0.000	0.000	0.000		0.752	-	-		0.000	0.000	0.000		0.117		60	0.000	0.000	0.000		0.234		-		0.064
6.800	0.000	0.000	0.000		0.374	-	5	0.000	0.000	0.000		0.521	-	-		0.000	0.000	0.000		0.266	-	210	0.000	0.000	0.000		0.403		-		0.068
7.200	0.000	0.000	0.000		0.200	-	-	0.000	0.000	0.000		0.343	-	-		0.000	0.000	0.000		0.492		130	0.000	0.000	0.000		0.625	-	-		0.072
7.600	0.000	0.000	0.000		0.095	-	5	0.000	0.000	0.000		0.216	-	-		0.000	0.000	0.000		0.787	-	30	0.000	0.000	0.000		0.898		-		0.076
8.000	0.000	0.000	0.000		0.042	-	5	0.000	0.000	0.000		0.132	-	-		0.000	0.000	0.000		1.13		-	0.000	0.000	0.000		1.21	-	-		0.080
8.400	0.000	0.000	0.000		0.016	-		0.000	0.000	0.000		0.077	-	-		0.000	0.000	0.000		1.51	-	-	0.000	0.000	0.000		1.56		-		0.084
8.800	0.000	0.000	0.000		0.006	-	-	0.000	0.000	0.000		0.043	-	-		0.000	0.000	0.000		1.90		-	0.000	0.000	0.000		1.93	-	-		0.088
9.200	0.000	0.000	0.000		0.002	-	-	0.000	0.000	0.000		0.023	-	-		0.000	0.000	0.000		2.30	-	-	0.000	0.000	0.000		2.31		-		0.092
9.600	0.000	0.000	0.000		0.001	-	-	0.000	0.000	0.000		0.012	-	-		0.000	0.000	0.000		2.70		-	0.000	0.000	0.000		2.70	-	-		0.096
10.000	0.000	0.000	0.000		0.001	-		0.000	0.000	0.000		0.007	-	-		0.000	0.000	0.000		3.10	-	-	0.000	0.000	0.000		3.10		-		0.100
11.000	0.000	0.000	0.000		0.002	-	-						-	-		0.000	0.000	0.000		4.10		-							-		0.110
12.000	0.000	0.000	0.000		0.001	-							-	-		0.000	0.000	0.000		5.10	-	-							-		0.120
13.000	0.000	0.000	0.000		0.001	-							-	-		0.000	0.000	0.000		6.10		-							-		0.130
14.000	0.000	0.000	0.000		0.001									-		0.000	0.000	0.000		7.10	-	-							-		0.140
	Totals:					0	15						0	0	0 0						0	430						0	0	0	0
	Number o	of Trades:					0							0	0							0.00							0	0	

Thursday, 25 February, 2016

PIRAEUS BANK (CR)

(Contract Size: 100 Securities, Excercise Style: American, Physical Delivery)

		K (OK	,					Call Optio	ons															Put O	ptions							
				March	n 2016						April 2	2016			Other Months				March 20	016						April 2	016			Other Mo	nths	
Excerise Price	Open price	Price max	Price min	Last price	Closing price	Volume	Open Interest	Open price	Price max	Price min	Last price	Closing price	Volume	Open Interest	Volume Open Interest	Open price	Price max	Price min	Last Clo price	osing price	Volume	Open Interest	Open price	Price max	Price min	Last price	Closing price	Volume	Open Interest	Volume Ope	Interest	Excerise Price
0.050	0.000	0.000	0.000		0.072	-	-	0.000	0.000	0.000		0.074	-	-		0.000	0.000	0.000		0.001	-	-	0.000	0.000	0.000		0.002	-	-			0.001
0.100	0.000	0.000	0.000		0.033	-		0.000	0.000	0.000		0.041	-			0.000	0.000	0.000		0.011	-	-	0.000	0.000	0.000		0.019	-	-			0.001
0.150	0.000	0.000	0.000		0.013	-	-	0.000	0.000	0.000		0.023	-	-		0.000	0.000	0.000		0.041	-	-	0.000	0.000	0.000		0.050	-	-			0.002
0.200	0.000	0.000	0.000		0.005	-		0.000	0.000	0.000		0.013	-			0.000	0.000	0.000		0.083	-	-	0.000	0.000	0.000		0.091	-	-			0.002
0.250	0.000	0.000	0.000		0.002	-	-	0.000	0.000	0.000		0.008		-		0.000	0.000	0.000		0.130	-	-	0.000	0.000	0.000		0.135	-	-			0.003
0.300	0.000	0.000	0.000		0.001	-		0.000	0.000	0.000		0.005	-			0.000	0.000	0.000		0.178	-	-	0.000	0.000	0.000		0.182	-	-			0.003
0.350	0.000	0.000	0.000		0.001	-	-	0.000	0.000	0.000		0.003		-		0.000	0.000	0.000		0.228	-	-	0.000	0.000	0.000		0.230	-	-			0.004
0.400	0.000	0.000	0.000		0.001	-	-	0.000	0.000	0.000		0.002	-	-		0.000	0.000	0.000		0.278	-	-	0.000	0.000	0.000		0.279	-	-			0.004
0.450	0.000	0.000	0.000		0.001	-	-	0.000	0.000	0.000		0.001		-		0.000	0.000	0.000		0.328	-	-	0.000	0.000	0.000		0.329	-	-			0.005
0.500	0.000	0.000	0.000		0.001	-	-						-	-		0.000	0.000	0.000		0.378	-	-						-	-			0.005
0.550	0.000	0.000	0.000		0.001	-	-							-		0.000	0.000	0.000		0.428	-	-						-	-			0.006
0.600	0.000	0.000	0.000		0.001	-	-						-	-		0.000	0.000	0.000		0.478	-	-						-	-			0.006
0.650	0.000	0.000	0.000		0.001	-	-							-		0.000	0.000	0.000		0.528	-	-						-	-			0.007
0.700	0.000	0.000	0.000		0.001	-	-						-	-		0.000	0.000	0.000		0.578	-	-						-	-			0.007
0.800	0.000	0.000	0.000		0.003	-	-						-	-		0.000	0.000	0.000		0.678	-	-										0.008
	Totals:					0	0						0	0	0 0						0	0	-					0	0	0	0	
	Number o	of Trades					0							0	0							0.00							0	0		

PPC (CR)

Year: 137 Trading Day No: 38 Thursday, 25 February, 2016

(Contract Size: 100 Securities, Excercise Style: American, Physical Delivery)

0

0.068

0.072

(-/						C	Call Option	ons															Put Op	tions						
				March	2016						April 20	016			Other Months				March	n 2016						April :	2016			Other Months	
Excerise Price	Open price	Price max		Last price	Closing price	Volume O	pen Interest	Open price	Price max	Price min	Last Cl price	losing price	Volume	Open Interest	Volume Open Interest	Open price	Price max	Price min	Last price	Closing price	Volume	Open Interest	Open price	Price max	Price min	Last price	Closing price	Volume	Open Interest	Volume Open Interest	Excerise Price
1.800	0.000	0.000	0.000		0.892	-	-	0.000	0.000	0.000		0.896	-	-		0.000	0.000	0.000		0.001	-	-	0.000	0.000	0.000		0.001	-	-		0.018
1.900	0.000	0.000	0.000		0.793	-	-	0.000	0.000	0.000		0.799	-	-		0.000	0.000	0.000		0.001	-	-	0.000	0.000	0.000		0.003	-	-		0.019
2.000	0.000	0.000	0.000		0.693	-	-	0.000	0.000	0.000		0.703	-	-		0.000	0.000	0.000		0.001	-		0.000	0.000	0.000		0.007	-	-		0.020
2.200	0.000	0.000	0.000		0.500	-		0.000	0.000	0.000		0.522	-	-		0.000	0.000	0.000		0.007	-		0.000	0.000	0.000		0.026	-	-		0.022
2.400	0.000	0.000	0.000		0.325	-	-	0.000	0.000	0.000		0.365	-	-		0.000	0.000	0.000		0.032	-		0.000	0.000	0.000		0.068	-	-		0.024
2.600	0.000	0.000	0.000		0.186	-	-	0.000	0.000	0.000		0.239	-	-		0.000	0.000	0.000		0.093	-	-	0.000	0.000	0.000		0.142	-	-		0.026
2.800	0.000	0.000	0.000		0.093	-	-	0.000	0.000	0.000		0.146	-	-		0.000	0.000	0.000		0.199	-	-	0.000	0.000	0.000		0.248	-	-		0.028
3.000	0.000	0.000	0.000		0.040	-	-	0.000	0.000	0.000		0.084	-	-		0.000	0.000	0.000		0.347	-	-	0.000	0.000	0.000		0.386	-	-		0.030
3.200	0.000	0.000	0.000		0.015	-	-	0.000	0.000	0.000		0.046	-	-		0.000	0.000	0.000		0.522	-	-	0.000	0.000	0.000		0.549	-	-		0.032
3.400	0.000	0.000	0.000		0.005	-	20	0.000	0.000	0.000		0.023	-	-		0.000	0.000	0.000		0.713	-	-	0.000	0.000	0.000		0.727	-	-		0.034
3.600	0.000	0.000	0.000		0.001	-	-	0.000	0.000	0.000		0.011	-	-		0.000	0.000	0.000		0.910	-	-	0.000	0.000	0.000		0.916	-	-		0.036
3.800	0.000	0.000	0.000		0.001	-	40	0.000	0.000	0.000		0.005	-	-		0.000	0.000	0.000		1.11	-	-	0.000	0.000	0.000		1.11	-	-		0.038
4.000	0.000	0.000	0.000		0.001	-	-	0.000	0.000	0.000		0.002	-	-		0.000	0.000	0.000		1.31	-	-	0.000	0.000	0.000		1.31	-	-		0.040
4.400	0.000	0.000	0.000		0.001	-	-	0.000	0.000	0.000		0.003	-	-		0.000	0.000	0.000		1.71	-	-	0.000	0.000	0.000		1.71	-	-		0.044
4.800	0.000	0.000	0.000		0.001	-	60	0.000	0.000	0.000		0.001	-	-		0.000	0.000	0.000		2.11	-	-	0.000	0.000	0.000		2.11	-	-		0.048
5.200	0.000	0.000	0.000		0.001	-	-	0.000	0.000	0.000		0.001	-	-		0.000	0.000	0.000		2.51	-	-	0.000	0.000	0.000		2.51	-	-		0.052
5.600	0.000	0.000	0.000		0.001	-	-						-	-		0.000	0.000	0.000		2.91	-	-						-	-		0.056
6.000	0.000	0.000	0.000		0.001	-							-	-		0.000	0.000	0.000		3.31	-	-						-	-		0.060
6.400	0.000	0.000	0.000		0.001	-	-						-			0.000	0.000	0.000		3.71	-								-		0.064

0

0.000 0.000 0.000

0.000 0.000 0.000

4.11

4.51

0.00

0.001

0.001

120

0.000 0.000 0.000

0.000 0.000 0.000

Totals:

Number of Trades:

7.200

Thursday, 25 February, 2016

			Mu	ultilateral Trar	nsactions[1]		Bilateral	Transactions[2]	Stock Borrowing through OTC (volume)[3]
Lending Products	Underlying Title	Open Interest[5]	Volume(Offered)	Average Weighted	Transactions volume	Average Weighted	Transactions Volume	Average Weighte	Transactions Volume
AEGNBOR	AEGEAN AIRLINES (CR)		9,338	5.31%					11,701
ALPHABOR	ALPHA BANK (CR)	79,137	836	9.49%					4,046,605
AETFBOR	ALPHA ETF FTSE Athex Large Cap								
ALMYBOR	ALUMIL (CR)								
ASCOBOR	AS COMPANY SA (CR)								
IATRBOR	ATHENS MEDICAL CENTER SA (CR)		39,104	5.31%					
OTOELBOR	AUTOHELLAS SA (CR)		1,361	5.31%					
EEEBOR	CC HBC AG (CR)	5,920	1,582	4.68%					70,546
CENTRBOR	CENTRIC HOLDINGS (CR)		16,000	5.31%					
SOLKBOR	CORINTH PIPEWORKS SA (CR)								
PLAKRBOR	CRETE PLASTICS SA (CR)								
ELLAKTORBOR	ELLAKTOR (CR)	36,500	52,585	3.31%	3,900	2.65%	1,000	0.01%	
ANEMOSBOR	ELTECH ANEMOS S.A. (CR)								
ELTONBOR	ELTON SA (CR)								
ELBABOR	ELVAL HOLDINGS (CB)								
EUROBBOR	EUROBANK ERGASIAS (CR)	134,000	68,787	3.55%	5,000	2.65%	20,000	0.01%	1,432,981
EUROCBOR	EUROCONSULTANTS S.A. (CR)								
EUPICBOR	EUROPEAN RELIANCE INSUR. (CR)								
EYDAPBOR	EYDAP S.A. (CR)	5,400	953	5.31%	800	5.02%			17,780
FFGRPBOR	FOLLI FOLLIE (CR)	8,500	71,294	5.31%					508,553
FOYRKBOR	FOURLIS (CR)		5,130	5.31%					3,850
FRIGOBOR	FRIGOGLASS SA (CR)		5,760	5.31%					
GEKTERNABOR	GEK TERNA (CR)	500	57,456	5.31%					
SARBOR	GR. SARANTIS SA (CR)		1,931	5.31%					
EUPROBOR	GRIVALIA PROPERTIES (CR)	19,370	72,450	5.31%	1,000	2.92%			55,742
XAKOBOR	HALKOR SA (CB)		50,550	5.31%					
EXAEBOR	HELLENIC EXCHANGES-A.S.E. (CR)	27,790	481,939	3.31%					98,443
ELPEBOR	HELLENIC PETROLEUM (CR)	7,400	222,251	3.31%					44,796
HYGEIABOR	HYGEIA SA (CR)		48,700	5.31%					
IASOBOR	IASO SA (CR)								
IKTINBOR	IKTINOS HELLAS SA (CR)								

Stock Lending Notes

- [1] Multilateral contracts Lending or Borrowing as per Methods 8-1, 8-2 and 8-3-3 (According to ATHEX BoD Resolution No.17)
- [2] Billateral Contracts Lending or Borrowing as per Methods 8-3-1 and 8-3-2 (According to ATHEX BoD Resolution No.20)
- [3] The information concerning OTC Stock Borrowing Transactions is based on the statements of the Dematerialised Securities System (DSS) operators involved and refers to volumes that have been registered up until the previous working day.
- [4] Average Price (Volume weighted)
- [5] The Data concerning Open Interest before the start of trading session

Hellenic Exchanges – Athens Stock Exchange S.A.

Strategic Communication & Market Analysis Division - Market Analysis Department

Thursday, 25 February, 2016

			M	ultilateral Tra	nsactions[1]		Bilateral	Transactions[2]	Stock Borrowing through OTC (volume)[3]
Lending Products	Underlying Title	Open Interest[5]	Volume(Offered)	Average Weighted	Transactions volume	Average Weighted	Transactions Volume	Average Weighte	Transactions Volume
LYKBOR	INFORM P. LYKOS SA (CR)								
INTRKBOR	INTRACOM HOLDINGS (CR)		168,546	5.31%					
INLOTBOR	INTRALOT (CR)	10,131	56,269	5.31%					803
AVAXBOR	J & P - AVAX SA (CR)		20,335	5.31%					
BELABOR	JUMBO SA (CR)	110,626	38,033	3.31%	15,950	2.76%			38,765
KLEMBOR	KLEEMAN HELLAS SA (CR)		23,512	5.31%					
KORRESBOR	KORRES (CR)								
KRIBOR	KRI-KRI S.A. (CR)		47,768	5.31%			***		
KYRMBOR	KYRIAKIDIS MARBLES SA (CR)		5,737	5.31%					
LAMDABOR	LAMDA DEVELOPMENT SA (CR)		111	5.31%			***		10,377
MIGBOR	MARFIN INVESTMENT GROUP (CR)		72,635	5.31%			***		744,474
METKKBOR	METKA (CR)	3,500	8,552	5.31%	500	3.37%	***		965
MLSBOR	MLS MULTIMEDIA SA (CR)		9,118	5.31%					
MOHBOR	MOTOR OIL (CR)	64,306	22,349	3.31%	1,000	2.65%			35,900
MYTILBOR	MYTILINEOS HOLDINGS (CR)	5,000	170,020	5.31%			***		
ETEBOR	NATIONAL BANK (CR)	222,831	299,298	5.31%					1,020,526
ETFASEBOR	NBGAM ETF						***		
ETFGT30PBOR	NBGAM ETF GREECE & TURKEY 30						***		
OPAPBOR	OPAP (CR)	38,220	226,049	5.31%	4,143	2.98%			857,278
HTOBOR	OTE (CR)	39,064	71,374	5.31%	30,000	4.43%			179,846
PPABOR	P.P.A. S.A. (CR)	97	559	5.31%					151
PETROBOR	PETROPOULOS PETROS (CR)								
TPEIRBOR	PIRAEUS BANK (CR)	14,392	2,399	3.31%	2,399	3.31%	180,000	2.50%	1,183,662
PLAISBOR	PLAISIO COMPUTERS SA (CR)						***		
PPCBOR	PPC (CR)	121,146	28,553	3.31%	22,500	3.05%	***		1,601,224
QUALBOR	QUALITY & RELIABILITY SA (CR)						***		
KAMPBOR	REDS S.A. (CR)								
OLYMPBOR	TECHNICAL OLYMPIC SA (CR)		9,039	5.31%			***		
TENERGYBOR	TERNA ENERGY (CR)		25,691	5.31%			***		
EYAPSBOR	THESSALONIKA WATER & SEWERAGE		798	5.31%			***		
PLATBOR	THRACE PLASTICS SA (CR)		42,700	5.31%			***		

Stock Lending Notes

- [1] Multilateral contracts Lending or Borrowing as per Methods 8-1, 8-2 and 8-3-3 (According to ATHEX BoD Resolution No.17)
- [2] Billateral Contracts Lending or Borrowing as per Methods 8-3-1 and 8-3-2 (According to ATHEX BoD Resolution No.20)
- [3] The information concerning OTC Stock Borrowing Transactions is based on the statements of the Dematerialised Securities System (DSS) operators involved and refers to volumes that have been registered up until the previous working day.
- [4] Average Price (Volume weighted)
- [5] The Data concerning Open Interest before the start of trading session

Hellenic Exchanges – Athens Stock Exchange S.A.

Strategic Communication & Market Analysis Division - Market Analysis Department

Daily Official List

Section 7: Stock Lending Analytic Figures

Year: 137 Trading Day No: 38 Thursday, 25 February, 2016

			Multilateral Transactions[1]		Bilateral	Fransactions[2]	Stock Borrowing through OTC (volume)[3]		
Lending Products	Underlying Title	Open Interest[5]	Volume(Offered)	Average Weighted	Transactions volume	Average Weighted	Transactions Volume	Average Weighte	Transactions Volume
TITKBOR	TITAN CEMENT (CR)	3,500	255,410	5.31%					3,204
OLTHBOR	TPA SA (CR)		3,462	5.31%					
VIOBOR	VIOHALCO SA/NV (CB)	5,035	5,701	5.31%					

Stock Lending Notes

- [1] Multilateral contracts Lending or Borrowing as per Methods 8-1, 8-2 and 8-3-3 (According to ATHEX BoD Resolution No.17)
- [2] Billateral Contracts Lending or Borrowing as per Methods 8-3-1 and 8-3-2 (According to ATHEX BoD Resolution No.20)
- [3] The information concerning OTC Stock Borrowing Transactions is based on the statements of the Dematerialised Securities System (DSS) operators involved and refers to volumes that have been registered up until the previous working day.
- [4] Average Price (Volume weighted)
- [5] The Data concerning Open Interest before the start of trading session

Hellenic Exchanges – Athens Stock Exchange S.A.

Section 7, 3/3

Daily Official ListYear: 137 Trading Day No: 38Appendix A: Sectors codification for listed companiesThursday, 25 February, 2016

Sectors codification for listed companies

000.0.		- announcer for notice companies			
533	-	Exploration & Production	537	-	Integrated Oil & Gas
1353	-	Commodity Chemicals	1357	-	Specialty Chemicals
1753	-	Aluminum	1755	-	Nonferrous Metals
1757	-	Steel	1775	-	General Mining
2353	-	Building Materials & Fixtures	2357	-	Heavy Construction
2723	-	Containers & Packaging	2727	-	Diversified Industrials
2733	-	Electrical Components & Equipment	2753	-	Commercial Vehicles & Trucks
2757	-	Industrial Machinery	2773	-	Marine Transportation
2777	-	Transportation Services	2791	-	Business Support Services
2797	-	Industrial Suppliers	3535	-	Distillers & Vintners
3537	-	Soft Drinks	3573	-	Farming Fishing & Plantations
3577	-	Food Products	3722	-	Durable Household Products
3726	-	Furnishings	3728	-	Home Construction
3747	-	Toys	3763	-	Clothing & Accessories
3765	-	Footwear	3767	-	Personal Products
3785	-	Tobacco	4533	-	Health Care Providers
4535	-	Medical Equipment	4577	-	Pharmaceuticals
5337	-	Food Retailers & Wholesalers	5371	-	Apparel Retailers
5373	-	Broadline Retailers	5375	-	Home Improvement Retailers
5379	-	Specialty Retailers	5553	-	Broadcasting & Entertainment
5555	-	Media Agencies	5557	-	Publishing
5751	-	Airlines	5752	-	Gambling
5753	-	Hotels	5755	-	Recreational Services
5757	-	Restaurants & Bars	5759	-	Travel & Tourism
6535	-	Fixed Line Telecommunications	6575	-	Mobile Telecommunications
7535	-	Conventional Electricity	7537	-	Alternative Electricity
7577	-	Water	8355	-	Banks
8534	-	Insurance Brokers	8536	-	Property & Casualty Insurance
8633	-	Real Estate Holding & Development	8637	-	Real Estate Services
8671	-	Industrial & Office REITs	8675	-	Specialty REITs
8775	-	Specialty Finance	8777	-	Investment Services
8985	-	Equity Investment Instruments	9533	-	Computer Services
9535	-	Internet	9537	-	Software
9572	-	Computer Hardware	9574	-	Electronic Office Equipment
9578	-	Telecommunications Equipment	12003	-	ETF



Λεωφ. Αθηνών 110 104 42 Αθήνα 110, Athinon Ave. GR 104 42 Athens tel. (+30)210-33.66.800, fax (+30)210-33.66.101 www.athexgroup.gr