

Hellenic Exchanges – Athens Stock Exchange S.A.

2016

δελτιο ημερησιων συναλλαγων

daily official list

Friday, 8 April, 2016 Year: 137 Trading Day No: 66 Daily Official List

Year: 137 Trading Day No: 66

Friday, 8 April, 2016

#### Disclaimer:

Hellenic Exchanges-Athens Stock Exchange S.A endeavours to ensure that the data and other material ("Information") presented on the Daily Official List are accurate and complete, but it is not liable for any errors or omissions of data or /and for the accuracy, credibility, updating and completeness of the aforesaid information nor it has any liability arising directly or indirectly from the use of the above Information.

The Company is not liable for the accuracy of the data included in listed companies' announcements. Only the sender of such an announcement is fully and solely liable for any infringement of third party's rights from the content of such announcement, All contents of the Daily Official List are provided only for information purposes and do not constitute investment advice or solicitation to invest in securities or other products listed for trading on the Exchange.

You acknowledge and agree that the Company is the owner of any property rights related to any Information appearing on the Daily Official List including intellectual property rights copyright, trademarks, etc.

The above data are a property of the Hellenic Exchanges-Athens Exchange and are copyright protected. Users are forbidden to reproduce, modify, copy, sale, transmit or redistribute, by all reproduction means and methods, part or the whole of the above data, without reference to their source.

The commercial exploitation of these data is, also, forbidden by third parties. Hellenic Exchanges-Athens Exchange does not carry any responsibility, direct or indirect, derived from usage or accidental alteration of the above data when used by third parties.

### Hellenic Exchanges – Athens Stock Exchange S.A.

110 Athinon Ave.,10442 Athens, Tel: (210) 33.66.800, Fax: (210) 32.13.938

www.helex.gr

Thessalonica Stock Exchange Center (T.S.E.C)

Athex Members Guarantee Fund

16-18 Katouni Str., Thessalonica 546 25 Tel: (2310) 567.667, Fax: (2310) 530.545

14-16 Fidiou Str., Athens 106 78, Tel: (210) 33.04.682, Fax: (210) 33.04.155

Hellenic Republic Capital Market Commission

1 Kolokotroni Str. & 1 Stadiou Str., Athens 10562 Tel: (210) 33.77.100 Fax: (210) 33.77.173

Hellenic Exchanges – Athens Stock Exchange S.A.

Daily Official List

Year: 137 Trading Day No: 66

Friday, 8 April, 2016

### **Table of Contents**

### Section 1: Statistical Figures of Securities, Derivatives and Lending

Summary of Markets

Athex Indices

Analytic Figures for Athex Market's Boards and Categories

Trading Details by Athex Sectors and Financial Instruments (ETFs)

Top 10 best & worst performing Shares

**Derivatives Summary** 

### Section 2: Analytic Figures of Shares Transactions

Analytic Figures of Shares Transactions

Shares' Notes

### Section 3: Figures of Securities Transactions

Securities Blocks Details

**Shares Rights Details** 

Stock Borrowing

**Shares Forced Sales** 

Forced Sales Registered Shares

Exchange Traded Funds (ETFs) Characteristics

### Section 5: Bonds traded in Fixed Income Assets Market

Corporate Bonds

**Government Bonds** 

Treasury Bills & Zero Coupon Government Bonds

Government Bonds Traded with the Open Outcry Method

State Banks Bonds

#### Section 6: Additional Infos

Athex & ATHEXClear Members List

List of Stocks under Market Making operations

### Section 7: Derivatives Market Analytic Figures

**Index Futures** 

Stock Futures

**Index Options** 

Stock Options

Stock Lending Analytic Figures

Appendix A: Sectors codification for listed companies

Section codification follows the corresponding from the Greek version of Daily Official List for reference purposes.

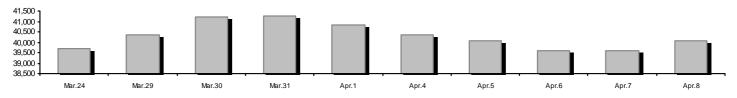
### **Summary of Markets**

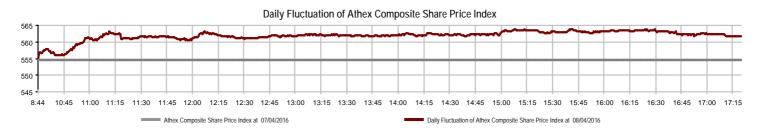
# Athex Composite Share Price Index vs Shares and Derivatives Transactions Value



Securities' Transactions Value with Block Trades Me	thod 6-1 (thou. €)		Athex Composite Share Price Index   % daily chng		
Athex Capitalisation (mill. €) **:	40,078.03		Derivatives Total Open Interest	216,306	
Daily change: mill. €   %	495.12	1.25%	in Index Futures   % daily chng	14,679	15.91%
Yearly Avg Capitalisation: mill. $\in$   % chng prev year Avg	39,071.34	-10.44%	in Stock Futures   % daily chng	198,090	1.04%
Athex Composite Share Price Index   % daily chng	561.61	1.28%	in Index Options   % daily chng	3,462	-0.63%
Athex Composite Share Price Index Capitalisation (mill. $\in$ )	35,743.09		in Stock Options   % daily chng	75	0.00%
Daily change (mill. €)	466.56				
Securities' Transactions Value with Block Trades Method 6-1 (	44,730.94		Derivatives Contracts Volume:	58,987	
Daily change: thou. €   %	-3,233.26	-6.74%	Daily change: pieces   %	6,972	13.40%
YtD Avg Trans. Value: thou. $\in\mid$ % chng prev year Avg	69,353.12	-18.99%	YtD Avg Derivatives Contracts   % chng prev year Avg	63,319	-3.64%
Blocks Transactions Value of Method 6-1 (thou. €)	3,797.50		Derivatives Trades Number:	2,061	
Blocks Transactions Value of Method 6-2 & 6-3 (thou. €)	0.00		Daily change: number   %	167	8.82%
Bonds Transactions Value (thou. €)	0.00		YtD Avg Derivatives Trades number   % chng prev year Avg	2,918	-10.71%
Securities' Transactions Volume with Block Trades Method 6-1 (	th 84,738.0	01	Lending Total Open Interest	578,660	
Daily change: thou. pieces   %	7,512.18	9.73%	Daily change: pieces   %	4,985	0.87%
YtD Avg Volume: thou. pieces   % chng prev year Avg	124,402.64	-35.56%	Lending Volume (Multilateral/Bilateral)	45,618	
Blocks Transactions Volume of Method 6-1 (thou. Pieces)	8,800.00		Daily change: pieces   %	-65,223	-58.84%
Blocks Transactions Volume of Method 6-2 & 6-3 (thou. Pieces)	0.00		Multilateral Lending	44,396	
Bonds Transactions Volume (thou. pieces)	0.00		Bilateral Lending	1,222	
Securities' Trades Number with Block Trades Method 6-1	15,13	30	Lending Trades Number:	10	
Daily change: number   %	560	3.84%	Daily change: thou. €   %	-7	-41.18%
YtD Avg Derivatives Trades number   % chng prev year Avg	23,348	-13.54%	Multilateral Lending Trades Number	9	
Number of Blocks Method 6-1	5		•	1	
Number of Blocks Method 6-2 & 6-3	0		Bilateral Lending Trades Number		
Number of Bonds Transactions	0				







Athex Indices									
Index name	08/04/2016	07/04/2016	pts.	%	Min	Max	Year min	Year max	Year change
Athex Composite Share Price Index	561.61 #	554.50	7.11	1.28%	554.50	563.79	420.82	631.35	-11.05% Œ
FTSE/Athex Large Cap	153.18 #	150.93	2.25	1.49%	150.93	153.78	107.52	183.34	-16.45% Œ
FTSE/Athex Mid Cap Index	627.72 #	612.55	15.17	2.48%	612.55	634.30	515.21	820.16	-23.11% Œ
FTSE/ATHEX-CSE Banking Index	31.51 #	30.42	1.09	3.58%	30.42	31.68	13.57	44.84	-29.35% Œ
FTSE/ATHEX Global Traders Index Plus	1,211.60 #	1,200.95	10.65	0.89%	1,200.95	1,214.56	1,031.55	1,278.16	-4.94% Œ
FTSE/ATHEX Global Traders Index	1,381.39 #	1,369.28	12.11	0.88%	1,369.28	1,385.42	1,129.41	1,426.71	-3.18% Œ
FTSE/ATHEX Mid & Small Cap Factor-Weighted Ind	1,120.61 Œ	1,121.11	-0.50	-0.04%	1,117.46	1,140.89	1,066.64	1,261.08	-10.75% Œ
Greece & Turkey 30 Price Index	489.19 #	480.27	8.92	1.86%	478.27	489.76	396.10	504.35	5.38% #
ATHEX Mid & SmallCap Price Index	2,004.73 #	2,000.43	4.30	0.21%	1,996.10	2,018.55	1,848.24	2,183.18	-7.70% Œ
FTSE/Athex Market Index	374.91 #	369.29	5.62	1.52%	369.29	376.37	265.17	449.96	-16.68% Œ
FTSE Med Index	4,803.92 #	4,780.01	23.91	0.50%			4,396.47	5,530.53	-13.13% Œ
Athex Composite Index Total Return Index	836.54 #	825.94	10.60	1.28%	825.94	839.78	626.16	939.41	-10.95% Œ
FTSE/Athex Large Cap Total Return	211.45 #	208.35	3.10	1.49%			157.44	246.77	-16.39% Œ
FTSE/ATHEX Large Cap Net Total Return	631.64 #	622.36	9.28	1.49%	622.36	634.09	443.06	755.50	-16.39% Œ
FTSE/Athex Mid Cap Total Return	771.75 #	753.10	18.65	2.48%			669.55	1,008.35	-23.11% Œ
FTSE/ATHEX-CSE Banking Total Return Index	29.40 #	28.38	1.02	3.58%			15.92	42.34	-32.41% Œ
Greece & Turkey 30 Total Return Index	601.42 Œ	603.99	-2.57	-0.43%			502.35	627.50	4.47% #
Hellenic Mid & Small Cap Index	682.14 #	675.63	6.51	0.96%	675.63	686.35	560.15	722.84	-4.67% Œ
FTSE/Athex Banks	41.63 #	40.19	1.44	3.58%	40.19	41.86	17.93	59.24	-29.34% Œ
FTSE/Athex Insurance	1,527.82 ¬	1,527.82	0.00	0.00%	1,527.82	1,527.82	1,274.94	1,612.11	3.57% #
FTSE/Athex Financial Services	1,009.62 #	982.67	26.95	2.74%	982.67	1,015.93	634.69	1,029.78	3.67% #
FTSE/Athex Industrial Goods & Services	1,410.36 Œ	1,418.66	-8.30	-0.59%	1,410.36	1,442.32	1,369.56	1,844.00	-22.71% Œ
FTSE/Athex Retail	2,600.61 #	2,571.75	28.86	1.12%	2,546.99	2,606.70	1,826.41	2,691.96	2.95% #
FTSE/ATHEX Real Estate	2,446.66 #	2,399.22	47.44	1.98%	2,387.33	2,457.82	2,154.15	2,502.99	1.10% #
FTSE/Athex Personal & Household Goods	5,822.75 Œ	5,838.94	-16.19	-0.28%	5,779.45	5,844.50	4,433.32	6,053.11	15.00% #
FTSE/Athex Food & Beverage	6,620.14 Œ	6,676.05	-55.91	-0.84%	6,620.14	6,720.78	5,952.97	7,376.68	-10.26% Œ
FTSE/Athex Basic Resources	1,496.79 #	1,462.01	34.78	2.38%	1,462.01	1,509.18	1,200.24	1,648.25	-8.44% Œ

Note 1: Greece & Turkey 30 Pr data is the indicative at 17:20, whereas FTSE/ATHEX Custom Capped, FTSE/ATHEX Custom Capped - USD, FTSE/ATHEX Custom Capped TR, FTSE/ATHEX Custom Capped - USD TR, FTSE/Med 100 & Greece & Turkey 30 Rt., Hellenic Corporate Bond Price Index, Hellenic Corporate Bond Index closing prices reffer to the previous trading day of 06/04/2016.

1,852.63

2,222.05

6,940.16

1,177.66

553.92

2,064.43

1,413.61

103.10

139.93

100.14

92.94

11.83

12.84

48.38

19.94

12.26

38.53

-0.29

7.14

1.75

-0.17

-0.17

0.64%

0.58%

0.70%

1.69%

2.21%

1.87%

-0.02%

6.93%

1.25%

-0.16%

-0.18%

1,852.63

2,216.34

6,940.16

1,173.33

2,061.67

1,409.95

103.10

141.68

553.92

1,881.23

2,236.48

7,133.70

1,197.99

2,116.73

1,444.28

111.82

141.68

566.45

1,500.04

1,860.37

6,190.46

982.74

489.05

1,802.93

1,136.34

61.86

113.39

96.90

90.43

2,059.39

2,447.68

7,133.70

1,426.44

2,543.37

1,734.68

111.82

162.12

100.40

94.61

598.90

Note 2: The Hellenic Mid & Small Cap Index is a Customized index calculated by the Athens Exchange.

1,864.46 #

2,234.89 #

6,988.54 #

1,197.60 #

566.18 #

2,102.96 #

1,413.32 Œ

110.24 #

141.68 #

99.98 Œ

92.77 Œ

FTSE/Athex Construction & Materials

FTSE/Athex Oil & Gas

FTSE/Athex Chemicals

FTSE/Athex Technology

FTSE/Athex Health Care

Athex All Share Index

FTSE/Athex Utilities

FTSE/Athex Travel & Leisure

FTSE/Athex Telecommunications

Hellenic Corporate Bond Index

Hellenic Corporate Bond Price Index

-0.74% Œ

-7.34% **Œ** 

2.59% #

-15.95% Œ

-1.02% Œ

-17.32% Œ

-15.65% Œ

29.91% #

-13.83% Œ

-0.50% Œ

-2.09% Œ

1430 1420

1410

1400

1390

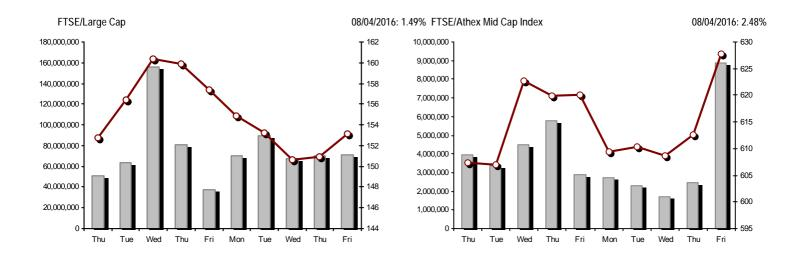
1380

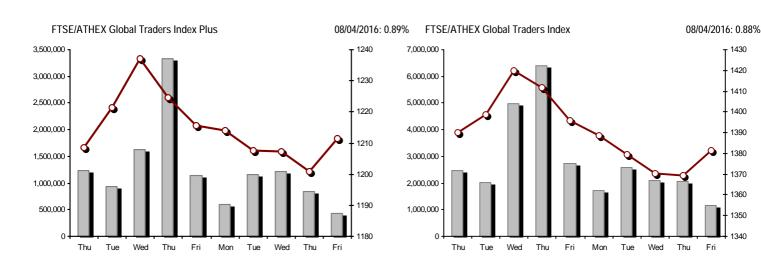
1370

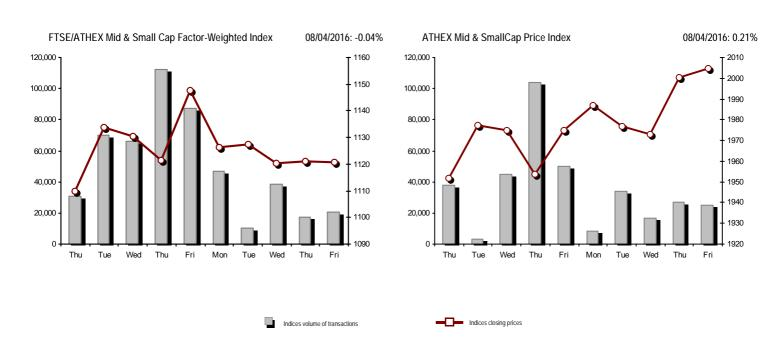
1360

1350

### Athex Indices







# Analytic Figures for Athex Market's Boards and Categories

	Total Traded Securities	Main Market	Low Dispersion	Other Categories (*)	Exchange Traded Funds (ETFs)	Warrants
Totals	111	94	5	6	3	3
Gain / Lose / Same:	61 / 32 / 18	54 / 28 / 12	3/0/2	2/2/2	2/1/0	0/1/2
Athex Capitalisation (mill. €) **	40,078.03	37,396.46	2,565.23	116.35		
Daily Average Trans/ons Value(thou.€)	69,353.12	69,322.50	42.18	5.18	17.08	13.59
Transactions Value	44,730.94	44,699.89	7.70	5.21	0.03	18.11
Main Board:	40,933.44	40,902.39	7.70	5.21	0.03	18.11
Blocks Board 6_2_3:	3,797.50	3,797.50	0.00	0.00	0.00	0.00
Forced Sales Board:	0.00	0.00	0.00	0.00	0.00	0.00
Special Terms Board:	0.00	0.00	0.00	0.00	0.00	0.00
Daily Average Transactions Volume	124,402,645	117,002,444	19,128	89,432	11,609	7,351,895
Transactions Volume	84,738,012	80,891,725	5,125	66,163	5	3,774,994
Main Board:	75,938,012	72,091,725	5,125	66,163	5	3,774,994
Blocks Board 6_2_3:	8,800,000	8,800,000	0	0	0	0
Forced Sales Board:	0	0	0	0	0	0
Special Terms Board:	0	0	0	0	0	0
Daily Average Number of Trades	23,348	23,182	40	52	5	70
Number of Trades	15,130	14,967	25	35	3	100
Main Board:	15,125	14,962	25	35	3	100
Blocks Board 6_2_3:	5	5	0	0	0	0
Forced Sales Board:	0	0	0	0	0	0
Special Terms Board:	0	0	0	0	0	0

<sup>(\*)</sup> Summarised Transactions figures for Under Deletion and Under Superivision Categories.(\*\*) The Market Capitalization of the Companies that belong in the Under Supervision Status is not included.

# Trading Details by Athex Sectors and Financial Instruments (ETFs)

Code	Sectors	Gain / Lose / Same	Number of Trades	Transactions Volume	Transactions Value	% of Total Trans. Value
8300 -	- Banks	6/1/3	7,189	74,554,566	31,518,541.50	70.46%
1700 -	- Basic Resources	5/3/0	282	48,851	132,141.43	0.30%
1300 -	- Chemicals	2/0/1	50	21,463	31,964.72	0.07%
2300 -	- Construction & Materials	4/3/4	514	134,078	475,543.73	1.06%
12000 -	- Financial Instruments	2/1/0	3	5	26.27	0.00%
8700 -	- Financial Services	1/1/2	1,145	7,725,599	1,172,122.81	2.62%
3500 -	- Food & Beverage	3/4/1	223	134,656	895,357.18	2.00%
4500 -	- Health Care	2/1/0	57	111,430	15,201.81	0.03%
2700 -	- Industrial Goods & Services	6/6/2	798	278,547	454,876.67	1.02%
8500 -	- Insurance	0/0/0				
5500 -	- Media	1/2/0	4	111	7.14	0.00%
500 -	- Oil & Gas	1/1/0	576	111,336	687,653.43	1.54%
3700 -	- Personal & Household Goods	5/5/0	438	201,332	1,807,897.21	4.04%
8600 -	- Real Estate	4/2/1	255	56,391	261,747.25	0.59%
5300 -	- Retail	1/1/0	424	43,212	766,087.25	1.71%
9500 -	- Technology	5/0/2	134	65,230	46,336.32	0.10%
6500 -	- Telecommunications	1/0/0	697	345,726	2,631,124.44	5.88%
5700 -	- Travel & Leisure	8/0/2	1,451	485,196	2,594,136.83	5.80%
7500 -	- Utilities	4/1/0	890	420,283	1,240,177.03	2.77%

# Top 10 best & worst performing Shares

		Main	Market		
With positive Price change	Closing price	change	With negative Price change	Closing price	change
MARFIN INVESTMENT GROUP (CR)	0.139	20.87% #	TERNA ENERGY (CR)	2.73	-2.50% Œ
HYGEIA SA (CR)	0.139	6.92% #	METKA (CR)	6.53	-1.06% <b>Œ</b>
NATIONAL BANK (CR)	0.239	4.83% #	CC HBC AG (CR)	17.76	-0.84% Œ
INTRACOM HOLDINGS (CR)	0.344	4.56% #	HELLENIC EXCHANGES-A.S.E. (CR)	4.97	-0.60% Œ
ATTICA BANK S.A. (CR)	0.096	4.35% #	JUMBO SA (CR)	11.45	-0.35% Œ
EUROBANK ERGASIAS (CR)	0.740	4.22% #	MOTOR OIL (CR)	9.38	-0.11% Œ
ELLAKTOR (CR)	1.17	3.54% #			
LAMDA DEVELOPMENT SA (CR)	3.96	3.13% #			
PIRAEUS BANK (CR)	0.209	2.96% #			
ALPHA BANK (CR)	1.79	2.87% #			
With the highest Transactions Value	Value (thou. €)	change	With the highest Transactions Volume	Volume	change
ALPHA BANK (CR)	15,138.69	2.87% #	PIRAEUS BANK (CR)	34,399,950	2.96% #
PIRAEUS BANK (CR)	7,226.44	2.96% #	NATIONAL BANK (CR)	21,098,653	4.83% #
NATIONAL BANK (CR)	5,016.75	4.83% #	ALPHA BANK (CR)	8,474,543	2.87% #
EUROBANK ERGASIAS (CR)	3,916.10	4.22% #	MARFIN INVESTMENT GROUP (CR)	7,692,661	20.87% #
OTE (CR)	2,631.12	1.87% #	EUROBANK ERGASIAS (CR)	5,330,145	4.22% #
OPAP (CR)	2,424.84	2.10% #	ATTICA BANK S.A. (CR)	860,518	4.35% #
JUMBO SA (CR)	1,753.02	-0.35% (	BANK OF CYPRUS (CR)	612,830	0.66% #
MARFIN INVESTMENT GROUP (CR)	1,009.30	20.87% #	OPAP (CR)	386,887	2.10% #
PPC (CR)	993.18	0.69% #	OTE (CR)	345,726	1.87% #
CC HBC AG (CR)	881.55	-0.84% 0	E PPC (CR)	338,942	0.69% #

Note: Stocks that are not included in the "Low Dispersion" and "Under Supervision" categories, and the transactions value is more than 10,000 €.

# **Derivatives Summary**

	Number of Trades	Volume	Open Interest
Index Futures	450	7,286	14,679
FTSE/Athex Large Cap	450	7,286	14,679
Stock Futures	1,595	51,654	198,090
ALPHA BANK (CR)	217	7,213	11,206
CC HBC AG (CR)	2	2	11
CORINTH PIPEWORKS SA (CR)	0	0	647
ELLAKTOR (CR)	5	34	1,315
EUROBANK ERGASIAS (CR)	200	4,996	21,700
EYDAP S.A. (CR)	5	15	173
FOLLI FOLLIE (CR)	6	7	174
FRIGOGLASS SA (CR)	3	7	2,089
GEK TERNA (CR)	5	53	6,847
GRIVALIA PROPERTIES (CR)	1	4	166
HELLENIC EXCHANGES-A.S.E. (CR)	8	16	441
HELLENIC PETROLEUM (CR)	16	47	4,433
INTRALOT (CR)	1	2	430
JUMBO SA (CR)	10	22	511
MARFIN INVESTMENT GROUP (CR)	264	8,069	35,206
METKA (CR)	3	12	588
MOTOR OIL (CR)	3	16	760
MYTILINEOS HOLDINGS (CR)	12	21	3,701
NATIONAL BANK (CR)	344	14,828	47,194
OPAP (CR)	35	110	2,622
OTE (CR)	52	257	2,925
P.P.A. S.A. (CR)	12	18	427
PIRAEUS BANK (CR)	274	15,482	46,703
PPC (CR)	105	401	4,907
TERNA ENERGY (CR)	1	1	1,214
TITAN CEMENT (CR)	7	12	123
VIOHALCO SA/NV (CB)	4	9	1,577
Index Options	16	47	3,462
FTSE/Athex Large Cap	16	47	3,462
Stock Options	0	0	75
ALPHA BANK (CR)	0	0	0
NATIONAL BANK (CR)	0	0	0
OPAP (CR)	0	0	45
OTE (CR)	0	0	20
PIRAEUS BANK (CR)	0	0	10
PPC (CR)	0	0	0
Total Derivatives Traded	2,061	58,987	216,306
Iolai Delivalives Itaueu	2,001	56,987	210,306

Number of Outstanding Securities Nominal Value	•	idends [1] 2014	Date of Las 2015 Dividend [2]	' Not	Shares	Closing price	% change	Previous closing price/date	Open price	Price Price Last in min max price p		Last Ask [7]	P/E after	Year	Volume	Trades	Transactions Value[8]	Company Mkt Value (thou. €)	Year Year low high	
Warrants																				
1,141,734,167				11/06/2013	- ALPHA BANK (W)	0.002	-33.33 <b>a</b>	0.003 07/04/2016	0.003	0.002 0.003 0.002	0.002/366944@0.002	8137354@0.003		2015	2,536,686	28	5,593.87	2,751,017.35	0.001 0.0	004 835
245,745,725				27/06/2013	- NATIONAL BANK (W)	0.012	¬	0.012 07/04/2016	0.013	0.011 0.013 0.012	0.01248344@0.011	204198@0.012		2015	1,053,308	66	12,331.14	2,186,169.21	0.002 0.0	125 835
843,637,022				03/07/2013	- PIRAEUS BANK (W)	0.001	¬	0.001 07/04/2016	0.001	0.001 0.001 0.001	0.001	46831775@0.001		2015	185,000	6	185.00	1,825,235.31	0.001 0.0	02 835
Main Market																				
71,417,100 0.650		0.7	14/05/2015	5 27/06/2014	- AEGEAN AIRLINES (CR)	8.55	0.35 #	8.52 07/04/2016	8.57	8.54 8.68 8.55	8.59 2@8.54	257@8.55	11.26	2015	15,486	167	133,047.27	610,616.21	6.13 8.	.74 575
11,178,000 1.12			21/04/2010	15/12/2014	- AEOLIAN INVESTMENT FUND (CR	0.570		0.570 07/04/2016	0.570	0.570 0.570 0.570	0.570 300@0.580	1500@0.620		2015	400	1	228.00	6,371.46	0.384 0.6	80 898
1,536,881,200 0.300			07/04/2008	3 27/11/2015	- ALPHA BANK (CR)	1.79	2.87 #	1.74 07/04/2016	1.76	1.76 1.81 1.79	1.79 17200@1.78	202074@1.79		2015	8,474,543	1,348	15,138,692.85	2,751,017.35	0.949 2.	.50 835
22,016,250 0.370			15/07/2009	9 11/05/2000	- ALUMIL (CR)	0.253	5.42 #	0.240 07/04/2016	0.253	0.253 0.253 0.253	0.253 60@0.234	2000@0.238		2015	22	1	5.57	5,570.11	0.216 0.2	90 175
417,608 16.00	0.8		29/04/2014	4 05/03/2013	- ANDROMEDA SA (CR)	11.83	¬	11.83 07/04/2016	11.83	11.83 11.83 11.83	11.83 1@11.83	***		2015	7	1	82.81	4,940.30	11.53 13.	.90 898
26,252,040 0.340			08/07/2010	10/06/2015	- AS COMPANY SA (CR)	0.343	¬	0.343 07/04/2016			500@0.318	2980@0.343	5.84	2015				9,004.45	0.290 0.3	79 537
86,735,980 0.310			06/07/2009	9 02/01/2002	- ATHENS MEDICAL CENTER SA (C	CR) 0.700	¬	0.700 07/04/2016			2000@0.683			2015				60,715.19	0.550 0.7	37 453
2,339,353,394 0.300			04/06/2008	3 01/12/2015 510	3 ATTICA BANK S.A. (CR)	0.096	4.35 #	0.092 07/04/2016	0.094	0.092 0.097 0.096	0.095 40348@0.095	191965@0.097		2015	860,518	191	81,516.97	224,577.93	0.066 0.2	79 835
15,300,000 0.300			30/07/2009	9 13/12/1999	- ATTICA PUBLICATIONS SA (CR)	1.21	7	1.21 07/04/2016				3576@1.09		2015				18,513.00	0.706 1.	.21 555
46,821,187 0.700			01/07/2008	3 01/03/2010	- AUDIO VISUAL ENTERPRISES (CF	₹) 0.046	4.54 #	0.044 07/04/2016	0.044	0.044 0.046 0.046	0.045 500@0.040	5000@0.045		2015	70	2	3.12	2,153.77	0.028 0.0	160 555
12,157,500 0.320		0.8	20/05/2015	5 22/11/2013	- AUTOHELLAS SA (CR)	11.30	2.17 #	11.06 07/04/2016	11.30	11.30 11.30 11.30	11.30 21@11.30	60@11.68	9.02	2015	79	1	892.70	137,379.75	9.51 11.	.50 575
8,922,944,533 0.100			31/05/2011	1 02/02/2015 485	57 BANK OF CYPRUS (CR)	0.153	0.66 #	0.152 07/04/2016	0.152	0.152 0.155 0.153	0.15433030@0.153	50000@0.154		2015	612,830	79	94,148.46	1,365,210.51	0.121 0.1	61 835
19,864,886 5.60	0.672	0.672	0.672 03/03/2016	5 02/07/2008	- BANK OF GREECE (CR)	9.12	¬	9.12 07/04/2016	9.13	9.12 9.15 9.12	9.13 3451@9.12	589@9.15			2,933	33	26,779.56	181,167.76	8.70 9.	.90 835
23,986,500 1.05			26/06/2009	9 15/03/2000	BIOKARPET S.A.(CR)	0.399	4.72 #	0.381 07/04/2016	0.293	0.293 0.399 0.399	0.386 1000@0.340	400@0.438		2015	16,148	27	6,237.00	9,570.61	0.139 0.3	99 372
15,842,391 1.51			15/07/2009	9 12/05/2000	BITROS HOLDING SA (CR)	0.199	7	0.199 07/04/2016				1400@0.180		2015				3,152.64	0.180 0.2	27 175
15,816,009 0.300			01/07/2009	9 17/07/2000	BYTE COMPUTER SA (CR)	0.290	1.75 #	0.285 07/04/2016	0.290	0.290 0.290 0.290	0.290 100@0.279	100@0.294		2015	150	1	43.50	4,586.64	0.257 0.3	22 953
368,141,297 6.70	0.354	0.36	02/07/2015	5 29/04/2013	- CC HBC AG (CR)	17.76	-0.84 <b>a</b>	17.91 07/04/2016	17.90	17.76 18.12 17.76	17.94 100@17.75	1000@17.93			49,143	119	881,553.88	6,538,189.43	15.97 19.	.58 353
101,123,806 0.360			22/07/2010	28/06/2011	- CENTRIC HOLDINGS (CR)	0.091	1.11 #	0.090 07/04/2016	0.083	0.083 0.091 0.091	0.090 3000@0.084	500@0.092		2015	14,437	9	1,294.56	9,202.27	0.067 0.1	05 575
4,034,950 0.680			01/07/2005	5 30/12/2010		CR) 0.100	¬	0.100 07/04/2016			1000@0.090	1197@0.100		2015				403.50	0.063 0.1	19 357
124,170,201 0.780			28/06/2002			0.865	1.77 #		0.851	0.851 0.870 0.865	0.863 120@0.857	3850@0.865		2015	2,800	7	2,416.65		0.672 1.	
9,907,500 0.300			06/10/2005	5 13/02/2002	3.7.67.(3.1)	0.110		0.110 07/04/2016			300@0.099	45@0.110		2015				1,007.00	0.092 0.1	
41,068,800 0.420	(0.0667)	(0.03)		5 17/02/2016	. ,	3.54		3.37 07/04/2016	3.38	3.38 3.54 3.54	3.44 50@3.46	66@3.54		2015	724	3	2,486.66		3.19 4.	
15,000,000 0.300			06/07/2007		27.100 / 27.07.00 07. (01.)	2.95		2.95 07/04/2016						2015				11,200.00	2.70 2.	
34,720,000 0.310			16/06/2010			0.106		0.109 07/04/2016		0.091 0.106 0.106	0.100 500@0.101	499@0.106		2015	14,550	14	1,453.97		0.066 0.1	
11,250,000 0.520			26/07/2010			0.430		0.430 07/04/2016	0.430	0.420 0.430 0.430	0.423 500@0.404	160@0.430		2015	1,390	7	587.45	,,,,,,,,,,,,,,,,,,,,,,,,,,,,,,,,,,,,,,,	0.301 0.4	
32,188,050 1.04			21/07/2008			0.155		0.155 07/04/2016				4651@0.140		2015					0.084 0.2	
18,435,000 1.00			07/07/2009			0.390		0.392 07/04/2016	0.388	0.388 0.392 0.390	0.391 8543@0.390	39@0.392		2015	7,157	7	2,800.33	,	0.310 0.4	
31,734,530 1.60			09/07/2007			0.181		0.181 07/04/2016				3790@0.181	40.57	2015				.,	0.144 0.2	
23,828,130 0.500			07/07/2010		EEMOLE O. I. (OT)	0.780		0.780 07/04/2016			447	480@0.850		2014			70 500 00	10,000.71	0.690 0.8	
177,001,313 1.03			05/07/2011		(,	1.17	3.54 #				1.17 19@1.17	1140@1.18		2015	61,946	167	72,500.98		0.857 1.	
82,667,000 0.300	0.05		22/0//224	22/07/2014		0.683	0.89 #	0.677 07/04/2016		0.675 0.690 0.683	0.686 300@0.677	420@0.683		2015	3,812	10	2,613.78		0.533 0.7	
26,730,187 0.600	0.05		23/06/2014			0.908	7	0.908 07/04/2016		0.908 0.908 0.908	0.908	1000@0.880		2015	100	1	90.80		0.857 1.	
14,050,971 0.340			06/07/2011	1 17/10/2002	- ELTRAK SA (CR)	1.20	7	1.20 07/04/2016				62@1.20	23.85	2015				16,861.17	0.990 1.	35 275

Hellenic Exchanges – Athens Stock Exchange S.A.

Number of Outstanding Securities Nominal Value		ends [1] 2014 20	Date of I D15 Dividend [	ast Coupon 2] Right	Note	Shares	Closing price	% change	Previous closing price/date	Open price		rice Last Ave nax price pric		Last Ask [7]	P/E after	Year	Volume	Trades	Transactions Value[8]	Company Mkt Value (thou. €)	Year Ye low hig	
Main Market																						
13,230,000 0.300			11/08/20	010 24/09/2015	;	ELVE SA (CR)	0.360	¬	0.360 07/04/2016				1000@0.355	20000@0.390	11.48	2015				4,762.80	0.327 (	0.410 37
2,185,998,765 0.300			02/05/20	008 27/11/2015	·	EUROBANK ERGASIAS (CR)	0.740	4.22 #	0.710 07/04/2016	0.720	0.715	.746 0.740	0.735 20000@0.737	109805@0.740		2015	5,330,145	1,703	3,916,100.2	3 1,617,639.09	0.241	1.03 83
7,959,900 0.600			02/06/20	010 10/12/2013	5031	EUROCONSULTANTS S.A. (CR)	1.60	¬	1.60 07/04/2016					130@1.63		2015				- 12,735.84	1.12	1.76 27
27,503,677 0.630			11/07/20	)13 18/10/1999		EUROPEAN RELIANCE INSUR. (CR)	1.45		1.45 07/04/2016				50@1.47	90@1.52	3.62	2015				- 39,880.33	1.21	1.53 85
13,673,200 0.880			18/07/20	008 26/07/2001		EVROFARMA SA (CR)	0.140	-2.10 <b>(E</b>	0.143 07/04/2016	0.140	0.140	.140 0.140	0.140 138@0.140	310@0.150	8.43	2015	62	1	8.68	3 1,914.25	0.120 (	0.270 35
106,500,000 0.600	0.36	0.2	05/05/20	015 28/01/2000	)	EYDAP S.A. (CR)	4.27	0.23 #	4.26 07/04/2016	4.22	4.22	4.44 4.27	4.33 640@4.26	700@4.30	10.41	2015	18,311	176	79,196.8	4 454,755.00	3.60	5.20 75
52,800,154 0.300	0.2		20/08/20	014 21/06/2004		F.G. EUROPE S.A. (CR)	0.616	¬	0.616 07/04/2016					499@0.555	27.22	2015				- 32,524.89	0.441 (	0.649 37
10,203,575 0.730			16/07/20	007 18/10/1999		FIERATEX SA (CR)	0.185	-9.76 <b>Œ</b>	0.205 07/04/2016	0.185	0.185 0	.185 0.185	0.190	199@0.185		2015	1	1	0.19	9 1,887.66	0.039 (	0.205 37
11,720,024 0.540	0.0394		21/08/20	014 04/11/2015	·	FLEXOPACK SA (CR)	2.67	3.49 #	2.58 07/04/2016	2.67	2.67	2.67 2.67	2.67 200@2.37	260@2.56	7.10	2015	1	1	2.6	7 31,292.46	2.25	3.00 27
4,181,450 0.500			21/08/20	000 05/03/2002		FLOUR MILLS SARANTOPOULOS SA	A 0.729	¬	0.729 07/04/2016					140@0.670		2015				- 3,048.28	0.729	1.01 35
66,948,210 0.300	0	.1005	22/09/20	015 22/09/2015	·	FOLLI FOLLIE (CR)	17.80	1.14 #	17.60 07/04/2016	17.69	17.43 1	7.84 17.80	17.77 7@17.62	1685@17.80		2015	43,108	421	766,055.20	5 1,191,678.14	12.50	18.45 53
50,992,322 1.07			21/06/20	010 16/07/2002		FOURLIS (CR)	2.92	0.69 #	2.90 07/04/2016	2.93	2.91	2.96 2.93	2.94 1000@2.90	642@2.93		2015	15,030	40	44,168.69	9 148,897.58	2.00	3.06 37
50,593,832 0.300			07/07/20	010 07/09/2011		FRIGOGLASS SA (CR)	0.311	0.32 #	0.310 07/04/2016	0.322	0.301	.330 0.311	0.314 2000@0.308	2100@0.313		2015	92,340	157	28,985.18	3 15,734.68	0.278	1.87 27
14,076,360 0.370			19/08/20	008 22/07/2003		GALAXIDI S.A. (CR)	0.249		0.249 07/04/2016	0.249	0.249 0	.249 0.249	0.249 200@0.180		24.37	2015	316	3	78.68	3,505.01	0.191 (	0.570 35
103,144,548 0.570			01/08/20	011 07/08/2015	·	GEK TERNA (CR)	1.66	1.22 #	1.64 07/04/2016	1.65	1.63	1.66 1.66	1.65 7234@1.65	23780@1.67	10.43	2015	39,353	82	65,078.2	7 171,219.95	1.05	1.68 23
8,418,750 0.300			0.12 16/12/20	015 27/06/2012	2	GEKE SA (CB)	4.85		4.85 07/04/2016					69@4.80	16.07	2015				- 40,830.94	3.90	4.85 57
24,060,000 0.300	0.017	0.02	03/08/20	015 21/01/2000	)	GEN. COMMERCIAL & IND.SA (CR)	0.356	-1.11 <b>(</b> E	0.360 07/04/2016	0.331	0.331 0	.356 0.356	0.352 635@0.331	978@0.355	14.97	2015	105	7	36.93	8,565.36	0.253 (	0.392 27
34,770,982 1.55	0.3	0.15	15/05/20	015 27/07/2000	)	GR. SARANTIS SA (CR)	8.50	1.80 #	8.35 07/04/2016	8.40	8.40	8.50 8.50	8.41 2@8.50	50@8.59	26.79	2015	14	2	117.80	295,553.35	6.56	9.00 37
101,260,000 2.13	0.1821 0	.3037 0	.3134 18/03/20	016 08/01/2014		GRIVALIA PROPERTIES (CR)	7.58	1.47 #	7.47 07/04/2016	7.53	7.42	7.59 7.58	7.55 6356@7.54	786@7.58	14.24	2015	23,111	132	174,548.83	3 767,550.80	6.46	7.70 86
8,340,750 1.18			25/06/20	09/09/2015	·	HAIDEMENOS SA (CR)	0.759	-9.96 <b>Œ</b>	0.843 07/04/2016	0.759	0.759	.759 0.759	0.760	39106@0.759		2015	5	2	3.80	6,330.63	0.759	1.04 27
101,279,627 0.380			26/06/20	008 14/07/2006		HALKOR SA (CB)	0.245	10.36 #	0.222 07/04/2016	0.248	0.224 0	.248 0.245	0.233 3000@0.213	20@0.243		2015	175	5	40.8	5 24,813.51	0.193 (	0.305 17
29,546,360 0.710			20/06/20	008 23/08/2000	)	HELLENIC CABLES SA (CR)	0.680	8.97 #	0.624 07/04/2016	0.680	0.680	.680 0.680	0.680 1000@0.580	645@0.625		2015	10	1	6.80	20,091.52	0.550 (	0.749 27
65,368,563 1.30		0.21	26/05/20	015 07/08/2015	·	HELLENIC EXCHANGES-A.S.E. (CR)	4.97	-0.60 <b>Q</b>	5.00 07/04/2016	5.00	4.97	5.02 4.97	5.00 36@4.98	1611@5.00	25.23	2015	32,531	152	162,516.79	324,881.76	3.40	5.35 87
305,635,185 2.18			31/12/20	01/10/2003	4795	HELLENIC PETROLEUM (CR)	3.62	1.97 #	3.55 07/04/2016	3.55	3.53	3.62 3.62	3.59 1800@3.60	1831@3.62	40.17	2015	61,684	319	221,259.9	1,106,399.37	2.74	4.21 5
305,732,436 0.410			08/07/20	009 28/09/2011		HYGEIA SA (CR)	0.139	6.92 #	0.130 07/04/2016	0.137	0.135 0	.141 0.139	0.139 250@0.137	13830@0.139		2015	103,826	43	14,386.29	9 42,496.81	0.078 (	0.141 45
65,441,118 0.440			24/11/20	014 11/08/2015	·	IASO SA (CR)	0.460	1.10 #	0.455 07/04/2016	0.455	0.455 0	.460 0.460	0.457 1100@0.420	14580@0.460		2015	104	4	47.5	2 30,102.91	0.360 (	0.563 45
8,298,467 0.400			30/08/19	993 08/05/2013		IDEAL GROUP SA (CR)	0.684		0.684 07/04/2016				60@0.620	576@0.752	-(6)-	2015				- 5,676.15	0.568 (	0.822 95
28,580,100 0.400	0.025		18/08/20	014 10/10/2013		IKTINOS HELLAS SA (CR)	1.02	-0.97 <b>(E</b>	1.03 07/04/2016	1.00	1.00	1.02 1.02	1.00 6666@0.882	1500@1.00	28.06	2015	605	3	605.02	29,151.70	0.891	1.15 23
9,090,000 0.900			15/05/20	009 13/10/2014		ILYDA S.A. (CR)	0.550		0.550 07/04/2016					4977@0.500		2015				- 4,999.50	0.500 (	0.590 95
20,578,374 0.620		0.4	04/06/20	)15 18/05/2015	·	INFORM P. LYKOS SA (CR)	0.480		0.480 07/04/2016				1000@0.440	200@0.493		2015				- 9,877.62	0.418 (	0.594 27
11,233,200 0.730			12/07/20	010 30/07/1999		INTERTECH SA (CR)	0.194		0.194 07/04/2016				499@0.158	5005@0.189		2015				- 2,179.24	0.120 (	0.229 95
34,986,430 0.440			25/07/20	008 23/02/2010	)	INTERWOOD-XYLEMPORIA (CR)	0.063		0.063 07/04/2016				2565@0.063			2015				- 2,599.44	0.063 (	0.093 23
2,566,836 0.440			13/08/20	010 09/01/2007		INTERWOOD-XYLEMPORIA (PR)	0.154		0.154 07/04/2016					16007@0.150		2015				- 2,599.44	0.154 (	0.189 23
23,154,250 1.36			12/08/20	008 02/08/2010	)	INTRACOM CONSTR. (CR)	0.374	-6.50 <b>Q</b>	0.400 07/04/2016	0.430	0.360	.430 0.374	0.362	240@0.374		2015	1,871	13	677.5	8,659.69	0.222 (	0.440 23
133,025,996 1.41			03/07/20	07/01/2002	2	INTRACOM HOLDINGS (CR)	0.344	4.56 #	0.329 07/04/2016	0.332	0.330 0	.345 0.344	0.337 500@0.335	2100@0.343		2015	57,494	79	19,378.9	9 45,760.94	0.245 (	0.372 95
158,961,721 0.300			30/05/20	013 14/11/2007		INTRALOT (CR)	1.07		1.07 07/04/2016	1.07	1.07	1.10 1.07	1.08 6639@1.07	4640@1.10		2015	22,530	32	24,363.49	9 170,089.04	1.01	1.21 57
77,654,850 0.580			01/07/20	)11 21/02/2003		J & P - AVAX SA (CR)	0.257	6.64 #	0.241 07/04/2016	0.237	0.237	.266 0.259	0.248 2600@0.250	826@0.259		2015	6,046	19	1,500.7	1 19,957.30	0.208 (	0.358 23
136.059.759 1.19	0.18	0.18	23/12/20	014 05/03/2014		JUMBO SA (CR)	11.45	-0.35 <b>(F</b>	11.49 07/04/2016	11 50	11 36 1	1.50 11.45	11.43 624@11.44	25585@11.49	20.07	2015	153,342	325	1,753,022.50	1.557.884.24	8 75	11.98 37

Hellenic Exchanges – Athens Stock Exchange S.A.

Number of Outstanding Securities Nominal Value		ends [1] 014 201	Date of Last ( 5 Dividend [2]	Coupon Right	Note	Shares	Closing price	% change	Previous closing price/date	Open price		Price Last Avo max price pric		Last Ask [7]	P/E after	Year	Volume	rades T	ransactions Value[8]	Company Mkt Value (thou. €)		ear Sector igh 4]
Main Market																						
9,742,920 0.400	0.01	0.01	10/08/2015	14/07/2000		KARAMOLEGOS SA (CR)	0.940	¬	0.940 07/04/2016				500@0.890	3003@0.940	-(6)-	2015				9,158.34	0.601	1.14 357
14,679,792 1.68			24/06/2014	04/09/2000		KARATZIS SA (CR)	3.78	-0.53 Œ	3.80 07/04/2016	3.80	3.70	3.85 3.70	3.79 100@3.71	120@3.80	10.85	2015	374	5	1,415.75	55,489.61	3.44	3.95 272
13,202,756 0.350			01/07/2004	05/08/2014		KEKROPS SA (CR)	0.207	-24.73 Œ	0.275 07/04/2016	0.193	0.193 (	0.249 0.249	0.206 200@0.207	270@0.239		2015	177	6	36.40	2,732.97	0.175	0.330 863
7,595,160 0.600			08/08/2008	18/08/2010		KIRIAKOULIS SHIPPING SA (CR)	0.538	¬	0.538 07/04/2016					3255@0.485	66.99	2015				4,086.20	0.220	0.586 575
23,648,700 0.350			13/07/2011	31/03/2015		KLEEMAN HELLAS SA (CR)	1.57	¬	1.57 07/04/2016	1.57	1.57	1.58 1.58	1.57 2500@1.57	1000@1.60	18.94	2015	3,597	8	5,647.76	37,128.46	1.21	1.60 275
40,219,218 0.300			25/05/2009	09/07/2013		KLOUKINAS - LAPPAS SA (CR)	0.260	-3.35 Œ	0.269 07/04/2016	0.269	0.253	0.269 0.260	0.258 60@0.247	88@0.260		2015	513	8	132.56	10,457.00	0.218	0.300 235
21,224,340 0.420			02/07/2008	25/04/2006		KORDELLOS BROS SA (CR)	0.268	-7.59 Œ	0.290 07/04/2016	0.265	0.265	0.268 0.268	0.265	800@0.261		2015	1,106	3	293.37	5,688.12	0.216	0.290 175
13,586,500 0.390			25/06/2010	28/05/2008		KORRES (CR)	3.15	-0.32 Œ	3.16 07/04/2016	3.15	3.15	3.15 3.15	3.15 2272@3.15	299@3.18		2015	560	4	1,764.00	42,797.48	2.92	3.90 376
29,480,000 0.420			19/07/2010	01/08/2007		KRETA FARM SA (CR)	0.488	¬	0.488 07/04/2016				200@0.401	148@0.480		2015				14,386.24	0.300	0.488 357
33,065,136 0.380		0.06	04/08/2015	16/09/2013		KRI-KRI S.A. (CR)	1.56	-1.89 Œ	1.59 07/04/2016	1.57	1.56	1.57 1.56	1.56 200@1.57	790@1.65	13.42	2015	1,000	3	1,561.20	51,581.61	1.52	1.90 357
15,804,800 0.360			15/06/2010	12/03/2004		KTIMA KOSTAS LAZARIDIS SA (CR)	0.370	¬	0.370 07/04/2016					700@0.407		2015				5,847.78	0.203	0.370 353
23,719,554 0.990	0	2406	14/08/2015	15/09/2014		KYRIAKIDIS MARBLES SA (CR)	2.41	7	2.41 07/04/2016	2.41	2.41	2.41 2.41	2.41 484@2.41	5@2.46	9.22	2015	3,920	7	9,447.20	57,164.13	2.11	2.52 235
79,721,775 0.300			30/05/2007	23/06/2014		LAMDA DEVELOPMENT SA (CR)	3.96	3.13 #	3.84 07/04/2016	3.87	3.87	4.04 3.96	3.99 108@3.96	1550@4.00		2015	21,135	102	84,399.62	315,698.23	3.12	4.24 863
21,364,000 1.12			05/07/2010	10/08/2005		LAMPSA HOTEL SA (CR)	16.50	0.61 #	16.40 07/04/2016	16.50	16.50	16.50 16.50	16.50 50@15.88	60@16.50	75.08	2015	30	3	495.00	352,506.00	15.32	17.00 575
5,939,268 0.620			10/07/2003	03/01/2002		LANAKAM SA (CR)	0.580	¬	0.580 07/04/2016					1051@0.600		2015				3,444.78	0.580	0.638 376
7,734,375 1.00			09/07/2007 (	07/01/2011		LIVANIS SA (CR)	0.117	-9.30 Œ	0.129 07/04/2016	0.117	0.117	0.117 0.117	0.117	2530@0.117		2015	10	1	1.17	904.92	0.072	0.148 555
4,740,000 0.860				14/03/2003		LOGISMOS S.A. (CR)	0.429	¬	0.429 07/04/2016				202@0.387	600@0.427		2015				2,033.46	0.429	0.489 953
17,125,062 0.940			01/06/2010 (	02/02/2015		LOULIS MILLS SA (CR)	1.78	7	1.78 07/04/2016					300@1.79	52.02	2015				30,482.61	1.35	1.78 357
939,385,586 0.300			26/04/2007	29/08/2014		MARFIN INVESTMENT GROUP (CR)	0.139	20.87 #	0.115 07/04/2016	0.116	0.116	0.141 0.139	0.131 9683@0.139	40000@0.140		2015	7,692,661	991	1,009,295.2	130,574.60	0.048	0.141 877
9,819,370 0.690			14/08/2007	09/01/2004		MATHIOS REFRACTORY SA (CR)	0.220	¬	0.220 07/04/2016				600@0.201			2015				2,160.26	0.220	0.345 235
468,700	0.65	1	25/06/2015	21/05/2004		MERMEREN KOMB. A.D. PR. (GDR)	5.41	-3.05 Œ	5.58 07/04/2016	5.87	5.41	5.87 5.41	5.66 348@5.41	10@5.69	0.52	2015	11	3	62.27	2,535.67	4.87	8.49 177
51,950,600 0.320	0.3	0.5	08/05/2015	21/10/2005		METKA (CR)	6.53	-1.06 Œ	6.60 07/04/2016	6.60	6.53	6.69 6.53	6.61 30@6.52	100@6.63	19.60	2015	8,529	110	56,332.00	339,237.42	6.24	7.30 275
10,500,000 0.950			24/06/2008	19/12/2013		MEVACO SA (CR)	0.900	5.88 #	0.850 07/04/2016	0.900	0.900	0.900 0.900	0.900 798@0.900			2015	202	2	181.80	9,450.00	0.705	1.02 275
6,700,000 0.800	0.16	0.03	26/06/2015	29/05/2014		MILLS KEPENOS (CR)	1.38	-9.80 Œ	1.53 07/04/2016	1.40	1.38	1.40 1.38	1.39	1890@1.38	13.30	2015	160	2	222.80	9,246.00	1.38	1.89 357
6,200,000 0.500			22/06/2010	01/11/1995		MINERVA KNITWEAR SA (CB)	0.045	¬	0.045 07/04/2016				3000@0.041			2015				279.00	0.045	0.092 376
12,417,000 0.480			28/07/2008 (	06/09/2011		MLS MULTIMEDIA SA (CR)	3.14	0.64 #	3.12 07/04/2016	3.11	3.11	3.14 3.14	3.12 50@3.07	956@3.14	19.28	2015	3,010	21	9,395.28	38,989.38	2.75	3.77 953
11,700,000 0.590			02/06/2009	24/07/2012		MOTODYNAMICS S.A. (CR)	0.340	¬	0.340 07/04/2016				1000@0.306	500@0.340	12.41	2015				3,978.00	0.306	0.549 537
110,782,980 0.750	0.2		0.15 07/12/2015	04/11/2013		MOTOR OIL (CR)	9.38	-0.11 Œ	9.39 07/04/2016	9.48	9.38	9.48 9.38	9.39 908@9.38	10536@9.39	5.17	2015	49,652	257	466,393.52	1,039,144.35	8.13	10.40 53
116,915,862 0.970			11/05/2009	19/10/2015		MYTILINEOS HOLDINGS (CR)	3.38	2.42 #	3.30 07/04/2016	3.36	3.34	3.41 3.38	3.38 5140@3.37	300@3.40		2015	37,472	244	126,498.63	395,175.61	2.70	3.70 175
8,321,682 0.670			17/08/2007	23/11/1999		N. LEVEDERIS SA (CB)	0.220	10.00 #	0.200 07/04/2016	0.220	0.220	0.220 0.220	0.220	92@0.220		2015	108	12	23.76	4,509.82	0.138	0.220 175
2,160,524 0.670	0.0436 0	0436	29/07/2015	23/11/1999		N. LEVEDERIS SA (PB)	1.24	¬	1.24 07/04/2016					100@1.12		2015				4,509.82	1.24	1.25 175
11,510,102 0.890			24/06/2005 (	06/10/1999		NAFPAKTOS TEXTILE IND. SA (CB)	0.211	7	0.211 07/04/2016				10@0.210	23@0.211		2015				2,428.63	0.135	0.313 376
6,340,000 0.600			30/11/2009	04/12/2015		NAKAS MUSIC	0.850	¬	0.850 07/04/2016					20@0.850	8.85	2015				5,389.00	0.600	0.900 537
9,147,151,527 0.300			16/05/2008	30/11/2015		NATIONAL BANK (CR)	0.239	4.83 #	0.228 07/04/2016	0.233	0.229	0.242 0.239	0.238 32000@0.238	61905@0.240		2015	21,098,653	1,817	5,016,748.97	2,186,169.21	0.099	0.340 835
23,935,280 0.300			29/06/2009	13/06/2000		NAYTEMPORIKI PUBLISHING SA(CR)	0.092	-1.08 Œ	0.093 07/04/2016	0.092	0.092	0.092 0.092	0.092 129@0.085	50@0.093		2015	31	1	2.85	2,202.05	0.049	0.093 555
27,848,000 0.300	0.004 0	0032	18/08/2015 (	02/09/2003		NEWSPHONE HELLAS SA (CR)	0.200	7	0.200 07/04/2016				400@0.180	500@0.198	8.40	2015				5,569.60	0.135	0.250 279
22,996,875 1.25			24/06/2011	02/02/2016		NEXANS HELLAS SA (CR)	0.899	¬	0.899 07/04/2016				100@0.821	158@0.950		2015				20,674.19	0.781	1.09 273
290,612,964 0.300			08/07/2008	21/03/2016		NIREFS SA (CR)	0.159	13.57 #	0.140 07/04/2016	0.147	0.142	0.159 0.159	0.152 200@0.153	1653@0.159	0.23	2015	46,981	58	7,132.22	2 46,207.46	0.067	0.172 357

Hellenic Exchanges – Athens Stock Exchange S.A.

Number of Outstanding Securities Nominal Value	Dividends [ 2013 2014	•	ite of Last C dend [2]	coupon Right	Note	Shares	Closing price	% change	Previous closing price/date	Open price		Last Avg price price	Last Bid [7]	Last Ask [7]	P/E after	Year	Volume	Trades -	Fransactions Value[8]	Company Mkt Value (thou. €)	Year Yea low high	0000
Main Market																						
319,000,000 0.300	0.25 0.7017	0.17 1	1/09/2015 2	5/04/2001		OPAP (CR)	6.33	2.10 #	6.20 07/04/2016	6.20	6.17 6.3	3 6.33	6.27 580@6.28	775@6.34	9.57	2015	386,887	1,209	2,424,836.37	2,019,270.00	5.16	7.65 57
490,150,389 2.83	0.08	2	5/06/2015 1	8/06/1998		OTE (CR)	7.64	1.87 #	7.50 07/04/2016	7.50	7.49 7.6	9 7.64	7.61 200@7.58	18984@7.65	40.44	2015	345,726	697	2,631,124.44	3,744,748.97	6.55	9.19 65
25,000,000 2.00	0.12 0.099	2	5/06/2015 0	8/08/2003		P.P.A. S.A. (CR)	11.44	2.60 #	11.15 07/04/2016	11.45	11.30 11.6	5 11.44	11.45 20@11.40	419@11.44	34.15	2015	17,595	195	201,525.25	286,000.00	9.80 1	14.78 27
4,971,466 1.46		0	4/07/2007 0	8/10/2003		PAIRIS SA (CR)	0.179	¬	0.179 07/04/2016					4373@0.179		2015				889.89	0.179 0	0.179 27
3,953,090 0.900	0.067	2	7/05/2015 0	5/12/2012		PAPERPACK (CR)	1.04	¬	1.04 07/04/2016				363@0.975	453@1.04	3.28	2015				4,111.21	0.651	1.07 27
50,797,369 0.310		1	7/08/2000 1	2/10/2010		PAPOUTSANIS (CR)	0.195	1.04 #	0.193 07/04/2016	0.195	0.195 0.19	5 0.195	0.195	1040@0.193		2015	33	1	6.44	9,905.49	0.174 0	0.217 37
7,070,400 0.930		1	3/05/2010 2	5/05/2015		PETROPOULOS PETROS (CR)	3.72	0.81 #	3.69 07/04/2016	3.64	3.63 3.7	2 3.72	3.67 299@3.63	50@3.77	34.88	2015	1,267	24	4,645.77	26,301.89	3.43	4.04 27
8,733,183,280 0.300		1	5/05/2008 2	7/11/2015		PIRAEUS BANK (CR)	0.209	2.96 #	0.203 07/04/2016	0.203	0.203 0.21	6 0.209	0.210187385@0.208	113199@0.209		2015	34,399,950	1,918	7,226,444.45	1,825,235.31	0.067 0	0.293 83
22,080,000 0.330	0.2	2	1/05/2014 2	7/04/2015		PLAISIO COMPUTERS SA (CR)	4.00		4.00 07/04/2016	4.10	3.99 4.1	0 4.00	3.99 110@3.97	4866@4.00	13.17	2015	3,139	25	12,531.50	88,320.00	3.87	4.56 95
232,000,000 4.60	0.05	2	0/07/2015 1	2/12/2001		PPC (CR)	2.92	0.69 #	2.90 07/04/2016	2.90	2.87 2.9	7 2.92	2.93 2313@2.92	1854@2.94		2015	338,942	504	993,182.33	677,440.00	2.34	4.08 75
11,812,193 0.470	0.02	2	5/03/2015 1	5/11/2006		PROFILE SA (CR)	0.420	7	0.420 07/04/2016	0.420	0.420 0.42	0 0.420	0.420 315@0.411	2775@0.420		2015	200	1	84.00	4,961.12	0.388 0	0.546 <b>9</b> 5
27,345,120 0.470		1	3/07/2005 2	6/02/2014		QUALITY & RELIABILITY SA (CR)	0.296	2.78 #	0.288 07/04/2016	0.296	0.296 0.29	6 0.296	0.296	80@0.272		2015	12	1	3.55	8,094.16	0.251 0	0.320 <b>9</b> 5
11,962,443 0.300		0	5/09/2008 2	1/01/2016		QUEST HOLDINGS (CR)	4.00	0.76 #	3.97 07/04/2016	3.99	3.99 4.0	0 4.00	4.00 400@3.99	50@4.12		2015	1,225	6	4,899.50	47,849.77	3.30	4.15 <b>9</b> 5
57,434,884 1.31		0	5/06/2008 1	2/06/2009		REDS S.A. (CR)	0.307	-6.12 <b>Œ</b>	0.327 07/04/2016	0.350	0.307 0.35	0 0.307	0.307 499@0.307	900@0.338		2015	250	3	76.79	17,632.51	0.300 0.	).389 86
22,280,000 0.300		1	1/04/2011 2	3/02/2007		REVOIL (CR)	0.310	-3.13 <b>Œ</b>	0.320 07/04/2016	0.226	0.226 0.31	0 0.310	0.308 1000@0.241	468@0.310	9.96	2015	104	3	31.99	6,906.80	0.169 0.	).357 5
7,500,000 0.800	0.0863 0.1	1	9/06/2015 1	0/02/2014		S.KANAKIS SA (CR)	1.85	2.78 #	1.80 07/04/2016	1.85	1.85 1.8	5 1.85	1.85 50@1.79	1900@1.80	7.90	2015	107	2	197.95	13,875.00	1.75	2.25 3
52,067,296 0.300		2	3/12/2003 2	4/01/2007		SELECTED TEXT. IND. ASSOC (CR)	0.134	3.08 #	0.130 07/04/2016	0.134	0.134 0.13	4 0.134	0.134 2000@0.095	585@0.134		2015	15	1	2.01	6,977.02	0.084 0.	).188 3
204,235,184 0.300		0	1/07/2008 3	0/07/2012		SELONDA AQUACULTURE SA (CR)	0.130	9.24 #	0.119 07/04/2016	0.119	0.119 0.13	0 0.130	0.125 500@0.122	1463@0.130		2015	36,887	35	4,601.77	26,550.57	0.074 0.	).130 3!
6,456,530 1.61		2'	9/06/2001 0	2/08/2010		SPACE HELLAS SA (CR)	0.945		0.945 07/04/2016					300@0.935	7.20	2015				6,101.42	0.664	1.28 95
28,438,268 0.300		2	1/08/2006 2	4/11/1999		SPIROY AGRICULTURE SA (CR)	0.699	¬	0.699 07/04/2016					150@0.660		2015				19,878.35	0.630 0	0.700 13
40,693,350 5.00		0	3/07/2006 2	6/05/2015		TECHNICAL OLYMPIC SA (CR)	0.678	-3.00 Œ	0.699 07/04/2016	0.713	0.664 0.71	3 0.678	0.686 100@0.675	115@0.699		2015	1,639	23	1,124.61	27,590.09	0.565 0	0.831 37
109,314,400 0.300		2	3/05/2012 0	5/08/2015		TERNA ENERGY (CR)	2.73	-2.50 <b>Œ</b>	2.80 07/04/2016	2.80	2.73 2.8	4 2.73	2.79 1072@2.72	2300@2.75	-(6)-	2015	59,188	199	165,088.38	298,428.31	1.92	2.92 75
36,300,000 1.12	0.285 0.24	0	3/08/2015 1	2/12/2007		THESSALONIKA WATER & SEWERAG	3.19	0.31 #	3.18 07/04/2016	3.19	3.19 3.1	9 3.19	3.19 30@3.10	1070@3.17	8.54	2015	30	1	95.70	115,797.00	2.65	3.24 75
45,094,620 0.660	0.05 0.0225	2	0/04/2015 0	1/11/1999		THRACE PLASTICS SA (CR)	1.42	0.71 #	1.41 07/04/2016	1.41	1.41 1.4	5 1.42	1.42 3489@1.42	1500@1.43	-(6)-	2015	20,639	46	29,387.26	64,034.36	1.25	1.45 13
77,063,568 4.00	0.1551	2	4/06/2015 2	5/06/2004		TITAN CEMENT (CR)	18.00	0.06 #	17.99 07/04/2016	18.08	18.00 18.2	0 18.00	18.14 8@17.96	50@18.12	25.33	2015	17,914	204	324,972.89	1,470,402.78	14.86 2	20.00 23
7,568,960 4.00	0.1551	2	4/06/2015 2	5/06/2004		TITAN CEMENT CO. (PR)	11.00		11.00 07/04/2016				30@10.71	70@10.97	15.48	2015				1,470,402.78	7.36 1	11.44 23
10,080,000 3.00	0.6 1.95	0	4/05/2015 2	7/08/2001		TPA SA (CR)	19.92	-5.10 <b>Œ</b>	20.99 07/04/2016	21.40	19.92 21.4	0 19.92	20.24 39@19.92	459@21.40	11.21	2015	28	10	566.62	200,793.60	18.10 2	24.10 27
15,627,315 0.300		1	5/11/1992 0	3/12/2012		UNIBIOS (CR)	0.068	¬	0.068 07/04/2016				600@0.060	914@0.068		2015				1,062.66	0.053 0	0.091 23
18,810,000 0.400		0	3/07/2010 1	4/11/2007		VARVERIS - MODA BAGNO SA (CR)	0.150		0.150 07/04/2016					2180@0.135		2015				2,821.50	0.115 0	0.165 23
259,189,761			2	6/02/2016		VIOHALCO SA/NV (CB)	1.05	¬	1.05 07/04/2016	1.04	1.03 1.0	7 1.05	1.05 2@1.05	2892@1.07			148,691	272	155,311.61	272,149.25	0.928	1.67 27
4,968,600 2.88		0	1/07/1998 1	4/12/1998		VIS SA (CR)	0.869	¬	0.869 07/04/2016					1000@0.936		2015				4,317.71	0.611	1.00 2
6,325,000 0.600		0	2/05/2014 1	7/02/2014		VOGIATZOGLOU SYSTEMS SA (CR)	1.01		1.01 07/04/2016					1408@1.08		2015				6,388.25	0.978	1.12 27
Exchange Trac	ded Funds	(ETFs)																				-
6,030,903			2	4/01/2008		ALPHA ETF FTSE Athex Large Cap	1.53	1.19 #	1.51 07/04/2016	1.53	1.53 1.5	3 1.53	1.53 1000@1.49				1	1	1.53		1.13	1.81 120
294,878			2	9/06/2009		NBGAM ETF	6.57	1.39 #	6.48 07/04/2016	6.57	6.57 6.5	7 6.57	6.57				2	1	13.14		4.50	7.23 120
388,550			0	3/11/2010		NBGAM ETF GREECE & TURKEY 30	5.80	-0.69 Œ	5.84 07/04/2016	5.80	5.80 5.8	0 5.80	5.80				2	1	11.60		4.90	5.94 120

Number of Outstanding Securities Nominal Value		ends [1] 014 20	Date of Last Coupon No. 115 Dividend [2] Right	ote Shares	Closing price	% change	Previous closing price/date	Open price		e Last Avg v price price	Last Bid [7]	Last Ask [7]	P/E after	Year	Volume	rades Tran Va	sactions alue[8]	Company Mkt Value (thou. €)	Year Year low high	
Low Dispersio	n																			
14,000,000 4.15			23/04/2010 29/06/1999 4	815 ALPHA REAL ESTATE SA(CR)	4.57	0.66 #	4.54 07/04/2016	4.54	4.54 4.	71 4.71	4.58 40@4.67	103@4.71	23.09	2015	251	8	1,148.2	1 63,980.00	4.20 6	6.00 863
63,900,000 3.00			23/06/2003 04/11/2008 4	816 ASTIR PALACE SA (CR)	3.18	2.25 #	3.11 07/04/2016	3.11	3.11 3.	19 3.18	3.18 70@3.03	134@3.20		2015	563	5	1,788.0	0 203,202.00	2.90 3	3.51 5753
134,652,904 0.800			09/08/2004 08/03/2006 4	814 ATHENA SA (CR)	0.130		0.130 07/04/2016					3000@0.124		2015				- 17,504.88	0.018 0.	.130 235
191,660,320 0.300			20/07/2009 29/12/2010 4	817 ATTICA HOLDINGS (CR)	0.716	2.29 #	0.700 07/04/2016	0.749	0.715 0.7	49 0.716	0.716 660@0.716	2000@0.749	-(6)-	2015	3,384	5	2,422.4	4 137,228.79	0.490 0.	.749 5759
13,404,440 8.63			02/04/2001 06/03/1992 4	822 IONIAN HOTELS SA (CR)	10.00		10.00 07/04/2016					799@10.00	61.83	2015				- 134,044.40	5.64 10	0.00 5753
2,760,000 11.83	8.5	9.3	23/06/2015 16/07/1990 4	823 KARELIA TOBACCO CO. SA (CB)	250.45		250.45 07/04/2016				4@227.50	10@249.00	12.94	2015				- 691,242.00	228.00265	5.00 378
106,980,050 2.25			25/07/2008 24/02/2014 5	046 MINOAN LINES SA (CR)	2.30		2.30 07/04/2016	2.30	2.30 2.	30 2.30	2.30 2500@1.84	319@2.30	15.18	2015	800	6	1,840.0	0 246,054.12	2.00 2	2.30 5759
255,494,534 3.00			02/03/2012 23/12/2015 5	104 NBG PANGAEA (CR)	3.98		3.98 07/04/2016	3.98	3.98 3.	98 3.98	3.98 746@3.91		20.45	2015	127	1	505.4	6 1,016,868.25	3.45 6	6.03 867
17,240,776 0.370			14/07/2005 30/09/2003 4	827 PERSEUS SA (CR)	0.490		0.490 07/04/2016					94@0.498	3.59	2015				- 8,447.98	0.277 0.	.520 357
54,888,240 1.13	0.09		25/04/2014 22/03/2006 5	100 TRASTOR REAL EST. INV. CO.(CR	0.850	¬	0.850 07/04/2016				700@0.801	601@0.990		2015				- 46,655.00	0.611 1	1.25 <b>867</b>
Surveillance																				
13,000,000 1.00			01/08/2007 07/04/2000 5	093 AKRITAS SA (CR)	0.131		0.131 07/04/2016	0.131	0.131 0.1	31 0.131	0.131 51@0.140	20@0.157		2015	20	2	2.6	2 1,703.00	0.061 0.	.530 2353
14,870,100 0.300			15/05/2008 26/09/2011 4	844 ALPHA GRISSIN S.A. (CR)	0.032		0.032 07/04/2016							2015				- 475.84	0.019 0.0	.032 9533
2,969,713 0.300			02/07/2008 28/02/2011 4	958 ANEK LINES SA (PR, issue '96)	0.154		0.154 07/04/2016					48@0.124	64.42	2015				- 14,868.41	0.154 0.2	.240 5759
312,163 0.300			02/07/2008 28/02/2011 4	959 ANEK LINES SA (PR, issue '90)	0.440		0.440 07/04/2016						-(6)-	2015				- 14,868.41	0.440 1	1.04 5759
185,373,016 0.300			02/07/2008 28/02/2011 4	957 ANEK LINES SA (CR)	0.077	10.00 #	0.070 07/04/2016	0.077	0.077 0.0	77 0.077	0.077 10000@0.070	3341@0.077	32.21		41,000	14	3,157.0	0 14,868.41	0.050 0.0	.079 5759
20,255,805 0.300			22/08/2006 02/08/2010 4	881 AXON HOLDING SA (CR)	0.009		0.009 07/04/2016				842@0.009			2015				- 182.30	0.009 0.0	.070 4533
17,579,754 4.16			18/08/2006 02/08/2010 5	097 BIOTER SA (CR)	0.055		0.055 07/04/2016				499@0.045	112@0.055		2015				- 966.89	0.038 0.	.149 235
14,173,104 0.300			11/08/2010 28/11/2013 5	055 DIONIC (CR)	0.037	-7.50 <b>Œ</b>	0.040 07/04/2016	0.037	0.037 0.0	44 0.037	0.037 5000@0.038	14972@0.040	0.11	2015	5,803	4	214.7	3 524.40	0.024 0.0	.054 279
15,878,748 0.480			10/07/2006 22/03/2004 5	095 DOMIKI KRITIS SA (CR)	0.250		0.250 07/04/2016					2948@0.240		2015				3,969.69	0.203 0.3	.318 235
3,961,300 1.28			29/06/2004 03/08/2000 5	080 DUROS SA (CR)	0.240		0.240 07/04/2016					545@0.240		2015				- 950.71	0.240 0.3	.300 3763
7,085,888 1.59			02/07/1996 06/09/2010 4	690 ELVIEMEK (CR)	3.97		3.97 07/04/2016					70@3.18		2015				- 28,130.98	3.97 3	3.97 8633
6,000,000 0.600			13/06/2008 08/04/2004 4	886 EUROBROKERS S.A. (CR)	0.009		0.009 07/04/2016							2015				- 54.00	0.009 0.0	.009 853
21,820,410 0.800			22/05/2008 02/08/2011 4	882 EUROMEDICA SA (CR)	0.010		0.010 07/04/2016				4000@0.008			2015				- 218.20	0.010 0.0	.028 4533
110,097,185 0.300			04/12/2013 5	033 Forthnet (CR)	0.302		0.302 07/04/2016				750@0.311			2015				- 33,249.35	0.302 0.3	.750 953
77,376,446 0.340			23/05/2005 18/08/2011 5	094 G.E. DIMITRIOU (CR)	0.012		0.012 07/04/2016					100@0.011		2015				928.52	0.006 0.0	.012 3722
1,270,000 0.300			06/07/2007 06/02/2013 5	007 GIRAKIAN PROFIL SA (CB)	0.090	¬	0.090 07/04/2016				900@0.108			2015				- 114.30	0.075 0.	.167 175
1,540,000 0.600			08/08/1994 19/09/2000 5	058 J.BOUTARIS & SON HOLD. (PB)	0.050		0.050 07/04/2016					98@0.040		2015				- 1,008.65	0.006 0.0	.062 353!
25,179,640 0.600			08/08/1994 19/09/2000 5	057 J.BOUTARIS & SON HOLD. SA (CE	0.037	¬	0.037 07/04/2016				4000@0.030	100@0.044		2015				1,008.65	0.025 0.0	.070 353
7,125,216 0.650			01/07/2005 14/12/1999 4	955 KRE.KA SA (CR)	0.122	¬	0.122 07/04/2016				1000@0.122	2000@0.146		2015				- 869.28	0.090 0.	.146 3573
51,081,030 1.00			20/08/2007 03/09/2007 4	912 LAVIPHARM SA (CR)	0.102	-1.92 <b>(E</b>	0.104 07/04/2016	0.110	0.091 0.1	10 0.091	0.102 4800@0.091	950@0.109		2015	7,500	10	768.0	5,210.27	0.088 0.	.155 457
4,419,616 1.58			21/07/2011 04/03/2015 4	983 MEDICON S.A (CR)	0.385		0.385 07/04/2016				600@0.308	250@0.460	1.06	2015				- 1,701.55	0.321 0.4	.465 453
20,231,328 0.600			15/07/2008 25/06/2004 4	879 NIKAS SA (CR)	0.110		0.110 07/04/2016					1000@0.132		2015				- 2,225.45	0.070 0.	.119 357
14,967,940 0.500			21/05/2008 04/01/2008 4	956 PASAL DEVELOPMENT S.A. (CR)	0.091	19.74 #	0.076 07/04/2016	0.091	0.091 0.0	91 0.091	0.091 13160@0.091			2015	11,340	3	1,031.9	4 1,362.08	0.058 0.	.130 8633
24,319,250 0.300			09/07/2002 04/07/2007 5	054 PROODEFTIKH SA (CR)	0.077	¬	0.077 07/04/2016	0.077	0.077 0.0	77 0.077	0.077 2500@0.063	5000@0.070		2015	500	2	38.5	0 1,872.58	0.050 0.0	.092 235
65,326,268 0.530			04/07/2007 19/07/2006 4	750 SATO SA (CR)	0.014	¬	0.014 07/04/2016				15000@0.015			2015				914.57	0.014 0.	.103 3720
7,914,480 0.300			23/06/2008 29/06/2011 4	888 SEAKIANAKIS SA (CR)	0.395	7	0.395 07/04/2016				200@0.366	5450@0.395		2015				- 3,126.22	0.360 5	5.64 5379

Hellenic Exchanges – Athens Stock Exchange S.A.

Number of Outstanding Securities Nominal Value		dends [ 2014	1] Dai 2015 Divid	te of Last dend [2]	. N	ote Shares	Closing price	% change	Previous closing price/date	Open price		Last Avg price price	Last Bid [7]	Last Ask [7]	P/E after		Volume	Trades	Transactions Value[8]	Company Mk Value (thou. €		ear Year : low high	Sector 4]
Surveillance																							
10,186,667 1.35			24	/06/2008	02/02/2016 4	887 SIDMA SA (CR)	0.380	7	0.380 07/04/2016		 			510@0.379		2015				3,870	).93	0.096 0.380	175
16,383,428 0.300			25	/06/2002	21/06/2013 4	997 VARVARESSOS SA (CB)	0.031	7	0.031 07/04/2016		 		42000@0.037			2015				507	1.89	0.006 0.031	376
13,191,620 0.620			04	/08/2010	09/09/2002 4	977 YALCO - CONSTANTINOU SA (CB	0.056	¬	0.056 07/04/2016		 		173@0.060			2015		-		738	3.73	0.055 0.143	372
Under Deletion	ı																						
1,130,180 0.440			20	/06/2003	02/07/2014 5	092 COMPUCON SA (CR)	0.013	7	0.013 07/04/2016		 		3000@0.011			2015				14	1.69	0.013 0.019	953
9,567,289 0.300			01	/07/2004	19/11/2007 5	062 MARAC ELECTRONICS (CR)	0.298		0.298 07/04/2016		 			15380@0.239		2014				2,851	.05	0.298 0.298	957
766,000 1.00			01	/07/2004	11/12/2012 4	937 TRIA ALFA SA (CR)	2.59	¬	2.59 07/04/2016		 			270@3.10		2015		-		2,317	.14	1.80 2.59	376
245,000 1.00			19	/07/2010	11/12/2012 4	938 TRIA ALFA SA (PR)	1.36		1.36 07/04/2016		 			300@1.63		2015		-		2,317	/.14	1.36 1.36	376
4,737,503 0.320			22	//06/2005	22/09/2015 5	091 VARANGIS AVEPE S.A. (CR)	0.300	¬	0.300 07/04/2016		 			34@0.240		2015		-		1,421	.25	0.300 0.300	372
Suspension St	tatus																						
33,301,715 0.320			27	//06/2003	08/07/2009 4	978 AEGEK (CR)	0.043	7	0.043 31/03/2016		 			3310@0.049						1,431	.97	0.029 0.072	235
5,000,000 0.400			03	/06/2009	01/09/2014 5	087 ALCO HELLAS SA (CR)	0.180	7	0.180 31/03/2015		 									900	0.00	0.180 0.180	175
5,025,000 0.300			05	/07/2005	14/03/2002 5	023 ALSINCO S.A (CR)	0.043		0.043 29/11/2013		 									216	80.0	0.043 0.043	376
215,246,452 0.300			25	/06/2001	24/09/2001 4	446 ALTEC SA (CR)	0.012		0.012 30/11/2015		 									2,582	2.96	0.012 0.012	953
21,382,067 0.300			02	/10/2006	15/02/2006 4	628 ATERMON (CR)	0.120	7	0.120 31/03/2010		 									2,565	i.85	0.120 0.120	555
81,644,555 0.300			01	/07/2008	02/09/2002 5	098 ATTI - KAT SA (CR)	0.012		0.012 29/05/2015		 									979	9.73	0.012 0.012	235
33,930,000 0.300			03	/07/2006	30/05/2001 4	865 BABIS VOVOS SA (CR)	0.304	7	0.304 30/03/2012		 									10,314	1.72	0.304 0.304	863
20,121,710 1.21			27	/07/1992	12/03/2003 5	002 BALKAN R.E. (CR)	0.190	7	0.190 29/08/2013		 									3,823	3.12	0.190 0.190	863
21,920,570 0.300			03	/07/2007	13/12/1999 4	702 CARDASSILARIS SA (CR)	0.140	¬	0.140 30/11/2010		 							-	•••	3,068	3.88	0.140 0.140	357
30,159,583 0.470			26	/06/2008	29/12/2010 5	047 DIAS A/C (CR)	0.050	¬	0.050 26/03/2014		 									1,507	1.98	0.050 0.050	357
3,873,120 0.300			07	//07/2008	04/10/2012	DRUCKFARBEN HELLAS (CR)	0.410	¬	0.410 24/03/2016		 								•••	1,587	.98	0.410 0.550	135
7,847,611 1.20			01	/08/2007	28/09/2011 4	939 EDRASIS - C. PSALLIDAS SA (CR	0.150		0.150 29/11/2012		 									1,177	7.14	0.150 0.150	235
5,750,000 0.300			12	/12/2008	12/12/2011 4	929 ELECTRONIKI ATHINON SA (CR)	0.480	7	0.480 28/09/2012		 									2,760	0.00	0.480 0.480	537
24,605,397 0.400			29	/06/1995	27/05/2002 4	651 EMPORIKOS DESMOS SA (CR)	0.080		0.080 31/05/2010		 									2,134	1.04	0.080 0.080	372
1,182,903 0.400			01	/07/1996	27/05/2002 4	652 EMPORIKOS DESMOS SA (PR)	0.140		0.140 31/05/2010		 								•••	2,134	1.04	0.140 0.140	372
36,748,909 0.730			15	/12/2005	13/12/2006 5	109 HEL. SUGAR INDUSTRY SA (CB)	0.075	7	0.075 29/02/2016		 									2,756	5.17	0.064 0.150	357
13,692,227 1.47			07	//07/2006	08/10/1999 5	049 HELLENIC FABRICS SA (CR)	0.117	7	0.117 31/03/2014		 									1,601	.99	0.117 0.117	376
30,390,000 0.310			18	/08/2008	29/12/2006 5	099 HELLENIC FISHFARMING SA (CR)	0.070	7	0.070 02/06/2015		 									2,127	/.30	0.070 0.070	357
71,082,707 1.70			01	/07/2010	21/11/2012 4	820 HERACLES GEN.CEMENT CO. (CI	R) 1.23	¬	1.23 09/03/2016		 								•••	87,431	.73	1.23 1.23	235
24,619,524 0.500			10	/10/1986	30/12/2002 4	914 KERAMIA-ALLATINI (CR)	0.088	¬	0.088 30/08/2012		 									2,166	.52	0.088 0.088	863
17,544,600 0.600			03	/07/2000	01/08/2000 4	868 KOYMBAS SYNERGY GROUP (CR	0.132	¬	0.132 30/03/2012		 									2,315	j.89	0.132 0.132	. 877
66,937,526 0.700			13	/08/2010	21/05/2003 5	003 MICHANIKI SA (CR)	0.100	¬	0.100 29/08/2013		 								-	9,186	.78	0.100 0.100	235
25,968,987 0.700			13	/08/2010	21/05/2003 5	004 MICHANIKI SA (PR)	0.096	¬	0.096 29/08/2013		 									9,186	.78	0.096 0.096	235
13,555,100 1.00					08/07/2005 4	576 MICROLAND COMPUTERS SA (CF	R) 0.640	7	0.640 14/07/2009		 									8,675	j.26	0.640 0.640	537
255,459,600 0.300			26	/06/2000	03/12/2010 5	101 NEL SA (CR)	0.070	7	0.070 31/08/2015		 									17,882	2.17	0.070 0.070	575
23,463,874 0.800			23	/05/2003	21/12/1999 4	918 NEORION SA (CR)	0.125	7	0.125 30/08/2012		 									2,932	2.98	0.125 0.125	275

Hellenic Exchanges – Athens Stock Exchange S.A.

Number of Outstanding Securities Nominal Value	D 2013	Dividends [ 2014	Date of Last Dividend [2]	Coupon Right	ote Shares	Closing price	% change	Previous closing price/date	Open price	Price Last max price	Last Bid [7]	Last Ask [7]	P/E after	Year	Volume	Trades T	ransactions Value[8]	Company Mkt Value (thou. €)	Year low	Year Sector high 4]
Suspension St	atus	;																		
20,210,127 1.53			 27/06/1997	20/03/2000 5	061 PARNASSOS ENTERP. (CR)	0.070		0.070 30/05/2014		 	 							1,414.71	0.0	70 0.070 877
40,946,303 0.360			 18/07/2005	27/11/2007 5	089 PC SYSTEMS SA (CR)	0.006	¬	0.006 31/03/2016		 	 							245.68	0.0	06 0.014 953
18,750,000 0.300			 02/07/2001	31/12/2012 4	985 PEGASUS PUBLISHING S.A. (C	CR) 0.058	¬	0.058 31/03/2016		 								1,087.50	0.0	40 0.120 555
25,583,146 0.300			 25/06/2001	03/12/2008 4	723 PETZETAKIS SA (CR)	0.260	7	0.260 28/01/2011		 								6,651.62	0.2	60 0.260 135
9,550,386 0.500			 01/07/1997	12/06/2008 4	626 PRAXITELIO SA (CR)	0.390		0.390 31/03/2010		 								4,430.09	0.3	90 0.390 453
1,306,368 0.500			 01/07/1997	12/06/2008 4	627 PRAXITELIO SA (PR)	0.540		0.540 31/03/2010		 								4,430.09	0.5	40 0.540 453
25,667,143 0.320			 03/07/2000	18/12/2007 4	548 SAOS (CR)	1.56	7	0.780 #31/03/2009		 	 							40,040.74	1.	56 1.56 277
26,408,040 0.300			 01/07/1997	26/05/1999 4	464 SHEET STEEL SA (CR)	0.120	7	0.120 28/11/2008		 	 							3,168.96	0.1	20 0.120 175
60,221,300 0.400			 01/07/2002	01/11/2010 5	022 SHELMAN SA (CR)	0.080		0.080 29/11/2013		 	 							4,817.70	0.0	80 0.080 235
29,060,950 0.340			 20/08/2007	24/10/2001 5	088 SPIDER METAL INDUSTRY SA	(CR) 0.008	¬	0.008 31/03/2015		 	 							232.49	0.0	08 0.008 275
144,688,060 0.600			 21/04/2008	10/03/2010 4	982 T BANK (CR)	0.048	¬	0.052 #29/11/2011		 	 							6,945.03	0.0	48 0.048 835
6,523,780 0.530			 01/07/2002	06/03/2001 4	971 TECHNICAL PUBLICATIONS S.	A (CR) 0.006	¬	0.006 31/05/2013		 	 							39.14	0.0	06 0.006 555
151,189,500 0.300			 16/07/2009	11/02/2016 5	110 TELETIPOS SA (CR)	0.060	¬	0.060 07/03/2016		 	 	5@0.048						9,071.37	0.0	54 0.070 555
13,920,000 0.320			 19/11/2001	01/08/2000 4	726 TEXAPRET SA (CR)	0.080	7	0.080 28/02/2011		 	 							1,113.60	0.0	80 0.080 376
510,840 1.00			 15/07/2008	21/11/2013 5	036 TROPEA HOLDING (CR)	2.00		0.020 #30/03/2012		 	 							1,021.68	3 2.	00 2.00 372
284,465,964 3.70			 20/06/2008	15/06/2009 4	913 TT HELLENIC POSTBANK (CR)	0.168		0.239 #29/08/2012		 	 							47,790.28	0.1	68 0.168 835
89,616,200 0.300			 21/08/2000	28/06/2007 4	616 UNITED TEXTILES (CR)	0.050		0.050 24/02/2010		 								4,480.81	0.0	50 0.050 376
71,683,906 0.400			 15/06/2005	05/02/2008 4	953 XATZIOANNOU (CR)	0.026		0.026 28/03/2013		 								1,863.78	0.0	26 0.026 376

Daily Official List

Section 2: Shares' Notes

Year: 137 Trading Day No: 66

Friday, 8 April, 2016

#### Shares' Notes

#### Code Note text

- ( ) Adjusted dividends
  - Last adjusted closing price.
- [1] Net dividends
- [2] The "Date of Last Coupon" for New listings refers to the date company's stocks started to trade in Athex
- [3] The Company Market Value is refered to the number of outstanding shares
- [4] Sectors codification can be found in Appendix A
- [5] The Market Value refers to the total number of shares listed (including their several classes) in the exchange by the company.
- [6] P/E greater than 100
- [7] Last view of the Order Book before the end of the trading session
- [8] All Blocks Methods' Transactions Value are included
- 4446 Transfer to the "Under Supervision" Category as of 20/10/2008
- 4464 Suspension of trading as of 1/12/2008
- 4548 Suspension of trading as of 1/4/2009.
- 4576 Suspension of trading as of 14/7/2009
- 4616 Suspension of trading as of 25/2/2010
- 4626 Suspension of trading as of 1/4/2010.
- 4627 Suspension of trading as of 1/4/2010.
- 4628 Suspension of trading as of 1/4/2010.
- 4651 Suspension of trading as of 1/6/2010.
- 4652 Suspension of trading as of 1/6/2010.
- 4690 Transfer to Surveillance category as of 4/4/2006
- 4702 Suspension of trading as of 1/12/2010
- 4723 Suspension of trading as of 31/1/2011
- 4726 Suspension of trading as of 1/3/2011.
- 4750 Transfer to the "Under Surveillance Category" from 8/4/2011
- 4795 The final gross (pre-tax) dividend is � 0.30 per share and subject to withholding tax on the full dividend amount, i.e. 0,45 per share, for those shareholders liable to withholding tax, in accordance with the applicable tax law provisions.
- 4814 Transfer to the Low Dispersion Category as of 30/5/2011.
- 4815 Transfer to the Low Dispersion Category as of 30/5/2011.
- 4816 Transfer to the Low Dispersion Category as of 30/5/2011.
- 4817 Transfer to the Low Dispersion Category as of 30/5/2011
- 4820 Transfer to the Low Dispersion category as of 18/4/2008
- 4822 Transfer to the Low Dispersion category as of 30/5/2011.
   4823 Transfer to the Low Dispersion category as of 4/4/2006.
- 4827 Transfer to the Low Dispersion category as of 5/5/2010.
- Transier to the Low Dispersion eategory as of 3/3/20
- 4844 Transfer to the Surveillance category from 8/4/2011.
- 4857 The 793,906,274 new (CR) shares, resulting from the recent share capital increase through a rights issue, are not yet admitted to trading on the ATHEX.
- 4865 Suspension of trading as of 2/4/2012.
- 4868 Suspension of trading as of 2/4/2012.
- 4879 Transfer to the Surveillance Category as of 10/4/2012.
- 4881 Transfer to the Surveillance Category as of 10/4/2012.
- 4882 Transfer to the Surveillance Category as of 10/4/2012.
- 4886 Transfer to the Surveillance Category as of 10/4/2012.
- 4887 Transfer to the Surveillance Category as of 10/4/2012.
- 4888 Transfer to the Surveillance Category as of 10/4/2012.
   4912 Transfer to the Surveillance Category as of 31/7/2012.
- 4913 Suspension of trading as of 30/8/2012.
- 4914 Suspension of trading as of 31/8/2012.
- 4918 Suspension of trading as of 31/8/2012.
- 4929 Suspension of trading as of 1/10/2012.
- 4937 Transfer to the UNDER DELETION category as of 30/11/2012.
- 4938 Transfer to the UNDER DELETION category as of 30/11/2012.

Daily Official List
Section 2: Shares' Notes
Year: 137 Trading Day No: 66
Friday, 8 April, 2016

### Shares' Notes

Code	Note text

- 4939 Suspension of trading as of 30/11/2012
- 4953 Suspension of trading as of 2/4/2013.
- 4955 Transfer to the Surveillance Category as from 5/4/2013.
- 4956 Transfer to the Surveillance Category as from 5/4/2013.
- 4957 Transfer to the Surveillance Category as from 5/4/2013
- 4958 Transfer to the Surveillance Category as from 5/4/2013.
- 1050 T 6 1 11 0 111 0 1 5 5 14/0010
- 4959 Transfer to the Surveillance Category as from 5/4/2013.
- 4971 Suspension of trading as of 3/6/2013.
- 4977 Transfer to the "Under Surveillance Category" from 11/6/2013.
- 4978 Transfer to the Under Supervision Category as of 11/6/2013.
- 4982 Suspension of trading as of 1/12/2011
- 4983 Transfer to the Surveillance Category as of 5/4/2013
- 4985 Transfer to the "Under Surveillance Category" from 8/4/2011.
- 4997 Transfer to the Under Supervision Category as of 21/12/2009. The 6,870,053 new (CB) shares, resulting from the recent share capital increase through a rights issue, are not yet admitted to trading on the ATHEX.
- 5002 Suspension of trading as of 30/08/2013.
- 5003 Suspension of trading as of 30/08/2013
- 5004 Suspension of trading as of 30/08/2013
- 5007 Transfer to the Surveillance category, as of 11/10/2013
- 5022 Suspension of trading as of 2/12/2013.
- 5023 Suspension of trading as of 2/12/2013
- 5031 The 612,300 new (CR) shares, resulting from the recent share capital increase through a rights issue, are not yet admitted to trading on the ATHEX
- 5033 Transfer to the Surveillance Category as of 25/11/2011. The 97,144,575new (CR) shares, resulting from the recent share capital increase through a rights issue, are not yet admitted to trading on the ATHEX.
- 5036 The company's share is under suspension of trading as of 2/4/2012. During suspension, the company proceeded and concluded a share reverse split, according to which after the conclusion of the corporate action the total number of the company's shares, as well as, the last closing price of 30/03/2012 were adjusted.
- 5046 Transfer to the Low Dispersion category as of 8/4/2011.
- 5047 Suspension of trading as of 27/3/2014
- Under suspension of trading as of 1/4/2014.
- 5054 Transfer to the Surveillance Category as of 10/4/2014.
- 5055 Transfer to the Surveillance Category as of 10/4/2014.
- 5057 Transfer to the Surveillance Category as of 29/12/2011.
- 5058 Transfer to the Surveillance Category as of 29/12/2011
- 5061 Suspension of trading as of 2/6/2014.
- 5062 Transfer to the UNDER DELETION category as of 4/6/2014
- 5080 Suspension of trading as of 6/9/2011
- 5087 Suspension of trading as of 1/4/2015
- 5088 Suspension of trading as of 1/4/2015.
- 5089 Transfer to the Surveillance Category as of 8/4/2015
- 5091 Transfer to the UNDER DELETION category as of 8/4/2015.
- 5092 Transfer to the UNDER DELETION category as of 8/4/2015
- 5093 Transfer to the Surveillance Category as of 8/4/2015
- 5094 Transfer to the Surveillance Category as of 8/4/2015.
- 5095 Transfer to the Surveillance Category as from 9/4/2015
- 5097 Transfer to the Surveillance Category as of 10/4/2012.
- 5098 Suspension of trading as of 2/6/2015
- 5099 Suspension of trading as of 3/6/2015.
- 5100 Transfer to the Low Dispersion Category as of 24/6/2015.
- 5101 Suspension of trading as of 1/9/2015.
- 5103 The 2,495,784,996 new (CR) shares, resulting from the recent share capital increase through a rights issue, are not yet admitted to trading on the ATHEX.
- 5104 Transfer to the "Low Dispersion" Category as of 31/10/2014. Change of the company name from "MIG REAL ESTATE R.E.I.C." to " NBG PANGAEA R.E.I.C." as of 30/12/2015.
- 5109 Suspension of trading as of 01/03/2016
- 5110 Suspension of trading as of 08/03/2016

Daily Official List Year: 137 Trading Day No: 66 Section 3: Figures of Securities Transactions Friday, 8 April, 2016

Securities Blocks Details					
Securities	Block Volume	Price	Block Trade Value	Time of approval	Note
PIRAEUS BANK (CR)	3,500,000	0.210	735,000.00	11:37:15	20
OTE (CR)	50,000	7.60	380,000.00	16:49:59	20
PIRAEUS BANK (CR)	2,500,000	0.210	525,000.00	17:12:43	20
PIRAEUS BANK (CR)	1,750,000	0.210	367,500.00	17:13:06	20
ALPHA BANK (CR)	1,000,000	1.79	1,790,000.00	17:19:00	20

# **Blocks Notes**

9 - Method 6-1 / Special Fees

10 - Method 6-1 / Special Fees, SDS

14 - Method 6-3 / Settlement, Incomplete Buy and Sell

18 - Method 6-2 / SPOT 1

19 - Method 6-2 / SPOT 2

20 - Method 6-1 and Method 6-1 Same Day Settlement

21 - Other Pre-agreed

Daily Official List
Section 3: Figures of Securities Transactions
Year: 137 Trading Day No: 66
Friday, 8 April, 2016

**Shares Rights Details** 

Exercise until Trading until Last Bid Last Ask Occured Exercise Price Price Closing Trades Transactions Rights Volume price date from min Value max

No Rights Transactions.

Daily Official List			Year: 137 Trading	Day No: 66
Section 3: Figures of Securities Transactions			Friday,	8 April, 2016
Shares Forced Sales				
Securities	Transaction s Volume	Number of Trades	Transactions Value	Note

### Forced Sales Notes

1 - Normal Forced Sale.

No Forced Transactions.

- 2 Forced Sales of Fixed Registered Shares.
- 3 Forced Sales of Remaining Stock Fractions.

Daily Official List

Section 3: Figures of Securities Transactions

Year: 137 Trading Day No: 66

Friday, 8 April, 2016

Forced Sales Registered Shares

Start Date End Date Transactions Transactions Initial Remaining Avg price Avg price Number of Securities Date Volume Trades Volume Value Volume (day) (period)

No Fixed Registered Shares Forced Sales.

### Forced Sales Notes

According to Decision 1/380/04.05.2008 of the Hellenic Republic Capital Market Commission, the certificated registered shares that have not been deposited to the issuer for dematerialisation, will be auctioned in the Athens Exchange by the supervising issuer. Forced sales procedure is held according to Article 99A of the Athens Exchange Rulebook. The average price of the period is calculated by dividing the Total transactions value by the Total volume and includes all the transactions made until the current date.

Daily Official ListYear: 137 Trading Day No: 66Section 3: Figures of Securities TransactionsFriday, 8 April, 2016

Exchange Traded Funds (I	ETFs) Characteristics
--------------------------	-----------------------

	Transactions Date (T)	Creation / Redemption	Units (T-1)	New Units (T-1)	Redemptio n Units (T-	Units (T) [1]	Fund Assets [2]	Net Unit Price	Dividen d per	Dividend Date
NBGAM ETF <b>Г∆ X.A</b> .	08/04/2016	25,000	294,878			294,878	1,910,296.00	6.4783		27/10/2011
ALPHA ETF FTSE Athex Large Cap	08/04/2016	50,000	6,030,903			6,030,903	9,163,925.00	1.5195	0.06	03/08/2015
NBGAM ETF GREECE & TURKEY 30	08/04/2016	25,000	388,550			388,550	2,219,277.00	5.7117		27/10/2011

### ETFs Notes

<sup>[1] -</sup> Units (T) = Units (T-1) + New Units (T-1) - Redemption Units (T-1)

<sup>[2] -</sup> The Creation / Redemption Units of T-1 are included.

Daily Official List Year: 137 Trading Day No: 66

Section 5: Bonds traded in Fixed Income Assets Market

Friday, 8 April, 2016

# Corporate Bonds

Num Listed Bonds	Nominal price	Issue price	Today's Rate	Exp. Date	Duration (years)	Note	Coupor	attached Preffered	Tradii g	<sup>n</sup> Corporate Bonds	Price min	Price max	Closing price	Previous closing price/date	Volume	Transactions Value	Last or	der Buy / Sell	Date	ear min	Year max
1,794,284	13.76	9.77	0.00	21/10/2025	18				1	NIREUS S.A. (Convertible to CR shares)				100.0000 01/04/2016			11.0000	В	17/11/2014	12.0000	150.0000
212,237,880	1.00	1.00	6.30	29/07/2020	7		11		1	MARFIN INVESTMENT GROUP S.A. SERIES B (BOND)				0.8500 23/08/2013			1.0000	В	28/11/2014	0.8500	0.8500
163,076,727	1.00	1.00	7.00	29/07/2019	6		11		1	MARFIN INVESTMENT GROUP S.A. SERIES A (BOND)				1.0000 23/08/2013			1.0000	В	28/11/2014	1.0000	1.0000

### Corporate Bonds Notes

Transactions Volume = (Pieces) \* (Nominal Price). Transactions Value = (Pieces) \* (Nominal Price) \* (price %) + (Accrued interest).

The price of a Bond is stated as a percentage (%) of Bond's Nominal Price.

Nominal Price in Euros (€), except if it is noted differently.

Hellenic Exchanges – Athens Stock Exchange S.A.

Section 5, 1/1

Daily Official List Year: 137 Trading Day No: 66

Section 5: Bonds traded in Fixed Income Assets Market

Friday, 8 April, 2016

### **Government Bonds**

Number Listed Bonds	Nominal price	Today's Rate	Accrued Interest Calc	Exp. Date [1]	Duration (years)	Note	Coupons Date	Curr. coupon value	Tradin Unit	Government Bonds	Prio mi	Price max	Closing price	Previous closing price/date	Volume	Transactions Value	Price	Last order Buy / Sell	Date
1,792,455,803	1.00	4.30	Actual/Actual	24/02/2023	11		24/02	4.30	1	GGB-FXD-240223-11Y-2.000-1.00				10.0000 22/06/2015		***			
1,771,485,249	1.00	4.30	Actual/Actual	24/02/2024	12		24/02	4.30	1	GGB-FXD-240224-12Y-2.000-1.00				10.0000 22/06/2015					
1,744,316,583	1.00	4.30	Actual/Actual	24/02/2025	13		24/02	4.30	1	GGB-FXD-240225-13Y-2.000-1.00				10.0000 22/06/2015					
1,498,761,836	1.00	4.30	Actual/Actual	24/02/2026	14		24/02	4.30	1	GGB-FXD-240226-14Y-2.000-1.00				10.0000 22/06/2015					
1,469,952,920	1.00	4.30	Actual/Actual	24/02/2027	15		24/02	4.30	1	GGB-FXD-240227-15Y-2.000-1.00				10.0000 22/06/2015		•••			
1,525,434,082	1.00	4.30	Actual/Actual	24/02/2028	16		24/02	4.30	1	GGB-FXD-240228-16Y-2.000-1.00				10.0000 22/06/2015					
1,503,860,546	1.00	4.30	Actual/Actual	24/02/2029	17		24/02	4.30	1	GGB-FXD-240229-17Y-2.000-1.00				10.0000 22/06/2015		***			
1,435,418,132	1.00	4.30	Actual/Actual	24/02/2030	18		24/02	4.30	1	GGB-FXD-240230-18Y-2.000-1.00				10.0000 22/06/2015					
1,368,045,727	1.00	4.30	Actual/Actual	24/02/2031	19		24/02	4.30	1	GGB-FXD-240231-19Y-2.000-1.00				10.0000 22/06/2015					
1,373,758,194	1.00	4.30	Actual/Actual	24/02/2032	20		24/02	4.30	1	GGB-FXD-240232-20Y-2.000-1.00				10.0000 22/06/2015					
1,452,639,893	1.00	4.30	Actual/Actual	24/02/2033	21		24/02	4.30	1	GGB-FXD-240233-21Y-2.000-1.00				10.0000 22/06/2015					
1,410,344,954	1.00	4.30	Actual/Actual	24/02/2034	22		24/02	4.30	1	GGB-FXD-240234-22Y-2.000-1.00				10.0000 22/06/2015					
1,444,202,190	1.00	4.30	Actual/Actual	24/02/2035	23		24/02	4.30	1	GGB-FXD-240235-23Y-2.000-1.00				10.0000 22/06/2015					
1,505,138,031	1.00	4.30	Actual/Actual	24/02/2036	24		24/02	4.30	1	GGB-FXD-240236-24Y-2.000-1.00				10.0000 22/06/2015					
1,396,254,095	1.00	4.30	Actual/Actual	24/02/2037	25		24/02	4.30	1	GGB-FXD-240237-25Y-2.000-1.00				10.0000 22/06/2015					
1,382,167,704	1.00	4.30	Actual/Actual	24/02/2038	26		24/02	4.30	1	GGB-FXD-240238-26Y-2.000-1.00				10.0000 22/06/2015					
1,337,331,257	1.00	4.30	Actual/Actual	24/02/2039	27		24/02	4.30	1	GGB-FXD-240239-27Y-2.000-1.00				10.0000 22/06/2015					
1,371,908,706	1.00	4.30	Actual/Actual	24/02/2040	28		24/02	4.30	1	GGB-FXD-240240-28Y-2.000-1.00				10.0000 22/06/2015					
1,360,659,778	1.00	4.30	Actual/Actual	24/02/2041	29		24/02	4.30	1	GGB-FXD-240241-29Y-2.000-1.00				10.0000 22/06/2015					
1,432,747,403	1.00	4.30	Actual/Actual	24/02/2042	30		24/02	4.30	1	GGB-FXD-240242-30Y-2.000-1.00				10.0000 22/06/2015					
742,153	1,000.00	0.93 FLR	Actual/360	10/08/2019	5		10/02 - 10/08		1	GGB-FLT-100819-05Y-0.934-1,000									
4,030,827	1,000.00	4.75	Actual/Actual	17/04/2019	5		17/04	4.75	1	GGB-FXD-170419-05Y-4.750-1,000									
2,089,066	1,000.00	3.38	Actual/Actual	17/07/2017	3		17/07	3.38	1	GGB-FXD-170717-03Y-3.375-1,000									

### **Government Bonds Notes**

Transactions Volume = (Pieces) \* (Nominal Price). Transactions Value = (Pieces) \* (Nominal Price) \* (price %) + (Accrued interest).

The Value of current coupon for the issues with NV 0.01 euro refers to NV 100 euros

FLR: Floating Interest Rate.

[1] - The Expiration Date of the interest bearing period and the Date for coupon payment.

Hellenic Exchanges – Athens Stock Exchange S.A.

# Daily Official List Year: 137 Trading Day No: 66

Section 5: Government Bonds Traded with the Open Outcry Method

Friday, 8 April, 2016

Bonds in Circulation	Currency / Min nominal traded Value	Coupons Payment Date	Current Coupon Value	Note	Coupon Attached	Trading Unit	Issue Date	Duration (years)	Today's Interest	A.I.C in days	Bonds				tcry in Cas Buy / Sell		Trades in Pieces	Life min	Life Max
Bonds of I	nternational Org	anizations	6																
1,000,000	EUR / 1000	21/07			10	1	21/07/2006	10	5.0 FLR	360	EUROPEAN INVESTMENT BANK BOND	97.50	16/04/2007						
Corporate	Bonds in Foreig	ın Currenc	y and Euro	)															
103,746	GBP / 10	01/12	0.25		57	1	01/12/1930	98	2.5	360	National Mortgage Bank	2.27	05/02/1996	2.27	S	05/02/1996		2.27	2.27
0	GBP / 10	01/12	0.25		59	1	01/12/1928	100	2.5	360	National Mortgage Bank								

### **Government Bonds Notes**

A.I.C: Accrued Interest Calculation base.

FLR: Floating Interest Rate.

The minimum tradeable Nominal Value for all Demeterialised Government Titles is 100 Euros.

Section 5, 1/1

Daily Official ListYear: 137 Trading Day No: 66Section 6: Additional InfosFriday, 8 April, 2016

# Athex & ATHEXClear Members List

Member Name				Stock Market		Derivati	ves Market	ATHE	XClear Memb
address	Phone	Fax	Market Member	Remote Member	Market Maker	Proprietary	Market Maker	General Clearing	Direct Clearing
. SARRIS SECURITIES S.A.			а					Oleaning	olcumig
DRAGATSANIOU ATHINA	+30 2103367700	210-3312324							
LPHA FINANCE INVESTMENT SERVICES S.A.			а		а	а	а		а
MERLIN ATHINA	+30 2103677400	210-33311193							
LPHA BANK A.E.								а	
03, AVE. ATHINON ATHINA	+30 2103436820	210-3436270							
), STADIOU STR ATHINA	(210)-3265546	(210)-3265811							
	(210)-3260000	(210)-3264116							
RGUS STOCKBROKERS LTD	(210) 020000	(210) 0201110	а	а		а			
5 . AVENUE DEMOSTHENI SEVERI NICOSIA	+357 22717000	0035722717070							
TLANTIC SECURITIES LIMITED	7007 227 17000	0000722717070	а	а					
7, PRODROMOU NICOSIA	+357 22445400	00357 22661914							
TLAS SECURITIES S.A	7007 22 110 100	00007 22001711	а			а			
125 MICHALAKOPOULOU & 14-16 VERVENON ATHINA	+30 2103363300	210-3238925	••						
	+30 2103303300	210-3230723						а	
itica bank s.a. I, akadimias str. athina	(210)-3390757	(210)-3646090						a	
, OMIROU STR. ATHINA	(210)-3669000	(210)-3669410	_	_					
KIA VENTURES GROUP LTD	. 257 227 22000	257 22742001	а	а					
(RANIDIOTI 10, OFFICE 102 NICOSIA	+357 22742000	357 22742001							
KON SECURITIES S.A.	.20.240224222	210 22 42022	а			а			
R, STADIOU ATHINA	+30 2103363800	210-3243903							
ANK OF AMERICA MERRILL LYNCH			а	а					
KING EDWARD STREET LONDON	+44 20276281000								
ETA SECURITIES S.A.			а		а	а	а		а
, ALEXANDRAS AVEN. & VRAILA ATHINA	+30 2106478900	210-6410139							
NP PARIBAS SECURITIES SERVICES S.A.								а	
/ASILISSIS SOFIAS 94 & KERASOUNTOS 1 ATHINA	+30 2107468500	210-7468579-581							
APITAL SECURITIES S.A.			а			а			
3, MITROPOLEOS ATHINA	+30 2103369700	+30 210 3369820							
FS SECURITIES-INVESTMENT SERVICES S.A.			а						
DRAGATSANIOU ATHINA	+30 2103360800	+30 210-3360980							
TIGROUP GLOBAL MARKET LTD			а	а					
CITIGROUP CENTER, CANADA SQ., CANARY WHARF LONDON	+44 02079864000								
REDIT SUISSE SECURITIES (EUROPE) LIMITED			а	а					
ONE CABOT SQUARE LONDON	+44 2078888888								
YCLOS SECURITIES S.A.			а			а			а
P, PANEPISTIMIOU ATHINA	+30 2103364300	+30 210-3239122							
.A. TSEKOURAS SEC. S.A.			а						
3, STADIOU ATHINA	+30 2103245100	210-3211997							
ELTASTOCK AD									а
5, MEGAPARK OFFICE BUILDING, OFFICE AREA E, G TSARIGRAD	SKQ-355H928115051	+35928115049							
EUTSCHE BANK S.A.			а	а		а			
, GREAT WINCHESTER STREET LONDON	+44 20 754 54209	00441133361437							
YNAMIC SECURITIES S.A.			а			а			а
OMIROU ATHINA	+30 2103677700	210-3677777							
PETROPOULAKIS SECURITIES S.A.			а			а			
ARISTEIDOU ATHINA	+30 2103213928	+30 210-3216810							
STINVEST S.A.									а
TH REPUBLICII STREET FOCSANI	+40 237238900	+40 237237471							
JROBANK ERGASIAS S.A.								а	
OTHONOS STR. ATHINA	(210)-3337000	(210)-3233866							
	(210)-3337969	(210)-3245916							
JROBANK SECURITIES INVESTMENT FIRM S.A	(2.0) 0007707	(2.0) 02-10/10	а		а	а	а		а
ILELLINON 10 & XENOFONTOS 13 ATHINA	+30 2103720000	210-3720001							-
JROCORP SECURITIES S.A.	. 55 2 155 1 2 0 0 0 0	210 3720001	а			а			а
I, SO.FILIKIS ETAIRIAS ATHINA	+30 2107263500	210-7263666				•			-32
	750 2 107 203500	210-7203000	а						
Jrotrust Brokerage S.A. 3, Sevastoupoleos athina	+30 2103363100	+30 210-3238334	a						
	730 Z 103303 100	+30 210-3230334	а		а	а	а		а
JROXX SECURITIES S.A.	(210) 6070400	(210) 6970401	а		a	a	<b>e4</b>		a
PALAIOLOGOU CHALANDRI	(210)-6879400	(210)-6879401							
A. PERVANAS SECURITIES-INVESTMENT SERVICES CO S.A.			а						

Daily Official ListYear: 137 Trading Day No: 66Section 6: Additional InfosFriday, 8 April, 2016

# Athex & ATHEXClear Members List

Member Name				Stock Market		Derivat	ives Market	ATHE	Clear Memb
Address	Dhana	Fav	Market	Remote	Market	Dronviotory	Market	General	Direct
Address	Phone	Fax	Member	Member	Maker	Proprietary	Maker	Clearing	Clearing
GLOBAL CAPITAL SECURITIES AND FINANCIAL SERVICES LTD	257 22710710	257 2222222	а	а					
, AVE. ARCHIEPISKOPOU MAKARIOU NICOSIA	+357 22710710	357 22339332	-						
GUARDIAN TRUST SECURITIES S.A 31, ERMOU ATHINA	+30 2103378700	210-3220498	а			а			
HELLENIC BANK (INVESTMENTS) LTD	+30 2103370700	210-3220470	а	а					
, AVE.KYRIAKOU MATSI 31 - PO BOX 24747 NICOSIA	+357 22500100	357 22500110	•						
HELLENICAMERICAN SEC. S.A.	1007 22000100	007 22000110	а		а	а			а
27, ANDREA PAPANDREOU ATHINA	+30 2103311100	+30 210-3215968							
HSBC BANK PLC								а	
109-111, AVE. MESOGION ATHINA	+30 2106960000	210-6928000							
INDEX SECURITIES S.A.			а						
6, DRAGATSANIOU ATHINA	+30 2103213920	+30 210-3213216							
INTERFINBROK CORPORATION S.A.									а
1, STR.CALARASI NR. CONSTANTA	+40 241639071	0241-547829							
INVESTMENT BANK OF GREECE S.A.			а		а	а	а	а	
32 , EGIALIAS & PARADISOU MAROUSI	+30 2108173111	+30 210-6896325							
J. CHR. MAVRIKIS SECURITIES S.A.			а						
5, SOFOKLEOUS ATHINA	+30 2103216730	210-3217767							
KAPPA SECURITIES S.A.			а			а			
15, VALAORITOU ATHINA	+30 2103678600	+30 210-3641002							
KARAMANOF SECURITIES-INV. SERVICES S.A.			а			а			
2, SQ. AGION THEODORON ATHINA	+30 2103212947	+30 210-3217088							
LAIKI FINANCIAL SERVICES LTD				а					
26, AVE. VYRONOS NICOSIA	357 22367367	357 22718567							
LEON DEPOLAS SECURITIES S.A.			а		а	а			
1, CHRISTOU LADA ATHINA	+30 2103213276	+30 210-3211618							
MAGNA TRUST SECURITIES S.A			а						
5, GEORGE ATHINA	+30 2103800820	210-3220910							
MEGA EQUITY SECURITIES-FINANCIAL SERVICES LTD			а	а		а			
42-44, AVE. GRIVA DIGENI NICOSIA	+357 22711711	357 22711811							
MERIT SECURITIES S.A	00.0400/74000	040.074000	а		а	а			а
3, GEORGIOU SOURI ATHINA	+30 2103671890	210-3671830	_		_				
MIDAS BROKERAGE S.A.	. 20 2141000000	. 20 210 2252205	а		а				
5, sofokleous athina N. Chryssochoidis Stock Brokerage I.S.S.A.	+30 2141008800	+30 210-3253205							а
N. CHRYSSUCHUIDIS STUCK BRUKERAGE 1.S.S.A. 7-9, SOFOKLEOUS ATHINA	+30 2103213913	+30 210-3216115	а			а			а
NATIONAL BANK OF GREECE S.A.	+30 2103213713	+30 210-3210113	а			а		а	
68, AKADIMIAS STR. ATHINA	(210)-3328817	(210)-3328678	а			•		a	
86, AIOLOU STR. ATHINA	(210)-3341000	(210)-3228187							
NATIONAL SECURITIES S.A	(210)-3341000	(210)-3220107	а		а	а	а		
P1, MICHALAKOPOULOU ATHINA	+30 2107720000	+30 210-7720002			••				
NUNTIUS SECURITIES S.A	130 210/120000	. 30 210 7720002	а						
5, DRAGATSANIOU ATHINA	+30 2103350599	+30210-3254846							
ONE PLUS CAPITAL LIMITED		5251010	а	а		а			
75 PRODROMOU AVENUE, ONEWORLD PARKVIEW HOUSE, 3RD F	FLOOR\$\$M22873760		-			-			
PANTELAKIS SECURITIES S.A.			а			а			
57, ETHNIKIS ANTISTASIS B CHALANDRI	+30 2106965000	210-6929550							
PEGASUS BROKERAGE FIRM S.A			а			а			
17 , VALAORITOU & AMERIKIS ATHINA	+30 2103670700	+30 210-3670760							
PIRAEUS BANK S.A.			а			а		а	
I, AMERIKIS STR. ATHINA	(210)-3335000	(210)-3335079							
1, AMERIKIS STR ATHINA	(210)-3335918	(210)-3254207							
, AMERIKIS ATHINA	+30 2103335000	210-3335079							
PIRAEUS SECURITIES S.A.			а		а	а	а		а
5, KORAI ATHINA	+30 2103354100	210-3354170							
PRELIUM SECURITIES-INVESTMENT SERVICES S.A.			а			а			
, DAVAKI & KIFISIAS AVE. ATHINA	+30 2103677000	+30 210-6926403							
PROCHOICE SECURITIES LTD			а	а					
57, SPYROY KYPRIANOY NICOSIA	+357-24-661192	+357-24-662464							
SHARELINK SECURITIES-FINANCIAL SERVICES LTD			а	а		а			
6 , THEOTOKI MEGARO ELLINA NICOSIA	+357 22554200	+357 22750852							
SOCIETE GENERALE S.A.			а	а		а			
, 17 COURS VALMY 92987 PUTEAUX - LA DEFENSE PARIS	+33 157290504	+33142138697							

Daily Official ListYear: 137 Trading Day No: 66Section 6: Additional InfosFriday, 8 April, 2016

# Athex & ATHEXClear Members List

Member Name				Stock Market	t	Derivati	ives Market	ATHE	XClear Member
Address	Phone	Fax	Market Member	Remote Member	Market Maker	Proprietary	Market Maker	General Clearing	Direct Clearing
SOLIDUS SECURITIES S.A			а			а			а
64, LOUIZIS RIANCOUR ATHINA	+30 2106900600	210-6985421							
SSIF BROKER SA									а
119 , CALEA MOTILOR NAPOCA	+40 364401709	0040364401710							
SSIF VIENNA INVESTMENT TRUST S.A.									а
4 SPLAIUL UNIRII, BUILDING B3 BUCHAREST	+40 212074880	004 021 207 48 98							
ST. EM. LAVRENTAKIS SECURITIES S.A.			а			а			
7-9, SOFOKLEOUS ATHINA	+30 2103213336	+30 210-3246572							
THE CYPRUS INVESTMENT & SECURITIES CORPORATION LTD			а	а					
154 , LIMASSOL AVENUE, STROVOLOS NICOSIA	+357 22121700	357 22338800							
UBS LIMITED			а	а					
1 . FINSBURY AVENUE LONDON	+44 2075687135								

Daily Official List
Section 6: Additional Infos
Year: 137 Trading Day No: 66
Friday, 8 April, 2016

### List of Stocks under Market Making operations

List of Stocks under Market Making operations		
Securities	Stock Category	
Market Maker	Start Market Making	
ALPHA BANK (CR)	Main Market	
ALPHA FINANCE INVESTMENT SERVICES S.A.	29/02/2016	
EUROBANK SECURITIES INVESTMENT FIRM S.A	24/10/2012 08/01/2013	
INVESTMENT BANK OF GREECE S.A. LEON DEPOLAS SECURITIES S.A.	08/01/2013	
MERIT SECURITIES S.A	03/09/2013	
MIDAS BROKERAGE S.A.	11/01/2006	
NATIONAL SECURITIES S.A	15/01/2013	
PIRAEUS SECURITIES S.A.	28/05/2013	
ALUMIL (CR)	Main Market	
BETA SECURITIES S.A.	18/07/2013	
ATTICA BANK S.A. (CR)	Main Market	
BETA SECURITIES S.A. EUROBANK SECURITIES INVESTMENT FIRM S.A	02/06/2014 25/07/2014	
BANK OF CYPRUS (CR)	Z3/07/2014  Main Market	
EUROBANK SECURITIES INVESTMENT FIRM S.A	23/03/2015	
NATIONAL SECURITIES S.A	22/06/2015	
BYTE COMPUTER SA (CR)	Main Market	
MERIT SECURITIES S.A	04/08/2013	
CC HBC AG (CR)	Main Market	
EUROBANK SECURITIES INVESTMENT FIRM S.A	23/10/2013	
NATIONAL SECURITIES S.A	29/04/2013	
PIRAEUS SECURITIES S.A.	04/05/2015	
ELLAKTOR (CR)  EUROBANK SECURITIES INVESTMENT FIRM S.A	Main Market 01/06/2013	
INVESTMENT BANK OF GREECE S.A.	02/01/2013	
NATIONAL SECURITIES S.A	25/06/2013	
ELTON SA (CR)	Main Market	
BETA SECURITIES S.A.	03/09/2013	
EUROBANK ERGASIAS (CR)	Main Market	
ALPHA FINANCE INVESTMENT SERVICES S.A.	08/01/2013	
EUROBANK SECURITIES INVESTMENT FIRM S.A	01/06/2013	
HELLENICAMERICAN SEC. S.A.	25/07/2014	
INVESTMENT BANK OF GREECE S.A.	08/01/2013	
MIDAS BROKERAGE S.A.	07/01/2016	
PIRAEUS SECURITIES S.A.  EUROCONSULTANTS S.A. (CR)	28/09/2013 Main Market	
EUROBANK SECURITIES INVESTMENT FIRM S.A	22/07/2014	
FOLLI FOLLIE (CR)	Main Market	
NATIONAL SECURITIES S.A	17/02/2014	
PIRAEUS SECURITIES S.A.	04/05/2015	
FOURLIS (CR)	Main Market	
HELLENICAMERICAN SEC. S.A.	14/09/2005	
FRIGOGLASS SA (CR)	Main Market	
EUROBANK SECURITIES INVESTMENT FIRM S.A	27/10/2014	
GEK TERNA (CR) HELLENICAMERICAN SEC. S.A.	Main Market 07/09/2015	
INVESTMENT BANK OF GREECE S.A.	02/01/2013	
GR. SARANTIS SA (CR)	Main Market	
BETA SECURITIES S.A.	14/05/2013	
HELLENIC EXCHANGES-A.S.E. (CR)	Main Market	
EUROBANK SECURITIES INVESTMENT FIRM S.A	01/06/2013	
HELLENICAMERICAN SEC. S.A.	01/09/2014	
INVESTMENT BANK OF GREECE S.A.	02/01/2013	
NATIONAL SECURITIES S.A	25/06/2013	
PIRAEUS SECURITIES S.A.	04/05/2015	
HELLENIC PETROLEUM (CR) HELLENICAMERICAN SEC. S.A.	Main Market 14/09/2015	
INTRACOM HOLDINGS (CR)	Main Market	
HELLENICAMERICAN SEC. S.A.	07/09/2015	
	Main Market	
INTRALOT (CR)	01/06/2013	
EUROBANK SECURITIES INVESTMENT FIRM S.A		
	02/01/2013	
EUROBANK SECURITIES INVESTMENT FIRM S.A INVESTMENT BANK OF GREECE S.A. PIRAEUS SECURITIES S.A.	28/09/2013	
EUROBANK SECURITIES INVESTMENT FIRM S.A INVESTMENT BANK OF GREECE S.A. PIRAEUS SECURITIES S.A.  J & P - AVAX SA (CR)	28/09/2013 Main Market	
EUROBANK SECURITIES INVESTMENT FIRM S.A INVESTMENT BANK OF GREECE S.A. PIRAEUS SECURITIES S.A.  J & P - AVAX SA (CR) EUROBANK SECURITIES INVESTMENT FIRM S.A	28/09/2013 Main Market 14/12/2015	
EUROBANK SECURITIES INVESTMENT FIRM S.A INVESTMENT BANK OF GREECE S.A. PIRAEUS SECURITIES S.A.  J & P - AVAX SA (CR)	28/09/2013 Main Market	

Daily Official List
Section 6: Additional Infos
Year: 137 Trading Day No: 66
Friday, 8 April, 2016

# List of Stocks under Market Making operations

South         Sept Amount           March 1988         (April 1988)           March 1988         (April 1988)           MISSER MICHINE AND PROFESS FROM 1988 (A.M.)         (April 1988)           MISSER MICHINE AND PROFESS FROM 1988 (A.M.)         (April 1988)           MISSER MICHINE AND PROFESS FROM 1988 (A.M.)         (April 1988)           MISSER MICHINE AND PROFESS FROM 1988 (A.M.)         (April 1988)           MISSER MICHINE AND PROFESS FROM 1988 (A.M.)         (April 1988)           MISSER MICHINE AND PROFESS FROM 1988 (A.M.)         (April 1988)           MISSER MICHINE AND PROFESS FROM 1988 (A.M.)         (April 1988)           MISSER MICHINE AND PROFESS FROM 1988 (A.M.)         (April 1988)           MISSER MICHINE AND PROFESS FROM 1988 (A.M.)         (April 1988)           MISSER MICHINE AND PROFESS FROM 1988 (A.M.)         (April 1988)           MISSER MICHINE AND PROFESS FROM 1988 (A.M.)         (April 1988)           MISSER MICHINE AND PROFESS FROM 1988 (A.M.)         (April 1988)           MISSER MICHINE AND PROFESS FROM 1988 (A.M.)         (April 1988)           MISSER MICHINE AND PROFESS FROM 1988 (A.M.)         (April 1988)           MISSER MICHINE AND PROFESS FROM 1988 (A.M.)         (April 1988)           MISSER MICHINE AND PROFESS FROM 1988 (A.M.)         (April 1988)           MISSER MISSER MICHINE AND PROFESS FROM	List of Stocks under Market Making operations		
PARCES   P	Securities		Stock Category
	Market Maker	Start Market Mak	ing
### 1985年89 ### 1985 ### 19	LAMDA DEVELOPMENT SA (CR)		Main Market
MATURES PROTESTED FOR TITLE SA		08/12/2014	
### PRANDUS SCIUTE PRANDUS SCIUT		00/00/0045	Main Market
### 1985 年 1987 年 1985 年 1987 年 1987 年 1987 日 1			
### 1985年 日本 1987年			
対対性の対対性を対対性が対対性が対対性が対対性が対対性が対対性が対対性が対対性が対対性が		02/02/2010	Main Market
HILLEROWSE SECS A CONSTRUCT HOST WATER HILLEROWSE CONSTRUCT HOST WATER HILLEROWSE CONSTRUCT HOST WATER HILLEROWSE CONSTRUCT HILLEROWSE SECS A CONSTRUCT HILLEROWSE SECS	HELLENICAMERICAN SEC. S.A.	07/12/2015	
### ### ### ### ### ### ### ### ###			Main Market
「対している (			
MINITERATE OF CONTROLS (CONTROLS A)   MINITERATE A) (CONTROLS A)   MINITERATE A) (CONTROLS A) (CONTROLS A)   MINITERATE A) (CONTROLS A) (CONTROLS A)   MINITERATE A) (CONTROLS A) (CONTROLS A)   MINITERATE CONTROLS A) (CONTROLS A)   MINITERATE CONTROLS AS (CONTROLS A) (CONTROLS A)   MINITERATE CONTROLS A) (CONTROLS A)   MINITERATE CON			
MATONIA SCILLERITISS A (2007)   PRIVATE ABOR CORP   APPLA FIRMING ENRISTREM ESROLESS A (2007)   EUROPHINE SYSTEMET PRINS A (2007)   APPLA FIRMING CORPECTS A (2007)   APPLA FIRMING SCIENTES SA (2007)   EUROPHINE SYSTEMET PRINS A (2007)   EUROPHINE SYSTEMET SYSTEMET PRINS			Main Market
PARTICATION AND ANY TRAVEC INCESTINETS SERVICES AS   ALP TRAVEC INCESTINETS SERVIC	INVESTMENT BANK OF GREECE S.A.	02/01/2013	
Manual   M			
APPLICATION NUMBER NOT SERVICES S.A		04/05/2015	
Public Note State		00/01/2012	main Market
MUNISTRATION BONG CREECES A. 1997.25     IFORD INFORMAS SCILINITIES S.A. 2004.215     IFORD INFORMAS SCILINITIES S.A. 2004.215     AMAIN SERVICIONITIES S.A. 2004.215     MARIS SCILINITIES S.A. 2004.215     MATORIAL COLUMNITIES S.A. 2004.215     AMAIN SCHOOL COLUMNITIES S.A. 2004.215     AMAIN COLUMNITIES S.A. 2004.			
MINISTRAME PRINT OF CRECES A. 2010/125			
MINISTRANSPACE SAC   MINISTR			
MINITIONAL SCLURITIES S.A   1987.25     REPAIR FRANCE ROWITSENS SECURITIES S.A.   1987.25     APPAIR FRANCE ROWITSENS SECURITIES SWESTERS S.A.   2007.001     ELEBOORN'S ECURITIES SWESTERS STACK   2007.001     ELEBOORN'S ECURITIES SWESTERS S.A.   2007.001     MINISTRINITY ROW OF GREECE S.A.   2007.001			
PAREJUS EQUERTIES S.A.   08010073   1801			
OPA PICK)         Membras         Annional Pinter Instruction State (URDINAMS ECURPITIES BNESTMENT FIRM S.A			
ALPHA FINANCE INVESTMENT SERVICES S.A.   0801/2013     ELEIDENDAMS CECURITIES INVESTMENT FIRMS A.   2401/2012     HELLENCAMIFRICAM SEC. S.A.   0801/2013     MINES REPORTER S.S.A.   0		00/07/2013	Main Market
HILLINGAMERICAN SIC S.A		08/01/2013	
MINAS BROKERAGE S.A	EUROBANK SECURITIES INVESTMENT FIRM S.A	24/10/2012	
MAIDAS BROKERAGES, S.A         1501/2015           NATIONAL SECURITIES SA         1501/2015           DTE CRY         Market           ALPHA FINANCE INVESTMENT SERVICES SA         600721           BLENDRAIK SECURITIES SINVESTMENT FIRMS A         2401/2012           HELLENCAMER CAN SEC. SA         2501/2014           INDESTRUMENTS BANK OF GRECES SA         2001/2015           MINDESTRUMENTS SA         2001/2015           MINDAS BROKERAGES SA         0101/2012           MINDAS BROKERAGES SA         0101/2012           MINDAS BROKERAGES SA         0101/2015           MINDAS BROKERAGES SA         0101/2015           MINDAS BROKERAGES SA         0101/2015           MINDAS BROKERAGES SA         0101/2015           MINDAS BROKERAGES SA         0101/2012           PIPRACUS SECURITIES SA         0101/2012           PERFORDED CONSTRUMENTS         800/2013           PERFORDED CONSTRUMENTS         800/2013           PERFORD CONSTRUMENTS         2501/2014           RELINGABAN SECURITIES INVESTMENT FIRMS SA         2501/2014           MINDAS BROKERAGES SA         0501/2014           MINDAS BROKERAGES SA         0501/2014           MINDAS BROKERAGES SA         0501/2014           MINDAS BROKERAGES SA			
ABATOMA SCURITIES SA         15010203           OTE CRY         Montana Market           4 PIPAE INNACE INVESTIBENT SERVICES S.A         8010131           6 LURGBANK SCURITIES INVESTIBENT FIRINS A         2407021           6 LURGBANK SCURITIES INVESTIBENT FIRINS A         25070214           6 LURGBANK SCURITIES SAC S.A         2010123           6 LEON DEPOLAS SECURITIES SA.         01102012           6 LEON DEPOLAS SECURITIES S.A         01102012           7 PADUTASMIC SCURITIES S.A         01102012           8 PETA SECURITIES S.A         2007021           9 PROLUTASMIC SCURITIES S.A         2010020           8 ETA SECURITIES S.A         2010020           9 PETODIA SCURITIES S.A         2010020           8 ETA SECURITIES S.A         2010020           9 PROLUTASMIC SCOPE         100 Market           8 ELA SECURITIES S.A         2010020           9 ELE LORGBANK SCURITIES INVESTIBENT FIRIN S.         2007021           8 LURGBANK SCURITIES INVESTIBENT FIRIN S.         2007021           9 LEUR GEBANK SCURITIES INVESTIBENT FIRIN S.         110107161           1 MINISTRATIENT BANK OF GRECE S.A         2007021           1 MERITIS SCURITIES INVESTIBENT FIRIN S.A         2007021           1 PRABLUS SCURITIES SA CRY,         60500214			
PIPE ALLS SECURITIES S.A.         0400507           OTE CRY.         Month Market           ALPHAF PIRANCE INVESTMENT SERVICES S.A.         08011/03           ELENDRAMIS SECURITIES INVESTMENT FIRMS A         2470/021           HELLENDRAMIS SECURITIES NAS         6801/03           IL PELLENDRAMIS CRIBERTS INVESTMENT FIRMS A         6801/03           IL PELLENDRAMIS CRIBERTS S.A.         0700/03           NUMBER SENCERAGE S.A.         0710/03           AMINDA SECURITIES S.A.         0710/03           PIPACEUS SECURITIES S.A.         0710/03           PERCEVORATION SECURITIES S.A.         2510/03           BETERDROUGH SERVES THEM FIRMS A.         2800/03           BETERDROUGH SECURITIES S.A.         2800/03           PERALUS SECURITIES S.A.         2900/02           PERALUS SECURITIES S.A.         2900/02           PERALUS SECURITIES S.A.         2900/02           MINDAS BROKER, SECURITIES MURES THEM FIRMS A.         2900/02           PERALUS SECURITIES S.A.         2900/02           MINDAS BROKER, SECURITIES MURES THEM FIRMS A.         2900/02           MINDAS BROKER, SECURITIES MURES THEM FIRMS A.         2000/03           MINDAS BROKER, SECURITIES A.         2000/03           MINDAS BROKER, SECURITIES MURS THEM FIRMS A.         2000/03 <tr< td=""><td></td><td></td><td></td></tr<>			
OTE (SR)         Main Market           ALPHA FINANCE INVESTMENT SERVICES S.A.         600103           ELUROBANK SECURITIES INVESTMENT FIRMS A         2470/2012           HELLENICAMERICAN SEC. S.A.         2507/2014           MINESTMENT BRANK OF GREECE S.A.         00110/2015           MINDAS BROKERAGE S.A.         01110/2015           NATIONAL SECURITIES S.A.         0809/2013           PRADUS SECURITIES S.A.         0809/2013           PRADUS SECURITIES S.A.         2917/2013           PETROPOLIOS PETROS (CR)         Main Market           EETA SECURITIES S.A.         2917/2013           PREQUEBITIES S.A.         2917/2013           PREQUEBITIES S.A.         2917/2013           PETROPOLIOS PETROS (CR)         Main Market           ELEA SECURITIES S.A.         2910/2013           PREQUEBITIES S.A.         2910/2012           HELLENCAMBRICK SECURITIES INVESTMENT FIRM S.A.         2910/2012           MINISTREMENT BANK OF GREECE S.A.         6001/2013           ALPHAL FINANCE INVESTMENT FIRM S.A.         6000/2013           PLAIS COMPITES S.A. (CR)			
EUROBANK SECURTIES INVESTMENT FIRM SA         24/00201           HELLINICAMERICAN SEC S.A         260/0204           LOND DEPOLAS SECURTIES S.A         200/1205           MIDAS BROKERAGE S.A         01/10/2015           NATIONAL SECURITIES S.A         01/10/2015           PIRACUS SECURITIES S.A         01/10/2015           BETA SECURITIES S.A         25/11/2013           PETROPOLLOS PETROS (CR)         81/10/2015           BETA SECURITIES S.A         290/15/2015           PIRACUS SECURITIES S.A         290/15/2015           PETROPOLLOS PETROS (CR)         Main Market           ELIROBANK SECURITIES INVESTMENT FIRM S.A         230/10/2012           ELIROBANK SECURITIES INVESTMENT FIRM S.A         230/10/2012           HELLENILAMERICAN SEC. S.A         200/10/2013           INMEDIA SECURITIES S.A         200/10/2013           INMEDIA SECURITIES S.A         200/10/2013           MEDIA SECURITIES S.A         200/10/2013           INFERSIONAL SECURITIES S.A         200/10/2013           PIRACUS SECURITIES S.A         200/10/2013           PIRACUS SECURITIES S.A         200/10/2014           BETA SECURITIES S.A         200/10/2014           BETA SECURITIES S.NYESTMENT FIRM S.A         200/10/2014           EUROBANK SECURITIES S.NYESTMENT SE			Main Market
HELLENICAMERICAN SEC. S.A  INVESTMENT BAIK OF GREECE S.A.  ILEON IRPOLAS SECURITIES S.A.  IADIOS SROKERAGE S.A.		08/01/2013	
INVESTMENT BANK OF GREECE S.A. 2001/2015   1001/2015			
LEON DEPOLAS SECURITIES S.A.         2004/2015           MATOMAL SEROXERAGE S.A.         01/10/2015           NATOMAL SECURITIES S.A.         0809/2013           PAPOUTSANIS (CR)         Main Market           BETA SECURITIES S.A.         251/10/2015           BETA SECURITIES S.A.         2805/2013           BETA SECURITIES S.A.         360 Main Market           BETA SECURITIES S.A.         460 Main Market           BELIA SECURITIES S.A.         460 Main Market           BELIA SECURITIES S.A.         460 Main Market           BELIA SECURITIES S.A.         2510/2012           HELLENICAM SECURITIES S.A.         260 Moin Joint J.           MIDAS BROKERAGE S.A.         1009/2013           MIDAS BROKERAGE S.A.         1009/2013           MATOMAL SECURITIES S.A.         2006/2013           PRAISE SECURITIES S.A.         2006/2013           BETA SECURITIES S.A.         505/2014           BETA SECURITIES S.A.         605/2014           BETA SECURITIES S.A.         605/2014           BETA SECURITIES S.A.         605/2014           BETA SECURITIES S.A.         605/2014           BETA SECURITIES S.A.         600 Main Market           BETA SECURITIES S.A.         600 Main Market           BETA SECURITIES S.A. <td></td> <td></td> <td></td>			
MIDAS BROKERAGE S.A.         01/10/2015           NATIONAL SECURITIES S.A.         01/12/2015           PRADUTSANIS (CR)         Main Market           BETA SECURITIES S.A.         25/11/2013           PETROPOULOS PETROS (CR)         Main Market           BETA SECURITIES S.A.         28/05/2013           PIRABUS BANK (CR)         Main Market           ELE RESOBANK SECURITIES INVESTMENT FIRM S.A         28/05/2013           HELLENCAMERICANS SEC S.A.         25/07/2014           INVESTMENT BANK OF GREECE S.A.         6801/2013           MIDAS BROKERAGE S.A.         11/01/2016           AMIDAS BROKERAGE S.A.         11/01/2016           AMIDAS SECURITIES S.A.         20/02/2013           PLASIC COMPUTERS S.A. (CR)         20/02/2013           BETA SECURITIES S.A.         60/02/2013           ELICROBANK SECURITIES INVESTMENT FIRM S.A.         60/02/2013           ELICROBANK SECURITIES S.A.         60/02/2013           BETA SECURITIES S.A.         60/02/2013           ELICROBANK SECURITIES INVESTMENT FIRM S.A.         60/02/2013           ELICROBANK SECURITIES INVESTMENT FIRM S.A.         60/02/2013           ELICROBANK SECURITIES INVESTMENT FIRM S.A.         60/02/2013           INVESTMENT BANK OF GREECE S.A.         60/01/2013			
PIRAGUS SECURITIES S.A.         6009/0213           PAPODUTSANIS (CR)         625/11/2013           BETA SECURITIES S.A.         2807/0210           BETA SECURITIES S.A.         2805/0213           PIRAGUS BANK (CR)         Main Market           EUROBANK SECURITIES INVESTMENT FIRM S.A         23/10/2012           HELLENICAMERICAN SEC. S.A.         25/10/2013           MERIT SECURITIES S.A.         26/07/2014           MERIT SECURITIES S.A.         1/10/2016           MIDIAS BROKERAGE S.A.         1/10/2016           ANIONAL SECURITIES S.A.         0/10/2013           PIRAGUS SCURITIES S.A.         0/10/2013           EUROBANK SECURITIES S.A.         0/10/2013           PIPACUS SECURITIES S.A.         0/10/2013           EUROBANK SECURITIES S.A.         0/10/2013           EUROBANK SECURITIES S.A.         0/10/2013           ALPHA FINANCE INVESTMENT FIRM S.A.         0/20/2012           PIPACUS SECURITIES S.A.         0/10/2013           ALPHA FINANCE INVESTMENT SERVICES S.A.         0/10/2013           INVESTMENT BANK OF GREECE S.A.         0/10/2013           ALPHA FINANCE INVESTMENT FIRM S.A.         0/10/2014           EUROBANK SECURITIES INVESTMENT FIRM S.A.         0/10/2014           INVESTMENT BANK OF GREECE S.A.			
PAPOUTSANIS (CR)         Main Market           BETA SECURITIES S.A.         25/11/201           PETROPOULOS PETROS (CR)         480 Main Market           BETA SECURITIES S.A.         2805/201           PIRAEUS BANK (CR)         Main Market           ELIKOBANK SECURITIES INVESTIMENT FIRM S.A.         25/10/201           HELLENICAMERICAN SEC. S.D.         6801/2013           INVESTIMENT BANK OF GREECE S.A.         6801/2013           INVESTIMENT BANK OF GREECE S.A.         1609/2013           MERIT SECURITIES S.A.         1609/2013           MIDADS BROKERAGE S.A.         1101/12016           NATIONAL SECURITIES S.A.         2006/2013           PIRAEUS SECURITIES S.A.         1609/2013           BETA SECURITIES S.A.         0505/2014           EUROSANK SECURITIES NYESTMENT FIRM S.A.         2007/2015           EUROSANK SECURITIES INVESTMENT FIRM S.A.         2008/2013           EUROSANK SECURITIES NYESTMENT FIRM S.A.         2008/2013           EUROSANK SECURITIES NYESTMENT FIRM S.A.         2010/2012           EUROSANK SECURITIES NYESTMENT FIRM S.A.         201	NATIONAL SECURITIES S.A	01/12/2012	
BETA SECURITIES S.A.         25/11/2013           PETROPOULOS PETROS (CR)         Main Market           BETA SECURITIES S.A.         28/05/2013           PIRAEUS BANK (CR)         Main Market           EUROBANK SECURITIES INVESTMENT FIRM S.A         23/10/2012           HELLENICAM PECCAN SEC. S.A.         25/07/2014           INVESTMENT BANK OF GREECE S.A.         08/01/2013           MERT SECURITIES S.A.         11/01/2016           MIDAS BROKERAGE S.A.         11/01/2016           NATIONAL SECURITIES S.A.         02/06/2013           PIALSIO COMPUTERS S.A (CR)         MIDAS BROKERAGE S.A.           BETA SECURITIES S.A.         05/05/2014           EUROBANK SECURITIES INVESTMENT FIRM S.A         05/05/2014           PICK)         Main Market           ALPHA FINANCE INVESTMENT FIRM S.A         08/01/2013           EUROBANK SECURITIES INVESTMENT FIRM S.A         08/01/2013           EUROBANK SECURITIES INVESTMENT FIRM S.A         08/01/2013           EUROBANK SECURITIES SINVESTMENT FIRM S.A         08/01/2013           INVESTMENT BANK OF GREECE S.A.         08/01/2013           MIDAS BROKERAGE S.A.         08/01/2013           INVESTMENT BANK OF GREECE S.A.         08/01/2013           MIDAS BROKERAGE S.A.         04/04/2016 <td< td=""><td>PIRAEUS SECURITIES S.A.</td><td>08/09/2013</td><td></td></td<>	PIRAEUS SECURITIES S.A.	08/09/2013	
PETROPOULOS PETROS (CR)         Main Market           BETA SECURITIES SA.         28/05/2013           PIRALUS BANK (CR)         Main Market           EUROBANK SECURITIES INVESTMENT FIRM SA         25/07/2014           HELLENICAMERICAN SEC. SA.         25/07/2014           INVESTMENT BANK OF GREECE SA.         08/07/203           MERIT SECURITIES SA.         16/09/2013           MATIONAL SECURITIES SA.         11/01/2016           PIRAEUS SECURITIES SA.         02/06/2013           PIRAEUS SECURITIES SA.         05/05/2014           EUROBANK SECURITIES SA.         05/05/2014           EUROBANK SECURITIES INVESTMENT FIRM SA.         05/05/2014           PPC/CR)         Main Market           A LPHA FINANCE INVESTMENT FIRM SA.         08/01/2013           EUROBANK SECURITIES INVESTMENT FIRM SA.         08/01/2013           INVESTMENT BANK OF GREECE SA.         08/01/2013           INVESTME			Main Market
BETA SECURITIES S.A.         28/05/2013           PIRAEUS BANK (CR)         Main Market           EUROBANK SECURITIES INVESTMENT FIRM S.A         23/10/2012           HELLENICAMERICAN SEC. S.A.         25/07/2014           INVESTMENT BANK OF GREECE S.A.         08/01/2013           MERIT SECURITIES S.A.         16/09/2013           MIDAS BROKERAGE S.A.         11/01/2016           NATIONAL SECURITIES S.A.         02/06/2013           PIRAEUS SECURITIES S.A.         05/05/2014           BETA SECURITIES S.A.         05/05/2014           EUROBANK SECURITIES INVESTMENT FIRM S.A         05/05/2014           PPC (CR)         Main Market           ALPHA FINANCE INVESTMENT SERVICES S.A.         08/01/2013           EUROBANK SECURITIES INVESTMENT FIRM S.A         08/01/2013           INVESTMENT BANK OF GREECE S.A.         08/01/2013           INVESTMENT BANK OF GREECE S.A.         08/01/2013           MIDAS BROKERAGE S.A.         04/04/2016           MIDAS BROKERAGE S.A.         04/04/2016           PIRAEUS SECURITIES S.A.		25/11/2013	Main Market
PIRAEUS BANK (CR)         Main Market           E UROBANK SECURITIES INVESTMENT FIRMS A         23/10/2012           HELLEINCAMERICAN SEC. S.A.         25/07/2014           INVESTMENT BANK OF GREECE S.A.         0801/2013           MERIT SECURITIES S.A         16/09/2013           MIDAS BROKERAGE S.A.         11/01/2016           ANTIONAL SECURITIES S.A         02/06/2013           PIRAEUS SECURITIES S.A.         05/05/2014           BETA SECURITIES S.A.         05/05/2014           EUROBANK SECURITIES INVESTMENT FIRMS A         02/03/2015           PPC(V)         Main Market           ALPHA FINANCE INVESTMENT SERVICES S.A.         0801/2013           EUROBANK SECURITIES INVESTMENT FIRMS A         23/10/2012           INVESTMENT BANK OF GREECE S.A.         0801/2013           MIDAS BROKERAGE S.A.         0801/2013           MIDAS BROKERAGE S.A.         0801/2013           MIDAS BROKERAGE S.A.         040/4/2016           MIDAS BROKERAGE S.A.         040/4/2016           APIRALEUS SECURITIES S.A.         0260/3/2013           QUALITY & RELIABILITY S.A (CR)         Main Market		28/05/2013	IVIdiTI IVIdi Ket
EUROBANK SECURITIES INVESTMENT FIRM S.A       23/10/2012         HELLENICAMERICAN SEC. S.A.       25/07/2014         INVESTMENT BANK OF GREECE S.A.       08/01/2013         MERIT SECURITIES S.A.       16/09/2013         MIDAS BROKERAGE S.A.       11/01/2016         NATIONAL SECURITIES S.A.       02/06/2013         PIRABUS SECURITIES S.A.       16/02/2013         PELISIO COMPUTERS SA (CR)       MIDAS MARKET         BETA SECURITIES INVESTMENT FIRM S.A       05/05/2014         EUROBANK SECURITIES INVESTMENT FIRM S.A       05/05/2014         ALPHA FINANCE INVESTMENT SERVICES S.A.       08/01/2013         EUROBANK SECURITIES INVESTMENT FIRM S.A       08/01/2013         INVESTMENT BANK OF GREECE S.A.       08/01/2013         MIDAS BROKERAGE S.A.       08/01/2013         MIDAS BROKERAGE S.A.       08/01/2013         MIDAS BROKERAGE S.A.       08/01/2013         PIREBUS SECURITIES S.A.       08/01/2013         PIRABUS SECURITIES S.A.       28/09/2013         QUALITY & RELIABILITY SA (CR)       Main Market		20/03/2013	Main Market
INVESTMENT BANK OF GREECE S.A.		23/10/2012	
MERIT SECURITIES S.A       16/09/2013         MIDAS BROKERAGE S.A.       11/01/2016         NATIONAL SECURITIES S.A.       02/06/2013         PIRABUS SECURITIES S.A.       16/02/2013         BETA SECURITIES S.A.       05/05/2014         EUROBANK SECURITIES INVESTMENT FIRM S.A       05/05/2014         ALPHA FINANCE INVESTMENT SERVICES S.A.       08/01/2013         EUROBANK SECURITIES INVESTMENT FIRM S.A       08/01/2013         INVESTMENT BANK OF GREECE S.A.       08/01/2013         MIDAS BROKERAGE S.A.       08/01/2013         NATIONAL SECURITIES S.A.       04/04/2016         PIRABUS SECURITIES S.A.       26/03/2013         PIRABUS SECURITIES S.A.       28/09/2013		25/07/2014	
MIDAS BROKERAGE S.A.       11/01/2016         NATIONAL SECURITIES S.A.       02/06/2013         PIRAEUS SECURITIES S.A.       16/02/2013         BETA SECURITIES S.A.       05/05/2014         EUROBANK SECURITIES INVESTMENT FIRM S.A       02/03/2015         PPC (CR)       Main Market         A LPHA FINANCE INVESTMENT SERVICES S.A.       08/01/2013         EUROBANK SECURITIES INVESTMENT FIRM S.A       08/01/2013         INVESTMENT BANK OF GREECE S.A.       08/01/2013         MIDAS BROKERAGE S.A.       04/04/2016         NATIONAL SECURITIES S.A.       04/04/2016         PIRAEUS SECURITIES S.A.       26/03/2013         QUALITY & RELIABILITY SA (CR)       Main Market			
NATIONAL SECURITIES S.A.       02/06/2013         PIRAEUS SECURITIES S.A.       16/02/2013         PLAISIO COMPUTERS SA (CR)       Main Market         BETA SECURITIES INVESTMENT FIRM S.A       05/05/2014         EUROBANK SECURITIES INVESTMENT FIRM S.A       02/03/2015         PPC (CR)       Main Market         ALPHA FINANCE INVESTMENT SERVICES S.A.       08/01/2013         EUROBANK SECURITIES INVESTMENT FIRM S.A       23/10/2012         INVESTMENT BANK OF GREECE S.A.       08/01/2013         MIDAS BROKERAGE S.A.       04/04/2016         NATIONAL SECURITIES S.A.       26/03/2013         PIRAEUS SECURITIES S.A.       28/09/2013         QUALITY & RELIABILITY SA (CR)       Main Market			
PIRAEUS SECURITIES S.A.  PLAISIO COMPUTERS SA (CR)  BETA SECURITIES S.A.  EUROBANK SECURITIES INVESTMENT FIRM S.A  PPC (CR)  ALPHA FINANCE INVESTMENT SERVICES S.A.  EUROBANK SECURITIES INVESTMENT SERVICES S.A.  EUROBANK SECURITIES INVESTMENT FIRM S.A  ALPHA FINANCE INVESTMENT FIRM S.A  EUROBANK SECURITIES INVESTMENT FIRM S.A  EUROBANK SECURITIES INVESTMENT FIRM S.A  INVESTMENT BANK OF GREECE S.A.  MIDAS BROKERAGE S.A.  MIDAS BROKERAGE S.A.  NATIONAL SECURITIES S.A.  PIRAEUS SECURITIES S.A.  QUALITY & RELIABILITY SA (CR)  Main Market			
PLAISIO COMPUTERS SA (CR)         Main Market           BETA SECURITIES S.A.         05/05/2014           EUROBANK SECURITIES INVESTMENT FIRM S.A         02/03/2015           PPC (CR)         Main Market           ALPHA FINANCE INVESTMENT SERVICES S.A.         08/01/2013           EUROBANK SECURITIES INVESTMENT FIRM S.A         23/10/2012           INVESTMENT BANK OF GREECE S.A.         08/01/2013           MIDAS BROKERAGE S.A.         04/04/2016           NATIONAL SECURITIES S.A.         26/03/2013           PIRAEUS SECURITIES S.A.         28/09/2013           QUALITY & RELIABILITY SA (CR)         Main Market			
EUROBANK SECURITIES INVESTMENT FIRM S.A         02/03/2015           PPC (CR)         Main Market           ALPHA FINANCE INVESTMENT SERVICES S.A.         08/01/2013           EUROBANK SECURITIES INVESTMENT FIRM S.A         23/10/2012           INVESTMENT BANK OF GREECE S.A.         08/01/2013           MIDAS BROKERAGE S.A.         04/04/2016           NATIONAL SECURITIES S.A.         26/03/2013           PIRAEUS SECURITIES S.A.         28/09/2013           QUALITY & RELIABILITY SA (CR)         Main Market			Main Market
PPC (CR)         Main Market           ALPHA FINANCE INVESTMENT SERVICES S.A.         08/01/2013           EUROBANK SECURITIES INVESTMENT FIRM S.A         23/10/2012           INVESTMENT BANK OF GREECE S.A.         08/01/2013           MIDAS BROKERAGE S.A.         04/04/2016           NATIONAL SECURITIES S.A.         26/03/2013           PIRAEUS SECURITIES S.A.         28/09/2013           QUALITY & RELIABILITY SA (CR)         Main Market	BETA SECURITIES S.A.	05/05/2014	
ALPHA FINANCE INVESTMENT SERVICES S.A.  EUROBANK SECURITIES INVESTMENT FIRM S.A  INVESTMENT BANK OF GREECE S.A.  MIDAS BROKERAGE S.A.  NATIONAL SECURITIES S.A.  PIRAEUS SECURITIES S.A.  QUALITY & RELIABILITY SA (CR)  08/01/2013  08/01/2013  08/01/2013  08/01/2013  08/01/2013  08/01/2013  08/01/2013  08/01/2013  08/01/2013  08/01/2013  08/01/2013		02/03/2015	
EUROBANK SECURITIES INVESTMENT FIRM S.A  INVESTMENT BANK OF GREECE S.A.  MIDAS BROKERAGE S.A.  NATIONAL SECURITIES S.A.  PIRAEUS SECURITIES S.A.  QUALITY & RELIABILITY SA (CR)  23/10/2012  08/01/2013  28/09/2013  Main Market		00/04/0040	Main Market
INVESTMENT BANK OF GREECE S.A.  MIDAS BROKERAGE S.A.  NATIONAL SECURITIES S.A.  PIRAEUS SECURITIES S.A.  QUALITY & RELIABILITY SA (CR)  08/01/2013  04/04/2016  04/04/2016  04/03/2013  28/09/2013  Main Market			
MIDAS BROKERAGE S.A.  NATIONAL SECURITIES S.A.  PIRAEUS SECURITIES S.A.  QUALITY & RELIABILITY SA (CR)  04/04/2016 26/03/2013 28/09/2013  Main Market			
PIRAEUS SECURITIES S.A.  QUALITY & RELIABILITY SA (CR)  Main Market			
QUALITY & RELIABILITY SA (CR)  Main Market	NATIONAL SECURITIES S.A		
		28/09/2013	
DE LA SECURITIES S.A. 20/08/2014		00/00/05	Main Market
	DE IN SECURITIES S.A.	20/08/2014	

Daily Official List
Section 6: Additional Infos
Year: 137 Trading Day No: 66
Friday, 8 April, 2016

# List of Stocks under Market Making operations

Securities	Stock Category
Market Maker	Start Market Making
S.KANAKIS SA (CR)	Main Market
BETA SECURITIES S.A.	01/10/2013
TITAN CEMENT (CR)	Main Market
EUROBANK SECURITIES INVESTMENT FIRM S.A	23/10/2012
NATIONAL SECURITIES S.A	17/02/2014
PIRAEUS SECURITIES S.A.	04/05/2015
VIOHALCO SA/NV (CB)	Main Market
ALPHA FINANCE INVESTMENT SERVICES S.A.	17/02/2014
MERIT SECURITIES S.A	17/03/2014

Daily Official List
Year: 137 Trading Day No: 66
Section 7: Index Futures
Friday, 8 April, 2016

	Underlying Asset											Derivatives Market		Life high Life low Trades Vi								
Price max	Price min	Closing pric	e change	Delivery Month	Open price P	rice max	Price min l	ast price (	Closing price	Last Bid	Last Bid Last Ask		Last Bid Last Ask	st Bid Last Ask	Settlement price	Life hig	n Life low	Tra	ades	des Volume		Open Interest
FTSE/Ath	hex Larg	e Cap																	(Trade Unit: 1 Index Point x 5€, Cash Settlement)			
153.78	150.93	153.18	1.49%	April 2016	153.75	155.00	152.00	152.50	152.50			153.25	163	75		316	4,993		9,347			
				May 2016	154.75	155.50	151.75	152.25	152.25			153.00	172	00		134	2,293		5,331			
				June 2016					151.50			153.75	156	00					1			
				September 2016					152.25										<del></del>			
				December 2016					153.00													
				March 2017					153.75													

Uı	nderlyin	ng Asset									Deriv	atives Market					
Price max F	Price min	Closing price	e change	Delivery Month	Open price P	rice max	Price min La	st price Clos	ing price	Last Bid	Last Ask	Settlement price	Life high Li	ife low	Trades	Volume	Open Interest
ALPHA BA	NK (CR	?)	<del></del>														(Contract Size: 100 Securities, Physical Deliver
1.81	1.76	1.79	2.87%	June 2016	1.75	1.81	1.75	1.78	1.78			1.78	2.68		217	7,213	11,155
				September 2016					1.76	***		1.81	1.99				51
				December 2016					1.76								
				March 2017	-				1.77								<u>-</u>
CC HBC A	G (CR)																(Contract Size: 100 Securities, Physical Deliver
18.12	17.76	17.76	-0.84%	June 2016	18.02	18.02	17.81	17.81	17.81			17.57	18.99		2	2	11
				September 2016					18.07								
				December 2016					18.16								
				March 2017					18.25								
CORINTH	PIPEWO	ORKS SA	(CR)														(Contract Size: 100 Securities, Physical Deliver
0.870	0.851	0.865	1.77%	June 2016					0.853			0.883	0.965				647
				September 2016					0.858	***							
				December 2016					0.862								
				March 2017					0.866								
ELLAKTOI	R (CR)																(Contract Size: 100 Securities, Physical Deliver
1.19	1.15	1.17	3.54%	June 2016	1.15	1.19	1.15	1.19	1.19			1.18	1.46		5	34	1,315
				September 2016					1.14								
				December 2016					1.15								
				March 2017					1.15								
EUROBAN	K ERG	ASIAS (0	CR)														(Contract Size: 100 Securities, Physical Deliver
0.746	0.715	0.740	4.22%	June 2016	0.710	0.743	0.710	0.739	0.739			0.737	1.16		200	4,996	21,700
				September 2016					0.716			0.752	0.801				
				December 2016					0.720								
				March 2017					0.724								
EYDAP S.A	A. (CR)																(Contract Size: 100 Securities, Physical Delivery
4.44	4.22	4.27	0.23%	June 2016	4.38	4.38	4.34	4.34	4.34			4.27	4.49		5	15	173
				September 2016					4.30								
				December 2016					4.32								
				March 2017					4.34								
FOLLI FOL	LIE (CR	₹)															(Contract Size: 100 Securities, Physical Deliver
17.84	17.43	17.80	1.14%	June 2016	17.66	17.77	17.66	17.70	17.70			17.64	17.82		6	7	174
				September 2016					17.76								
				December 2016					17.85								
				March 2017					17.94								
RIGOGLA	ASS SA	(CR)															(Contract Size: 100 Securities, Physical Deliver
0.330	0.301	0.311	0.32%	June 2016	0.308	0.322	0.306	0.322	0.322			0.319	0.720		3	7	2,089
				September 2016					0.313			-					
				December 2016					0.314								
				March 2017					0.316								

						tives Market	Deriv									<b>Asset</b>	Inderlyin	
Open Interest	Volume	des	Trades	ife low	Life high Li	Settlement price	Last Ask	Last Bid	ing price	st price Clos	rice min Las	rice max P	Open price Pr	Delivery Month	change	osing price	Price min (	Price max
(Contract Size: 100 Securities, Physical Deliv															<del></del>		NA (CR)	GEK TEF
6,847	53	5	5		1.68	1.66			1.66	1.66	1.64	1.67	1.64	June 2016	1.22%	1.66	1.63	1.66
									1.65					September 2016				
									1.66					December 2016				
<b></b>									1.67					March 2017				
(Contract Size: 100 Securities, Physical Deliv															R)	TIES (C	PROPE	GRIVALI
166	4	1	1		7.54	7.59			7.52	7.52	7.52	7.52	7.52	June 2016	1.47%	7.58	7.42	7.59
									7.54					September 2016				
									7.57					December 2016				
<del></del>									7.61					March 2017				
(Contract Size: 100 Securities, Physical Deliv															S.E. (CR)	NGES-A.	CEXCHA	HELLEN
441	16	8	8		5.35	4.95			4.99	4.99	4.87	4.99	4.94	June 2016	-0.60%	4.97	4.97	5.02
						***			5.05					September 2016				
									5.07					December 2016				
									5.10					March 2017				
(Contract Size: 100 Securities, Physical Deliv															R)	EUM (C	C PETRO	HELLEN
4,273	47	16	16		4.22	3.61			3.61	3.61	3.56	3.62	3.56	June 2016	1.97%	3.62	3.53	3.62
160					3.73	3.59			3.58					September 2016				
									3.60					December 2016				
									3.62					March 2017				
(Contract Size: 100 Securities, Physical Deliv																	T (CR)	NTRALC
430	2	1	1		1.19	1.08			1.10	1.10	1.10	1.10	1.10	June 2016	0.00%	1.07	1.07	1.10
									1.08					September 2016				
									1.09					December 2016				
<u></u>	···								1.09					March 2017				
(Contract Size: 100 Securities, Physical Deliv																	A (CR)	JUMBO S
511	22	10	10		11.93	11.19			11.40	11.40	11.40	11.49	11.43	June 2016	-0.35%	11.45	11.36	11.50
									11.59					September 2016				
									11.65					December 2016				
<b></b>									11.71					March 2017				
(Contract Size: 100 Securities, Physical Deliv															OUP (CR)	NT GRO	NVESTMI	MARFIN
35,206	8,069	264	264		0.141	0.138			0.139	0.139	0.118	0.141	0.118	June 2016	20.87%	0.139	0.116	0.141
									0.116					September 2016				
									0.117					December 2016				
<u></u>					<del></del>				0.117					March 2017				
(Contract Size: 100 Securities, Physical Deliv																	CR)	ЛЕТКА (
588	12	3	3		6.82	6.42			6.58	6.58	6.57	6.58	6.58	June 2016	-1.06%	6.53	6.53	6.69
									6.66					September 2016				
									6.69					December 2016				
-									6.73					March 2017				

						ket	ivatives	De									g Asset	Inderlyir	
Open Interest	olume	Vol	Trades	low	Life high Life	nt price	S	Last Ask	Last Bid	ng price	t price Clos	rice min Las	rice max P	Open price Pr	Delivery Month	change	losing price	Price min	Price max
(Contract Size: 100 Securities, Physical Del																		IL (CR)	/OTOR
760	16		3		9.98	44				9.42	9.42	9.40	9.46	9.46	June 2016	-0.11%	9.38	9.38	9.48
					9.86	59				9.47					September 2016				
										9.52					December 2016				
										9.57					March 2017				
(Contract Size: 100 Securities, Physical Del																R)	OINGS (C	OS HOL	NYTILIN
3,701	21		12		3.58	42				3.41	3.41	3.36	3.42	3.40	June 2016	2.42%	3.38	3.34	3.41
										3.33					September 2016				
										3.35					December 2016				
										3.36					March 2017				
(Contract Size: 100 Securities, Physical Del																	CR)	L BANK	NATIONA
47,194	14,828	14	344		0.346	239				0.239	0.239	0.230	0.242	0.230	June 2016	4.83%	0.239	0.229	0.242
					0.240	237				0.230					September 2016				
										0.231					December 2016				
- <u></u>										0.232					March 2017				
(Contract Size: 100 Securities, Physical Del																		?)	OPAP (C
2,612	110		35		7.25	11				6.10	6.10	5.98	6.13	5.98	June 2016	2.10%	6.33	6.17	6.33
- 10					6.34	12				6.26					September 2016				
										6.29					December 2016				
-										6.32					March 2017				
(Contract Size: 100 Securities, Physical Del																			OTE (CR
2,925	257		52		8.20	59				7.65	7.65	7.46	7.71	7.46	June 2016	1.87%	7.64	7.49	7.69
					7.79	63				7.57					September 2016				
										7.61					December 2016				
										7.64					March 2017				
(Contract Size: 100 Securities, Physical Del																		. (CR)	P.P.A. S.
427	18		12		14.75	.29				11.57	11.57	11.44	11.57	11.44	June 2016	2.60%	11.44	11.30	11.65
										11.25					September 2016				
										11.31					December 2016				
										11.36					March 2017				
(Contract Size: 100 Securities, Physical Del																	R)	BANK (	PIRAEUS
46,703	15,482	15	274		0.303	209				0.209	0.209	0.204	0.217	0.207	June 2016	2.96%	0.209	0.203	0.216
						-				0.205					September 2016				
										0.206					December 2016				
										0.207					March 2017				
(Contract Size: 100 Securities, Physical Del																			PPC (CR
4,907	401		105		3.53	92				2.93	2.93	2.89	2.98	2.94	June 2016	0.69%	2.92	2.87	2.97
										2.93					September 2016				
										2.94					December 2016				
										2.96					March 2017				

Friday, 8 April, 2016

Underlyir	ing Asse	t								Deri	vatives Market						
rice max Price min	Closing pri	ce change	Delivery Month	Open price P	rice max F	Price min La	st price Clos	ing price	Last Bid	Last Ask	Settlement price	Life high	Life low	Trades	Volume		Open Interest
ERNA ENERGY (	(CR)															(C	ontract Size: 100 Securities, Physical Delivery)
2.84 2.73	2.73	-2.50%	June 2016	2.70	2.70	2.70	2.70	2.70			2.75	2.85		1	1		1,214
			September 2016					2.83									
			December 2016					2.84									
			March 2017					2.85									
TAN CEMENT (C	CR)															(C	ontract Size: 100 Securities, Physical Delivery)
18.20 18.00	18.00	0.06%	June 2016	18.10	18.13	18.00	18.05	18.05			17.93	19.82		7	12		123
			September 2016					18.15			17.93	18.78					
			December 2016					18.24									
			March 2017					18.33									
OHALCO SA/NV	V (CB)															(C	ontract Size: 100 Securities, Physical Delivery)
1.07 1.03	1.05	0.00%	June 2016	1.07	1.07	1.07	1.07	1.07			1.06	1.30		4	9		1,577
			September 2016					1.06			***						
			December 2016					1.06									
			March 2017					1.07									

Year: 137 Trading Day No: 66 Friday, 8 April, 2016

FTSE/Athex Large Cap

(Trade Unit: 1 Index Point x 5€ - Excercise Style: European, Cash Settlement)

Call Options

Call Options

				April	2016							2016			Other Months				Apri	I 2016						May 2	2016	-		Other Months	
Excerise Price	Open price	Price max	Price min	Last price	Closing price	Volume	Open Interest	Open price	Price max	Price min	Last price	Closing price	Volume	Open Interest	Volume Open Interest	Open price	Price max	Price min	Last price	Closing price	Volume	Open Interest	Open price	Price max	Price min	Last price	Closing price	Volume	Open Interest	Volume Open Interest	Excerise Price
90	0.00	0.00	0.00	-	60.50	-	52	-	-	-		-	-	-	-	0.00	0.00	0.00	-	0.01		-	-	-	-	-		-	-		90
95	0.00	0.00	0.00		55.50	-	-	-				-	-			0.00	0.00	0.00	-	0.01		-	-	-			-	-	-		95
100	0.00	0.00	0.00	-	50.50	-	-	0.00	0.00	0.00		50.50				0.00	0.00	0.00		0.01	-		0.00	0.00	0.00		0.01	-	-		100
105	0.00	0.00	0.00	-	45.75	-	-	0.00	0.00	0.00	-	45.50	-	-		0.00	0.00	0.00	-	0.04	-	-	0.00	0.00	0.00		0.03	-	-		105
110	0.00	0.00	0.00	-	40.75	-	30	0.00	0.00	0.00		40.50	-			0.00	0.00	0.00	-	0.01	-	-	0.00	0.00	0.00		0.08	-	-		110
115	0.00	0.00	0.00		35.75	-	12	0.00	0.00	0.00		35.50	-			0.00	0.00	0.00	-	0.02	-	-	0.00	0.00	0.00		0.20	-	-		115
120	0.00	0.00	0.00	-	30.75	-	-	0.00	0.00	0.00	-	30.75	-	-		0.00	0.00	0.00	-	0.01	-	50	0.00	0.00	0.00		0.43	-	-		120
125	0.00	0.00	0.00	-	25.75	-	-	0.00	0.00	0.00		26.25	-			0.00	0.00	0.00	-	0.02	-	-	0.00	0.00	0.00	-	0.84	-	-		125
130	23.75	24.00	23.75	23.75	23.75	20	70	0.00	0.00	0.00	-	22.00	-	30		23.75	24.00	0.00	-	0.08	-	47	0.00	0.00	0.00	-	1.50	-	5		130
135	0.00	0.00	0.00	-	16.00	-	-	0.00	0.00	0.00	-	18.00	-	-		0.00	0.00	0.00	-	0.31	-	37	0.00	0.00	0.00	-	2.50	-	-		135
140	0.00	0.00	0.00	-	11.50	-	4	0.00	0.00	0.00	-	14.50	-	-		0.00	0.00	0.00	-	0.88	-	127	3.00	3.00	3.00	3.00	3.00	5	205		140
145	8.50	9.90	8.50	9.90	9.90	3	164	0.00	0.00	0.00	-	11.25	-	-		8.50	9.90	0.00		2.00	-	9	0.00	0.00	0.00		5.80	-	1		145
150	5.00	5.80	5.00	5.80	5.80	6	114	0.00	0.00	0.00	-	8.70	-	20		5.00	5.80	2.20	2.20	2.20	5	111	0.00	0.00	0.00	-	8.20	-	31		150
155	2.90	3.30	2.90	3.10	3.10	7	745	0.00	0.00	0.00	-	6.50	-	882		2.90	3.30	4.50	4.50	4.50	1	76	0.00	0.00	0.00	-	11.00	-	3		155
160	0.00	0.00	0.00	-	1.30	-	98	0.00	0.00	0.00	-	4.80	-	20		0.00	0.00	0.00	-	10.50	-	46	0.00	0.00	0.00	-	14.25	-	-		160
165	0.00	0.00	0.00	-	0.61	-	109	0.00	0.00	0.00	-	3.40	-	246		0.00	0.00	0.00	-	14.75	-	24	0.00	0.00	0.00	-	18.00	-	-		165
170	0.00	0.00	0.00	-	0.25	-	90	0.00	0.00	0.00	-	2.40	-	4		0.00	0.00	0.00	-	19.50	-	-	0.00	0.00	0.00	-	21.75	-	-		170
175	0.00	0.00	0.00	-	0.09	-	-	0.00	0.00	0.00	-	1.70	-			0.00	0.00	0.00	-	24.25	-	-	0.00	0.00	0.00	-	26.00	-	-		175
180	0.00	0.00	0.00	-	0.03	-	-	0.00	0.00	0.00	-	1.10	-	-		0.00	0.00	0.00	-	29.25	-	-	0.00	0.00	0.00	-	30.50	-	-		180
185	0.00	0.00	0.00		0.01	-	-	0.00	0.00	0.00	-	0.74	•	-		0.00	0.00	0.00	-	34.25	-	•	0.00	0.00	0.00	-	35.25	-	-		185
190	-	-	-	-	-	-	-	•	-	-	-	•	-	-		-	-	-	-	-	-	-	-	-	-	-	-	-	-		190
195	-	-	-	-	•	-	-	-	•	•	-	•	•	-		-	-	-	•	•	-	•	-	-	-	•	-	-	-		195
200	•	-	-	-	-	-	-		-	-	•	-	-			•	-		-	-	-	-	•	-	-	•	-		-		200
205	-	-	-	-	-	-	-	-	-	•	•	-	-	•		-	-	•	-	-	-	-	-	-	-	•	-	-	-		205
210	•	-	-	-	-	-		•	-	•	-	-	-	-		•	-	-	-	-	-	-	-	-	-	•	-		-		210
215	-	-	•	•	-	-	-	-	•	•	-	•	-	-		•	-	-	-	-	•	-	-	-	•	•	-		-		215
220	•	-	-	-	-	-	-	•	-	-	•	-	-	-		•	-	-	-	-	-	-	-	-	-	-	-	•	-		220
225	•	-	•	-	-	•	-	•	•	•	-	•	•	-		•	-	-	•	•	-	-	-	•	-	•	-	-	-		225
230		-	-	-	-	-	-		•	•	-	•	-	-			-	-	•	•	-	-		-	-	•	-		-		230
235	•	-	•	-	-	•	-	•	•	•	-	•	•	-		•	-	-	•	•	-	-	-	•	-	•	-	-	-		235
240				-		-			-	-			•				-				•			-		-					240
245	-	-			-	-	-	-	-	-	•	-	-	•		-	-	•	-	-	-	-	-	-		-	•	-	-		245
250		-		-			-		-		•	-	-			-	-		-		-	-	-	-	-	•	-	-	-		250
260	-	-	-	-	-	-	-	0.00	0.00	0.00	-	0.01	-	-	l	-	-	-	-	•	•	-	0.00	0.00	0.00	-	109.00	-	-		260
	Totals:					36	1,488						0	1,202	0 0						6	527						5	245	0 0	
	Number o	of Trades	:				13							0	0							2							1	0	

ALPHA BANK (CR) (Contract Size: 100 Securities, Excercise Style: American, Physical Delivery)

							С	all Optio	ns														Put Opti	ons					
				April 20	016						May 2016			Other Months				April	2016						May 2016			Other Months	
Excerise Price	Open price	Price max	Price min	Last C price	losing price	Volume C	Open Interest	Open price	Price F max	Price min	Last Closing p price	ice Volume	Open Interest	Volume Open Interest	Open price	Price max	Price min	Last price	Closing price	Volume	Open Interest	Open price	Price F max	rice min	Last Closing price	e Volume	Open Interest	Volume Open Interest	Excerise Price
0.100						-	-					-	-		-					-	-					-	-	-	0.001
0.200						-	-					-	-							-	-						-		0.002
0.300						-	-					-	-							-	-						-		0.003
0.400						-	-					-	-							-	-					-	-		0.004
0.500						-	-					-	-							-	-						-		0.005
0.600						-	-					-	-							-	-					-	-		0.006
0.800	0.000	0.000	0.000		0.940	-	-					-	-		0.000	0.000	0.000		0.001	-	-						-		0.008
0.850	0.000	0.000	0.000		0.890	-	-					-	-		0.000	0.000	0.000		0.001	-	-					-	-		0.009
0.900	0.000	0.000	0.000		0.840	-	-	0.000	0.000	0.000	0.843	-	-		0.000	0.000	0.000		0.001	-	-	0.000	0.000	0.000	0.001		-		0.009
0.950	0.000	0.000	0.000		0.790	-	-	0.000	0.000	0.000	0.794	-	-		0.000	0.000	0.000		0.001	-	-	0.000	0.000	0.000	0.002	-	-		0.010
1.000	0.000	0.000	0.000		0.740	-	-	0.000	0.000	0.000	0.746	-	-		0.000	0.000	0.000		0.001	-	-	0.000	0.000	0.000	0.004	-	-		0.010
1.100	0.000	0.000	0.000		0.640	-	-	0.000	0.000	0.000	0.652	-	-		0.000	0.000	0.000		0.001	-	-	0.000	0.000	0.000	0.009	-	-		0.011
1.200	0.000	0.000	0.000		0.541	-	-	0.000	0.000	0.000	0.561	-	-		0.000	0.000	0.000		0.002	-	-	0.000	0.000	0.000	0.019		-		0.012
1.300	0.000	0.000	0.000		0.441	-	-	0.000	0.000	0.000	0.477	-	-		0.000	0.000	0.000		0.001	-	-	0.000	0.000	0.000	0.034	-	-		0.013
1.400	0.000	0.000	0.000		0.344	-	-	0.000	0.000	0.000	0.400	-	-		0.000	0.000	0.000		0.003	-	-	0.000	0.000	0.000	0.057		-		0.014
1.500	0.000	0.000	0.000		0.252	-	-	0.000	0.000	0.000	0.331	-	-		0.000	0.000	0.000		0.012	-	-	0.000	0.000	0.000	0.087	-	-		0.015
1.600	0.000	0.000	0.000		0.173	-	-	0.000	0.000	0.000	0.270	-	-		0.000	0.000	0.000		0.032	-	-	0.000	0.000	0.000	0.126		-		0.016
1.700	0.000	0.000	0.000		0.109	-	-	0.000	0.000	0.000	0.219	-	-		0.000	0.000	0.000		0.068	-	-	0.000	0.000	0.000	0.175	-	-		0.017
1.800	0.000	0.000	0.000		0.062	-	-	0.000	0.000	0.000	0.176	-	-		0.000	0.000	0.000		0.122	-	-	0.000	0.000	0.000	0.232		-		0.018
1.900	0.000	0.000	0.000		0.033	-	-	0.000	0.000	0.000	0.138	-	-		0.000	0.000	0.000		0.193	-	-	0.000	0.000	0.000	0.294	-	-		0.019
2.000	0.000	0.000	0.000		0.016	-	-	0.000	0.000	0.000	0.109	-	-		0.000	0.000	0.000		0.275	-	-	0.000	0.000	0.000	0.365	-	-		0.020
2.200	0.000	0.000	0.000		0.003	-	-	0.000	0.000	0.000	0.065	-	-		0.000	0.000	0.000		0.462	-	-	0.000	0.000	0.000	0.521		-		0.022
2.400	0.000	0.000	0.000		0.001	-	-	0.000	0.000	0.000	0.038	-	-		0.000	0.000	0.000		0.660	-	-	0.000	0.000	0.000	0.694		-		0.024
2.600	0.000	0.000	0.000		0.001	-	-	0.000	0.000	0.000	0.022	-	-		0.000	0.000	0.000		0.860	-	-	0.000	0.000	0.000	0.878	-	-		0.026
2.800	0.000	0.000	0.000		0.002	-	-	0.000	0.000	0.000	0.013	-	-		0.000	0.000	0.000		1.06	-	-	0.000	0.000	0.000	1.07	-	-		0.028
3.000	0.000	0.000	0.000		0.001	-	-	0.000	0.000	0.000	0.007	-	-		0.000	0.000	0.000		1.26	-	-	0.000	0.000	0.000	1.26	-	-		0.030
3.200						-						-	-							-	-						-		0.032
3.400						-						-	-							-	-					-	-		0.034
3.600						-	-					-	-							-	-					-	-		0.036
	Totals:					0	0					0	0	0 0						0	0					0	0	0 0	
	Number o	of Trades:					0						0	0							0.00						0	0	

(Contract Size: 100 Securities, Excercise Style: American, Physical Delivery) NATIONAL BANK (CR)

								Call Option	ons															Put C	ptions						
				Apri	il 2016						May 2				Other Months					I 2016						May 2	1016			Other Months	
erise	Open price	Price max	Price min	Last price	Closing price	Volume	Open Interes	t Open price	Price max	Price min	Last price	Closing price	Volume	Open Interest	Volume Open Interest	Open price	Price max	Price min	Last price	Closing price \	/olume	Open Interest	Open price	Price max	Price min	Last price	Closing price	Volume	Open Interes	Volume Open Intere	est Exc Pr
)50	0.000	0.000	0.000		0.178	-	-	0.000	0.000	0.000		0.178	-			0.000	0.000	0.000		0.001	-		0.000	0.000	0.000		0.001	-	-		-
00	0.000	0.000	0.000		0.128	-	-	0.000	0.000	0.000		0.128	-	-		0.000	0.000	0.000		0.001	-	-	0.000	0.000	0.000		0.001	-	-		
50	0.000	0.000	0.000		0.079	-		0.000	0.000	0.000		0.080	-	-		0.000	0.000	0.000		0.001	-	-	0.000	0.000	0.000		0.002	-			
00	0.000	0.000	0.000		0.037	-	-	0.000	0.000	0.000		0.042	-	-		0.000	0.000	0.000		0.009	-	-	0.000	0.000	0.000		0.013	-	-		
50	0.000	0.000	0.000		0.013	-	-	0.000	0.000	0.000		0.018	-	-		0.000	0.000	0.000		0.035	-	-	0.000	0.000	0.000		0.040	-	-		
00	0.000	0.000	0.000		0.004	-	-	0.000	0.000	0.000		0.007	-	-		0.000	0.000	0.000		0.076	-	-	0.000	0.000	0.000		0.079	-	-		
50	0.000	0.000	0.000		0.001	-	-	0.000	0.000	0.000		0.003	-	-		0.000	0.000	0.000		0.123	-	-	0.000	0.000	0.000		0.124	-	-		
00	0.000	0.000	0.000		0.003	-	-	0.000	0.000	0.000		0.001	-	-		0.000	0.000	0.000		0.172	-	-	0.000	0.000	0.000		0.172	-	-		
0	0.000	0.000	0.000		0.001	-		0.000	0.000	0.000		0.003	-	-		0.000	0.000	0.000		0.222	-	-	0.000	0.000	0.000		0.222	-	-		
0	0.000	0.000	0.000		0.001	-	-	0.000	0.000	0.000		0.001	-	-		0.000	0.000	0.000		0.272	-	-	0.000	0.000	0.000		0.272	-	-		
0						-	-							-							-	-						-	-		
0						-	-						-	-							-	-						-	-		
0						-	-							-							-	-						-	-		
0						-	-						-	-							-	-						-	-		
00						-	-							-							-	-						-	-		
00						-	-						-	-							-	-						-	-		
00						-	-						-	-							-	-						-	-		
00						-	-						-	-							-	-						-	-		
00						-							-	•														•			
00						-	-						-	-							-	-						-	-	- ·	
	Totals:					0	0						0	0	0 0						0	0						0	0	0 0	
	Number o	of Trades					0							0	0							0.00							0	0	

OPAP (CR) (Contract Size: 100 Securities, Excercise Style: American, Physical Delivery) Call Options Put Options

								Call Optio	ns															Pul C	ptions						
				April	2016						May 2				Other Months				April	2016						May 2				Other Months	
Excerise Price	Open price	Price max	Price min	Last price	Closing price	Volume	Open Interest	Open price	Price max	Price min	Last price	Closing price	Volume	Open Interest	Volume Open Interest	Open price	Price max	Price min	Last price	Closing price \	/olume	Open Interest	Open price	Price max	Price min	Last price	Closing price	Volume	Open Interest	Volume Open Inter	est Excerise Price
3.600	0.000	0.000	0.000		2.60	-	-						-	-		0.000	0.000	0.000		0.001	-	-						-	-		0.036
3.800	0.000	0.000	0.000		2.40	-							-			0.000	0.000	0.000		0.001								-	-		0.038
4.000	0.000	0.000	0.000		2.20	-	-	0.000	0.000	0.000		2.21	-			0.000	0.000	0.000		0.001		-	0.000	0.000	0.000		0.001	-	-		0.040
4.400	0.000	0.000	0.000		1.80	-		0.000	0.000	0.000		1.82	-			0.000	0.000	0.000		0.001			0.000	0.000	0.000		0.007	-	-		0.044
4.800	0.000	0.000	0.000		1.40	-	-	0.000	0.000	0.000		1.44	-			0.000	0.000	0.000		0.001	-	-	0.000	0.000	0.000		0.026	-	-		0.048
5.200	0.000	0.000	0.000		1.00	-	-	0.000	0.000	0.000		1.09	-	-		0.000	0.000	0.000		0.001	-	-	0.000	0.000	0.000		0.075	-	-		0.052
5.600	0.000	0.000	0.000		0.617	-	-	0.000	0.000	0.000		0.779	-			0.000	0.000	0.000		0.014		-	0.000	0.000	0.000		0.166	-	-		0.056
6.000	0.000	0.000	0.000		0.295	-		0.000	0.000	0.000		0.532	-			0.000	0.000	0.000		0.092			0.000	0.000	0.000		0.318	-	-		0.060
6.400	0.000	0.000	0.000		0.099	-	-	0.000	0.000	0.000		0.343	-			0.000	0.000	0.000		0.296		-	0.000	0.000	0.000		0.529	-	-		0.064
6.800	0.000	0.000	0.000		0.022	-	5	0.000	0.000	0.000		0.208	-	-		0.000	0.000	0.000		0.620		-	0.000	0.000	0.000		0.794	-	-		0.068
7.200	0.000	0.000	0.000		0.003	-	-	0.000	0.000	0.000		0.121	-			0.000	0.000	0.000		1.00	-	-	0.000	0.000	0.000		1.11	-	-		0.072
7.600	0.000	0.000	0.000		0.004	-	-	0.000	0.000	0.000		0.068	-	-		0.000	0.000	0.000		1.40		-	0.000	0.000	0.000		1.46	-	-		0.076
8.000	0.000	0.000	0.000		0.001	-	-	0.000	0.000	0.000		0.037	-	-		0.000	0.000	0.000		1.80	-	-	0.000	0.000	0.000		1.83	-	-		0.080
8.400	0.000	0.000	0.000		0.001	-	-	0.000	0.000	0.000		0.019	-	-		0.000	0.000	0.000		2.20		-	0.000	0.000	0.000		2.21	-	-		0.084
8.800	0.000	0.000	0.000		0.001	-	-	0.000	0.000	0.000		0.009	-	-		0.000	0.000	0.000		2.60	-	-	0.000	0.000	0.000		2.60	-	-		0.088
9.200						-	-						-	-														-	-		0.092
9.600						-	-						-	-							-	-						-	-		0.096
10.000						-							-	-														-	-		0.100
	Totals:					0	5						0	0	0 0						0	0						0	40	0 0	=
	Number	of Trades:	:				0							0	0							0.00							0	0	_

OTE (CR)

(Contract Size: 100 Securities, Excercise Style: American, Physical Delivery)

OTE (CI	,						(	all Optic	ons														Put O	ptions					
				Apri	I 2016						May 2016			Other Months				April 2							May 2016			Other Months	
Excerise Price	Open price	Price max	Price min	Last price	Closing price	Volume	Open Interest	Open price	Price max	Price min	Last Closing pr price	ce Volume	Open Interest	Volume Open Interest	Open price	Price max	Price min	Last C price	Closing price	Volume	Open Interest	Open price	Price max	Price min	Last Closing pr price	rice Volum	Open Interest	Volume Open Inte	rest Exceris Price
4.800	0.000	0.000	0.000		2.70	-	-	0.000	0.000	0.000	2.71	-	-		0.000	0.000	0.000		0.001	-	-	0.000	0.000	0.000	0.001	-	-		0.04
5.200	0.000	0.000	0.000		2.30	-		0.000	0.000	0.000	2.31	-			0.000	0.000	0.000		0.001			0.000	0.000	0.000	0.002		-		0.05
5.600	0.000	0.000	0.000		1.90	-	-	0.000	0.000	0.000	1.92	-			0.000	0.000	0.000		0.001	-	-	0.000	0.000	0.000	0.010	-	-		0.05
6.000	0.000	0.000	0.000		1.50	-		0.000	0.000	0.000	1.55		-		0.000	0.000	0.000		0.001	-	-	0.000	0.000	0.000	0.031		-		0.06
6.400	0.000	0.000	0.000		1.10	-	-	0.000	0.000	0.000	1.19	-	-		0.000	0.000	0.000		0.001	-	-	0.000	0.000	0.000	0.080		-		0.06
6.800	0.000	0.000	0.000		0.718	-	-	0.000	0.000	0.000	0.884				0.000	0.000	0.000		0.015	-	-	0.000	0.000	0.000	0.168		-		0.06
7.200	0.000	0.000	0.000		0.383	-	-	0.000	0.000	0.000	0.622	-	-		0.000	0.000	0.000		0.080	-	-	0.000	0.000	0.000	0.305		-		0.07
7.600	0.000	0.000	0.000		0.157	-	-	0.000	0.000	0.000	0.420		-		0.000	0.000	0.000		0.254	-	-	0.000	0.000	0.000	0.504		-		0.07
8.000	0.000	0.000	0.000		0.047	-	5	0.000	0.000	0.000	0.271	-	-		0.000	0.000	0.000		0.544		15	0.000	0.000	0.000	0.754		-		0.08
8.400	0.000	0.000	0.000		0.009	-	-	0.000	0.000	0.000	0.166				0.000	0.000	0.000		0.907	-	-	0.000	0.000	0.000	1.05		-		0.08
8.800	0.000	0.000	0.000		0.001	-	-	0.000	0.000	0.000	0.097	-	-		0.000	0.000	0.000		1.30	-	-	0.000	0.000	0.000	1.38		-		0.08
9.200	0.000	0.000	0.000		0.001	-	-	0.000	0.000	0.000	0.055				0.000	0.000	0.000		1.70	-	-	0.000	0.000	0.000	1.74		-		0.09
9.600	0.000	0.000	0.000		0.001	-	-	0.000	0.000	0.000	0.030	-			0.000	0.000	0.000		2.10	-	-	0.000	0.000	0.000	2.12		-		0.09
10.000	0.000	0.000	0.000		0.001	-		0.000	0.000	0.000	0.016				0.000	0.000	0.000		2.50		-	0.000	0.000	0.000	2.51		-		0.10
11.000						-	-													-	-						-		0.11
12.000						-														-									0.12
13.000						-	-					-								-							-		0.13
14.000												-														-	-		0.14
	Totals:					0	5	-				0	0	0 0						0	15					0	0	0 0	_
	Number o	of Trades					0						0	0							0.00						0	0	

Section 7: Stock Options Friday, 8 April, 2016

PIRAEUS BANK (CR) (Contract Size: 100 Securities, Excercise Style: American, Physical Delivery)

							C	all Optio	ns															Put O	ptions						
				April	2016						May 20	16			Other Months				Apri	il 2016						May 20	016			Other Months	
Excerise Price	Open price	Price max	Price min	Last price	Closing price	Volume	Open Interest	Open price	Price max	Price min	Last CI price	losing price	/olume	Open Interest	Volume Open Interest	Open price	Price max	Price min	Last price	Closing price	Volume	Open Interest	Open price	Price max	Price min	Last (	Closing price	Volume	Open Interest	Volume Open Inte	est Excerise Price
0.050	0.000	0.000	0.000		0.153	-	-	0.000	0.000	0.000		0.153	-	-		0.000	0.000	0.000		0.002	-	-	0.000	0.000	0.000		0.001		-		0.001
0.100	0.000	0.000	0.000		0.103	-		0.000	0.000	0.000		0.104		-		0.000	0.000	0.000		0.002		-	0.000	0.000	0.000		0.001	-	-		0.001
0.150	0.000	0.000	0.000		0.055	-		0.000	0.000	0.000		0.063		-		0.000	0.000	0.000		0.002		-	0.000	0.000	0.000		0.010	-	-		0.002
0.200	0.000	0.000	0.000		0.020	-	10	0.000	0.000	0.000		0.035		-		0.000	0.000	0.000		0.017		-	0.000	0.000	0.000		0.031	-	-		0.002
0.250	0.000	0.000	0.000		0.005	-	-	0.000	0.000	0.000		0.018	-	-		0.000	0.000	0.000		0.052	-	-	0.000	0.000	0.000		0.065	-	-		0.003
0.300	0.000	0.000	0.000		0.001	-		0.000	0.000	0.000		0.010		-		0.000	0.000	0.000		0.098		-	0.000	0.000	0.000		0.106	-	-		0.003
0.350	0.000	0.000	0.000		0.001	-	-	0.000	0.000	0.000		0.005	-	-		0.000	0.000	0.000		0.147	-	-	0.000	0.000	0.000		0.151	-	-		0.004
0.400	0.000	0.000	0.000		0.001	-	-	0.000	0.000	0.000		0.002		-		0.000	0.000	0.000		0.197	-	-	0.000	0.000	0.000		0.199		-		0.004
0.450	0.000	0.000	0.000		0.001	-	-	0.000	0.000	0.000		0.001	-	-		0.000	0.000	0.000		0.247	-	-	0.000	0.000	0.000		0.248	-	-		0.005
0.500	0.000	0.000	0.000		0.001	-	-	0.000	0.000	0.000		0.001		-		0.000	0.000	0.000		0.297	-	-	0.000	0.000	0.000		0.297		-		0.005
0.550						-	-						-	-							-	-						-	-		0.006
0.600						-	-						-	-							-	-							-		0.006
0.650						-	-						-	-							-	-						-	-		0.007
0.700						-	-							-							-	-							-		0.007
	Totals:					0	10						0	0	0 0						0	0						0	0	0 0	<del>_</del>
	Number o	of Trades:					0							0	0							0.00							0	0	

(Contract Size: 100 Securities, Excercise Style: American, Physical Delivery) PPC (CR) Call Options Put Options

								oan Optio	,,,,															ptions						
				Apri	I 2016						May 2016			Other Months				April	2016						May 20	016			Other Months	
Excerise Price	Open price	Price max	Price min	Last price	Closing pric	e Volume	Open Interest	Open price	Price max	Price min	Last Closing price	price Volume	Open Interest	Volume Open Interest	Open price	Price max	Price min	Last price	Closing price	Volume	Open Interest	Open price	Price max	Price min	Last ( price	Closing price	Volume	Open Interest	Volume Open Interest	Excerise Price
1.800	0.000	0.000	0.000		1.10	-	-	0.000	0.000	0.000	1.1	0 -	-		0.000	0.000	0.000		0.001	-	-	0.000	0.000	0.000		0.001	-	-		0.018
1.900	0.000	0.000	0.000		1.00	-	-	0.000	0.000	0.000	1.0	1 -			0.000	0.000	0.000		0.001	-	-	0.000	0.000	0.000		0.001	-	-		0.019
2.000	0.000	0.000	0.000		0.901	-	-	0.000	0.000	0.000	0.9	07 -	-		0.000	0.000	0.000		0.001	-		0.000	0.000	0.000		0.002	-	-		0.020
2.200	0.000	0.000	0.000		0.701	-	-	0.000	0.000	0.000	0.7	14 -	-		0.000	0.000	0.000		0.001	-	-	0.000	0.000	0.000		0.009	-	-		0.022
2.400	0.000	0.000	0.000		0.502		-	0.000	0.000	0.000	0.5	34 -			0.000	0.000	0.000		0.001	-	-	0.000	0.000	0.000		0.029	-	-		0.024
2.600	0.000	0.000	0.000		0.309	-	-	0.000	0.000	0.000	0.3	78 -	-		0.000	0.000	0.000		0.008	-	-	0.000	0.000	0.000		0.072	-	-		0.026
2.800	0.000	0.000	0.000		0.149	-	-	0.000	0.000	0.000	0.2	51 -	-		0.000	0.000	0.000		0.048	-	-	0.000	0.000	0.000		0.145	-	-		0.028
3.000	0.000	0.000	0.000		0.052	-	-	0.000	0.000	0.000	0.1	57 -			0.000	0.000	0.000		0.151	-	-	0.000	0.000	0.000		0.251	-			0.030
3.200	0.000	0.000	0.000		0.012	-	-	0.000	0.000	0.000	0.0	91 -			0.000	0.000	0.000		0.311	-	-	0.000	0.000	0.000		0.385	-	-		0.032
3.400	0.000	0.000	0.000		0.002	-	-	0.000	0.000	0.000	0.0	52 -			0.000	0.000	0.000		0.501	-	-	0.000	0.000	0.000		0.545	-			0.034
3.600	0.000	0.000	0.000		0.001	-	-	0.000	0.000	0.000	0.0	27 -	-		0.000	0.000	0.000		0.700	-	-	0.000	0.000	0.000		0.722	-	-		0.036
3.800	0.000	0.000	0.000		0.001	-	-	0.000	0.000	0.000	0.0	14 -	-		0.000	0.000	0.000		0.900	-	-	0.000	0.000	0.000		0.909	-	-		0.038
4.000	0.000	0.000	0.000		0.001	-	-	0.000	0.000	0.000	0.0	07 -	-		0.000	0.000	0.000		1.10	-	-	0.000	0.000	0.000		1.10	-	-		0.040
4.400	0.000	0.000	0.000		0.001	-	-	0.000	0.000	0.000	0.0	01 -	-		0.000	0.000	0.000		1.50	-	-	0.000	0.000	0.000		1.50	-	-		0.044
4.800	0.000	0.000	0.000		0.001	-	-					-	-		0.000	0.000	0.000		1.90	-	-						-	-		0.048
5.200	0.000	0.000	0.000		0.001	-	-					-	-		0.000	0.000	0.000		2.30	-	-						-	-		0.052
5.600							-					-	-								-							-		0.056
6.000						-	-					-	-							-	-						-	-		0.060
6.400						-	-													-							-	-		0.064
6.800						-	-					-	-							-	-						-	-		0.068
7.200						-	-					-								-	-						-	-		0.072
	Totals:					0	0					0	0	0 0						0	0						0	0	0 0	
	Number o	of Trades:					0						0	0							0.00							0	0	

			Mu	ultilateral Trar	sactions[1]		Bilateral <sup>-</sup>	Transactions[2]	Stock Borrowing through OTC (volume)[3]
Lending Products	Underlying Title	Open Interest[5]	Volume(Offered)	Average Weighted	Transactions volume	Average Weighted	Transactions Volume	Average Weighte	Transactions Volume
AEGNBOR	AEGEAN AIRLINES (CR)	1,000	7,580	4.24%					19,256
ALPHABOR	ALPHA BANK (CR)	116,890	430	5.31%					2,447,600
AETFBOR	ALPHA ETF FTSE Athex Large Cap								
ALMYBOR	ALUMIL (CR)								
ASCOBOR	AS COMPANY SA (CR)								
IATRBOR	ATHENS MEDICAL CENTER SA (CR)		39,104	5.31%					
OTOELBOR	AUTOHELLAS SA (CR)		1,361	5.31%					
EEEBOR	CC HBC AG (CR)	5,446	1	5.65%					70,546
CENTRBOR	CENTRIC HOLDINGS (CR)		16,000	5.31%					
SOLKBOR	CORINTH PIPEWORKS SA (CR)								
PLAKRBOR	CRETE PLASTICS SA (CR)								
ELLAKTORBOR	ELLAKTOR (CR)	11,112	56,552	5.31%					160
ANEMOSBOR	ELTECH ANEMOS S.A. (CR)								
ELTONBOR	ELTON SA (CR)								
EUROBBOR	EUROBANK ERGASIAS (CR)	6,314	1,455	5.31%					1,064,879
EUROCBOR	EUROCONSULTANTS S.A. (CR)								
EUPICBOR	EUROPEAN RELIANCE INSUR. (CR)								
EYDAPBOR	EYDAP S.A. (CR)	900	1,221	5.31%					17,780
FFGRPBOR	FOLLI FOLLIE (CR)	2,000	76,321	5.31%					918,921
FOYRKBOR	FOURLIS (CR)		5,130	5.31%					3,850
FRIGOBOR	FRIGOGLASS SA (CR)		2,480	5.31%					
GEKTERNABOR	GEK TERNA (CR)	7,651	50,487	3.31%					
SARBOR	GR. SARANTIS SA (CR)	200	1,769	5.31%					
EUPROBOR	GRIVALIA PROPERTIES (CR)	400	67,582	5.31%					32,742
XAKOBOR	HALKOR SA (CB)		50,550	5.31%					
EXAEBOR	HELLENIC EXCHANGES-A.S.E. (CR)	57,284	337,447	3.31%					209,943
ELPEBOR	HELLENIC PETROLEUM (CR)		157,750	5.31%					44,796
HYGEIABOR	HYGEIA SA (CR)		48,700	5.31%					
IASOBOR	IASO SA (CR)								
IKTINBOR	IKTINOS HELLAS SA (CR)								
LYKBOR	INFORM P. LYKOS SA (CR)								

## Stock Lending Notes

- [1] Multilateral contracts Lending or Borrowing as per Methods 8-1, 8-2 and 8-3-3 (According to ATHEX BoD Resolution No.17)
- [2] Billateral Contracts Lending or Borrowing as per Methods 8-3-1 and 8-3-2 (According to ATHEX BoD Resolution No.20 )
- [3] The information concerning OTC Stock Borrowing Transactions is based on the statements of the Dematerialised Securities System (DSS) operators involved and refers to volumes that have been registered up until the previous working day.
- [4] Average Price (Volume weighted)
- [5] The Data concerning Open Interest before the start of trading session

Hellenic Exchanges – Athens Stock Exchange S.A.

Strategic Communication & Market Analysis Division - Market Analysis Department

			Mu	ultilateral Trar	nsactions[1]		Bilateral	Transactions[2]	Stock Borrowing through OTC (volume)[3]
Lending Products	Underlying Title	Open Interest[5]	Volume(Offered)	Average Weighted	Transactions volume	Average Weighted	Transactions Volume	Average Weighte	Transactions Volume
INTRKBOR	INTRACOM HOLDINGS (CR)		168,546	5.31%					
INLOTBOR	INTRALOT (CR)		61,088	5.31%					803
AVAXBOR	J & P - AVAX SA (CR)		20,335	5.31%					
BELABOR	JUMBO SA (CR)	55,592	58,889	4.24%					53,465
KLEMBOR	KLEEMAN HELLAS SA (CR)		23,512	5.31%					
KORRESBOR	KORRES (CR)								
KRIBOR	KRI-KRI S.A. (CR)		47,768	5.31%					
KYRMBOR	KYRIAKIDIS MARBLES SA (CR)		5,737	5.31%					
LAMDABOR	LAMDA DEVELOPMENT SA (CR)		111	5.31%					21,877
MIGBOR	MARFIN INVESTMENT GROUP (CR)		84,717	5.31%					744,474
METKKBOR	METKA (CR)	5,650	3,232	5.31%					965
MLSBOR	MLS MULTIMEDIA SA (CR)		9,118	5.31%					
MOHBOR	MOTOR OIL (CR)	14,198	25,018	5.31%			1,222	10.00%	37,254
MYTILBOR	MYTILINEOS HOLDINGS (CR)	12,670	152,358	5.31%					
ETEBOR	NATIONAL BANK (CR)	142,259	75,313	5.31%					1,220,527
ETFASEBOR	NBGAM ETF								
ETFGT30PBOR	NBGAM ETF GREECE & TURKEY 30								
OPAPBOR	OPAP (CR)	43,537	131,516	5.31%	32,365	4.05%	***		855,034
HTOBOR	OTE (CR)	21,227	28,178	3.31%					179,848
PPABOR	P.P.A. S.A. (CR)		958	5.31%					901
PETROBOR	PETROPOULOS PETROS (CR)								
TPEIRBOR	PIRAEUS BANK (CR)	22,309	12	5.28%			***		2,210,343
PLAISBOR	PLAISIO COMPUTERS SA (CR)								
PPCBOR	PPC (CR)	34,177	73,991	5.31%	12,031	3.80%	***		1,202,524
QUALBOR	QUALITY & RELIABILITY SA (CR)						***		
QUESTBOR	QUEST HOLDINGS (CR)								
KAMPBOR	REDS S.A. (CR)						***		
OLYMPBOR	TECHNICAL OLYMPIC SA (CR)		9,039	5.31%					
TENERGYBOR	TERNA ENERGY (CR)	6,525	20,469	5.31%					22,000
EYAPSBOR	THESSALONIKA WATER & SEWERAGE		798	5.31%					
PLATBOR	THRACE PLASTICS SA (CR)		42,700	5.31%					

## Stock Lending Notes

- [1] Multilateral contracts Lending or Borrowing as per Methods 8-1, 8-2 and 8-3-3 (According to ATHEX BoD Resolution No.17)
- [2] Billateral Contracts Lending or Borrowing as per Methods 8-3-1 and 8-3-2 (According to ATHEX BoD Resolution No.20 )
- [3] The information concerning OTC Stock Borrowing Transactions is based on the statements of the Dematerialised Securities System (DSS) operators involved and refers to volumes that have been registered up until the previous working day.
- [4] Average Price (Volume weighted)
- [5] The Data concerning Open Interest before the start of trading session

Hellenic Exchanges – Athens Stock Exchange S.A.

Strategic Communication & Market Analysis Division - Market Analysis Department

Daily Official List Year: 137 Trading Day No: 66 Friday, 8 April, 2016

Section 7: Stock Lending Analytic Figures

			Mu	ultilateral Trar	nsactions[1]		Bilateral <sup>*</sup>	Fransactions[2]	Stock Borrowing through OTC (volume)[3]
Lending Products	Underlying Title	Open Interest[5]	Volume(Offered)	Average Weighted	Transactions volume	Average Weighted	Transactions Volume	Average Weighte	Transactions Volume
TITKBOR	TITAN CEMENT (CR)	7,800	242,794	5.31%					3,204
OLTHBOR	TPA SA (CR)		263	5.31%					
VIOBOR	VIOHALCO SA/NV (CB)	3,519	53,444	5.31%					

## Stock Lending Notes

- [1] Multilateral contracts Lending or Borrowing as per Methods 8-1, 8-2 and 8-3-3 (According to ATHEX BoD Resolution No.17)
- [2] Billateral Contracts Lending or Borrowing as per Methods 8-3-1 and 8-3-2 (According to ATHEX BoD Resolution No.20 )
- [3] The information concerning OTC Stock Borrowing Transactions is based on the statements of the Dematerialised Securities System (DSS) operators involved and refers to volumes that have been registered up until the previous working day.
- [4] Average Price (Volume weighted)
- [5] The Data concerning Open Interest before the start of trading session

Hellenic Exchanges – Athens Stock Exchange S.A.

Strategic Communication & Market Analysis Division - Market Analysis Department

Daily Official List

Appendix A: Sectors codification for listed companies

Year: 137 Trading Day No: 66

Appendix A: Sectors codification for listed companies

Friday, 8 April, 2016

## Sectors codification for listed companies

	-	ouniounion notou oompunioo			
533	-	Exploration & Production	537	-	Integrated Oil & Gas
1353	-	Commodity Chemicals	1357	-	Specialty Chemicals
1753	-	Aluminum	1755	-	Nonferrous Metals
1757	-	Steel	1775	-	General Mining
2353	-	Building Materials & Fixtures	2357	-	Heavy Construction
2723	-	Containers & Packaging	2727	-	Diversified Industrials
2733	-	Electrical Components & Equipment	2753	-	Commercial Vehicles & Trucks
2757	-	Industrial Machinery	2773	-	Marine Transportation
2777	-	Transportation Services	2791	-	Business Support Services
2797	-	Industrial Suppliers	3535	-	Distillers & Vintners
3537	-	Soft Drinks	3573	-	Farming Fishing & Plantations
3577	-	Food Products	3722	-	Durable Household Products
3726	-	Furnishings	3728	-	Home Construction
3747	-	Toys	3763	-	Clothing & Accessories
3765	-	Footwear	3767	-	Personal Products
3785	-	Tobacco	4533	-	Health Care Providers
4535	-	Medical Equipment	4577	-	Pharmaceuticals
5337	-	Food Retailers & Wholesalers	5371	-	Apparel Retailers
5373	-	Broadline Retailers	5375	-	Home Improvement Retailers
5379	-	Specialty Retailers	5553	-	Broadcasting & Entertainment
5555	-	Media Agencies	5557	-	Publishing
5751	-	Airlines	5752	-	Gambling
5753	-	Hotels	5755	-	Recreational Services
5757	-	Restaurants & Bars	5759	-	Travel & Tourism
6535	-	Fixed Line Telecommunications	6575	-	Mobile Telecommunications
7535	-	Conventional Electricity	7537	-	Alternative Electricity
7577	-	Water	8355	-	Banks
8534	-	Insurance Brokers	8536	-	Property & Casualty Insurance
8633	-	Real Estate Holding & Development	8637	-	Real Estate Services
8671	-	Industrial & Office REITs	8675	-	Specialty REITs
8775	-	Specialty Finance	8777	-	Investment Services
8985	-	Equity Investment Instruments	9533	-	Computer Services
9535	-	Internet	9537	-	Software
9572	-	Computer Hardware	9574	-	Electronic Office Equipment
9578	-	Telecommunications Equipment	12003	-	ETF



Λεωφ. Αθηνών 110 104 42 Αθήνα 110, Athinon Ave. GR 104 42 Athens tel. (+30)210-33.66.800, fax (+30)210-33.66.101 www.athexgroup.gr