
Hellenic Exchanges – Athens Stock Exchange S.A.

22

Ημερήσιο Δελτίο Συναλλακτικής Δραστηριότητας

Daily Official List of Trading Activity

Tuesday, 25 October, 2022 Year: 143 Trading Day No: 202





Daily Official List

Year: 143 Trading Day No: 202

Tuesday, 25 October, 2022

Disclaimer:

Hellenic Exchanges-Athens Stock Exchange S.A endeavours to ensure that the data and other material ("Information") presented on the Daily Official List are accurate and complete, but it is not liable for any errors or omissions of data or /and for the accuracy, credibility, updating and completeness of the aforesaid information nor it has any liability arising directly or indirectly from the use of the above Information.

The Company is not liable for the accuracy of the data included in listed companies' announcements. Only the sender of such an announcement is fully and solely liable for any infringement of third party's rights from the content of such announcement, All contents of the Daily Official List are provided only for information purposes and do not constitute investment advice or solicitation to invest in securities or other products listed for trading on the Exchange.

You acknowledge and agree that the Company is the owner of any property rights related to any Information appearing on the Daily Official List including intellectual property rights copyright, trademarks, etc.

The above data are a property of the Hellenic Exchanges-Athens Exchange and are copyright protected. Users are forbidden to reproduce, modify, copy, sale, transmit or redistribute, by all reproduction means and methods, part or the whole of the above data, without reference to their source.

The commercial exploitation of these data is, also, forbidden by third parties. Hellenic Exchanges-Athens Exchange does not carry any responsibility, direct or indirect, derived from usage or accidental alteration of the above data when used by third parties.

Hellenic Exchanges – Athens Stock Exchange S.A.

110 Athinon Ave.,10442 Athens, Tel: (210) 33.66.800, Fax: (210) 32.13.938 www.athexgroup.gr

Thessalonica Stock Exchange Center (T.S.E.C)

Athex Members Guarantee Fund

16-18 Katouni Str., Thessalonica 546 25 Tel: (2310) 567.667, Fax: (2310) 530.545

14-16 Fidiou Str., Athens 106 78, Tel: (210) 33.04.682, Fax: (210) 33.04.155

Hellenic Republic Capital Market Commission

1 Kolokotroni Str. & 1 Stadiou Str., Athens 10562 Tel: (210) 33.77.100 Fax: (210) 33.77.173

Hellenic Exchanges – Athens Stock Exchange S.A. Market Analysis & Communication Unit Daily Official List

Year: 143 Trading Day No: 202

Tuesday, 25 October, 2022

Table of Contents

Section 1: Statistical Figures of Securities, Derivatives and Lending

Summary of Markets

Athex Indices

Analytic Figures for Athex Market's Boards and Categories

Trading Details by Athex Sectors and Financial Instruments (ETFs)

Top 10 best & worst performing Shares

Derivatives Summary

Section 2: Analytic Figures of Shares Transactions

Analytic Figures of Shares Transactions

Shares' Notes

Section 3: Figures of Securities Transactions

Securities Blocks Details

Shares Rights Details

Stock Borrowing

Forced Sales Details

Forced Sales Registered Shares

Exchange Traded Funds (ETFs) Characteristics

Section 5: Bonds traded in Fixed Income Assets Market

Convertible Corporate Bonds - Regulated Market

Non Convertible Corporate Bonds - Regulated Market

Government Bonds

Treasury Bills & Zero Coupon Government Bonds

Government Bonds Traded with the Open Outcry Method

State Banks Bonds

Section 6: Additional Infos

Athex & ATHEXClear Members List

List of Stocks under Market Making operations

Section 7: Derivatives Market Analytic Figures

Index Futures

Stock Futures

Index Options

Stock Options

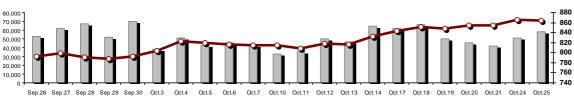
Stock Lending Analytic Figures

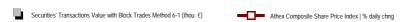
Appendix A: Sectors codification for listed companies

Section codification follows the corresponding from the Greek version of Daily Official List for reference purposes.

Summary of Markets







Athex Capitalisation (mill. €) **:	61,680.54		Derivatives Total Open Interest	278,303	
Daily change: mill. € %	-131.10	-0.21%	in Index Futures % daily chng	4,642	4.93%
Yearly Avg Capitalisation: mill. € % chng prev year Avg	62,879.70	3.27%	in Stock Futures % daily chng	272,979	1.62%
Athex Composite Share Price Index % daily chng	863.35	-0.33%	in Index Options % daily chng	307	14.55%
Athex Composite Share Price Index Capitalisation (mill. \in) Daily change (mill. \in)	55,707.75 -118.27		in Stock Options % daily chng	375	21.36%
Securities' Transactions Value with Block Trades Method 6-1 (t	57,880.09		Derivatives Contracts Volume:	19,459	
Daily change: %	7,036.67	13.84%	Daily change: pieces %	-6,614	-25.37%
YtD Avg Trans. Value: thou. $\in\mid$ % chng prev year Avg	74,888.48	7.21%	YtD Avg Derivatives Contracts % chng prev year Avg	34,639	-27.33%
Blocks Transactions Value of Method 6-1 (thou. €)	9,724.70		Derivatives Trades Number:	1,460	
Blocks Transactions Value of Method 6-2 & 6-3 (thou. €)	0.00		Daily change: number %	-905	-38.27%
Bonds Transactions Value (thou.€)	1,128.20		YtD Avg Trades number % chng prev year Avg	2,154	1.79%
Securities' Transactions Volume with Block Trades Method 6-1 (t	ho 16,709.1	15	Lending Total Open Interest	1,384,403	
Daily change: thou. pieces %	-691.27	-3.97%	Daily change: pieces %	-3,010	-0.22%
YtD Avg Volume: % chng prev year Avg	29,719.80	-13.09%	Lending Volume (Multilateral/Bilateral)	20,534	
Blocks Transactions Volume of Method 6-1 (thou. Pieces)	1,350.00		Daily change: pieces %	-69,938	
Blocks Transactions Volume of Method 6-2 & 6-3 (thou. Pieces)	0.00				
Bonds Transactions Volume	1,202,000		Multilateral Lending	20,534	
			Bilateral Lending	0	
Securities' Trades Number with Block Trades Method 6-1	23,323		Lending Trades Number:	19	-26.92%
Daily change: number %	-2,472	-9.58%	Daily change: %	-7	
YtD Avg Trades number % chng prev year Avg	30,820	2.96%	Multilateral Lending Trades Number	19	
Number of Blocks Method 6-1	7		·	0	
Number of Blocks Method 6-2 & 6-3	0		Bilateral Lending Trades Number	U	
Number of Bonds Transactions	173				





Athex Indices									
Index name	25/10/2022	24/10/2022	pts.	%	Min	Max	Year min	Year max	Year change
Athex Composite Share Price Index	863.35 Œ	866.25	-2.90	-0.33%	858.28	868.06	778.84	973.27	-3.36% Œ
Athex ESG Index	984.13 Œ	985.86	-1.73	-0.18%	977.29	988.38	867.88	1,131.24	-2.89% Œ
FTSE/Athex Large Cap	2,094.20 Œ	2,097.61	-3.41	-0.16%	2,079.69	2,103.17	1,853.39	2,384.15	-2.54% Œ
FTSE/Athex Mid Cap Index	1,311.87 Œ	1,329.41	-17.54	-1.32%	1,309.64	1,329.41	1,236.94	1,615.19	-12.07% Œ
FTSE/ATHEX High Dividend Yield Index	2,909.26 Œ	2,915.96	-6.70	-0.23%	2,901.38	2,923.34	2,690.12	3,292.03	-6.28% Œ
FTSE/ATHEX Global Traders Index Plus	2,288.61 Œ	2,309.42	-20.81	-0.90%	2,283.05	2,317.47	2,117.30	2,584.55	-3.57% Œ
FTSE/ATHEX Mid & Small Cap Factor-Weighted Ind	4,243.66 #	4,240.57	3.09	0.07%	4,212.75	4,246.65	3,920.25	5,109.62	-9.10% Œ
ATHEX Select Index Plus	2,896.63 Œ	2,918.46	-21.83	-0.75%	2,888.91	2,925.87	2,745.11	3,578.04	-14.43% Œ
ATHEX Select Index	4,106.84 Œ	4,157.88	-51.04	-1.23%	4,090.77	4,162.63	3,901.01	4,953.99	-10.47% Œ
FTSE/Athex Market Index	506.04 Œ	507.11	-1.07	-0.21%	502.97	508.25	454.86	586.15	-5.61% Œ
Athex Composite Index Total Return Index	1,518.22 Œ	1,523.32	-5.10	-0.33%	1,509.30	1,526.49	1,354.79	1,673.61	-0.97% Œ
FTSE/Athex Large Cap Total Return	3,337.56 Œ	3,342.99	-5.43	-0.16%			2,917.53	3,702.87	-0.14% Œ
FTSE/Athex Mid Cap Total Return	1,726.32 Œ	1,749.40	-23.08	-1.32%			1,640.21	2,064.38	-9.96% Œ
Hellenic Mid & Small Cap Index	1,253.00 Œ	1,263.74	-10.74	-0.85%	1,247.86	1,264.82	1,171.10	1,451.84	-8.74% Œ
FTSE/Athex Banks	592.91 Œ	595.11	-2.20	-0.37%	584.39	596.26	443.16	752.66	3.13% #
FTSE/Athex Insurance	2,812.77 #	2,705.76	107.01	3.95%	2,659.90	2,812.77	1,994.86	3,171.11	41.00% #
FTSE/Athex Financial Services	643.23 Œ	648.17	-4.94	-0.76%	642.91	648.17	605.58	831.60	-14.13% Œ
FTSE/Athex Industrial Goods & Services	3,919.30 Œ	3,921.22	-1.92	-0.05%	3,882.50	3,952.65	3,065.29	4,306.76	5.02% #
FTSE/Athex Retail	788.86 Œ	803.99	-15.13	-1.88%	786.71	804.89	713.86	1,150.20	-19.86% Œ
FTSE/ATHEX Real Estate	4,152.24 Œ	4,194.04	-41.80	-1.00%	4,105.58	4,194.74	3,592.38	5,179.83	-13.71% Œ
FTSE/Athex Consumer Goods & Services	7,980.32 Œ	8,084.50	-104.18	-1.29%	7,926.98	8,084.50	7,260.09	8,861.27	9.92% #
FTSE/Athex Food & Beverage	8,349.31 Œ	8,386.14	-36.83	-0.44%	8,286.00	8,423.10	6,627.16	12,058.75	-26.32% Œ
FTSE/Athex Basic Resources	6,085.77 Œ	6,114.01	-28.24	-0.46%	6,017.10	6,141.44	5,372.63	8,197.29	-17.73% Œ
FTSE/Athex Construction & Materials	2,892.76 Œ	2,894.08	-1.32	-0.05%	2,867.08	2,914.97	2,533.53	3,209.28	-2.89% Œ
FTSE/Athex Energy	4,089.71 Œ	4,167.61	-77.90	-1.87%	4,075.28	4,189.74	3,339.51	4,463.27	18.77% #
FTSE/Athex Travel & Leisure	2,113.09 #	2,080.50	32.59	1.57%	2,080.50	2,135.71	1,858.00	2,327.38	7.64% #
FTSE/Athex Technology	1,818.14 Œ	1,832.88	-14.74	-0.80%	1,818.14	1,843.71	1,679.98	2,347.72	-15.31% Œ
FTSE/Athex Telecommunications	4,408.88 #	4,405.73	3.15	0.07%	4,380.70	4,453.00	3,925.29	5,170.21	-3.01% Œ
FTSE/Athex Utilities	4,315.19 #	4,296.45	18.74	0.44%	4,277.03	4,332.11	3,692.82	5,208.71	-16.23% Œ
FTSE/Athex Health Care	350.96 ¬	350.96	0.00	0.00%	346.43	353.23	305.68	611.35	-36.48% Œ
FTSE/Athex Personal Products	6,460.79 Œ	6,540.71	-79.92	-1.22%	6,460.79	6,599.38	5,953.26	8,868.58	-25.94% Œ
Athex All Share Index	216.73 Œ	217.17	-0.44	-0.20%	216.73	216.73	198.92	248.43	-5. 79% Œ
Hellenic Corporate Bond Index	116.43 #	116.33	0.10	0.09%			116.21	127.89	-8.88% Œ
Hellenic Corporate Bond Price Index	84.82 #	84.76	0.05	0.06%			84.74	95.40	-11.08% Œ

Note 1: FTSE/Med 100, Hellenic Corporate Bond Price Index and Hellenic Corporate Bond Index closing prices refer to the previous trading day of 21/10/2022.

Note 2: The Hellenic Mid & Small Cap Index is a Customized index calculated by the Athens Exchange.

Analytic Figures for Athex Market's Boards and Categories

	Total Traded Securities	Main Market	Surveillance	xchange Traded Funds (ETFs)	
Totals	122	110	12	0	
Gain / Lose / Same:	33 / 58 / 31	32 / 56 / 22	1/2/9	0/0/0	
Athex Capitalisation (mill. €) **	61,680.54	61,333.97	346.57		
Daily Average Trans/ons Value(thou.€)	74,888.48	74,751.87	192.37	17.16	
Transactions Value	57,880.09	57,766.78	113.31	0.00	
Main Board:	48,155.16	48,041.85	113.31	0.00	
Blocks Board 6_2_3:	9,724.70	9,724.70	0.00	0.00	
Forced Sales Board:	0.22	0.22	0.00	0.00	
Special Terms Board:	0.00	0.00	0.00	0.00	
Daily Average Transactions Volume	29,719,803	29,030,849	711,256	830	
Transactions Volume	16,709,150	16,257,163	451,987	0	
Main Board:	15,359,084	14,907,097	451,987	0	
Blocks Board 6_2_3:	1,350,000	1,350,000	0	0	
Forced Sales Board:	66	66	0	0	
Special Terms Board:	0	0	0	0	
Daily Average Number of Trades	30,820	30,607	211	2	
Number of Trades	23,323	23,178	145	0	
Main Board:	23,315	23,170	145	0	
Blocks Board 6_2_3:	7	7	0	0	
Forced Sales Board:	1	1	0	0	
Special Terms Board:	0	0	0	0	

Trading Details by Athex Sectors and Financial Instruments (ETFs)

Code	Sectors	Gain / Lose / Same	Number of Trades	Transactions Volume	Transactions Value	% of Total Trans. Value
3010 -	Banks	1/5/0	5,634	9,493,799	12,651,429.19	21.86%
5510 -	Basic Resources	3/7/3	642	240,402	589,068.86	1.02%
5010 -	Construction & Materials	2/7/5	2,682	1,692,156	3,001,480.52	5.19%
4020 -	Consumer Products & Services	3/3/3	1,232	207,685	2,383,968.15	4.12%
6010 -	Energy	1/1/2	1,386	322,337	4,042,818.42	6.98%
12000 -	Financial Instruments	0/0/0				
3020 -	Financial Services	1/1/2	101	211,515	49,429.34	0.09%
4510 -	Food Beverage & Tobacco	1/2/4	131	15,007	195,837.38	0.34%
2010 -	Health Care	0/1/2	51	9,089	10,374.32	0.02%
5020 -	Industrial Goods & Service	6/8/5	2,865	934,066	6,110,639.88	10.56%
3030 -	Insurance	1/0/0	16	1,512	5,372.16	0.01%
4030 -	Media	1/0/0	3	10,250	5,784.00	0.01%
4520 -	Personal Care, Drug & Grocery Stores	0/3/0	151	29,923	111,051.21	0.19%
3510 -	Real Estate	2/4/3	474	174,551	464,069.61	0.80%
4040 -	Retail	4/3/0	326	82,221	193,861.25	0.33%
1010 -	Technology	2/7/1	558	205,817	546,502.15	0.94%
1510 -	Telecommunications	2/0/0	1,325	335,690	5,304,377.30	9.16%
4050 -	Travel & Leisure	1/3/1	2,495	1,174,958	12,089,157.43	20.89%
6510 -	Utilities	2/3/0	3,251	1,568,172	10,124,866.92	17.49%

Top 10 best & worst performing Shares

	Main	Market		
Closing price	change	With negative Price change	Closing price	change
2.34	4.46% #	INTRAKAT (CR)	1.34	-18.79% Œ
1.3	1.96% #	PREMIA (CR)	1.07	-4.46% Œ
12.67	1.77% #	EUROCONSULTANTS S.A. (CR)	0.594	-4.19% Œ
3	1.70% #	ATTICA HOLDINGS (CR)	0.9	-3.23% Œ
18.51	1.54% #	FOURLIS (CR)	2.77	-3.15% Œ
2.94	1.38% #	MEVACO SA (CR)	2.66	-2.92% Œ
3.605	1.35% #	IKTINOS HELLAS SA (CR)	0.4815	-2.73% Œ
1.765	1.15% #	MOTOR OIL (CR)	16.99	-2.69% Œ
5.34	1.14% #	ADMIE (IPTO) HOLDING S.A. (CR)	1.66	-2.35% Œ
11.4	0.88% #	AVAX S.A. (CR)	0.722	-2.17% Œ
Value (thou. €)	change	With the highest Transactions Volume	Volume	change
11,876.74	1.77% #	EUROBANK HOLDINGS (CR)	3,363,192	-1.04% Œ
7,445.51	0.41% #	ALPHA SERVICES HOLD (CR)	2,933,406	-0.64% Œ
5,337.68	-0.06% (E	PIRAEUS FINANCIAL HOLD (CR)	1,984,965	-1.75% Œ
5,303.53	0.06% #	INTRAKAT (CR)	1,258,252	-18.79% Œ
4,237.79	1.35% #	PPC (CR)	1,217,347	0.41% #
3,248.06	-1.04% (E	: NATIONAL BANK (CR)	1,182,089	1.35% #
3,174.54	-2.69% (E	OPAP (CR)	939,452	1.77% #
2,714.16	-0.64% (E	OTE (CR)	335,560	0.06% #
2,436.92	-1.75% G	MYTILINEOS (CR)	318,799	-0.06% Œ
2,220.46	-1.29% (E	MOTOR OIL (CR)	184,947	-2.69% Œ
	2.34 1.3 12.67 3 18.51 2.94 3.605 1.765 5.34 11.4 Value (thou. €) 11,876.74 7,445.51 5,337.68 5,303.53 4,237.79 3,248.06 3,174.54 2,714.16 2,436.92	Closing price change 2.34	2.34	Closing price change With negative Price change Closing price 2.34 4.46% # INTRAKAT (CR) 1.34 1.3 1.96% # PREMIA (CR) 1.07 12.67 1.77% # EUROCONSULTANTS S.A. (CR) 0.594 3 1.70% # ATTICA HOLDINGS (CR) 0.9 18.51 1.54% # FOURLIS (CR) 2.77 2.94 1.38% # MEVACO SA (CR) 2.66 3.605 1.35% # IKTINOS HELLAS SA (CR) 0.4815 1.765 1.15% # MOTOR OIL (CR) 16.99 5.34 1.14% # ADMIE (IPTO) HOLDING S.A. (CR) 1.66 11.4 0.88% # AVAX S.A. (CR) 0.722 Value (thou. €) change With the highest Transactions Volume Volume 11,876.74 1.77% # EUROBANK HOLDINGS (CR) 3,363,192 7,445.51 0.41% # ALPHA SERVICES HOLD (CR) 2,933,406 5,337.68 -0.06% Œ PIRAEUS FINANCIAL HOLD (CR) 1,984,965 5,303.53 0.06% # INTRAKAT (CR) 1,258,252 4,237.79 1.35% # PPC (CR) 1,217,347 3,248.06 -1.04% Œ NATIONAL BANK (CR)

Note: Stocks that are not included in the "Under Supervision" category, and the transactions value is more than 10,000 €.

Derivatives Summary

	Number of Trades	Volume	Open Interest
Index Futures	215	853	4,642
FTSE/Athex Banks	2	2	0
FTSE/Athex Large Cap	213	851	4,642
Stock Futures	1,235	18,549	272,979
ADMIE (IPTO) HOLDING S.A. (CR)	18	173	5,280
ALPHA SERVICES HOLD (CR)	231	5,678	113,056
CC HBC AG (CR)	0	0	656
CENERGY HOLDINGS (CB)	47	182	5,865
ELLAKTOR (CR)	0	0	292
EUROBANK HOLDINGS (CR)	74	1,089	17,776
EYDAP S.A. (CR)	1	1	243
FOURLIS (CR)	3	3	1,339
GEK TERNA (CR)	28	98	7,436
HELLENIC EXCHANGES-A.S.E. (CR)	2	4	899
HELLENIQ ENERGY (CR)	6	15	914
INTRACOM HOLDINGS (CR)	25	114	3,828
JUMBO SA (CR)	41	55	1,110
LAMDA DEVELOPMENT SA (CR)	19	78	4,134
MARFIN INVESTMENT GROUP (CR)	4	60	12,978
MOTOR OIL (CR)	5	14	373
MYTILINEOS (CR)	78	211	2,304
NATIONAL BANK (CR)	156	2,614	17,375
OPAP (CR)	124	297	1,281
OTE (CR)	21	85	2,424
P.P.A. S.A. (CR)	2	2	557
PIRAEUS FINANCIAL HOLD (CR)	159	6,561	35,945
PPC (CR)	137	1,024	25,247
TERNA ENERGY (CR)	41	150	6,111
TITAN CEMENT (CB)	5	6	1,227
VIOHALCO SA/NV (CB)	8	35	4,329
ndex Options	9	52	307
FTSE/Athex Large Cap	9	52	307
Stock Options	1	5	375
ALPHA SERVICES HOLD (CR)	0	0	0
NATIONAL BANK (CR)	0	0	13
OPAP (CR)	0	0	120
OTE (CR)	1	5	72
PIRAEUS FINANCIAL HOLD (CR)	0	0	7
PPC (CR)	0	0	163
Total Derivatives Traded	1,460	19,459	278,303

Main Market - H 2,347,411,265 0.290	liah I			Right	 Shares	price	% change	Previous closing price/date	Open price	Price Price Last A min max price pr	J [7]		after	tax Year	Volume		Value[8]	Company Mkt Value (thou. €)		Year high	
	9	_iquid	ity Class																		
			07/04/2008	18/04/2017	 ALPHA SERVICES HOLD (CR)	0.9296	-0.64 Œ	0.9356 24/10/2022	0.9356	0.9118 0.9376 0.9296	0.92520000@0.920	40191@0.930			2,933,406	1,634	2,714,158.4	3 2,182,153.51	0.73 1.	456	30101010
190,162,681				07/12/2016	 CENERGY HOLDINGS (CB)	2.94	$1.38\mathbf{p}$	2.9 24/10/2022	2.88	2.805 2.94 2.94	2.862 2900@2.83	4492@2.94			136,160	361	389,751.2	6 559,078.28	2.325	1.08	50202010
371,809,001 6.70 (0	(0.6196)	0.64	0.71 07/07/2022	29/04/2013	 CC HBC AG (CR)	22.32	-0.45 Œ	22.42 24/10/2022	22.42	22.15 22.52 22.32	22.326 443@22.32	100@22.48			7,391	97	165,013.9	4 8,298,776.90	17.6 32	2.22	45101020
3,710,677,508 0.220			02/05/2008	20/05/2019	 EUROBANK HOLDINGS (CR)	0.9698	-1.04 Œ	0.98 24/10/2022	0.98	0.952 0.98 0.9698	0.966 8379@0.964	22000@0.970			3,363,192	1,672	3,248,062.2	7 3,598,615.05	0.711 1.	159	30101010
52,131,944 1.00			0.1102 30/06/2022	23/07/2019	 FOURLIS (CR)	2.77	-3.15 Œ	2.86 24/10/2022	2.86	2.77 2.86 2.77	2.798 762@2.77	1100@2.80			29,206	202	81,703.8	1 144,405.48	2.44 4.	525	40401010
305,635,185 2.18	0.5	0.1	0.1 27/06/2022	01/10/2003	 HELLENIQ ENERGY (CR)	6.84	7	6.84 24/10/2022	6.82	6.75 6.86 6.84	6.81 89@6.80	3064@6.85			125,065	340	851,643.3	0 2,090,544.67	5.81	7.7	60101020
136,059,759 0.880	0.442	0.77	0.385 02/06/2022	05/03/2014	 JUMBO SA (CR)	13.73	-1.29 Œ	13.91 24/10/2022	13.9	13.61 13.9 13.73	13.714 1232@13.72	913@13.76			161,907	990	2,220,462.0	3 1,868,100.49	12.47 15	5.81	40203045
176,736,715 0.300			30/05/2007	27/11/2019	 LAMDA DEVELOPMENT SA (CR)	6.04	-0.90 Œ	6.095 24/10/2022	6.07	5.96 6.075 6.04	6.013 16@6.03	2987@6.04			45,452	188	273,301.8	4 1,067,489.76	5.1	7.5	35101010
939,510,748 0.100			26/04/2007	29/08/2014	 MARFIN INVESTMENT GROUP (CR)	0.0295	$1.03\mathbf{p}$	0.0292 24/10/2022	0.029	0.0289 0.0295 0.0295	0.02945381@0.029	266098@0.030)		198,109	27	5,760.6	0 27,715.57	0.021 0.0	385	30202000
107,222,688 0.440		#	##### 17/06/2022	16/03/2022	 QUEST HOLDINGS (CR)	3.99	-1.24 Œ	4.04 24/10/2022	4.03	3.99 4.075 3.99	4.019 68@3.99	50@4.03			38,270	125	153,818.3	3 427,818.53	3.965 6.6	667	10101010
78,325,475				23/07/2019	 TITAN CEMENT (CB)	11.4	$0.88\mathrm{p}$	11.3 24/10/2022	11.28	11.28 11.4 11.4	11.345 107@11.30	30@11.44			20,547	208	233,101.0	8 892,910.42	10.64 14	1.94	50101030
259,189,761	0.01	0.02	0.1 03/06/2022	26/02/2016	 VIOHALCO SA/NV (CB)	3.745	-0.93 Œ	3.78 24/10/2022	3.765	3.7 3.8 3.745	3.758 902@3.73	61@3.75			95,644	204	359,423.5	4 970,665.65	3.19	5.13	55102015
232,000,000 2.12	0.0889	0.1069	0.0854 29/08/2022	19/06/2017	 ADMIE (IPTO) HOLDING S.A. (CR)	1.66	-2.35 Œ	1.7 24/10/2022	1.7	1.66 1.71 1.66	1.673 1000@1.66	16450@1.67	11.0	2021	181,020	418	302,771.3	4 385,120.00	1.58 2.	605	65101015
90,167,100 0.500			03/06/2019	24/05/2021	 AEGEAN AIRLINES (CR)	4.77	-1.04 Œ	4.82 24/10/2022	4.8	4.71 4.865 4.77	4.772 632@4.70	438@4.77			11,638	121	55,531.0	5 430,097.07	4.4	.35	40501010
103,423,291 0.570			01/08/2011	06/09/2022	 GEK TERNA (CR)	9.33	$0.43\mathbf{p}$	9.29 24/10/2022	9.18	9.18 9.43 9.33	9.299 400@9.31	374@9.33			73,592	443	684,313.5	6 964,939.31	7.98 1	0.6	50101010
382,000,000 2.48			20/07/2015	12/12/2001	 PPC (CR)	6.14	0.41 p	6.115 24/10/2022	6.18	6.07 6.18 6.14	6.116 200@6.13	5113@6.14			1,217,347	1,572	7,445,514.4	6 2,345,480.00	4.76	.48	65101015
914,715,153 1.00			16/05/2008	29/08/2018	 NATIONAL BANK (CR)	3.605	1.35 p	3.557 24/10/2022	3.578	3.548 3.605 3.605	3.585 50@3.57	750@3.61			1,182,089	1,074	4,237,786.5	0 3,297,548.13	2.541 4.	115	30101010
375,241,586 0.390	0.03	0.01	0.03 30/05/2022	14/07/2006	 ELVALHALCOR (CR)	1.446	-1.09 Œ	1.462 24/10/2022	1.48	1.44 1.48 1.446	1.456 2500@1.44	350@1.45			103,342	208	150,440.9	9 542,599.33	1.26	2.1	55102015
348,192,005 0.040			05/07/2011	16/07/2021	 ELLAKTOR (CR)	1.702	-0.58 Œ	1.712 24/10/2022	1.714	1.682 1.716 1.702	1.702 345@1.68	372@1.72			132,507	327	225,582.0	2 592,622.79	1.172 1.	932	50101010
106,500,000 0.600	0.38		0.28 05/09/2022	13/09/2021	 EYDAP S.A. (CR)	7	-1.13 Œ	7.08 24/10/2022	7.1	6.98 7.1 7	7.023 157@6.99	440@7.00			59,334	363	416,723.8	6 745,500.00	6.56	3.15	65102030
110,782,980 0.750	1.1507		0.9054 07/07/2022	04/11/2013	 MOTOR OIL (CR)	16.99	-2.69 Œ	17.46 24/10/2022	17.46	16.9 17.59 16.99	17.165 4421@16.99	3@17.00			184,947	979	3,174,538.8	9 1,882,202.83	12.81 18	3.98	60101020
142,891,161 0.970	0.3617	0.378	0.4341 24/06/2022	07/07/2017	 MYTILINEOS (CR)	16.75	-0.06 Œ	16.76 24/10/2022	16.9	16.6 16.92 16.75	16.743 272@16.70	407@16.75			318,799	1,702	5,337,681.5	3 2,393,426.95	12.68	8.2	50203000
25,000,000 2.00	0.5388	0.4	0.628 25/07/2022	08/08/2003	 P.P.A. S.A. (CR)	15.76	-1.25 Œ	15.96 24/10/2022	15.92	15.74 15.92 15.76	15.831 120@15.76	400@15.88	10.7	2 2021	5,324	106	84,284.4	8 394,000.00	13.82 17	.98	50206060
360,279,955 0.300	0.3	0.55	0.6 19/10/2022	29/07/2022	 OPAP (CR)	12.67	1.77 p	12.45 24/10/2022	12.45	12.45 12.81 12.67	12.642 159@12.64	3120@12.68			939,452	2,241	11,876,742.5	6 4,564,747.031	1.7293 14.7	016	40501020
442,483,326 2.83	0.5554	0.6879	0.8231 01/07/2022	18/06/1998	 OTE (CR)	15.79	$0.06\mathrm{p}$	15.78 24/10/2022	15.83	15.68 15.95 15.79	15.805 891@15.75	2461@15.80			335,560	1,321	5,303,528.3	0 6,986,811.72	14.05	8.5	15102015
1,250,367,223 0.930			16/05/2008	14/04/2021	 PIRAEUS FINANCIAL HOLD (CR)	1.234	-1.75 Œ	1.256 24/10/2022	1.2595	1.205 1.2595 1.234	1.228 500@1.22	20204@1.24			1,984,965	1,192	2,436,920.5	8 1,542,953.15	0.71 1.	723	30101010
43,741,452 0.660	0.0576	0.16	0.2723 30/05/2022	01/11/1999	 THRACE PLASTICS SA (CR)	3.79	0.26 p	3.78 24/10/2022	3.8	3.75 3.83 3.79	3.782 5@3.76	550@3.80			12,343	114	46,679.3	3 165,780.10	3.34	.06	50203015
69,877,484 0.780	0.167	0.2239	0.1493 03/06/2022	13/06/2018	 GR. SARANTIS S.A. (CR)	6.3	-1.25 Œ	6.38 24/10/2022	6.45	6.3 6.45 6.3	6.379 664@6.30	169@6.41			12,365	82	78,879.4	0 440,228.15	5.68 8	3.96	45201020
115,855,090 0.300	0.3445	0.3407	0.3411 04/07/2022	05/03/2020	 TERNA ENERGY (CR)	18.51	1.54 p	18.23 24/10/2022	18.35	18.16 18.51 18.51	18.388 31@18.49	5725@18.50			105,702	868	1,943,607.6	8 2,144,477.72	12.12 19	9.68	65101010
Main Market - M	Иediu	ım Liq	uidity Class	5																	
13,126,020 0.660		0.0837	0.1163 22/06/2022	04/09/2020	 AS COMPANY SA (CR)	2.04	-0.49 Œ	2.05 24/10/2022	2.02	2.02 2.06 2.06	2.036 4@2.01	100@2.04			100	2	203.6	0 26,777.08	1.905	2.4	40401030
3,114,144 0.360	0.4983	0.1558	0.3427 14/06/2022	02/06/2020	 ALPHA TRUST (CR)	4.5		4.5 24/10/2022	4.5	4.5 4.5 4.5	4.5 100@4.42	100@4.60			16	1	72.0	0 14,013.65	4.5	5.9	30202010
14,000,000 4.15			3.42 14/09/2022	29/06/1999	 ALPHA REAL ESTATE SA(CR)	6.8	0.59 p	6.76 24/10/2022	6.78	6.72 6.84 6.8	6.747 47@6.74	85@6.80			326	8	2,199.6	2 95,200.00	6.5	12	35101015
1,224,229,445 0.070			04/06/2008	22/11/2021	 ATTICA BANK S.A. (CR)	0.0997	-0.30 Œ	0.1 24/10/2022	0.1	0.0954 0.1046 0.0998	0.09910000@0.098	16880@0.100			29,420	47	2,921.1	6 122,055.68	0.0677 0.1	884	30101010
48,624,764 0.080	0.23	0.23	0.46 08/04/2022	25/06/2019	 AUTOHELLAS SA (CR)	10.82	-1.64 Œ	11 24/10/2022	11.02	10.8 11.02 10.82	10.856 282@10.82	5@10.98			13,200	172	143,303.0	6 526,119.95	8.17 11	.12	40201040
151,654,947 0.040			01/07/2008	21/02/2020	 AVE (CR)	0.568	1.43 p	0.56 24/10/2022	0.564	0.564 0.568 0.568	0.564 100@0.538	1100@0.568			10,250	3	5,784.0	0 86,140.01	0.369).61	40301010
35,764,593 2.10	0.039	0.06	0.075 26/04/2022	25/11/2019	 BRIQ PROPERTIES (CR)	1.895	•	1.9 24/10/2022	1.89	1.885 1.9 1.9	1.891 143@1.89	203@1.90			11,769	25	22,256.0	9 67,773.90	1.84 2	2.24	35102030

Hellenic Exchanges – Athens Stock Exchange S.A. Market Analysis & Communication Unit

Year: 143 Trading Day No: 202

Tuesday, 25 October, 2022

	J																			<i>y</i>		
Number of Outstanding Securities Nominal Value		vidends [* 2020	Date of Las 2021 Dividend [2]	t Coupon Right	Note	Shares	Closing price	% change	Previous closing price/date	Open price	Price Price Last Av min max price price		Last Ask [7]	P/E after ta	_{ix} Year	Volume	rades T		Company Mkt /alue (thou. €)		low Year high	r Sector[h 4]
15,816,009 0.300		0.032	0.1 12/05/2022	17/07/2000		BYTE COMPUTER SA (CR)	3.495		3.495 24/10/2022	3.495	3.495 3.495 3.495	3.495422758@3.50				15,214	40	53,172.93	55,276.95	2.555	3.71	10101010
101,123,806 0.360			22/07/2010	28/06/2011		CENTRIC HOLDINGS (CR)	0.274	-1.44 Œ	0.278 24/10/2022	0.274	0.271 0.277 0.274	0.273 850@0.271	1390@0.274			12,150	21	3,313.91	27,707.92	0.234	0.329	40203040
784,500 10.00	0.35		0.3 24/05/2022	31/07/2018		CNL CAPITAL (CR)	7.1	¬	7.1 24/10/2022			100@7.05	350@7.15	16.35	2021				5,569.95	6.75	9.05	30202010
10,104,300 0.300			06/10/2005	13/02/2002		CPI SA (CR)	0.62		0.62 24/10/2022			1400@0.590	2485@0.618						6,264.67	0.55	0.845	10102030
18,680,300 0.050				06/07/2022		DIMAND (CR)	14.2		14.2 24/10/2022	14.2	14.15 14.2 14.2	14.154 100@13.95	100@14.20			1,571	22	22,235.20	265,260.26	13.33	15.17	35101010
54,200,000 0.075	(0.0065)		0.035 19/07/2022	23/11/2021		EPSILON NET (CR)	5.22	0.38 ${f p}$	5.2 24/10/2022	5.32	5.2 5.32 5.22	5.235 1227@5.12	535@5.22			5,978	45	31,296.46	282,924.00	4.06	7.56	10101015
40,134,921 0.400			30/08/1993	09/09/2022		IDEAL HOLDINGS (CR)	3.39	-0.88 Œ	3.42 24/10/2022	3.46	3.39 3.46 3.39	3.435 710@3.37	3000@3.40			36,701	122	126,069.06	136,057.38	2.85	4.09	10102030
20,578,374 0.620	0.04	0.09	0.0853 21/06/2022	18/05/2015		INFORM P. LYKOS (CR)	1.7	-0.88 Œ	1.715 24/10/2022	1.77	1.605 1.77 1.7	1.657 800@1.69	3773@1.71			33,393	168	55,323.83	34,983.24	1.385	1.9	50205030
83,600,000 0.880			03/07/2007	23/09/2022		INTRACOM HOLDINGS (CR)	1.694	-0.94 Œ	1.71 24/10/2022	1.718	1.672 1.718 1.694	1.689 990@1.69	1500@1.70			93,925	128	158,649.63	141,618.40	1.27	1.94	10101010
75,053,899 0.300			12/08/2008	26/01/2022		INTRAKAT (CR)	1.34	-18.79 Œ	1.65 24/10/2022	1.49	1.336 1.49 1.34	1.371 1405@1.34	597@1.35			1,258,252	1,328	1,725,163.19	100,572.22	1.336	2.57	50101010
4,740,000 0.860				14/03/2003		LOGISMOS S.A. (CR)	0.98	$1.03\mathbf{p}$	0.97 24/10/2022	0.98	0.906 0.98 0.98	0.976 300@0.914	401@0.980		2021	115	10	112.20	4,645.20	0.882	1.17	10101015
4,419,616 1.58			21/07/2011	04/03/2015		MEDICON S.A (CR)	3.1	¬	3.1 24/10/2022	3.12	3.06 3.12 3.1	3.091 59@3.06	70@3.09			1,192	25	3,684.27	13,700.81	2.7	5.4	20102010
468,700	1.71	2.24	3.42 03/05/2022	21/05/2004		MERMEREN KOMB. A.D. PR. (GDR)	45.4	¬	45.4 24/10/2022	45.4	45.4 45.4 45.4	45.4 5@44.00	86@45.60	1.43	2021	10	1	454.00	21,278.98	42.4	60	55102000
87,127,162 0.500			21/05/2008	28/07/2021		PREMIA (CR)	1.07	-4.46 Œ	1.12 24/10/2022	1.125	1.07 1.125 1.07	1.095 12537@1.07	500@1.09			87,252	169	95,536.45	93,226.06	1.045	1.8	35101010
24,027,832 0.230	0.0324		27/06/2022	08/06/2022		PROFILE SA (CR)	2.925	-1.52 Œ	2.97 24/10/2022	3	2.915 3 2.915	2.957 490@2.92	252@2.94			4,512	30	13,340.88	70,281.41	2.565	3.745	10101010
27,345,120 0.280			18/07/2005	26/02/2014		QUALITY & RELIABILITY SA (CR)	0.388	-0.51 Œ	0.39 24/10/2022	0.402	0.385 0.402 0.388	0.391 1050@0.380	200@0.384			6,117	25	2,394.27	10,609.91	0.35	0.534	10101010
57,434,884 1.31			05/06/2008	12/06/2009		REDS S.A. (CR)	2.45		2.45 24/10/2022	2.45	2.45 2.46 2.46	2.45 47831@2.45	190@2.46			4,543	15	11,130.95	140,715.47	1.78	2.48	35101010
6,456,530 1.08	0.065	0.0804	0.12 14/07/2022	02/08/2010		SPACE HELLAS SA (CR)	6.7	2.13 p	6.56 24/10/2022	6.48	6.48 6.7 6.7	6.531 500@6.48	24@6.70			130	4	849.00	43,258.75	6.4	10.8	15101010
15,627,315 0.300			16/11/1992	24/07/2019		UNIBIOS (CR)	0.63		0.632 24/10/2022	0.646	0.62 0.646 0.63	0.627 616@0.625	4687@0.630			26,224	46	16,438.76			0.74	50204000
144,321,516 0.300			01/07/2011	22/01/2020		AVAX S.A. (CR)	0.722	-2.17 Œ	0.738 24/10/2022	0.74	0.72 0.74 0.722	0.725 3287@0.721	500@0.728			72,651	108	52,653.67	104,200.13	0.666	1.1	50101010
32,413,681 0.370			15/07/2009	11/05/2000		ALUMIL (CR)	1.942	•	1.938 24/10/2022	1.948	1.91 1.95 1.942	1.937 380@1.91	480@1.94			6,253	31	12,113.78	62,947.37	1.55	2.4	55102035
3,534,269 3.44		(0.4452)	0.5109 23/05/2022	19/07/2022		ANDROMEDA SA (CR)	5.25	¬	5.25 24/10/2022	5.25	5.2 5.3 5.25	5.236 500@5.15	149@5.25	2.72	2021	715	15	3,744.00	18,554.91	5.05 8	3.0544	30204000
18,810,000 0.400			08/07/2010	14/11/2007		VARVERIS - MODA BAGNO SA (CR)	0.648	1.89 p	0.636 24/10/2022	0.6	0.6 0.648 0.648	0.602 500@0.588	80@0.648			220	4	132.48	12,188.88	0.42	0.8	40401025
24,060,000 0.300	0.035	0.035	0.055 12/04/2022	01/07/2019		GEN. COMMERCIAL & IND.SA (CR)	1.28		1.28 24/10/2022	1.255	1.255 1.28 1.28	1.279 120@1.26	320@1.28	10.53	2021	980	12	1,253.78	30,796.80	1.02	1.42	50205010
15,878,748 0.480			10/07/2006			DOMIKI KRITIS SA (CR)	0.908	-1.30 Œ		0.9	0.9 0.92 0.904	0.907 35@0.904	2000@0.910			4,765	13	4,321.74	14,417.90	0.502		50101010
34,720,000 0.310			16/06/2010	01/08/2007		DROMEAS SA (CR)	0.309	0.98 p	0.306 24/10/2022	0.309	0.309 0.309 0.309	0.309 100@0.291	355@0.309			200	1	61.80	10,728.48		0.445	40202015
11,250,000 0.520			0.0405 01/08/2022			EKTER SA (CR)	1.45		1.455 24/10/2022	1.46		1.446 695@1.44	976@1.46			26,327	89	38,065.29			1.5	50101010
18,410,839 1.00		0.027	0.262 24/08/2022			ELASTRON (CR)	2.34	•	2.24 24/10/2022	2.2	2.2 2.35 2.34	2.285 500@2.33	1130@2.34			18,142	72	41,446.02	43,081.36	1.94	2.74	55102010
60,295,607 0.240			09/07/2007			ELGEKA SA (CR)	0.434		0.435 24/10/2022	0.437	0.43 0.438 0.434	0.436 500@0.419	505@0.434			5,072	11	2,212.69	26,168.29	0.368	0.52	45201010
19,864,886 5.60	0.672		0.672 05/05/2022			BANK OF GREECE (CR)	15.9		16.05 24/10/2022	16.2	15.8 16.2 15.9	15.929 42@15.90	350@16.00			727	15	11,580.25	315,851.69		19.14	30101010
60,348,000 0.420	0.07		0.1515 08/06/2022			HELLENIC EXCHANGES-A.S.E. (CR)	3.135	_	3.165 24/10/2022	3.155		3.144 65@3.14	859@3.15			12,675	58	39,852.74		2.94	4.09	30202015
26,730,187 0.520	0.04	0.08	0.1 29/06/2022			ELTON SA (CR)	2.07	-1.43 Œ		2.09	2.04 2.1 2.07	2.062 193@2.06	2750@2.09			15,002	92	30,934.71	55,331.49	1.56	2.2	50205010
30,000,000 0.050		0.06	0.09 13/05/2022			ENTERSOFT (CR)	3.55	-1.39 Œ		3.6	3.54 3.6 3.58	3.583 3@3.52	179@3.58			739	9	2,647.90	106,500.00	3.14	6.04	10101015
36,300,000 1.12	0.268	0.223	0.2186 14/09/2022			THESSALONIKA WATER & SEWERAG			3.42 24/10/2022	3.46	3.38 3.46 3.39	3.407 5@3.40	77@3.42			4,769	30	16,249.58	123,420.00	3.35	4.76	65102030
14,833,480 0.300			02/06/2010			EUROCONSULTANTS S.A. (CR)	0.594		0.62 24/10/2022		0.594 0.634 0.594	0.604 6500@0.592	500@0.598			85,570	77	51,723.17	8,811.09			50205020
114,320,400 0.100			0.01 26/11/2021			IKTINOS HELLAS SA (CR)	0.4815		0.495 24/10/2022		0.4815 0.503 0.4815	0.49 5170@0.482	500@0.501			36,825	71	18,034.63	55,045.27		0.82	50101035
8,226,132 0.450			15/05/2009			ILYDA S.A. (CR)	1.18	_	1.19 24/10/2022	1.19		1.178 216@1.17	1149@1.18		2021	4,246	24	5,000.49			1.63	10101015
34,986,430 0.440			25/07/2008			INTERWOOD-XYLEMPORIA (CR)	0.1985		0.201 24/10/2022	0.198	0.198 0.202 0.1985	0.201 1750@0.199	2000@0.202			40,143	42	8,058.41	7,483.84		0.278	50101020
18,567,912 0.590		0.12	0.12 06/07/2022	26/01/2021		INTERLIFE G.C.I.(CR)	3.68	3.95 p	3.54 24/10/2022	3.48	3.48 3.68 3.68	3.553 100@3.50	373@3.68	4.39	2021	1,512	16	5,372.16	68,329.92	3.24	5	30302025

Hellenic Exchanges – Athens Stock Exchange S.A. Market Analysis & Communication Unit

Section 2, 2/5

Year: 143 Trading Day No: 202 Tuesday, 25 October, 2022

Number of Nominal	į	dalam da 56	D-4- (1									Last Bid	Last Ask [7]	B.15								
Outstanding		ridends [1 2020	Date of L 2021 Dividend [ast Coupon 2] Right	Note	Shares	Closing price	% change	Previous closing price/date	Open price	Price Price Last Avg min max price price	[7]	LdSt ASK [7]	P/E after ta	_{ax} Year	Volume	Frades Trans Va	actions ue[8]	Company Mkt Value (thou. €		ow Yea high	
8,424,900 0.500			12/07/20	010 04/07/201	9	INTERTECH SA (CR)	1.025	-3.76 Œ	1.065 24/10/2022	1.065	1.01 1.065 1.025	1.025 10@1.01	750@1.04	65.92	2021	7,145	34	7,321.4	9 8,635.52	0.602	1.105	5020501
19,804,134 0.150			01/07/20	004 06/11/201	7	KEKROPS SA (CR)	0.96	-0.41 Œ	0.964 24/10/2022	0.96	0.96 0.961 0.96	0.96 2096@0.960	1000@0.980		2021	10,543	34	10,121.7	2 19,011.97	0.82	2.56	3510101
40,219,218 0.260			29/08/20	022 10/06/201	9	KLOUKINAS - LAPPAS SA (CR)	0.5		0.5 24/10/2022	0.5	0.494 0.51 0.5	0.499 100@0.494	6480@0.500			5,207	26	2,597.4	5 20,109.61	0.49	0.726	5010101
21,224,340 0.420		0.0035	0.02 06/09/20	022 25/04/200	6	KORDELLOS BROS SA (CR)	0.482	-1.63 Œ	0.49 24/10/2022	0.498	0.47 0.498 0.482	0.479 350@0.472	90@0.481	2.36	2021	2,120	18	1,016.5	2 10,230.13	0.408	0.696	5510201
33,065,136 0.380	0.18	0.2	0.2001 18/08/20	022 16/09/201	3	KRI-KRI S.A. (CR)	5.34		5.34 24/10/2022	5.3	5.3 5.38 5.3	5.335 100@5.26	1093@5.40	13.37	2021	5,350	24	28,542.9	4 176,567.83	4.88	8.84	4510202
7,595,160 0.600			10/09/20	18/08/201	0	KIRIAKOULIS SHIPPING SA (CR)	1.045	¬	1.045 24/10/2022			1000@1.00	450@1.05					-	- 7,936.94	0.966	1.66	4050101
29,250,000 0.360	0.02	0.02	0.0401 21/06/20	022 25/04/201	9	MOTODYNAMICS S.A. (CR)	2.23	-0.89 Œ	2.25 24/10/2022	2.25	2.21 2.25 2.23	2.243 195@2.23	3113@2.24			39,402	43	88,383.2	5 65,227.50	1.79	2.43	4040103
32,188,050 1.04			21/07/20	008 20/01/200	0	MOUZAKIS (CR)	0.76	-3.06 Œ	0.784 24/10/2022	0.762	0.76 0.762 0.76	0.76171766@0.760	2600@0.770			2,000	3	1,522.0	0 24,462.92	0.502	0.794	5510102
4,971,466 1.46			04/07/20	007 08/10/200	3	PAIRIS SA (CR)	0.842	2.68 p	0.82 24/10/2022	0.792	0.792 0.858 0.842	0.814 50@0.800	99@0.840			3,454	18	2,810.8	9 4,185.97	0.642	1.245	5020303
27,098,594 0.540		0.07	0.05 21/04/20	022 14/01/202	1	PAPOUTSANIS (CR)	2.39	-1.24 Œ	2.42 24/10/2022	2.39	2.36 2.42 2.39	2.399 190@2.32	269@2.40			12,486	58	29,959.1	2 64,765.64	2.27	2.99	4520102
7,070,400 0.930	0.1013	0.1081	0.3242 17/06/20	022 06/05/201	6	PETROPOULOS PETROS (CR)	5.34	1.14 p	5.28 24/10/2022	5.3	5.26 5.38 5.34	5.318 1000@5.28	470@5.36			10,312	65	54,838.6	4 37,755.94	4.72	8.5	5020601
22,075,665 0.330	0.02	0.05	0.1 21/06/20	022 23/11/202	1	PLAISIO COMPUTERS SA (CR)	3	1.70 p	2.95 24/10/2022	2.98	2.95 3.02 3	2.979 20@2.94	897@2.99			5,241	41	15,611.5	8 66,227.00	2.81	4.17	4040101
21,912,599 0.300			11/04/20	011 23/02/200	7	REVOIL (CR)	1.3	1.96 p	1.275 24/10/2022	1.3	1.27 1.315 1.3	1.281 340@1.27	570@1.30			10,215	49	13,088.1	3 28,486.38	1.03	1.39	6010102
13,582,223 1.35			24/06/20	008 02/02/201	6	SIDMA STEEL (CR)	1.975	-0.75 Œ	1.99 24/10/2022	2	1.945 2.01 1.975	1.987 100@1.95	909@1.98			3,081	25	6,121.6	6 26,824.89	1.755	3.14	5510201
40,693,350 5.00			03/07/20	006 26/05/201	5	TECHNICAL OLYMPIC SA (CR)	1.765	1.15 p	1.745 24/10/2022	1.77	1.73 1.78 1.765	1.758 100@1.74	88@1.76			8,932	33	15,702.4	8 71,823.76	1.398	2.03	4020201
3,048,000 0.300			06/07/20	007 01/06/202	1	TZIRAKIAN PROFIL (CR)	1.93		1.93 24/10/2022	1.95	1.9 1.95 1.93	1.917 100@1.86	1450@1.93	2.09	2021	1,876	25	3,597.1	5 5,882.64	1.82	3.18	5510201
10,203,575 0.730			16/07/20	007 18/10/199	9	FIERATEX SA (CR)	0.443	-0.89 Œ	0.447 24/10/2022	0.447	0.443 0.447 0.443	0.443 500@0.410	760@0.443	5.22	2021	277	7	122.8	2 4,520.18	0.412	0.726	5510102
Main Market - L	ow L	iquid	ity Class																			
215,805,843 0.300		0.05	30/12/20	29/12/201	0	ATTICA HOLDINGS (CR)	0.9	-3.23 Œ	0.93 24/10/2022	0.948	0.894 0.948 0.9	0.911 1033@0.900	500@0.918			88,733	87	80,827.1	8 194,225.26	0.804	1.22	4050101
11,795,024 0.540	0.0632	0.087	0.136 04/07/20	022 30/08/201	9	FLEXOPACK SA (CR)	6.4		6.4 24/10/2022			576@6.40	70@6.80					-	- 75,488.15	5.7	7.2	5020303
10,500,000 4.00	0.36	0.37	0.29 31/05/20	02/08/201	6	INTERCONTINENTAL (CR)	6.45		6.45 24/10/2022			100@6.15	100@6.45					-	- 67,725.00	6.25	7.25	3510200
17,120,280 0.940	0.07	0.06	0.06 27/06/20	022 02/08/201	9	LOULIS FOOD (CR)	2.29		2.29 24/10/2022	2.3	2.29 2.3 2.29	2.291 500@2.15	343@2.29			115	4	263.5	39,205.44	1.96	2.7	4510202
10,500,000 0.950			24/06/20	008 22/07/202	2	MEVACO SA (CR)	2.66	-2.92 Œ	2.74 24/10/2022	2.74	2.64 2.76 2.66	2.675 3@2.66	1125@2.68	14.41	2021	4,642	40	12,415.2	2 27,930.00	1.89	2.86	5510201
151,532,467 0.500		0.01	0.02 22/07/20	022 10/06/202	0	TRASTOR REAL EST. INV. CO.(CR)	1.05		1.05 24/10/2022	1.05	1.05 1.05 1.05	1.05 3164@1.05				583	1	612.1	5 159,109.09	0.875	1.35	3510200
15,300,000 0.300			30/07/20	009 13/12/199	9	ATTICA PUBLICATIONS SA (CR)	0.428	¬	0.428 24/10/2022			500@0.400	30@0.400					-	- 6,548.40	0.38	0.474	4030103
23,986,500 1.05			26/06/20	009 15/03/200	0	BIOKARPET S.A.(CR)	1.65	¬	1.65 24/10/2022	1.58	1.58 1.58 1.58	1.58 200@1.56	140@1.58			60	2	94.8	39,577.73	1.31	1.88	5010103
6,325,000 0.600	0.095		0.19 04/07/20	022 17/02/201	4	VOYATZOGLOU (CR)	2.06	¬	2.06 24/10/2022	2.06	2.06 2.06 2.06	2.06	200@2.06			100	1	206.0	13,029.50	1.78	2.36	5020501
15,000,000 0.300			06/07/20	007 18/07/200	0	DAIOS PLASTICS SA (CR)	3.12	3.31 p	3.02 24/10/2022	3.12	3.12 3.12 3.12	3.12 600@3.00	50@3.12			100	2	312.0	46,800.00	2.82	3.34	5020301
13,673,200 0.880			18/07/20	008 26/07/200	1	EVROFARMA SA (CR)	0.71	-0.28 Œ	0.712 24/10/2022	0.71	0.71 0.71 0.71	0.71 790@0.692	845@0.718			1,000	2	710.0	9,707.97	0.598	0.98	4510202
3,307,500 0.210			11/08/20	010 30/11/202	1	ELVE SA (CR)	5.3	1.92 p	5.2 24/10/2022	5.2	4.98 5.3 5.3	5.105 100@5.00	1@5.30			142	5	724.9	17,529.75	4.02	6.25	4020402
23,828,130 0.500			0.0737 18/07/20	022 17/02/200	9	ELINOIL S.A. (CR)	1.725		1.725 24/10/2022	1.68	1.67 1.725 1.725	1.682 380@1.66	140@1.73			2,110	18	3,548.1	0 41,103.52	1.5	1.98	6010102
86,735,980 0.310			06/07/20	009 18/08/202	2	ATHENS MEDICAL CENTER SA (CR)	1.345	-0.74 Œ	1.355 24/10/2022	1.32	1.295 1.345 1.345	1.305 10@1.31	450@1.35			3,330	17	4,346.5	5 116,659.89	1.265	1.95	2010102
2,566,836 0.440			0.016 15/07/20	022 09/01/200	7	INTERWOOD-XYLEMPORIA (PR)	0.21		0.21 24/10/2022			1000@0.193	101@0.220					-	- 7,483.84	0.192	0.318	5010102
2,760,000 11.83	9.4	9.4	11 14/06/20	022 16/07/199	0	KARELIA (CR)	266	¬	266 24/10/2022	270	270 270 270	270 6@266.00	61@270.00			1	1	270.0	734,160.00	248	296	4510301
6,700,000 0.800	0.191	0.179	0.047 24/08/20	022 29/05/201	4	MILLS KEPENOS (CR)	2.28		2.28 24/10/2022			321@2.28	192@2.48	23.04	2021			-	- 15,276.00	2.02	3.26	4510202
11,510,102 0.890			24/06/20	005 06/10/199	9	NAFPAKTOS TEXTILE (CR)	0.952	¬	0.952 24/10/2022			250@0.928	45@0.990						- 10,957.62	0.805	1.37	5510102
18,017,472 0.360			09/09/20	022 28/08/201	7	KTIMA KOSTAS LAZARIDIS SA (CR)	1.47	0.69 p	1.46 24/10/2022	1.46	1.46 1.47 1.47	1.465 350@1.46	700@1.47			650	2	952.0	26,485.68	1.43	1.95	4510101
6,200,000 0.500			22/06/20	010 01/11/199	5	MINERVA KNITWEAR (CR)	0.434	7	0.434 24/10/2022	0.44	0.44 0.454 0.454	0.44 1320@0.404	366@0.454			164	3	72.1	7 2,690.80	0.378	0.765	4020402

Hellenic Exchanges – Athens Stock Exchange S.A. Market Analysis & Communication Unit

Section 2, 3/5

Year: 143 Trading Day No: 202

Tuesday, 25 October, 2022

Number of Outstanding Securities Nominal Value		dends [2020	Date of La 2021 Dividend [2]	ast Coupor Right	Note	Shares	Closing price	% change	Previous closing price/date	Open price		Price Last Av max price pri		Last Ask [7]	P/E after tax	Year	Volume Tra	ades Tra \	nsactions /alue[8]	Company Mk Value (thou. €		ow Yea higi	
21,364,000 1.12			29/07/201	19 10/08/20	005	LAMPSA HOTEL SA (CR)	20.6	7	20.6 24/10/2022				100@20.60	100@21.60						440,098.40	19	22	4050102
5,939,268 0.620			10/07/200	03/01/20	002	LANAKAM SA (CR)	0.77	$10.00\mathbf{p}$	0.7 24/10/2022	0.7	0.7	0.77 0.77	0.756 127@0.770				6,927	27	5,234.23	3 4,573.24	0.66	1.2	4040102
9,819,370 0.500			14/08/200	07 09/01/20	004	MATHIOS REFRACTORY SA (CR)	0.68	7	0.68 24/10/2022				850@0.675	1200@0.695						6,677.17	0.47	0.84	5510100
43,200,000 1.00			0.0824 07/09/202	22 14/06/20)22	MPLE KEDROS (CR)	2.15	$0.47\mathbf{p}$	2.14 24/10/2022	2.13	2.13	2.15 2.15	2.132 105@2.14	8900@2.15			12,512	12	26,675.59	92,880.00	1.95	2.258	3510200
8,321,682 0.670			17/08/200	07 23/11/19	999	N. LEVENTERIS (CR)	0.24	7.14 p	0.224 24/10/2022	0.224	0.224	0.24 0.24	0.233 33@0.240			2021	2,167	7	504.08	2,541.66	0.204	0.4	5020201
2,160,524 0.670			03/12/201	18 23/11/19	999	N. LEVENTERIS (PR)	0.252	7	0.252 24/10/2022	0.228	0.228	0.228 0.228	0.228 459@0.252	330@0.270		2021	41	1	9.35	2,541.66	0.228	0.348	5020201
6,340,000 0.600	0.06	0.134	0.17 10/12/202	21 05/01/20)22	NAKAS MUSIC	2.34	9.35 p	2.14 24/10/2022	2	2	2.34 2.34	2.304 200@2.02	348@2.34			1,125	7	2,592.30	14,835.60	1.81	2.48	4040103
10,080,000 3.00	1.17	1.42	1.5 27/04/202	22 27/08/20	001	TPA SA (CR)	23.2		23.2 24/10/2022	23.2	23	23.5 23.2	23.22 11@23.20	76@23.50	11.64	2020	252	9	5,851.40	233,856.00	22.8	28.7	5020606
27,379,200 0.980	0.3654		03/07/202	20 29/08/20)22	CRETE PLASTICS SA (CR)	14.3	7	14.3 24/10/2022				517@14.40	366@15.00						391,522.56	13.4	19.9	5020301
255,494,534 2.71	0.613	0.352	0.279 09/06/202	22 30/09/20	021	PRODEA (CR)	8.7		8.7 24/10/2022					23@8.40						- 2,222,802.45	7.5	9.45	3510200
4,181,450 0.500			21/08/200	00 05/03/20	002	FLOUR MILLS SARANTOPOULOS SA	A 1.25		1.25 24/10/2022					69@1.25						5,226.81	0.99	1.69	4510202
8,340,750 1.16			25/06/200	09 17/09/20	018	HAIDEMENOS SA (CR)	0.52	¬	0.52 24/10/2022	0.54	0.54	0.54 0.54	0.54 975@0.482	200@0.535	19.26	2021	200	1	108.00	4,337.19	0.35	0.715	5020503
Exchange Trac	ded Fu	nds 	(ETFs)	15/06/20	016	ALPHA ETF FTSE Athex Large Cap	20.95		20.95 24/10/2022				21@18.50	19@21.45							18.15	23.98	1200
Surveillance						· ·																	
356,314,416 0.060			07/07/201	10 21/09/20)17 5160	FRIGOGLASS SA (CR)	0.088	-2.76 Œ	0.0905 24/10/2022	0.0895	0.088	0.0895 0.088	0.08929999@0.088	7500@0.089			276,500	49	24,607.18	31,355.67	0.0845	0.192	5020400
17,027,010 0.300			20/08/200	07 26/07/20)22 4912	LAVIPHARM SA (CR)	0.53	¬	0.53 24/10/2022	0.5	0.5	0.53 0.53	0.513 1000@0.505	2000@0.520			4,567	9	2,343.50	9,024.32	0.444	2.22	2010301
65,326,268 0.530			04/07/200	07 19/07/20	006 4750	SATO SA (CR)	0.025	7	0.025 24/10/2022	0.02	0.02	0.03 0.03	0.025 9760@0.020	31075@0.030			10,740	5	269.80	1,633.16	0.016	0.08	4020201
13,191,620 0.620			04/08/201	10 09/09/20	002 5232	YALCO - CONSTANTINOU (CR)	0.29	¬	0.29 24/10/2022	0.232	0.232	0.232 0.232	0.232	7418@0.232			250	2	58.00	3,825.57	0.1	0.33	4020202
13,000,000 1.00			01/08/200	07/04/20	000 5093	AKRITAS SA (CR)	0.44	7	0.44 24/10/2022	0.412	0.412	0.412 0.412	0.412 1000@0.410	10@0.450			50	4	20.60	5,720.00	0.352	0.67	5010103
221,519,681 0.300			02/07/200	08 28/02/20)11 4957	ANEK LINES SA (CR)	0.093	7	0.093 24/10/2022	0.093	0.093 (0.0945 0.0945	0.093 5000@0.092	13831@0.095			10,500	4	976.63	20,935.63	0.051 0	0.0985	4050101
312,163 0.300			02/07/200	08 28/02/20)11 4959	ANEK LINES SA (PR, issue '90)	0.072	7	0.072 24/10/2022				3000@0.086							20,935.63	0.058	0.086	4050101
2,969,713 0.300			02/07/200	08 28/02/20)11 4958	ANEK LINES SA (PR, issue '96)	0.105	7	0.105 24/10/2022				1000@0.084	1194@0.105						20,935.63	0.08	0.108	4050101
6,330,002 0.300			25/06/200	02 15/03/20)19 5162	VARVARESSOS (CR)	0.22	¬	0.22 24/10/2022	0.176	0.176	0.176 0.176	0.177 997@0.176	3@0.220		2021	3	1	0.53	1,392.60	0.148	0.464	5510102
17,579,754 4.16			18/08/200	06 02/08/20	010	BIOTER SA (CR)	0.298	¬	0.298 24/10/2022	0.298	0.298	0.298 0.298	0.298 2000@0.242	197@0.296			1,000	4	298.00	5,238.77	0.224	0.59	5010101
4,968,600 0.050			01/07/199	98 14/12/19	998 5245	VIS SA (CR)	0.8	¬	0.8 24/10/2022				500@0.700	500@0.960		2021				3,974.88	0.66	1.05	5020303
3,961,300 1.28			29/06/200	03/08/20	000 5248	DUROS SA (CR)	0.254	¬	0.254 24/10/2022					10@0.250		2021				1,006.17	0.172	0.398	4020402
51,754,364 0.300			23/12/200	3 24/01/20	007 5197	SELECTED TEXT. IND. ASSOC (CR)	0.131	9.17 p	0.12 24/10/2022	0.115	0.115	0.133 0.128	0.131 199@0.128	4349@0.129			3,012	7	394.63	6,779.82	0.11	0.282	5510102
371,337,000 0.300			30/05/201	13 01/07/20)22	INTRALOT (CR)	0.6	-2.44 Œ	0.615 24/10/2022	0.61	0.6	0.61 0.6	0.60243500@0.600	22220@0.610			124,635	42	75,080.01	222,802.20	0.438	0.755	4050102
7,125,216 0.650			01/07/200	05 14/12/19	999 4955	KRE.KA SA (CR)	0.228		0.228 24/10/2022				1700@0.184	4000@0.224		2021				1,624.55	0.09	0.304	4510201
15,842,391 1.51			15/07/200	09 12/05/20	000 5141	BITROS HOLDING SA (CR)	0.52	¬	0.52 24/10/2022				500@0.416	100@0.500						8,238.04	0.402	0.75	5510201
24,319,250 0.300			09/07/200	02 04/07/20	007 5165	PROODEFTIKH SA (CR)	0.45	¬	0.45 24/10/2022	0.456	0.45	0.456 0.45	0.454 500@0.440	2490@0.450			20,230	17	9,176.08	3 10,943.66	0.24	0.505	5010101
28,438,268 0.070			21/08/200	06 24/11/19	999 5253	SPIROY AGRICULTURE SA (CR)	0.17	¬	0.17 24/10/2022	0.17	0.17	0.17 0.17	0.17 2000@0.150	1500@0.170			500	1	85.00	4,834.51	0.129	0.256	4510201
766,000 1.00			01/07/200	04 11/12/20)12 5193	TRIA ALFA SA (CR)	8.4	¬	8.4 24/10/2022					209@6.80	65.33	2021				7,238.00	7.6	9.9	5510102
245,000 1.00			19/07/201	10 11/12/20)12 5194	TRIA ALFA SA (PR)	3.28	7	3.28 24/10/2022				9@2.64	240@3.70	25.51	2021				7,238.00	2.5	6.7	5510102
Suspension St	tatus																						
5,867,311 0.300			11/08/201	10 28/04/20	017 5243	DIONIC (CR)	0.11	7	0.11 30/06/2020											645.40	0.11	0.11	5020501

Hellenic Exchanges – Athens Stock Exchange S.A. Market Analysis & Communication Unit

Section 2, 4/5

Daily Official List

Year: 143 Trading Day No: 202

Society 2: Applytic Figures of Shares Transportions

Tuesday: 25 October 2022

Section 2: Analytic Figures of Shares Transactions					Tuesday, 25 October, 2022
Number of Nominal Dividends [1] Date of Last Coupon	Closing	Previous closing Open Price Price Last Avg Last Bid	Last Ask [7] P/E	Trades Transactions	Company Mkt Year low Year Sector

Number of Outstanding Securities Nominal Value	vidends [1] 2020 20	Date of Last Coupon Dividend [2] Right	Note Shares	Closing price	% change	Previous closing price/date	Open price	Price L max p	ast Avg price price	Last E	id Last Asi ']	 P/E ofter tax Year	Volume	Trades	Transactions Value[8]	Company Value (the			ear Sector[gh 4]
66,948,210 0.300	 	22/09/2015 22/09/20	15 5179 FOLLI FOLLIE (CR)	4.8	7	4.8 24/05/2018		 			***	 				321,351	.41 4	1.8 4.8	40401030
12,417,000 0.310	 	27/08/2019 28/08/20	17 5233 MLS MULTIMEDIA SA (CF	2) 0.57		0.57 12/05/2020		 				 				7,077	.69 0.	57 0.57	10101015
33,301,715 0.320	 	27/06/2003 08/07/200	09 5241 AEGEK (CR)	0.035		0.035 25/06/2020		 				 	-			1,165	.56 0.0	35 0.035	50101010
4,737,503 0.320	 	22/06/2005 22/09/20	15 5115 VARANGIS AVEPE S.A. (0	CR) 0.11		0.11 02/03/2022		 				 	-			521	.13 0.	11 0.11	40202015
1,001,643 0.040	 	23/05/2005 17/08/202	22 5206 G.E. DIMITRIOU (CR)	0.0125	7	0.0125 30/04/2019		 				 				12	.52 0.01	25 0.9625	40202020
7,085,888 1.59	 	02/07/1996 06/09/20	10 5216 ELVIEMEK (CR)	2.6	¬	2.6 30/09/2019		 				 	-			18,423	.31 2	2.6 2.6	35101010
25,179,640 0.600	 	08/08/1994 19/09/20	00 5191 J.BOUTARIS & SON (CR)	0.026	7	0.026 01/10/2018		 				 	-			742	.45 0.0	26 0.026	45101015
1,540,000 0.600	 	08/08/1994 19/09/20	00 5192 J.BOUTARIS & SON (PR)	0.057		0.057 01/10/2018		 				 				742	.45 0.0	57 0.057	45101015
7,734,375 1.00	 	09/07/2007 07/01/20	11 5266 LIVANIS SA (CR)	0.185	¬	0.185 03/05/2022		 				 	-			1,430	.86 0.1	36 0.2	40301030

Daily Official List Year: 143 Trading Day No: 202 Section 2: Shares' Notes Tuesday, 25 October, 2022

Section	Z. 3I	nales notes	Tuesday, 25 October, 2022
Share	s' N	Notes	
Code		Note text	
()	-	Adjusted dividends.	
*	-	Last adjusted closing price.	
[1]	-	Net dividends.	
[2]	-	The "Date of Last Coupon" for New listings refers to the date company's stocks started to trade in Athex	
[3]	-	The Company Market Value is refered to the number of outstanding shares	
[4]	-	Sectors codification can be found in Appendix A	
[5]	-	The Market Value refers to the total number of shares listed (including their several classes) in the exchange by the company.	
[6]	-	P/E greater than 100	
[7]	-	Last view of the Order Book before the end of the trading session	
[8]	-	All Blocks Methods' Transactions Value are included.	
4750	_	Transfer to the Under Surveillance Category from 8/4/2011.	
4912	-	Transfer to the Surveillance Category as of 31/7/2012.	
4955	-	Transfer to the Surveillance Category as from 5/4/2013.	
4957	-	Transfer to the Surveillance Category as from 5/4/2013.	
4958	-	Transfer to the Surveillance Category as from 5/4/2013.	
4959	-	Transfer to the Surveillance Category as from 5/4/2013.	
5093	-	Transfer to the Surveillance Category as of 8/4/2015.	
5115	-	Transfer to the Surveillance Category as of 15/04/2016.	
5141	-	Transfer to the Surveillance Category as of 10/05/2017.	
5160	-	Transfer to the Surveillance Category as of 15/04/2016.	
5162	-	Transfer to the Under Supervision Category as of 21/12/2009.	
5165	-	Transfer to the Surveillance Category as of 15/02/2018.	
5179	-	Suspension of trading as of 25/05/2018.	
5191	-	Suspension of trading as of 02/10/2018.	
5192	-	Suspension of trading as of 02/10/2018.	
5193	-	Transfer to the Surveillance Category as of 25/10/2018.	
5194	-	Transfer to the Surveillance Category as of 25/10/2018.	
5197	-	Transfer to the Surveillance Category as of 07/11/2018.	
5206	-	Suspension of trading as of 02/05/2019.	
5216	-	Suspension of trading as of 01/10/2019.	
5232	-	Transfer to the Under Surveillance Category from 08/04/2011.	
5233	-	Suspension of trading as of 13/05/2020.	
5241	-	Suspension of trading as of 26/06/2020.	
5243	-	Suspension of trading as of 01/07/2020.	

5245 Transfer to the Surveillance Category as of 09/07/2020.

5248 Transfer to the Surveillance Category as of 06/09/20116.

Transfer to the Surveillance Category as of 14/5/2021. 5253

5266 Suspension of trading as of 04/05/2022.

Daily Official List				Year: 143 Trading D	ay No: 202
Section 3: Figures of Securities Transactions				Tuesday, 25 Oc	tober, 2022
Securities Blocks Details					
Securities	Block Volume	Price	Block Trade Value	Time of approval	Note
OPAP (CR)	120,033	12.70	1,524,419.10	12:45:34	20
OPAP (CR)	150,000	12.62	1,893,000.00	13:53:01	20

300,000

129,967

50,000

100,000

500,000

1.24

12.62

12.62

6.15

6.10

371,100.00

1,640,183.54

631,000.00

615,000.00

3,050,000.00

13:56:27

14:10:21

14:19:43

14:48:16

16:40:43

20

20

20

20

20

Blocks Notes

9 - Method 6-1 / Special Fees

PIRAEUS FINANCIAL HOLD (CR)

OPAP (CR)

OPAP (CR)

PPC (CR)

PPC (CR)

21 - Other Pre-agreed

^{10 -} Method 6-1 / Special Fees, SDS

^{14 -} Method 6-3 / Settlement, Incomplete Buy and Sell

^{18 -} Method 6-2 / SPOT 1

^{19 -} Method 6-2 / SPOT 2

^{20 -} Method 6-1 and Method 6-1 Same Day Settlement

Daily Official ListYear: 143 Trading Day No: 202Section 3: Figures of Securities TransactionsTuesday, 25 October, 2022

Shares Rights Details

Exercise until Trading until Last Bid Last Ask Transactions Occured Exercise Price Price Closing Trades Rights Volume price date from min Value max

No Rights Transactions.

Daily Official ListYear: 143 Trading Day No: 202Section 3: Figures of Securities TransactionsTuesday, 25 October, 2022

Forced Sales Details

Securities	Category of Security	Transactions Volume	Number of Trades	Transactions Value	Note
IDEAL HOLDINGS (CR)	Stocks	66	1	223.74	3

Forced Sales Notes

- 1 Compulsory Public Forced Sales
- 2 Forced Sales of Fixed Registered Shares
- 3 Forced Sales of Remaining Fractional Shares

Daily Official List						Year: 143 Trading Day No: 202
Section 3: Figures of Securities Transactions						Tuesday, 25 October, 2022
Exchange Traded Funds (ETFs) Characteristics						
Transactions Date (T)	Creation / Redemption	Units (T-1)	New Units Redemption (T-1) Units (T-1)	Units (T) [1]	Fund Assets [2]	Net Unit Dividend Dividend Price per Unit Date

906,928

19,049,580.00

21.0045 0.52 01/07/2022

906,928

ETFs Notes

ALPHA ETF FTSE Athex Large Cap

25/10/2022

5,000

^{[1] -} Units (T) = Units (T-1) + New Units (T-1) - Redemption Units (T-1)

^{[2] -} The Creation / Redemption Units of T-1 are included.

Tuesday, 25 October, 2022

Non Convertible Corporate Bonds - Regulated Market

Num Listed Bonds	Nominal price	Issue price	Today's Rate	Exp. Date	Duration (years)	Note	Common	Coupon Preffered	Tradir Unit	¹⁹ Corporate Bonds	Accrued Int.	Yield.T.Mat	Price min	Price max	Closing price		us closing ce/date	Volume	Transactions Value	Last of Price	rder Buy / Sell	Date	ear min	Year max
100,000	1,000.00	1,000.00	2.95	11/02/2027	5		2		1	SAFE BULKERS PARTICIPATIONS PLC (Non Convertible)	6.3097	5.0840				92.0000	18/10/2022		***	92.300	0 B	25/10/2022	88.9211	100.0000
320,000	1,000.00	1,000.00	3.40	21/07/2027	7		5		1	LAMDA DEVELOPMENT S.A. (Non Convertible)	9.2556	4.3240	94.1000	95.0000	94.9800	94.9930	24/10/2022	37,000	35,242.56	92.050	0 B	25/10/2022	86.1000	102.0000
200,000	1,000.00	1,000.00	2.10	27/10/2027	7		4		1	O.P.A.P. S.A. (Non Convertible)		3.7770	90.8000	93.0000	92.1725	91.6530	24/10/2022	206,000	189,875.25	91.251	1 B	25/10/2022	90.0200	101.7500
200,000	1,000.00	1,000.00	1.90	23/03/2028	7		4		1	MOTOR OIL CORINTH REFINERIES SA (Non Convertible)	1.7944	4.4130	88.2999	88.3000	88.3000	88.3460	24/10/2022	9,000	7,963.15	88.000	0 B	25/10/2022	87.9042	99.2000
100,000	1,000.00	1,000.00	2.70	25/05/2026	5		3		1	COSTAMARE PARTICIPATIONS PLC (Non Convertible)	11.6250	4.5440	93.0000	94.0000	93.7000	94.3570	24/10/2022	145,000	137,404.13	93.250	0 B	25/10/2022	93.1800	102.0000
300,000	1,000.00	1,000.00	2.30	20/07/2028	7		3		1	PRODEA REIC S.A.(Non Convertible)	6.3250	5.2900	86.0000	86.0000	86.0000	85.4950	24/10/2022	2,000	1,732.65	85.600	0 B	25/10/2022	85.0000	98.1000
150,000	1,000.00	1,000.00	2.65	22/10/2026	5		3		1	CPLP SHIPPING HOLDINGS PLC (Non Convertible)	0.2208	4.5750	93.0000	93.0000	93.0000	93.3000	24/10/2022	223,000	208,544.25	92.550	0 B	25/10/2022	91.3019	100.0000
250,000	1,000.00	1,000.00	2.45	16/11/2028	7		2		1	ELVALHALCOR S.A. (Non Convertible)	11.1611	4.8720	87.9997	88.2500	87.9997	88.0000	24/10/2022	24,000	21,426.95	88.000	0 S	25/10/2022	86.8500	100.2900
500,000	1,000.00	1,000.00	2.75	03/07/2027	7		5		1	GEK TERNA S.A. (Non Convertible)	8.7847	5.3650	88.2000	88.9800	88.7821	88.4390	24/10/2022	52,000	46,623.50	88.450	0 B	25/10/2022	87.2500	99.0000
300,000	1,000.00	1,000.00	2.30	14/12/2028	7		2		1	GEK TERNA S.A. (Non Convertible)	8.6250	4.6960	88.0000	88.0000	88.0000	86.9110	24/10/2022	1,000	888.63	86.800	0 B	25/10/2022	83.7990	100.0000
175,000	1,000.00	1,000.00	3.40	26/07/2024	5		7		1	ATTICA HOLDINGS S.A. (Non Convertible)	8.7833	4.9840	96.5000	96.5000	96.5000	97.1170	24/10/2022	100,000	97,378.33	96.300	0 B	25/10/2022	93.2476	99.4500
230,000	1,000.00	1,000.00	4.70	12/07/2029	7		1		1	LAMDA DEVELOPMENT S.A. (Non convertible)	13.9694	4.4680	100.8600	100.9000	100.8903	100.8660	24/10/2022	33,000	33,754.79	100.500	00 B	25/10/2022	99.5620	102.9190
100,000	1,000.00	1,000.00	4.40	26/07/2029	7		1		1	CPLP SHIPPING HOLDINGS PLC (Non Convertible)	11.3667	5.1010	96.0000	97.0815	96.1546	97.0820	24/10/2022	98,000	95,818.45	95.950	0 B	25/10/2022	96.1546	101.0000
200,000	1,000.00	1,000.00	3.60	12/03/2026	7		8		1	AEGEAN AIRLINES S.A. (Non Convertible)	4.5000	4.4870				95.6000	24/10/2022			94.500	0 B	25/10/2022	93.8900	101.3000
150,000	1,000.00	1,000.00	2.60	22/10/2026	7		7		1	TERNA ENERGY FINANCE S.A. (Non Convertible)	0.2167	4.3990	92.6000	93.0000	92.6171	92.7620	24/10/2022	238,000	220,480.37	92.000	0 B	25/10/2022	91.9999	99.9900
100,000	1,000.00	1,000.00	2.80	25/01/2027	5		2		1	PREMIA S.A. (Non Convertible)	7.3111	6.2910	87.7002	87.7002	87.7002	88.0000	21/10/2022	5,000	4,421.57	87.700	0 B	25/10/2022	86.6690	99.5000
120,000	1,000.00	1,000.00	3.95	04/04/2025	7		10		1	GEK TERNA S.A. (Non Convertible)	2.5236	4.0480	98.0000	98.4010	98.1146	99.4000	21/10/2022	7,000	6,885.69	98.400	0 B	25/10/2022	98.0000	103.2000
90,000	1,000.00	1,000.00	3.00	11/05/2023	5		9		1	CORAL A.E. (Non Convertible)	14.0833	3.1300				99.7000	24/10/2022			99.900	0 B	25/10/2022	99.0001	102.0000

Corporate Bonds Notes

Transactions Volume = (Pieces) * (Nominal Price). Transactions Value = (Pieces) * (Nominal Price) * (price %) + (Accrued interest). The price of a Bond is stated as a percentage (%) of Bond's Nominal Price.

Nominal Price in Euros (€), except if it is noted differently.

Hellenic Exchanges – Athens Stock Exchange S.A. Market Analysis & Communication Unit Section 5, 1/2

Daily Official List Year: 143 Trading Day No: 202

Section 5: Bonds traded in Fixed Income Assets Market

Tuesday, 25 October, 2022

Non Convertible Corporate Bonds - Regulated Market

Num Listed Bonds	Nominal price	Issue price	Today's Rate	Exp. Date	Duration (years)	Note		upon Preffered	Tradii Uni	¹⁹ Corporate Bonds	Accrued Yield.T.Mat Int.	Price min	Price max	Closing price	Previous closing price/date	Volume	Transactions Value	Last ord	der Buy / Sell	Date	ear min	Year max
20,148	1,000.00	1,000.00	4.95	26/06/2023	5		9		1	B&F COMM. & GARM. INDUS. S.A. (Non Convertible)	16.7750 4.0660	100.0000	100.0000	100.0000	100.0000 18/10/2022	3,000	3,050.33	99.1000	В	25/10/2022	97.5905	102.0000
120,000	1,000.00	1,000.00	2.65	06/12/2028	7		2		1	NOVAL PROPERTY REIC (Non Convertible)	10.5264 5.3380	86.8800	87.0000	86.8800	86.9600 24/10/2022	19,000	16,709.60	86.0000	В	25/10/2022	86.1000	100.0000

Corporate Bonds Notes

Transactions Volume = (Pieces) * (Nominal Price). Transactions Value = (Pieces) * (Nominal Price) * (price %) + (Accrued interest).

The price of a Bond is stated as a percentage (%) of Bond's Nominal Price.

Nominal Price in Euros (€), except if it is noted differently.

Hellenic Exchanges – Athens Stock Exchange S.A. Market Analysis & Communication Unit

Government Bonds

Number Listed Bonds	Nominal price	Today's Rate	Accrued Interest Calc	Exp. Date [1]	Duration (years)	Note	Coupons C Date	Curr. coupon value	Tradin Unit	Government Bonds	Price mir			is closing e/date	Volume	Transactions Value	Price	Last orde Buy / Sell	
4,500,000	1,000.00	1.88	Actual/Actual	04/02/2035	15		04/02	1.88	1	GGB-FXD-040235-15Y-1.875-1.000		 							
2,500,000	1,000.00	3.45	Actual/Actual	02/04/2024	5		02/04	3.45	1	GGB-FXD-020424-05Y-3.450-1.000		 							
6,000,000	1,000.00	0.75	Actual/Actual	18/06/2031	10		18/06	0.75	1	GGB-FXD-180631-10Y-0.750-1.000		 				***			
4,355,990,324	1.00	3.50	Actual/Actual	30/01/2023	5		01/02 - 31/01	3.50	1	GGB-FXD-300123-05Y-3.500-1.00		 	94.5720	13/07/2018			1.0000	В	28/11/2018
5,962,747,327	1.00	3.75	Actual/Actual	30/01/2028	10		/02 - 01/02 - 31/	3.75	1	GGB-FXD-300128-10Y-3.750-1.00		 	85.4610	13/07/2018		***	1.0000	В	28/11/2018
7,067,309,386	1.00	3.90	Actual/Actual	30/01/2033	15		/02 - 01/02 - 31/	3.90	1	GGB-FXD-300133-15Y-3.900-1.00		 	78.6730	13/07/2018			1.0000	В	28/11/2018
5,472,848,349	1.00	4.00	Actual/Actual	30/01/2037	19		/02 - 01/02 - 31/	4.00	1	GGB-FXD-300137-19Y-4.000-1.00		 	77.0370	13/07/2018		***	1.0000	В	28/11/2018
5,276,770,669	1.00	4.20	Actual/Actual	30/01/2042	24		/02 - 01/02 - 31/	4.20	1	GGB-FXD-300142-24Y-4.200-1.00		 	77.7640	13/07/2018			1.0000	В	28/11/2018
119,550,565	1.00	4.30	Actual/Actual	24/02/2023	11		24/02	4.30	1	GGB-FXD-240223-11Y-2.000-1.00		 	10.0000	22/06/2015			10.0000	В	11/07/2019
48,794,718	1.00	4.30	Actual/Actual	24/02/2024	12		24/02	4.30	1	GGB-FXD-240224-12Y-2.000-1.00		 	10.0000	22/06/2015					
40,248,141	1.00	4.30	Actual/Actual	24/02/2025	13		24/02	4.30	1	GGB-FXD-240225-13Y-2.000-1.00		 	10.0000	22/06/2015					
59,586,043	1.00	4.30	Actual/Actual	24/02/2026	14		24/02	4.30	1	GGB-FXD-240226-14Y-2.000-1.00		 	10.0000	22/06/2015					
41,118,344	1.00	4.30	Actual/Actual	24/02/2027	15		24/02	4.30	1	GGB-FXD-240227-15Y-2.000-1.00		 	10.0000	22/06/2015		***			
45,137,734	1.00	4.30	Actual/Actual	24/02/2028	16		24/02	4.30	1	GGB-FXD-240228-16Y-2.000-1.00		 	10.0000	22/06/2015					
61,768,888	1.00	4.30	Actual/Actual	24/02/2029	17		24/02	4.30	1	GGB-FXD-240229-17Y-2.000-1.00		 	10.0000	22/06/2015					
54,567,744	1.00	4.30	Actual/Actual	24/02/2030	18		24/02	4.30	1	GGB-FXD-240230-18Y-2.000-1.00		 	10.0000	22/06/2015					
37,541,515	1.00	4.30	Actual/Actual	24/02/2031	19		24/02	4.30	1	GGB-FXD-240231-19Y-2.000-1.00		 	10.0000	22/06/2015					
37,558,317	1.00	4.30	Actual/Actual	24/02/2032	20		24/02	4.30	1	GGB-FXD-240232-20Y-2.000-1.00		 	10.0000	22/06/2015					
37,473,732	1.00	4.30	Actual/Actual	24/02/2033	21		24/02	4.30	1	GGB-FXD-240233-21Y-2.000-1.00		 	10.0000	22/06/2015					
33,888,293	1.00	4.30	Actual/Actual	24/02/2034	22		24/02	4.30	1	GGB-FXD-240234-22Y-2.000-1.00		 	10.0000	22/06/2015					
35,177,800	1.00	4.30	Actual/Actual	24/02/2035	23		24/02	4.30	1	GGB-FXD-240235-23Y-2.000-1.00		 	10.0000	22/06/2015					
35,547,268	1.00	4.30	Actual/Actual	24/02/2036	24		24/02	4.30	1	GGB-FXD-240236-24Y-2.000-1.00		 	10.0000	22/06/2015					
40,246,306	1.00	4.30	Actual/Actual	24/02/2037	25		24/02	4.30	1	GGB-FXD-240237-25Y-2.000-1.00		 	10.0000	22/06/2015		***			
37,643,952	1.00	4.30	Actual/Actual	24/02/2038	26		24/02	4.30	1	GGB-FXD-240238-26Y-2.000-1.00		 	10.0000	22/06/2015					
36,977,100	1.00	4.30	Actual/Actual	24/02/2039	27		24/02	4.30	1	GGB-FXD-240239-27Y-2.000-1.00		 	10.0000	22/06/2015					
41,615,000	1.00	4.30	Actual/Actual	24/02/2040	28		24/02	4.30	1	GGB-FXD-240240-28Y-2.000-1.00		 	10.0000	22/06/2015					
42,227,208	1.00	4.30	Actual/Actual	24/02/2041	29		24/02	4.30	1	GGB-FXD-240241-29Y-2.000-1.00		 	10.0000	22/06/2015					
68,288,487	1.00	4.30	Actual/Actual	24/02/2042	30		24/02	4.30	1	GGB-FXD-240242-30Y-2.000-1.00		 	10.0000	22/06/2015					
4,000,000	1,000.00	3.88	Actual/Actual	12/03/2029	10		12/03	3.88	1	GGB-FXD-120329-10Y-3.875-1.000		 					100.0000	В	15/10/2019
4,500,000	1,000.00	0.00	Actual/Actual	12/02/2026	5		12/02	0.00	1	GGB-FXD-120226-05Y-0.000-1.000		 							
3,000,000	1,000.00	3.38	Actual/Actual	15/02/2025	7		15/02	3.38	1	GGB-FXD-150225-07Y-3.375-1.000		 							
250,250	1,000.00	2.90	Actual/Actual	20/03/2023	4		20/03	2.90	1	GGB-FXD-200323-04Y-2.900-1.000		 							
964,000	1,000.00	3.25	Actual/Actual	20/03/2025	6		20/03	3.25	1	GGB-FXD-200325-06Y-3.250-1.000		 							
2,100,000	1,000.00	3.55	Actual/Actual	20/03/2026	7		20/03	3.55	1	GGB-FXD-200326-07Y-3.550-1.000		 							

Government Bonds Notes

Transactions Volume = (Pieces) * (Nominal Price). Transactions Value = (Pieces) * (Nominal Price) * (price %) + (Accrued interest).

The Value of current coupon for the issues with NV 0.01 euro refers to NV 100 euros

FLR: Floating Interest Rate.

[1] - The Expiration Date of the interest bearing period and the Date for coupon payment.

Hellenic Exchanges – Athens Stock Exchange S.A.

Section 5, 1/2

Daily Official List

Section 5: Bonds traded in Fixed Income Assets Market

Tuesday, 25 October, 2022

Year: 143 Trading Day No: 202

Government Bonds

Number Listed Bonds	Nominal price	Today's Rate	Accrued Interest Calc	Exp. Date [1]	Duration (years)	Note	Coupons Date	Curr. coupon value	Tradin Unit	Government Bonds	Price min	rice (Closing price	Previous price/	Volume	Transactions Value	Price	Last order Buy / Sell	
40,00	0 1,000.00	2.18 FLR	Actual/360	16/09/2023	1		16/03 - 16/09		1	GGB-FLT-160923-01Y-2.178-1.000		 			 				
5,500,00	0 1,000.00	1.50	Actual/Actual	18/06/2030	10		18/06	1.50	1	GGB-FXD-180630-10Y-1.500-1.000		 			 				
5,364,25	0 1,000.00	3.25	Actual/Actual	20/03/2050	30		20/03	3.25	1	GGB-FXD-200350-30Y-3.250-1.000		 			 				
3,924,36	1 1,000.00	2.00	Actual/Actual	22/04/2027	7		22/04	2.00	1	GGB-FXD-220427-07Y-2.000-1.000					 		99.9000	В	22/04/2020
2,500,00	0 1,000.00	1.88	Actual/Actual	23/07/2026	7		23/07	1.88	1	GGB-FXD-230726-07Y-1.875-1.000		 			 				
3,500,00	0 1,000.00	1.88	Actual/Actual	24/01/2052	30		24/01	1.88	1	GGB-FXD-240152-30Y-1.875-1.000					 				
3,500,00	0 1,000.00	1.75	Actual/Actual	18/06/2032	10		18/06	1.75	1	GGB-FXD-180632-10Y-1.750-1.000		 			 				
1,000,00	1,000.00	2.23 FLR	Actual/360	15/12/2027	5		- 15/12 - 15/03 -		1	GGB-FLT-151227-05Y-1.130-1.000		 -			 				

Government Bonds Notes

Transactions Volume = (Pieces) * (Nominal Price). Transactions Value = (Pieces) * (Nominal Price) * (price %) + (Accrued interest).

The Value of current coupon for the issues with NV 0.01 euro refers to NV 100 euros

FLR: Floating Interest Rate.

[1] - The Expiration Date of the interest bearing period and the Date for coupon payment.

Hellenic Exchanges – Athens Stock Exchange S.A.

Section 5, 2/2

Daily Official List Year: 143 Trading Day No: 202

Section 5: Bonds traded in Fixed Income Assets Market

Tuesday, 25 October, 2022

Treasury Bills & Zero Coupon Government Bonds

				13-W	leek Maturi	ty							26-W	/eek Maturi	ty							52-V	Veek Maturit	у			
Issue Date	Exp. Date	Initial Rate	Num Listed Bonds	Nominal price	Issue price	Last T Price	rade Date	Volume Traded	Note	Exp. Date	Initial Rate	Num Listed Bonds	Nominal price	Issue price	Last 1 Price	Trade Date	Volume Traded	Note	Exp. Date	Initial Rate	Num Listed Bonds	Nominal price	Issue price	Last T Price	rade Date	Volume Traded	Note
10/12/2021																			09/12/2022	-0.40	600,000	1,000.00	1,004.06				
11/03/2022																			10/03/2023	-0.23	1,000,000	1,000.00	1,002.30				
10/06/2022																			09/06/2023	0.83	1,600,000	1,000.00	991.68				
09/09/2022																			08/09/2023	1.97	1,000,000	1,000.00	980.47				

Daily Official List Year: 143 Trading Day No: 202

Section 5: Government Bonds Traded with the Open Outcry Method

Tuesday, 25 October, 2022

Bonds in Circulation	Currency / Min nominal traded Value	Coupons Payment Date	Current Coupor Value	Note	Coupon	Trading Unit	Issue Date	Duration (years)	Today's Interest	A.I.C in days Bonds		Life Max
Corporate	Bonds in Foreig	n Currenc	y and Euro)								
103,746	GBP / 10	01/12	0.25		63	1	01/12/1930	98	2.5	360 National Mortgage Bank	2.27 05/02/1996 2.27 S 05/02/1996 2.27	2.27
0	GBP / 10	01/12	0.25		65	1	01/12/1928	100	2.5	360 National Mortgage Bank		

Government Bonds Notes

A.I.C: Accrued Interest Calculation base.

FLR: Floating Interest Rate.

 $\label{thm:continuity:equation:continuity:equation:continuity:equation: The minimum tradeable Nominal Value for all Demeterialised Government Titles is 100 Euros.$

(μτφρ-0)

Athex & ATHEXClear Members List

Member Name				Stock Market		Derivati	ves Market	ATHE	XClear Member
Address	Phone	Fax	Market Member	Remote Member	Market Maker	Proprietary	Market Maker	General Clearing	Direct Clearing
A. SARRIS SECURITIES S.A.			a	Wellinger	manor		manor	Cicaring	Cicaring
6, ΔΡΑΓΑΤΣΑΝΙΟΥ 6 ΑΤΗΙΝΑ	2103367700								
AEONIC SECURITIES C.I.F. P.L.C.			а	а					
, ΛΑΪΟΥ 6, ΓΡ. 301B, ANNA COURT	35725337600								
ALPHA BANK S.A.								а	
ΣΤΑΔΙΟΥ 40 ΑΤΗΙΝΑ	2103260000								
ALPHA FINANCE INVESTMENT SERVICES SINGLE MEMBER SA			а		а	а	а		а
5, ΜΕΡΛΙΝ 5 ATHINA	2103677400								
ARGUS STOCKBROKERS LTD	0005700747000		а	а		а			
25 , 25 ΛΕΩΦΟΡΟΣ ΔΗΜΟΣΘΕΝΗ ΣΕΒΕΡΗ	0035722717000		_	_					
ATLANTIC SECURITIES LTD 37, ΠΡΟΔΡΟΜΟΥ 37	0035722445400		а	а					
	0033722443400		а			а			
AXON SECURITIES S.A. 48, ΣΤΑΔΙΟΥ 48 ATHINA	2103363800		•			-			
BETA SECURITIES S.A.	210000000		а		а	а			а
29 , Λ.ΑΛΕΞΑΝΔΡΑΣ 29 ATHINA	2106478930		_						
BNP PARIBAS S.A.								а	
, ΛΑΜΨΑΚΟΥ 2 ATHINA	2107468525								
BOFA SECURITIES EUROPE SA			а	а					
112 AVENUE KL?BER 75116	+33 153655555								
CAPITAL SECURITIES S.A.			а			а			
58, ΜΗΤΡΟΠΟΛΕΩΣ 58 ΑΤΗΙΝΑ	2103369700								
CITIGROUP GLOBAL MARKETS EUROPE AG			а	а					
16, REUTERWEG 16	+49 691366-0								
CITIGROUP GLOBAL MARKETS LIMITED			а						
1, 33 CANADA SQUARE -CANARY WHARF	+44 02079864000								
CREDIT SUISSE BANK (EUROPE), S.A.	2401701/000		а	а					
CALLE AYALA 42, 3A PLANTA-B MADRID	+34917916000		а						
CREDIT SUISSE SECURITIES (EUROPE) LIMITED , ONE CABOT SQUARE LONDON	+44 2078888888								
CYCLOS SECURITIES S.A.	04000/4000		а			а			
39, ΠΑΝΕΠΙΣΤΗΜΙΟΥ 39 ATHINA	2103364300			а					
DEUTSCHE BANK S.A. I , GREAT WINCHESTER STREET LONDON	+44 20 754 54209	00441133361437		а					
EUROBANK EQUITIES INVESTMENT FIRM SINGLE MEMBER SA	T44 20 734 34207	00441133301437	а		а	а	а		а
ΦΙΛΕΛΛΗΝΩΝ 10 & ΞΕΝΟΦΩΝΤΟΣ 13 ΑΤΗΙΝΑ	2103720425		••						•
EUROBANK S.A.								а	
ΟΘΩΝΟΣ 8 ΑΤΗΙΝΑ	2103337000								
EUROCORP INVESTMENT SERVICES S.A.			а			а			a
14, ΠΛ.ΦΙΛΙΚΗΣ ΕΤΑΙΡΕΙΑΣ 14 ΑΤΗΙΝΑ	2107263600								
EUROTRUST INVESTMENT FIRM SA			а						
113, ΣΕΒΑΣΤΟΥΠΟΛΕΩΣ 113 ΑΤΗΙΝΑ	2103363100								
EUROXX SECURITIES S.A.			а		а	а	а		а
7, PALAIOLOGOU CHALANDRI	(210)-6879400	(210)-6879401							
7, PALEOLOGOU CHALANDRI	+30 2106879400	210-6879401							
G. A. PERVANAS SECURITIES- INVESTMENT SERVICES S.A.	2102707000		а						
7-9, ΣΟΦΟΚΛΕΟΥΣ 7-9 ATHINA	2103727200								
GLOBAL CAPITAL SECURITIES & FINANCIAL SERVICES LTD	0035733710710		а	а					
50, Λ.ΑΡΧΙΕΠΙΣΚΟΠΟΥ ΜΑΚΑΡΙΟΥ Γ50 HELLENIC AMERICAN SECURITIES S.A.	0035722710710		а		а	а			а
PELLENIC AMERICAN SECURITIES S.A. 27, ΑΝΔΡΕΑ ΠΑΠΑΝΔΡΕΟΥ 27 MAROUSI	2103311100		a		а	a			a
HELLENIC BANK (INVESTMENTS) LTD	2.00011100			а					
AVE.KYRIAKOU MATSI 31 - PO BOX 24747 NICOSIA	+357 22500100	357 22500110							
HSBC CONTINENTAL EUROPE								а	
109-111, Λ.ΜΕΣΟΓΕΙΩΝ 109-111	2106960000								
NDEX SECURITIES S.A.			а						
, ΔΡΑΓΑΤΣΑΝΙΟΥ 6 ΑΤΗΙΝΑ	2103213920								
I. CHR. MAVRIKIS SECURITIES S.A.			a						
5, ΣΟΦΟΚΛΕΟΥΣ 5 ΑΤΗΙΝΑ	2103216730								
CAPPA SECURITIES S.A.			а			а			
15, BAΛAΩPITOY 15 ATHINA	2103678600								
KARAMANOF SECURITIES & INVESTMENT SERVICES S.A.			а						
2, ΠΛ.ΑΓ.ΘΕΟΔΩΡΩΝ 2 ΑΤΗΙΝΑ	2103212947								

Athex & ATHEXClear Members List

Member Name				Stock Market		Derivat	ives Market	ATHE	XClear Membe
Address	Phone	Fax	Market Member	Remote Member	Market Maker	Proprietary	Market Maker	General Clearing	Direct Clearing
AIKI FINANCIAL SERVICES LTD				а					
6, AVE. VYRONOS NICOSIA	357 22367367	357 22718567							
EON DEPOLAS SECURITIES S.A.			а		а	а			
ΧΡΗΣΤΟΥ ΛΑΔΑ 1 ΑΤΗΙΝΑ	2103213276 -28								
IEGA EQUITY SECURITIES & FINANCIAL SERVICES PUBLIC LTD			а	а		а			
2-44, ΛΕΩΦ.ΓΡΙΒΑ ΔΙΓΕΝΗ 42-44	0035722711711								
MERIT SECURITIES S.A			а		а	а			а
, ΣΟΦΟΚΛΕΟΥΣ 5 ΑΤΗΙΝΑ	2103671880								
TERRILL LYNCH INTERNATIONAL			а						
, 2 KING EDWARD STREET LONDON	+44 20276281000								
. CHRYSSOCHOIDIS SECURITIES S.A.			а			а			а
-9, ΣΟΦΟΚΛΕΟΥΣ 7-9 ΑΤΗΙΝΑ	2103213913								
IATIONAL BANK OF GREECE S.A.			а			а		а	
6, AIOLOU STR. ATHINA	(210)-3341000	(210)-3228187							
8, AKADIMIAS STR. ATHINA	(210)-3328817	(210)-3328678							
IATIONAL SECURITIES SINGLE MEMBER SA			а		а	а	а		
6, ΛΕΩΦΟΡΟΣ ΑΘΗΝΩΝ 128-132 & ΙΦΙΓΕΝΙΑΣ ΑΤΗΙΝΑ	2103328784								
IUNTIUS BROKERAGE AND INVESTMENT SERVICES S.A			а						
, ΔΡΑΓΑΤΣΑΝΙΟΥ 6 ΑΤΗΙΝΑ	2103350599								
NE PLUS CAPITAL LIMITED			а	а					
75 PRODROMOU AVENUE NICOSIA 1307	35722873760								
PTIMA BANK S.A.			а		а	а	а	а	
2 , ΑΙΓΙΑΛΕΙΑΣ 32 & ΠΑΡΑΔΕΙΣΟΥ MAROUSI	2108173663								
ANTELAKIS SECURITIES S.A.			а		а	а	а		
7, ΕΘΝΙΚΗΣ ΑΝΤΙΣΤΑΣΕΩΣ 57, KTIPIO B CHALANDRI	2106965000								
EGASUS SECURITIES S.A			а			а			
7 , ΒΑΛΑΩΡΙΤΟΥ 17 & AMEPIKHΣ ATHINA	2103670700								
IRAEUS BANK S.A.			а			а		а	
AMEPIKHΣ 4 ATHINA	2103335000								
IRAEUS SECURITIES S. A.			а		а	а	а		а
), ΣΤΑΔΙΟΥ 10 ΑΤΗΙΝΑ	2103354100								
ROCHOICE SECURITIES LTD			а	а					
7, ΛΕΩΦ.ΣΠΥΡΟΥ ΚΥΠΡΙΑΝΟΥ 57, ΑΚΙΝΗΤΑ Φ	035724661192								
HARELINK SECURITIES & FINANCIAL SERVICES LTD			а			а			
, HOUSE-0EOTOKH 6 MEFAPO EAAHNA	+357 22554200								
OCIETE GENERALE S.A.			а	а		а			
17 COURS VALMY, CEDEX	+157290504								
OLIDUS SECURITIES S.A			а			а			а
4, ΛΟΥΙΖΗΣ PIANKOYP 64 ATHINA	2106900600								
T. EM. LAVRENTAKIS SECURITIES S.A.			а			а			
-9, ΣΟΦΟΚΛΕΟΥΣ 7-9 ΑΤΗΙΝΑ	2103213336								
HE CYPRUS INVESTMENT & & SECURITIES CORPORATION LTD			а	а					
54, ΑΓΙΟΥ ΠΡΟΚΟΠΙΟΥ & ΠΟΣΕΙΔΩΝΟΣ 1	0035722121700								
BS EUROPE SE			а	а					
OPERNTURM, BOCKENHEIMER LANDSTRASSE 2-4	496921790								
BS LIMITED				а					
, FINSBURY AVENUE LONDON	+44 2075687135								

List of Stocks under Market Making operations

Securities	Stock Category
Market Maker	Start Market Making
ILS MULTIMEDIA SA (CR)	Suspension Status
PIRAEUS SECURITIES S. A.	01/08/2019
LPHA ETF FTSE Athex Large Cap	Exchange Traded Funds (ETFs)
ALPHA FINANCE INVESTMENT SERVICES SINGLE MEMBER SA	02/01/1900
NATIONAL SECURITIES SINGLE MEMBER SA	02/01/1900
DMIE (PTO) HOLDING S.A. (CR)	Main Market
EUROBANK EQUITIES INVESTMENT FIRM SINGLE MEMBER SA HELLENIC AMERICAN SECURITIES S.A.	24/05/2021 09/03/2020
PIRAEUS SECURITIES S. A.	29/06/2017
EGEAN AIRLINES (CR)	Main Market
EUROBANK EQUITIES INVESTMENT FIRM SINGLE MEMBER SA	22/09/2020
LPHA SERVICES HOLD (CR)	Main Market
ALPHA FINANCE INVESTMENT SERVICES SINGLE MEMBER SA	29/02/2016
EUROBANK EQUITIES INVESTMENT FIRM SINGLE MEMBER SA	22/10/2006
HELLENIC AMERICAN SECURITIES S.A.	25/07/2014
LEON DEPOLAS SECURITIES S.A.	04/01/2016
MERIT SECURITIES S.A	03/09/2012
NATIONAL SECURITIES SINGLE MEMBER SA	02/01/1900
PIRAEUS SECURITIES S. A.	28/05/2009 Main Market
LPHA TRUST (CR) LEON DEPOLAS SECURITIES S.A.	Main Market 04/01/2021
NDROMEDA SA (CR)	04/01/2021 Main Market
BETA SECURITIES S.A.	15/02/2021
TTICA BANK S.A. (CR)	Main Market
EUROXX SECURITIES S.A.	22/01/2016
UTOHELLAS SA (CR)	Main Market
ALPHA FINANCE INVESTMENT SERVICES SINGLE MEMBER SA	01/07/2019
EUROXX SECURITIES S.A.	02/07/2018
VAX S.A. (CR)	Main Market
EUROBANK EQUITIES INVESTMENT FIRM SINGLE MEMBER SA	14/12/2015
PIRAEUS SECURITIES S. A.	01/02/2021
VE (CR)	Main Market
EUROXX SECURITIES S.A.	05/06/2020
RIQ PROPERTIES (CR)	Main Market
EUROBANK EQUITIES INVESTMENT FIRM SINGLE MEMBER SA LEON DEPOLAS SECURITIES S.A.	09/09/2019 22/02/2021
YTE COMPUTER SA (CR)	Main Market
MERIT SECURITIES S.A	04/08/2008
C HBC AG (CR)	Main Market
BETA SECURITIES S.A.	08/03/2021
NATIONAL SECURITIES SINGLE MEMBER SA	02/01/1900
PIRAEUS SECURITIES S. A.	04/05/2015
ENERGY HOLDINGS (CB)	Main Market
ALPHA FINANCE INVESTMENT SERVICES SINGLE MEMBER SA	02/01/2016
EUROBANK EQUITIES INVESTMENT FIRM SINGLE MEMBER SA	02/01/2016
OPTIMA BANK S.A.	14/03/2022
NL CAPITAL (CR)	Main Market
MERIT SECURITIES S.A	01/10/2018
IMAND (CR) ALPHA FINANCE INVESTMENT SERVICES SINGLE MEMBER SA	Main Market 08/08/2022
ALPHA FINANCE INVESTMENT SERVICES SINGLE MEMBER SA EUROBANK EQUITIES INVESTMENT FIRM SINGLE MEMBER SA	08/08/2022 08/08/2022
EURODANN EQUITIES INVESTMENT FIRM SINGLE MEMBER SA KTER SA (CR)	08/08/2022 Main Market
BETA SECURITIES S.A.	26/09/2022
EUROBANK EQUITIES INVESTMENT FIRM SINGLE MEMBER SA	16/10/2017
LEON DEPOLAS SECURITIES S.A.	21/05/2018
LASTRON (CR)	Main Market
LEON DEPOLAS SECURITIES S.A.	20/02/2017
LLAKTOR (CR)	Main Market
ALPHA FINANCE INVESTMENT SERVICES SINGLE MEMBER SA	18/03/2019
EUROBANK EQUITIES INVESTMENT FIRM SINGLE MEMBER SA	01/06/2012
EUROXX SECURITIES S.A.	24/09/2018
NATIONAL SECURITIES SINGLE MEMBER SA	02/01/1900
PIRAEUS SECURITIES S. A.	22/10/2018
LTON SA (CR) PETA SECULITIES S A	Main Market
BETA SECURITIES S.A. LEON DEPOLAS SECURITIES S.A.	03/09/2012 01/04/2019
LVALHALCOR (CR)	Main Market
ALPHA FINANCE INVESTMENT SERVICES SINGLE MEMBER SA	07/05/2018
EUROBANK EQUITIES INVESTMENT FIRM SINGLE MEMBER SA	07/05/2018

Hellenic Exchanges – Athens Stock Exchange S.A. Market Analysis & Communication Unit

List of Stocks under Market Making operations

ALPHA FINANCE INVESTMENT SERVICES SINGLE MEMBER SA EUROBANK EQUITIES INVESTMENT FIRM SINGLE MEMBER SA HELLENIC AMERICAN SECURITIES S.A. LEON DEPOLAS SECURITIES S.A. MERIT SECURITIES S.A. MERIT SECURITIES S.A. NATIONAL SECURITIES S.A. PIRABUS SECURITIES S.A. PIRABUS SECURITIES S.A. EVDAP S.A. (CR) ALPHA FINANCE INVESTMENT SERVICES SINGLE MEMBER SA EUROBANK EQUITIES INVESTMENT FIRM SINGLE MEMBER SA EUROBANK EQUITIES INVESTMENT FIRM SINGLE MEMBER SA PIRABUS SECURITIES S.A. EUROBANK EQUITIES INVESTMENT FIRM SINGLE MEMBER SA PIRABUS SECURITIES S.A. EUROBANK EQUITIES INVESTMENT FIRM SINGLE MEMBER SA PIRABUS SECURITIES S.A. EUROBANK EQUITIES INVESTMENT FIRM SINGLE MEMBER SA PIRABUS SECURITIES S.A. EUROBANK EQUITIES INVESTMENT FIRM SINGLE MEMBER SA PIRABUS SECURITIES S.A. EUROBANK EQUITIES INVESTMENT FIRM SINGLE MEMBER SA HELLENIC EXCHANGES A.S.E. (CR) HELLENIC EXCHANGES A.S.E. (CR) HELLENIC EXCHANGES A.S.E. (CR) HELLENIC EMERCY (CR) HELLENIC EMERGY (CR) HELLENIC EMER	Start Market Maki 22/06/2020 09/01/2006 01/06/2012 25/07/2014 30/11/2018 06/11/2017 02/01/1900 28/09/2009 27/01/2020 10/06/2019 01/12/2016 06/03/2017 08/03/2021 24/05/2021 29/08/2019 14/05/2012 24/10/2016 01/09/2014 02/01/1900 04/05/2015 14/09/2015 20/03/2017	Main Market Main Market
EUROBANK EQUITIES INVESTMENT FIRM SINGLE MEMBER SA EUROBANK HOLDINGS (CR) ALPHA FINANCE INVESTMENT SERVICES SINGLE MEMBER SA EUROBANK EQUITIES INVESTMENT FIRM SINGLE MEMBER SA HELLENIC AMERICAN SECURITIES S.A. HEND DEPOLAS SECURITIES S.A. MERIT SECURITIES S.A. MERIT SECURITIES S. A. PIRAEUS SECURITIES S. A. EVADA S.A. (CR) EUROBANK EQUITIES INVESTMENT SERVICES SINGLE MEMBER SA EUROBANK EQUITIES INVESTMENT FIRM SINGLE MEMBER SA EUROBANK EQUITIES INVESTMENT FIRM SINGLE MEMBER SA FOURLIS (CR) EUROBANK EQUITIES INVESTMENT FIRM SINGLE MEMBER SA PIRAEUS SECURITIES S. A. EUROBANK EQUITIES INVESTMENT FIRM SINGLE MEMBER SA PIRAEUS SECURITIES S.A. EUROBANK EQUITIES INVESTMENT FIRM SINGLE MEMBER SA PIRAEUS SECURITIES S.A. EUROBANK EQUITIES INVESTMENT FIRM SINGLE MEMBER SA PIRAEUS SECURITIES S.A. EUROBANK EQUITIES INVESTMENT FIRM SINGLE MEMBER SA PIRAEUS SECURITIES S.A. EUROBANK EQUITIES S.A. EUROBANK EQUITIES INVESTMENT FIRM SINGLE MEMBER SA PIRAEUS SECURITIES S.A. HELLENIC EXCHANGES-A.S.E. (CR) HELLENIC EXCHANGES-A.S.E. (CR) HELLENIC ENCHANGES-A.S.E. (CR) HELLENIC ENCREYOF (CR) HE	09/01/2006 01/06/2012 25/07/2014 30/11/2018 06/11/2017 02/01/1900 28/09/2009 27/01/2020 10/06/2019 01/12/2016 06/03/2017 08/03/2021 24/05/2021 29/08/2019 14/05/2012 24/10/2016 01/09/2014 02/01/1900 04/05/2015	Main Market Main Market Main Market Main Market Main Market
EUROBANK HOLDINGS (CR) A LPHA FINANCE INVESTMENT SERVICES SINGLE MEMBER SA EUROBANK EQUITIES INVESTMENT FIRM SINGLE MEMBER SA HELLENIC AMERICAN SECURITIES S.A. LEON DEPOLAS SECURITIES S.A. MERIT SECURITIES S.A. NATIONAL SECURITIES S.A. PIRALUS SECURITIES S.A. PIRALUS SECURITIES S.A. EYDAP S.A. (CR) A LPHA FINANCE INVESTMENT SERVICES SINGLE MEMBER SA PIRALUS SECURITIES S.A. EUROBANK EQUITIES INVESTMENT FIRM SINGLE MEMBER SA FOURLIS (CR) EUROBANK EQUITIES INVESTMENT FIRM SINGLE MEMBER SA PIRALUS SECURITIES S.A. EUROBANK EQUITIES INVESTMENT FIRM SINGLE MEMBER SA PIRALUS SECURITIES S.A. EUROBANK EQUITIES SIA. EUROBANK EQUITIES INVESTMENT FIRM SINGLE MEMBER SA PIRALUS SECURITIES S.A. EUROBANK EQUITIES INVESTMENT FIRM SINGLE MEMBER SA PIRALUS SECURITIES S.A. EUROBANK EQUITIES SIA. EUROBANK EQUITIES SINGLE MEMBER SA PIRALUS SECURITIES SIA. EUROBANK EQUITIES SIA. EUROBANK EQUITIES SINGLE MEMBER SA PIRALUS SECURITIES SIA. EUROBANK EQUITIES SIA.	09/01/2006 01/06/2012 25/07/2014 30/11/2018 06/11/2017 02/01/1900 28/09/2009 27/01/2020 10/06/2019 01/12/2016 06/03/2017 08/03/2021 24/05/2021 29/08/2019 14/05/2012 24/10/2016 01/09/2014 02/01/1900 04/05/2015	Main Market Main Market Main Market Main Market
ALPHA FINANCE INVESTMENT SERVICES SINGLE MEMBER SA EUROBANK EQUITIES INVESTMENT FIRM SINGLE MEMBER SA HELLENIC AMERICAN SECURITIES S.A. LEON DEPOLAS SECURITIES S.A. MERIT SECURITIES S.A. MERIT SECURITIES S.A. NATIONAL SECURITIES S.A. PIRAEUS SECURITIES S.A. PIRAEUS SECURITIES S.A. EYDAP S.A. (CR) ALPHA FINANCE INVESTMENT SERVICES SINGLE MEMBER SA EUROBANK EQUITIES INVESTMENT FIRM SINGLE MEMBER SA FOURLIS (CR) EUROBANK EQUITIES INVESTMENT FIRM SINGLE MEMBER SA PIRAEUS SECURITIES S.A. GEK TERNA (CR) BETA SECURITIES S.A. EUROBANK EQUITIES INVESTMENT FIRM SINGLE MEMBER SA PIRAEUS SECURITIES S.A. EUROBANK EQUITIES INVESTMENT FIRM SINGLE MEMBER SA PIRAEUS SECURITIES S.A. EUROBANK EQUITIES INVESTMENT FIRM SINGLE MEMBER SA PIRAEUS SECURITIES S.A. EUROBANK EQUITIES INVESTMENT FIRM SINGLE MEMBER SA HELLENIC EXCHANGES A.S.E. (CR) HELLENIC EXCHANGES A.S.E. (CR) HELLENIC EXCHANGES A.S.E. (CR) HELLENIC EMERGY (C	01/06/2012 25/07/2014 30/11/2018 06/11/2017 02/01/1900 28/09/2009 27/01/2020 10/06/2019 01/12/2016 06/03/2017 08/03/2021 24/05/2021 29/08/2019 14/05/2012 24/10/2016 01/09/2014 02/01/1900 04/05/2015	Main Market Main Market Main Market Main Market
EUROBANK EQUITIES INVESTMENT FIRM SINGLE MEMBER SA HELLENIC AMERICAN SECURITIES S.A. LEON DEPOLAS SECURITIES S.A. MERIT SECURITIES S.A. NATIONAL SECURITIES S.A. PIRAEUS SECURITIES S.A. PIRAEUS SECURITIES S. A. EVDAP S.A. (CR) ALPHA FINANCE INVESTMENT SERVICES SINGLE MEMBER SA EUROBANK EQUITIES INVESTMENT FIRM SINGLE MEMBER SA EUROBANK EQUITIES INVESTMENT FIRM SINGLE MEMBER SA FOURLIS (CR) EUROBANK EQUITIES INVESTMENT FIRM SINGLE MEMBER SA PIRAEUS SECURITIES S. A. GEK TERNA (CR) BETA SECURITIES S.A. EUROBANK EQUITIES INVESTMENT FIRM SINGLE MEMBER SA PIRAEUS SECURITIES S.A. EUROBANK EQUITIES INVESTMENT FIRM SINGLE MEMBER SA PIRAEUS SECURITIES S.A. EUROBANK EQUITIES INVESTMENT FIRM SINGLE MEMBER SA PIRAEUS SECURITIES S.A. BETA SECURITIES S.A. LUROBANK EQUITIES INVESTMENT FIRM SINGLE MEMBER SA PIRAEUS SECURITIES S.A. HELLENIC EXCHANGES-A.S.E. (CR) HELLENIC EXCHANGES-A.S.E. (CR) HELLENIC EXCHANGES-A.S.E. (CR) HELLENIC AMERICAN SECURITIES S.A. PIRAEUS SECURITIES S.A. HELLENIC AMERICAN SECURITIES S.A. PIRAEUS SECURITIES S.A.	01/06/2012 25/07/2014 30/11/2018 06/11/2017 02/01/1900 28/09/2009 27/01/2020 10/06/2019 01/12/2016 06/03/2017 08/03/2021 24/05/2021 29/08/2019 14/05/2012 24/10/2016 01/09/2014 02/01/1900 04/05/2015	Main Market Main Market Main Market Main Market
HELLENIC AMERICAN SECURITIES S.A. LEON DEPOLAS SECURITIES S.A. MERIT SECURITIES S.A. NATIONAL SECURITIES SINGLE MEMBER SA PIRAEUS SECURITIES S. A. EYDAP S.A. (CR) ALPHA FINANCE INVESTMENT FIRM SINGLE MEMBER SA EUROBANK EQUITIES INVESTMENT FIRM SINGLE MEMBER SA FOURLIS (CR) EUROBANK EQUITIES INVESTMENT FIRM SINGLE MEMBER SA PIRAEUS SECURITIES S. A. GEK TERNA (CR) BETA SECURITIES S.A. EUROBANK EQUITIES INVESTMENT FIRM SINGLE MEMBER SA PIRAEUS SECURITIES S.A. GR. SARANTIS S.A. (CR) BETA SECURITIES S.A. EUROBANK EQUITIES INVESTMENT FIRM SINGLE MEMBER SA PIRAEUS SECURITIES S.A. EUROBANK EQUITIES INVESTMENT FIRM SINGLE MEMBER SA PIRAEUS SECURITIES S.A. HELLENIC EXCHANGES-A.S.E. (CR) HELLENIC EXCHANGES-A.S.E. (CR) HELLENIC EXCHANGES-A.S.E. (CR) HELLENIC AMERICAN SECURITIES S.A. NATIONAL SECURITIES S.A. HIRAEUS SECURITIES S.A. HELLENIC SECURITIES S.A. PIRAEUS SECURITIES S.A.	25/07/2014 30/11/2018 06/11/2017 02/01/1900 28/09/2009 27/01/2020 10/06/2019 01/12/2016 06/03/2017 08/03/2021 24/05/2021 29/08/2019 14/05/2012 24/10/2016 01/09/2014 02/01/1900 04/05/2015	Main Market Main Market Main Market Main Market
LEON DEPOLAS SECURITIES S.A. MERIT SECURITIES S.A. MATIONAL SECURITIES SINGLE MEMBER SA PIRAEUS SECURITIES S. A. EYDAP S.A. (CR) ALPHA FINANCE INVESTMENT SERVICES SINGLE MEMBER SA EUROBANK EQUITIES INVESTMENT FIRM SINGLE MEMBER SA FUNBLIS (CR) EUROBANK EQUITIES INVESTMENT FIRM SINGLE MEMBER SA PIRAEUS SECURITIES S. A. EUROBANK EQUITIES INVESTMENT FIRM SINGLE MEMBER SA PIRAEUS SECURITIES S.A. EUROBANK EQUITIES INVESTMENT FIRM SINGLE MEMBER SA PIRAEUS SECURITIES S.A. EUROBANK EQUITIES S.A. EUROBANK EQUITIES S.A. EUROBANK EQUITIES S.A. EUROBANK EQUITIES S.A. FURBLUS SECURITIES S.A. EUROBANK EQUITIES S.A. EUROBANK EQUITIES S.A. FURBLUS SECURITIES S.A. FURBLUS SECURITIES S.A. FURBLUS SECURITIES S.A. PIRAEUS SECURITIES S.A.	30/11/2018 06/11/2017 02/01/1900 28/09/2009 27/01/2020 10/06/2019 01/12/2016 06/03/2017 24/05/2021 29/08/2019 14/05/2012 24/10/2016 01/09/2014 02/01/1900 04/05/2015	Main Market Main Market Main Market Main Market
MERIT SECURITIES S. A NATIONAL SECURITIES SINGLE MEMBER SA PIRAEUS SECURITIES S. A. EYDAP S.A. (CR) ALPHA FINANCE INVESTMENT SERVICES SINGLE MEMBER SA EUROBANK EQUITIES INVESTMENT FIRM SINGLE MEMBER SA FOURLIS (CR) EUROBANK EQUITIES INVESTMENT FIRM SINGLE MEMBER SA PIRAEUS SECURITIES S. A. GEK TERNA (CR) BETA SECURITIES S.A. EUROBANK EQUITIES INVESTMENT FIRM SINGLE MEMBER SA PIRAEUS SECURITIES S. A. GR. SARANTIS S.A. (CR) BETA SECURITIES S. A. EUROBANK EQUITIES INVESTMENT FIRM SINGLE MEMBER SA PIRAEUS SECURITIES S. A. EUROBANK EQUITIES SINGLE MEMBER SA PIRAEUS SECURITIES S.A. HELLENIC AMERICAN SECURITIES S.A. NATIONAL SECURITIES S.A. HELLENIC AMERICAN SECURITIES S.A. HELLENIC AMERICAN SECURITIES S.A. HELLENIC AMERICAN SECURITIES S.A. PIRAEUS SECURITIES S. A. HELLENIC SECURITIES S. A.	06/11/2017 02/01/1900 28/09/2009 27/01/2020 10/06/2019 01/12/2016 06/03/2017 24/05/2021 24/05/2021 29/08/2019 14/05/2016 01/09/2014 02/01/1900 04/05/2015	Main Market Main Market Main Market Main Market
NATIONAL SECURITIES SINGLE MEMBER SA PIRAEUS SECURITIES S. A. EYDAP S.A. (CR) ALPHA FINANCE INVESTMENT SERVICES SINGLE MEMBER SA EUROBANK EQUITIES INVESTMENT FIRM SINGLE MEMBER SA FURBANK EQUITIES INVESTMENT FIRM SINGLE MEMBER SA PIRAEUS SECURITIES S. A. GEK TERNA (CR) BETA SECURITIES S.A. EUROBANK EQUITIES INVESTMENT FIRM SINGLE MEMBER SA PIRAEUS SECURITIES S.A. EUROBANK EQUITIES INVESTMENT FIRM SINGLE MEMBER SA PIRAEUS SECURITIES S. A. GR. SARANTIS S.A. (CR) BETA SECURITIES S. A. EUROBANK EQUITIES INVESTMENT FIRM SINGLE MEMBER SA PIRAEUS SECURITIES S.A. HELLENIC AMERICAN SECURITIES S.A. NATIONAL SECURITIES SINGLE MEMBER SA PIRAEUS SECURITIES S. A. HELLENIC EXCHANGES A.S.E. (CR) HELLENIC AMERICAN SECURITIES S.A. NATIONAL SECURITIES S.A. PIRAEUS SECURITIES S. A. HELLENIC AMERICAN SECURITIES S.A. PIRAEUS SECURITIES S.A. EUROBANK EQUITIES INVESTMENT FIRM SINGLE MEMBER SA PIRAEUS SECURITIES S.A.	02/01/1900 28/09/2009 27/01/2020 10/06/2019 01/12/2016 06/03/2017 08/03/2021 24/05/2021 29/08/2019 14/05/2012 24/10/2016 01/09/2014 02/01/1900 04/05/2015	Main Market Main Market Main Market Main Market
PIRAEUS SECURITIES S. A. EYDAP S.A. (CR) ALPHA FINANCE INVESTMENT SERVICES SINGLE MEMBER SA EUROBANK EQUITIES INVESTMENT FIRM SINGLE MEMBER SA FOURLIS (CR) EUROBANK EQUITIES INVESTMENT FIRM SINGLE MEMBER SA PIRAEUS SECURITIES S. A. GEK TERNA (CR) BETA SECURITIES S.A. EUROBANK EQUITIES INVESTMENT FIRM SINGLE MEMBER SA PIRAEUS SECURITIES S. A. GR. SARANTIS S.A. (CR) BETA SECURITIES S.A. EUROBANK EQUITIES INVESTMENT FIRM SINGLE MEMBER SA PIRAEUS SECURITIES S.A. EUROBANK EQUITIES INVESTMENT FIRM SINGLE MEMBER SA HELLENIC EXCHANGES-A:S.E. (CR) HELLENIC EXCHANGES-A:S.E. (CR) HELLENIC AMERICAN SECURITIES S.A. NATIONAL SECURITIES S.A. HATIONAL SECURITIES S.A. HELLENIC EMERGY (CR) HELLENIC AMERICAN SECURITIES S.A. PIRAEUS SECURITIES S.A. HELLENIC AMERICAN SECURITIES S.A. PIRAEUS SECURITIES S.A.	28/09/2009 27/01/2020 10/06/2019 01/12/2016 06/03/2017 08/03/2021 24/05/2021 29/08/2019 14/05/2012 24/10/2016 01/09/2014 02/01/1900 04/05/2015	Main Market Main Market Main Market Main Market
EYDAP S.A. (CR) ALPHA FINANCE INVESTMENT SERVICES SINGLE MEMBER SA EUROBANK EQUITIES INVESTMENT FIRM SINGLE MEMBER SA FOURLIS (CR) EUROBANK EQUITIES INVESTMENT FIRM SINGLE MEMBER SA PIRAEUS SECURITIES S. A. GEK TERNA (CR) BETA SECURITIES S.A. EUROBANK EQUITIES INVESTMENT FIRM SINGLE MEMBER SA PIRAEUS SECURITIES S. A. GR. SARANTIS S.A. (CR) BETA SECURITIES S. A. EUROBANK EQUITIES INVESTMENT FIRM SINGLE MEMBER SA PIRAEUS SECURITIES S. A. GR. SARANTIS S.A. (CR) BETA SECURITIES S.A. EUROBANK EQUITIES INVESTMENT FIRM SINGLE MEMBER SA HELLENIC EXCHANGES-A.S.E. (CR) HELLENIC AMERICAN SECURITIES S.A. NATIONAL SECURITIES S.A. PIRAEUS SECURITIES S. A. HELLENIC AMERICAN SECURITIES S.A. PIRAEUS SECURITIES S.A. HELLENIC SMERICAN SECURITIES S.A. PIRAEUS SECURITIES S.A. PIRAEUS SECURITIES S.A. PIRAEUS SECURITIES S.A.	27/01/2020 10/06/2019 01/12/2016 06/03/2017 08/03/2021 24/05/2021 29/08/2019 14/05/2012 24/10/2016 01/09/2014 02/01/1900 04/05/2015	Main Market Main Market Main Market Main Market
ALPHA FINANCE INVESTMENT SERVICES SINGLE MEMBER SA EUROBANK EQUITIES INVESTMENT FIRM SINGLE MEMBER SA FOURLIS (CR) EUROBANK EQUITIES INVESTMENT FIRM SINGLE MEMBER SA PIRAEUS SECURITIES S. A. SEK TERNA (CR) BETA SECURITIES INVESTMENT FIRM SINGLE MEMBER SA PIRAEUS SECURITIES S. A. EUROBANK EQUITIES INVESTMENT FIRM SINGLE MEMBER SA PIRAEUS SECURITIES S. A. GR. SARANTIS S.A. (CR) BETA SECURITIES S. A. EUROBANK EQUITIES INVESTMENT FIRM SINGLE MEMBER SA HELLENIC EXCHANGES-A.S.E. (CR) HELLENIC AMERICAN SECURITIES S. A. NATIONAL SECURITIES S. A. HELLENIC AMERICAN SECURITIES S. A. HELLENIC ENERGY (CR) HELLENIC AMERICAN SECURITIES S. A. PIRAEUS SECURITIES S. A. HELLENIC AMERICAN SECURITIES S. A. PIRAEUS SECURITIES S. A. PIRAEUS SECURITIES S. A. PIRAEUS SECURITIES S. A. PIRAEUS SECURITIES S. A. DEAL HOLDINGS (CR) EUROBANK EQUITIES INVESTMENT FIRM SINGLE MEMBER SA PIRAEUS SECURITIES S. A.	10/06/2019 01/12/2016 06/03/2017 08/03/2021 24/05/2021 29/08/2019 14/05/2012 24/10/2016 01/09/2014 02/01/1900 04/05/2015	Main Market Main Market Main Market Main Market
EUROBANK EQUITIES INVESTMENT FIRM SINGLE MEMBER SA FOURLIS (CR) EUROBANK EQUITIES INVESTMENT FIRM SINGLE MEMBER SA PIRAEUS SECURITIES S. A. GEK TERNA (CR) BETA SECURITIES S.A. EUROBANK EQUITIES INVESTMENT FIRM SINGLE MEMBER SA PIRAEUS SECURITIES S. A. EUROBANK EQUITIES INVESTMENT FIRM SINGLE MEMBER SA PIRAEUS SECURITIES S. A. EUROBANK EQUITIES INVESTMENT FIRM SINGLE MEMBER SA HELLENIC EXCHANGES-A.S.E. (CR) HELLENIC AMERICAN SECURITIES S.A. NATIONAL SECURITIES S.A. PIRAEUS SECURITIES S.A. HELLENIC DERROY (CR) HELLENIC AMERICAN SECURITIES S.A. PIRAEUS SECURITIES S.A. EUROBANK EQUITIES S.A. HELLENIC AMERICAN SECURITIES S.A. PIRAEUS SECURITIES S.A. PIRAEUS SECURITIES S.A. DEAL HOLDINGS (CR) EUROBANK EQUITIES INVESTMENT FIRM SINGLE MEMBER SA PIRAEUS SECURITIES S. A.	10/06/2019 01/12/2016 06/03/2017 08/03/2021 24/05/2021 29/08/2019 14/05/2012 24/10/2016 01/09/2014 02/01/1900 04/05/2015	Main Market Main Market Main Market
EUROBANK EQUITIES INVESTMENT FIRM SINGLE MEMBER SA PIRAEUS SECURITIES S. A. GEK TERNA (CR) BETA SECURITIES S.A. EUROBANK EQUITIES INVESTMENT FIRM SINGLE MEMBER SA PIRAEUS SECURITIES S. A. GR. SARANTIS S.A. (CR) BETA SECURITIES S.A. EUROBANK EQUITIES INVESTMENT FIRM SINGLE MEMBER SA PIRAEUS SECURITIES S.A. HELLENIC EXCHANGES-A.S.E. (CR) HELLENIC EXCHANGES-A.S.E. (CR) HELLENIC AMERICAN SECURITIES S.A. NATIONAL SECURITIES SINGLE MEMBER SA PIRAEUS SECURITIES S. A. HELLENIO ENERGY (CR) HELLENIC AMERICAN SECURITIES S. A. PIRAEUS SECURITIES S. A. HELLENIO ENERGY (CR) HELLENIC SURGINES S. A. DEAL HOLDINGS (CR) EUROBANK EQUITIES INVESTMENT FIRM SINGLE MEMBER SA PIRAEUS SECURITIES S. A.	01/12/2016 06/03/2017 08/03/2021 24/05/2021 29/08/2019 14/05/2012 24/10/2016 01/09/2014 02/01/1900 04/05/2015	Main Market Main Market Main Market
EUROBANK EQUITIES INVESTMENT FIRM SINGLE MEMBER SA PIRAEUS SECURITIES S. A. GEK TERNA (CR) BETA SECURITIES S.A. EUROBANK EQUITIES INVESTMENT FIRM SINGLE MEMBER SA PIRAEUS SECURITIES S. A. GR. SARANTIS S.A. (CR) BETA SECURITIES S.A. EUROBANK EQUITIES INVESTMENT FIRM SINGLE MEMBER SA HELLENIC EXCHANGES-A.S.E. (CR) HELLENIC EXCHANGES-A.S.E. (CR) HELLENIC AMERICAN SECURITIES S.A. NATIONAL SECURITIES SINGLE MEMBER SA PIRAEUS SECURITIES S. A. HELLENIQ ENERGY (CR) HELLENIC AMERICAN SECURITIES S.A. IDEAL HOLDINGS (CR) EUROBANK EQUITIES INVESTMENT FIRM SINGLE MEMBER SA PIRAEUS SECURITIES S. A.	06/03/2017 08/03/2021 24/05/2021 29/08/2019 14/05/2012 24/10/2016 01/09/2014 02/01/1900 04/05/2015	Main Market Main Market Main Market
PIRAEUS SECURITIES S. A. GEK TERNA (CR) BETA SECURITIES S.A. EUROBANK EQUITIES INVESTMENT FIRM SINGLE MEMBER SA PIRAEUS SECURITIES S. A. GR. SARANTIS S.A. (CR) BETA SECURITIES S.A. EUROBANK EQUITIES INVESTMENT FIRM SINGLE MEMBER SA HELLENIC EXCHANGES-A.S.E. (CR) HELLENIC EXCHANGES-A.S.E. (CR) HELLENIC AMERICAN SECURITIES S.A. NATIONAL SECURITIES SINGLE MEMBER SA PIRAEUS SECURITIES S. A. HELLENIC ENERGY (CR) HELLENIC AMERICAN SECURITIES S.A. DEAL HOLDINGS (CR) EUROBANK EQUITIES INVESTMENT FIRM SINGLE MEMBER SA PIRAEUS SECURITIES S. A.	06/03/2017 08/03/2021 24/05/2021 29/08/2019 14/05/2012 24/10/2016 01/09/2014 02/01/1900 04/05/2015	Main Market Main Market
BETA SECURITIES S.A. EUROBANK EQUITIES INVESTMENT FIRM SINGLE MEMBER SA PIRAEUS SECURITIES S. A. GR. SARANTIS S.A. (CR) BETA SECURITIES S.A. EUROBANK EQUITIES INVESTMENT FIRM SINGLE MEMBER SA HELLENIC EXCHANGES-A.S.E. (CR) HELLENIC EXCHANGES-A.S.E. (CR) HELLENIC AMERICAN SECURITIES S.A. NATIONAL SECURITIES SINGLE MEMBER SA PIRAEUS SECURITIES S. A. HELLENIO ENERGY (CR) HELLENIC AMERICAN SECURITIES S.A. DIRAEUS SECURITIES S. A. HELLENIC SARENCAN SECURITIES S.A. PIRAEUS SECURITIES S. A. DIRAEUS SECURITIES S. A.	08/03/2021 24/05/2021 29/08/2019 14/05/2012 24/10/2016 01/09/2014 02/01/1900 04/05/2015	Main Market Main Market
BETA SECURITIES S.A. EUROBANK EQUITIES INVESTMENT FIRM SINGLE MEMBER SA PIRAEUS SECURITIES S. A. GR. SARANTIS S.A. (CR) BETA SECURITIES S.A. EUROBANK EQUITIES INVESTMENT FIRM SINGLE MEMBER SA HELLENIC EXCHANGES-A.S.E. (CR) HELLENIC AMERICAN SECURITIES S.A. NATIONAL SECURITIES SINGLE MEMBER SA PIRAEUS SECURITIES S. A. HELLENIC ENERGY (CR) HELLENIC AMERICAN SECURITIES S.A. PIRAEUS SECURITIES S. A. DIRAEUS SECURITIES S. A.	24/05/2021 29/08/2019 14/05/2012 24/10/2016 01/09/2014 02/01/1900 04/05/2015	Main Market Main Market
EUROBANK EQUITIES INVESTMENT FIRM SINGLE MEMBER SA PIRAEUS SECURITIES S. A. GR. SARANTIS S.A. (CR) BETA SECURITIES S.A. EUROBANK EQUITIES INVESTMENT FIRM SINGLE MEMBER SA HELLENIC EXCHANGES-A.S.E. (CR) HELLENIC AMERICAN SECURITIES S.A. NATIONAL SECURITIES SINGLE MEMBER SA PIRAEUS SECURITIES S. A. HELLENIQ ENERGY (CR) HELLENIQ ENERGY (CR) HELLENIC AMERICAN SECURITIES S.A. PIRAEUS SECURITIES S. A. IDEAL HOLDINGS (CR) EUROBANK EQUITIES INVESTMENT FIRM SINGLE MEMBER SA PIRAEUS SECURITIES S. A.	24/05/2021 29/08/2019 14/05/2012 24/10/2016 01/09/2014 02/01/1900 04/05/2015	Main Market
PIRAEUS SECURITIES S. A. GR. SARANTIS S.A. (CR) BETA SECURITIES S.A. EUROBANK EQUITIES INVESTMENT FIRM SINGLE MEMBER SA HELLENIC EXCHANGES-A.S.E. (CR) HELLENIC AMERICAN SECURITIES S.A. NATIONAL SECURITIES SINGLE MEMBER SA PIRAEUS SECURITIES S. A. HELLENIQ ENERGY (CR) HELLENIC AMERICAN SECURITIES S.A. PIRAEUS SECURITIES S. A. IDEAL HOLDINGS (CR) EUROBANK EQUITIES INVESTMENT FIRM SINGLE MEMBER SA PIRAEUS SECURITIES S. A.	29/08/2019 14/05/2012 24/10/2016 01/09/2014 02/01/1900 04/05/2015	Main Market
BETA SECURITIES S.A. EUROBANK EQUITIES INVESTMENT FIRM SINGLE MEMBER SA HELLENIC EXCHANGES-A.S.E. (CR) HELLENIC AMERICAN SECURITIES S.A. NATIONAL SECURITIES SINGLE MEMBER SA PIRAEUS SECURITIES S. A. HELLENIQ ENERGY (CR) HELLENIQ ENERGY (CR) HELLENIC SECURITIES S. A. DIRAEUS SECURITIES S. A. DIRAEUS SECURITIES S. A. DIBEAL HOLDINGS (CR) EUROBANK EQUITIES INVESTMENT FIRM SINGLE MEMBER SA PIRAEUS SECURITIES S. A.	24/10/2016 01/09/2014 02/01/1900 04/05/2015	Main Market
EUROBANK EQUITIES INVESTMENT FIRM SINGLE MEMBER SA HELLENIC EXCHANGES-A.S.E. (CR) HELLENIC AMERICAN SECURITIES S.A. NATIONAL SECURITIES SINGLE MEMBER SA PIRAEUS SECURITIES S. A. HELLENIQ ENERGY (CR) HELLENIQ ENERGY SECURITIES S.A. PIRAEUS SECURITIES S. A. IDEAL HOLDINGS (CR) EUROBANK EQUITIES INVESTMENT FIRM SINGLE MEMBER SA PIRAEUS SECURITIES S. A.	24/10/2016 01/09/2014 02/01/1900 04/05/2015	
HELLENIC EXCHANGES-A.S.E. (CR) HELLENIC AMERICAN SECURITIES S.A. NATIONAL SECURITIES SINGLE MEMBER SA PIRAEUS SECURITIES S. A. HELLENIC ENERGY (CR) HELLENIC AMERICAN SECURITIES S.A. PIRAEUS SECURITIES S. A. DEAL HOLDINGS (CR) EUROBANK EQUITIES INVESTMENT FIRM SINGLE MEMBER SA PIRAEUS SECURITIES S. A.	01/09/2014 02/01/1900 04/05/2015 14/09/2015	
HELLENIC AMERICAN SECURITIES S.A. NATIONAL SECURITIES SINGLE MEMBER SA PIRAEUS SECURITIES S. A. HELLENIC ENERGY (CR) HELLENIC AMERICAN SECURITIES S.A. PIRAEUS SECURITIES S. A. IDEAL HOLDINGS (CR) EUROBANK EQUITIES INVESTMENT FIRM SINGLE MEMBER SA PIRAEUS SECURITIES S. A.	02/01/1900 04/05/2015 14/09/2015	
NATIONAL SECURITIES SINGLE MEMBER SA PIRAEUS SECURITIES S. A. HELLENIQ ENERGY (CR) HELLENIC AMERICAN SECURITIES S.A. PIRAEUS SECURITIES S. A. IDEAL HOLDINGS (CR) EUROBANK EQUITIES INVESTMENT FIRM SINGLE MEMBER SA PIRAEUS SECURITIES S. A.	02/01/1900 04/05/2015 14/09/2015	Main Market
PIRAEUS SECURITIES S. A. HELLENIQ ENERGY (CR) HELLENIC AMERICAN SECURITIES S.A. PIRAEUS SECURITIES S. A. IDEAL HOLDINGS (CR) EUROBANK EQUITIES INVESTMENT FIRM SINGLE MEMBER SA PIRAEUS SECURITIES S. A.	04/05/2015 14/09/2015	Main Market
HELLENIQ ENERGY (CR) HELLENIC AMERICAN SECURITIES S.A. PIRAEUS SECURITIES S. A. IDEAL HOLDINGS (CR) EUROBANK EQUITIES INVESTMENT FIRM SINGLE MEMBER SA PIRAEUS SECURITIES S. A.	14/09/2015	Main Market
HELLENIC AMERICAN SECURITIES S.A. PIRAEUS SECURITIES S. A. IDEAL HOLDINGS (CR) EUROBANK EQUITIES INVESTMENT FIRM SINGLE MEMBER SA PIRAEUS SECURITIES S. A.		Main Market
PIRAEUS SECURITIES S. A. IDEAL HOLDINGS (CR) EUROBANK EQUITIES INVESTMENT FIRM SINGLE MEMBER SA PIRAEUS SECURITIES S. A.		
IDEAL HOLDINGS (CR) EUROBANK EQUITIES INVESTMENT FIRM SINGLE MEMBER SA PIRAEUS SECURITIES S. A.	20/03/2017	
EUROBANK EQUITIES INVESTMENT FIRM SINGLE MEMBER SA PIRAEUS SECURITIES S. A.		
PIRAEUS SECURITIES S. A.		Main Market
	07/06/2021	
	07/06/2021	
IKTINOS HELLAS SA (CR)		Main Market
ALPHA FINANCE INVESTMENT SERVICES SINGLE MEMBER SA	01/04/2019	
EUROBANK EQUITIES INVESTMENT FIRM SINGLE MEMBER SA	25/02/2019	
NATIONAL SECURITIES SINGLE MEMBER SA	02/01/1900	
INFORM P. LYKOS (CR)		Main Market
BETA SECURITIES S.A.	31/01/2022	
NTERCONTINENTAL (CR)		Main Market
LEON DEPOLAS SECURITIES S.A.	03/06/2019	
NTERLIFE G.C.I.(CR)		Main Market
BETA SECURITIES S.A.	24/10/2022	
NTERWOOD-XYLEMPORIA (CR)		Main Market
EUROBANK EQUITIES INVESTMENT FIRM SINGLE MEMBER SA	05/07/2021	
PANTELAKIS SECURITIES S.A.	01/07/2021	
NTRAKAT (CR)		Main Market
BETA SECURITIES S.A.	04/10/2021	
PANTELAKIS SECURITIES S.A.	10/10/2022	
JUMBO SA (CR)		Main Market
BETA SECURITIES S.A.	01/02/2021	
EUROBANK EQUITIES INVESTMENT FIRM SINGLE MEMBER SA	25/05/2020	
MERIT SECURITIES S.A	06/11/2017	
PIRAEUS SECURITIES S. A.	06/03/2017	Made Mand
(LOUKINAS - LAPPAS SA (CR)	00/00/22	Main Market
BETA SECURITIES S.A.	22/09/2014	Main Market
(RI-KRI S.A. (CR)	07/05/05:5	Main Market
EUROBANK EQUITIES INVESTMENT FIRM SINGLE MEMBER SA	07/05/2018	
LEON DEPOLAS SECURITIES S.A.	16/01/2017	Main Market
AMDA DEVELOPMENT SA (CR)	00/40/05	Main Market
EUROBANK EQUITIES INVESTMENT FIRM SINGLE MEMBER SA	08/12/2014	
PANTELAKIS SECURITIES S.A.	06/11/2017	
PIRAEUS SECURITIES S. A.	29/06/2017	
AMPSA HOTEL SA (CR)		Main Market
LEON DEPOLAS SECURITIES S.A.	16/01/2017	
MARFIN INVESTMENT GROUP (CR)		Main Market
EUROBANK EQUITIES INVESTMENT FIRM SINGLE MEMBER SA	23/03/2015	
PIRAEUS SECURITIES S. A.	02/02/2009	

List of Stocks under Market Making operations

Securities	Stock Category
Market Maker	Start Market Making
MOTOR OIL (CR)	Main Market
BETA SECURITIES S.A.	08/03/2021
EUROBANK EQUITIES INVESTMENT FIRM SINGLE MEMBER SA	22/10/2006
LEON DEPOLAS SECURITIES S.A.	01/04/2019
MERIT SECURITIES S.A	25/02/2019
NATIONAL SECURITIES SINGLE MEMBER SA	02/01/1900
PIRAEUS SECURITIES S. A.	04/05/2015
MPLE KEDROS (CR) MERIT SECURITIES S.A	Main Market 30/09/2022
MYTILINEOS (CR)	Main Market
ALPHA FINANCE INVESTMENT SERVICES SINGLE MEMBER SA	15/04/2019
BETA SECURITIES S.A.	11/04/2022
EUROBANK EQUITIES INVESTMENT FIRM SINGLE MEMBER SA	20/09/2017
MERIT SECURITIES S.A	25/02/2019
NATIONAL SECURITIES SINGLE MEMBER SA	02/01/1900
PIRAEUS SECURITIES S. A.	04/05/2015
NATIONAL BANK (CR)	Main Market
ALPHA FINANCE INVESTMENT SERVICES SINGLE MEMBER SA	09/01/2006
EUROBANK EQUITIES INVESTMENT FIRM SINGLE MEMBER SA	22/10/2006
HELLENIC AMERICAN SECURITIES S.A.	25/07/2014
LEON DEPOLAS SECURITIES S.A.	20/05/2015
MERIT SECURITIES S.A	03/09/2012
NATIONAL SECURITIES SINGLE MEMBER SA	02/01/1900
PIRAEUS SECURITIES S. A.	08/09/2008
OPAP (CR)	Main Market
ALPHA FINANCE INVESTMENT SERVICES SINGLE MEMBER SA	09/01/2006
BETA SECURITIES S.A. EUROBANK EQUITIES INVESTMENT FIRM SINGLE MEMBER SA	11/04/2022 22/10/2006
HELLENIC AMERICAN SECURITIES S.A.	25/07/2014
MERIT SECURITIES S.A	20/03/2017
NATIONAL SECURITIES SINGLE MEMBER SA	02/01/1900
PIRAEUS SECURITIES S. A.	04/05/2015
OTE (CR)	Main Market
ALPHA FINANCE INVESTMENT SERVICES SINGLE MEMBER SA	09/01/2006
BETA SECURITIES S.A.	11/04/2022
EUROBANK EQUITIES INVESTMENT FIRM SINGLE MEMBER SA	22/10/2006
HELLENIC AMERICAN SECURITIES S.A.	25/07/2014
LEON DEPOLAS SECURITIES S.A.	20/04/2015
MERIT SECURITIES S.A	20/03/2017
NATIONAL SECURITIES SINGLE MEMBER SA	02/01/1900
PIRAEUS SECURITIES S. A.	08/09/2008
P.P.A. S.A. (CR)	Main Market
EUROBANK EQUITIES INVESTMENT FIRM SINGLE MEMBER SA	06/02/2019
PAPOUTSANIS (CR)	Main Market
BETA SECURITIES S.A.	25/11/2013
EUROBANK EQUITIES INVESTMENT FIRM SINGLE MEMBER SA	06/12/2021
PETROPOULOS PETROS (CR) EUROBANK EQUITIES INVESTMENT FIRM SINGLE MEMBER SA	Main Market 01/04/2019
PANTELAKIS SECURITIES S.A.	16/03/2020
PANTELANIS SECURITIES S.A. PIRAEUS FINANCIAL HOLD (CR)	Main Market
ALPHA FINANCE INVESTMENT SERVICES SINGLE MEMBER SA	15/04/2019
EUROBANK EQUITIES INVESTMENT FIRM SINGLE MEMBER SA	22/10/2006
EUROXX SECURITIES S.A.	15/02/2016
HELLENIC AMERICAN SECURITIES S.A.	25/07/2014
LEON DEPOLAS SECURITIES S.A.	30/11/2018
MERIT SECURITIES S.A	16/09/2013
NATIONAL SECURITIES SINGLE MEMBER SA	02/01/1900
PIRAEUS SECURITIES S. A.	16/02/2009
PLAISIO COMPUTERS SA (CR)	Main Market
EUROBANK EQUITIES INVESTMENT FIRM SINGLE MEMBER SA	02/03/2015
PPC (CR)	Main Market
ALPHA FINANCE INVESTMENT SERVICES SINGLE MEMBER SA	09/01/2006
BETA SECURITIES S.A.	01/02/2021
EUROBANK EQUITIES INVESTMENT FIRM SINGLE MEMBER SA	22/10/2006
HELLENIC AMERICAN SECURITIES S.A.	01/09/2014
A SERVICE OF CALCULATION OF A SERVICE OF A S	06/11/2017
MERIT SECURITIES S.A	
MERTI SECURITIES S.A NATIONAL SECURITIES SINGLE MEMBER SA PIRAEUS SECURITIES S. A.	02/01/1900 28/09/2009

List of Stocks under Market Making operations

Securities	Stock Category
Market Maker	Start Market Making
PREMIA (CR)	Main Market
BETA SECURITIES S.A.	01/06/2021
PANTELAKIS SECURITIES S.A.	23/12/2021
PROFILE SA (CR)	Main Market
PANTELAKIS SECURITIES S.A.	01/07/2019
QUEST HOLDINGS (CR)	Main Market
BETA SECURITIES S.A.	26/03/2018
EUROBANK EQUITIES INVESTMENT FIRM SINGLE MEMBER SA	28/01/2019
SIDMA STEEL (CR)	Main Market
LEON DEPOLAS SECURITIES S.A.	06/06/2022
TECHNICAL OLYMPIC SA (CR)	Main Market
BETA SECURITIES S.A.	04/04/2022
TERNA ENERGY (CR)	Main Market
EUROBANK EQUITIES INVESTMENT FIRM SINGLE MEMBER SA	24/05/2021
PIRAEUS SECURITIES S. A.	09/12/2019
THRACE PLASTICS SA (CR)	Main Market
ALPHA FINANCE INVESTMENT SERVICES SINGLE MEMBER SA	26/03/2018
EUROBANK EQUITIES INVESTMENT FIRM SINGLE MEMBER SA	26/03/2018
TITAN CEMENT (CB)	Main Market
BETA SECURITIES S.A.	01/02/2021
EUROBANK EQUITIES INVESTMENT FIRM SINGLE MEMBER SA	06/11/2019
PIRAEUS SECURITIES S. A.	18/01/2021
TZIRAKIAN PROFIL (CR)	Main Market
LEON DEPOLAS SECURITIES S.A.	19/07/2021
UNIBIOS (CR)	Main Market
LEON DEPOLAS SECURITIES S.A.	01/02/2021
VIOHALCO SA/NV (CB)	Main Market
ALPHA FINANCE INVESTMENT SERVICES SINGLE MEMBER SA	11/03/2008
EUROBANK EQUITIES INVESTMENT FIRM SINGLE MEMBER SA	04/03/2014
MERIT SECURITIES S.A	17/03/2014

Daily Official List Year: 143 Trading Day No: 202

Section 7: Index Futures

Tuesday, 25 October, 2022

	Underly	ing Asset										Derivatives Market					
Price max	Price min	Closing pric	e change	Delivery Month	Open price F	Price max	Price min	Last price	Closing price	Last Bid	Last Ask	Fixing price*	Life high	Life low	Trades	Volume	Open Interest
FTSE/Ath	nex Larg	де Сар															(Trade Unit: 1 Index Point x 2€, Cash Settlement)
2,103.17	2,079.69	2,094.20	-0.16%	November 2022	2,080.00	2,086.50	2,063.00	2,080.00	2,080.00				2,090.00		209	827	4,374
				December 2022	2,075.25	2,075.25	2,066.00	2,070.00	2,070.00				2,082.00		4	24	268
				January 2023					2,107.75								·
				March 2023					2,114.50								
				June 2023					2,125.00								·
				September 2023					2,135.50								
FTSE/Ath	nex Ban	ks															(Trade Unit: 1 Index Point x 15€, Cash Settlement)
596.26	584.39	592.91	-0.37%	December 2022	584.25	584.50	584.25	584.50	584.50				589.75		2	2	
				March 2023					599.75								·
				June 2023					603.00								
				September 2023					606.00								

Derivatives notes

Fixing prices and final open positions can be retrieved from the following path http://www.helex.gr/el/web/guest/statistics-end-of-day-derivatives

						atives Market	Derivat									g Asset	Underlyir	
Open Interest	lume	Vo	Trades	Life low	Life high	Fixing price*	Last Ask	Last Bid	ing price	st price Clos	Price min Las	rice max F	Open price Pr	Delivery Month	e change	Closing price	Price min	Price max
(Contract Size: 100 Securities, Physical De															A. (CR)	DING S.	PTO) HOI	ADMIE (II
5,279	173		18		1.97				1.67	1.67	1.67	1.70	1.70	December 2022	-2.35%	1.66	1.66	1.71
1					1.93				1.74					March 2023				
									1.72					June 2023				
									1.73					September 2023				
(Contract Size: 100 Securities, Physical De															CR)	HOLD (ERVICES	ALPHA S
113,053	5,678		231		1.01				0.927	0.927	0.912	0.940	0.939	December 2022	-0.64%	0.9296	0.9118	0.9376
									0.943					March 2023				
3					0.850				0.957					June 2023				
									0.953					September 2023				
(Contract Size: 100 Securities, Physical De																	AG (CR)	СС НВС
656					23.50				22.30					December 2022	-0.45%	22.32	22.15	22.52
									22.60					March 2023				
									22.71					June 2023				
									22.83					September 2023				
(Contract Size: 100 Securities, Physical De)	IGS (CB)	Y HOLDI	CENERG
5,865	182		47		2.90				2.90	2.90	2.81	2.90	2.85	December 2022	1.38%	2.94	2.805	2.94
									2.92					March 2023				
									2.94					June 2023				
									2.95					September 2023				
(Contract Size: 100 Securities, Physical De																	OR (CR)	LLAKTO
292					1.76				1.70					December 2022	-0.58%	1.702	1.682	1.716
									1.73					March 2023				
									1.73					June 2023				
									1.74					September 2023				
(Contract Size: 100 Securities, Physical De															R)	INGS (C	NK HOLI	UROBA
17,776	1,089		74		1.00				0.963	0.963	0.950	0.969	0.969	December 2022	-1.04%	0.9698	0.952	0.98
									0.988					March 2023				
									0.993					June 2023				
									0.998					September 2023				
(Contract Size: 100 Securities, Physical De																	.A. (CR)	YDAP S
243	1		1		7.82				7.01	7.01	7.01	7.01	7.01	December 2022	-1.13%	7	6.98	7.1
									7.14					March 2023				
									7.17					June 2023				
									7.21					September 2023				

Derivatives notes

Fixing prices and final open positions can be retrieved from the following path http://www.helex.gr/el/web/guest/statistics-end-of-day-derivatives

Hellenic Exchanges – Athens Stock Exchange S.A. Market Analysis & Communication Unit

					tives Market	Derivat									Asset	Underlyin	
Open Interest	Volume	Trades	Life low	Life high	Fixing price*	Last Ask	Last Bid	ing price	st price Clos	rice min Las	rice max P	Open price Pr	Delivery Month	e change	osing price	Price min C	Price max
(Contract Size: 100 Securities, Physical Delive																(CR)	FOURLIS
1,339	3	3		3.05				2.78	2.78	2.78	2.84	2.84	December 2022	-3.15%	2.77	2.77	2.86
								2.88					March 2023				
								2.90					June 2023				
	 							2.91					September 2023				
(Contract Size: 101 Securities, Physical Delive																NA (CR)	GEK TE
7,255	98	28		9.85				9.34	9.34	9.24	9.45	9.28	December 2022	0.43%	9.33	9.18	9.43
181				9.86				9.44					March 2023				
								9.41					June 2023				
	 	-						9.46					September 2023				
(Contract Size: 100 Securities, Physical Delive														.S.E. (CR)	IGES-A.	C EXCHA	HELLEN
899	4	2		3.26				3.14	3.14	3.14	3.16	3.16	December 2022	-0.95%	3.135	3.135	3.16
								3.19					March 2023				
								3.21					June 2023				
-	 							3.22					September 2023				
(Contract Size: 100 Securities, Physical Delive															′ (CR)	Q ENERG	HELLEN
914	15	6		6.93				6.41	6.41	6.41	6.44	6.44	December 2022	0.00%	6.84	6.75	6.86
								6.89					March 2023				
								6.93					June 2023				
								6.96					September 2023				
(Contract Size: 108 Securities, Physical Delive														₹)	IGS (CR	M HOLDI	INTRAC
3,828	114	25	1.51	1.73				1.70	1.70	1.68	1.70	1.70	December 2022	-0.94%	1.694	1.672	1.718
								1.72					March 2023				
								1.73					June 2023				
	 							1.74					September 2023				
(Contract Size: 100 Securities, Physical Delive																SA (CR)	JUMBO
1,110	55	41		14.83				13.36	13.36	13.30	13.42	13.32	December 2022	-1.29%	13.73	13.61	13.9
								14.02					March 2023				
								14.09					June 2023				
								14.16					September 2023				
(Contract Size: 100 Securities, Physical Delive														A (CR)	IENT SA	EVELOPI	LAMDA
4,134	78	19		6.26				6.02	6.02	5.99	6.08	6.08	December 2022	-0.90%	6.04	5.96	6.075
				0.20				6.14	0.02				March 2023	5.7070		5.70	5.575
								6.17					June 2023				
								6.21					September 2023				

Derivatives notes

Fixing prices and final open positions can be retrieved from the following path http://www.helex.gr/el/web/guest/statistics-end-of-day-derivatives

Hellenic Exchanges – Athens Stock Exchange S.A. Market Analysis & Communication Unit Section 7, 2/4

						tives Market	Derivati									Asset	Jnderlyin	Į
Open Interest	e	Volume	Trades	e low	Life high Li	Fixing price*	Last Ask	Last Bid	ing price	st price Clos	Price min Las	rice max P	Open price P	Delivery Month	change	osing price	Price min C	Price max
(Contract Size: 100 Securities, Physical Del															UP (CR)	NT GRO	NVESTME	MARFIN I
12,978		60	4		0.031				0.029	0.029	0.029	0.029	0.029	December 2022	1.03%	0.0295	0.0289	0.0295
	-								0.029					March 2023				
									0.030					June 2023				
	-								0.030					September 2023				
(Contract Size: 100 Securities, Physical Del																	IL (CR)	MOTOR C
373		14	5		17.90				16.80	16.80	16.80	17.23	17.23	December 2022	-2.69%	16.99	16.9	17.59
	-								17.60					March 2023				
									17.69					June 2023				
	-								17.78					September 2023				
(Contract Size: 100 Securities, Physical Del																	OS (CR)	MYTILINE
2,304		211	78		16.99				16.74	16.74	16.59	16.99	16.93	December 2022	-0.06%	16.75	16.6	16.92
	-								16.89					March 2023				
									16.98					June 2023				
	-								17.06					September 2023				
(Contract Size: 100 Securities, Physical Del																CR)	L BANK (NATIONA
17,375		2,614	156		3.57				3.56	3.56	3.50	3.57	3.51	December 2022	1.35%	3.605	3.548	3.605
									3.59					March 2023				
									3.60					June 2023				
	-								3.62					September 2023				
(Contract Size: 100 Securities, Physical Del																	?)	OPAP (CF
1,281		297	124		13.63				12.66	12.66	12.50	12.74	12.50	December 2022	1.77%	12.67	12.45	12.81
	-								12.55					March 2023				
									12.61					June 2023				
	-								12.68					September 2023				
(Contract Size: 100 Securities, Physical Del																		OTE (CR)
2,424		85	21		16.00				15.72	15.72	15.60	15.90	15.60	December 2022	0.06%	15.79	15.68	15.95
	-								15.91					March 2023				
									15.99					June 2023				
	-								16.07					September 2023				
(Contract Size: 100 Securities, Physical Del																	. (CR)	P.P.A. S. <i>P</i>
557		2	2		16.04				15.79	15.79	15.79	15.80	15.80	December 2022	-1.25%	15.76	15.74	15.92
	-								16.09					March 2023				
							-		16.17					June 2023				
									16.25					September 2023				

Derivatives notes

Fixing prices and final open positions can be retrieved from the following path http://www.helex.gr/el/web/guest/statistics-end-of-day-derivatives

Hellenic Exchanges – Athens Stock Exchange S.A. Market Analysis & Communication Unit Section 7, 3/4

Daily Official List Year: 143 Trading Day No: 202 Section 7: Stock Futures

Tuesday, 25 October, 2022

Underlyin	ng Asset								Deriva	tives Market					
Price max Price min	Closing price change	Delivery Month	Open price P	rice max F	Price min La	st price Clos	sing price	Last Bid	Last Ask	Fixing price*	Life high Li	ite iow	Trades	Volume	Open Interest
PIRAEUS FINANCI	IAL HOLD (CR)														(Contract Size: 100 Securities, Physical Deliver
1.2595 1.205	1.234 -1.75%	December 2022	1.24	1.24	1.20	1.23	1.23				1.25		159	6,561	35,945
		March 2023					1.27								
		June 2023					1.27								
		September 2023					1.28								
PPC (CR)															(Contract Size: 100 Securities, Physical Deliver
6.18 6.07	6.14 0.41%	December 2022	6.19	6.19	6.09	6.16	6.16				6.21		137	1,024	24,737
		March 2023					6.25				5.50				510
		June 2023					6.19								
		September 2023					6.23								
TERNA ENERGY ((CR)														(Contract Size: 100 Securities, Physical Deliver
18.51 18.16	18.51 1.54%	December 2022	18.31	18.53	18.30	18.53	18.53				18.98		41	150	6,111
		March 2023					18.38								
		June 2023					18.47								
		September 2023					18.56								
TITAN CEMENT (C	CB)														(Contract Size: 100 Securities, Physical Deliver
11.4 11.28	11.4 0.88%	December 2022	11.38	11.38	11.32	11.32	11.32				12.18		5	6	1,227
		March 2023					11.39								
		June 2023					11.45								
		September 2023					11.50								
/IOHALCO SA/NV	(CB)														(Contract Size: 100 Securities, Physical Deliver
3.8 3.7	3.745 -0.93%	December 2022	3.76	3.76	3.70	3.74	3.74				3.81		8	35	4,329
		March 2023					3.81								
		June 2023					3.83								
		September 2023					3.85								

Derivatives notes

Fixing prices and final open positions can be retrieved from the following path http://www.helex.gr/el/web/guest/statistics-end-of-day-derivatives

Year: 143 Trading Day No: 202

Tuesday, 25 October, 2022

FTSE/Athex Large Cap

(Trade Unit: 1 Index Point x 2€ - Excercise Style: European, Cash Settlement)

3		
	Call Options	Put Options

				Novemb	er 2022						Decembe	er 2022			Other Months				Novemb	per 2022						Decemb	er 2022			Other Months	
Excerise Price	Open price	Price max	Price min	Last price	Closing price	Volume	Open Interest	Open price	Price max	Price min	Last price	Closing price	Volume	Open Interest	Volume Open Interest	Open price	Price max	Price min	Last price	Closing price	Volume	Open Interest	Open price	Price max	Price min	Last price	Closing price	Volume	Open Interest	Volume Open Interest	Excerise Price
1,725	-	-	-	-		-	-	0.00	0.00	0.00	-	352.00	-	-		-	-	-	-		-	-	0.00	0.00	0.00	-	3.80	-	-		1,725
1,750	-	-	-	-	-	-	-	0.00	0.00	0.00	-	329.00	-	-		-	-	-	-	-	-	-	0.00	0.00	0.00		5.20	-	-		1,750
1,775	0.00	0.00	0.00	-	302.00	-	-	0.00	0.00	0.00	-	305.00	-	-		0.00	0.00	0.00		0.78	-		0.00	0.00	0.00		7.10	-	-		1,775
1,800	0.00	0.00	0.00	-	278.00	-	-	0.00	0.00	0.00	-	283.00	-	-		0.00	0.00	0.00	-	1.30	-	-	0.00	0.00	0.00		9.40	-	-		1,800
1,825	0.00	0.00	0.00	-	254.00	-	-	0.00	0.00	0.00	-	261.00	-	-		0.00	0.00	0.00		2.20	-		0.00	0.00	0.00		12.25	-	-		1,825
1,850	0.00	0.00	0.00	-	230.00	-	-	0.00	0.00	0.00	-	240.00	-	-		0.00	0.00	0.00	-	3.40	-	20	0.00	0.00	0.00	-	16.00	-	-		1,850
1,875	0.00	0.00	0.00	-	207.00	-	-	0.00	0.00	0.00	-	219.00	-	-		0.00	0.00	0.00	-	5.30	-	30	0.00	0.00	0.00		20.25	-	-		1,875
1,900	0.00	0.00	0.00	-	184.00	-	40	0.00	0.00	0.00	-	199.00	-	-		0.00	0.00	0.00	-	7.80	-	24	0.00	0.00	0.00		25.50	-	-		1,900
1,925	0.00	0.00	0.00	-	163.00	-	20	0.00	0.00	0.00	-	180.00	-	-		0.00	0.00	0.00	-	11.25	-	20	0.00	0.00	0.00		31.50	-	-		1,925
1,950	0.00	0.00	0.00	-	142.00	-	20	0.00	0.00	0.00	-	163.00	-	-		0.00	0.00	0.00	-	15.75	-	-	0.00	0.00	0.00		38.75	-	-		1,950
1,975	0.00	0.00	0.00	-	123.00	-	1	0.00	0.00	0.00	-	146.00	-	-		0.00	0.00	0.00		21.50	-	-	0.00	0.00	0.00		46.75	-	-		1,975
2,000	0.00	0.00	0.00	-	105.00	-	20	128.00	128.00	128.00	128.00	128.00	20	-		0.00	0.00	0.00	-	28.75	-	22	0.00	0.00	0.00	-	56.00		-		2,000
2,050	0.00	0.00	0.00	-	74.50	-	1	0.00	0.00	0.00	-	102.00	-	-		0.00	0.00	0.00		47.50	-	35	0.00	0.00	0.00		77.50	-	-		2,050
2,100	0.00	0.00	0.00	-	49.75	-	-	0.00	0.00	0.00	-	78.00	-	-		0.00	0.00	0.00	-	73.00	-	1	0.00	0.00	0.00	-	104.00		-		2,100
2,150	29.75	30.00	29.75	30.00	30.00	29	3	50.00	50.00	50.00	50.00	50.00	2	2		108.00	30.00	108.00	108.00	108.00	1	20	0.00	0.00	0.00	-	134.00	-	-		2,150
2,200	0.00	0.00	0.00	-	19.00	-	28	0.00	0.00	0.00	-	42.75	-	-		0.00	0.00	0.00	-	142.00	-	-	0.00	0.00	0.00	-	168.00	-	-		2,200
2,250	0.00	0.00	0.00	-	10.75	-	-	0.00	0.00	0.00	-	30.75	-	-		0.00	0.00	0.00		184.00	-	-	0.00	0.00	0.00		206.00	-	-		2,250
2,300	0.00	0.00	0.00	-	5.80	-	-	0.00	0.00	0.00	-	21.75	-	-		0.00	0.00	0.00	-	229.00	-	-	0.00	0.00	0.00	-	247.00	-	-		2,300
2,350	0.00	0.00	0.00	-	3.00	-	-	0.00	0.00	0.00	-	15.00	-	-		0.00	0.00	0.00	-	276.00	-	-	0.00	0.00	0.00	-	290.00	-	-		2,350
2,400	0.00	0.00	0.00	-	1.40	-	-	0.00	0.00	0.00	-	10.00	-	-		0.00	0.00	0.00	-	324.00	-	-	0.00	0.00	0.00	-	335.00	-	-		2,400
2,450	0.00	0.00	0.00	-	0.67	-	-	0.00	0.00	0.00	-	6.70	-	-		0.00	0.00	0.00	-	373.00	-	-	0.00	0.00	0.00	-	381.00	-	-		2,450
2,500		-	-	-	-	-	-	0.00	0.00	0.00	-	4.30	-	-		-	-	-	-	-	-	-	0.00	0.00	0.00		429.00	-	-		2,500
2,550	-	-	-	-	-	-	-	0.00	0.00	0.00	-	2.80	-	-		-	-	-	-	-	-	-	0.00	0.00	0.00	-	477.00	-	-		2,550
2,600	-	-	-	-	-	-	-	0.00	0.00	0.00	-	1.70	-	-		-	-	-	-	-	-	-	0.00	0.00	0.00	-	526.00	-	-		2,600
2,650	-				-		-	0.00	0.00	0.00		1.10	-	-		-				-		-	0.00	0.00	0.00		575.00		-		2,650
	Totals:					29	133						22	2	0 0						1	172						0	0	0 0	
	Number o	of Trades:					6							2	0							1							0	0	

Section 7: Stock Options

Year: 143 Trading Day No: 202

Tuesday, 25 October, 2022

ALPHA SERVICES HOLD (CR)

(Contract Size: 100 Securities, Excercise Style: American, Physical Delivery)

																						Put O	otions					
				November 2022										Other Months				November 2022						December 2022			Other Months	
Excerise Price	Open price	Price max	Price min	Last price Closing pri	ce Volu	ume O	oen Interest	Open price	Price max	Price min La	ast price Closing price	Volume	Open Interest	Volume Open Interest	Open price	Price max	Price min	n Last price Closing price	Volume	Open Interest	Open price	Price max	Price min L	ast price Closing price	Volume	Open Interest	Volume Open Interest	Excerise Price
0.500						-	-	0.000	0.000	0.000	0.437	-	-						-	-	0.000	0.000	0.000	0.001	-	-		0.005
0.550	0.000	0.000	0.000	0.387		-		0.000	0.000	0.000	0.388	-	-		0.000	0.000	0.000	0.001	-	-	0.000	0.000	0.000	0.001	-	-		0.006
0.600	0.000	0.000	0.000	0.337		-	-	0.000	0.000	0.000	0.338	-	-		0.000	0.000	0.000	0.001	-	-	0.000	0.000	0.000	0.001	-	-		0.006
0.650	0.000	0.000	0.000	0.287		-		0.000	0.000	0.000	0.288	-	-		0.000	0.000	0.000	0.001	-	-	0.000	0.000	0.000	0.004	-	-		0.007
0.700	0.000	0.000	0.000	0.238		-	-	0.000	0.000	0.000	0.240		-		0.000	0.000	0.000	0.001			0.000	0.000	0.000	0.002	-	-		0.007
0.750	0.000	0.000	0.000	0.190		-	-	0.000	0.000	0.000	0.193	-	-		0.000	0.000	0.000	0.003	-	-	0.000	0.000	0.000	0.005	-	-		0.008
0.800	0.000	0.000	0.000	0.146		-	-	0.000	0.000	0.000	0.151	-	-		0.000	0.000	0.000	0.009	-	-	0.000	0.000	0.000	0.012	-	-		0.008
0.850	0.000	0.000	0.000	0.107		-		0.000	0.000	0.000	0.112	-	-		0.000	0.000	0.000	0.019	-	-	0.000	0.000	0.000	0.024	-	-		0.009
0.900	0.000	0.000	0.000	0.074		-	-	0.000	0.000	0.000	0.081	-	-		0.000	0.000	0.000	0.036	-	-	0.000	0.000	0.000	0.042	-	-		0.009
0.950	0.000	0.000	0.000	0.049		-		0.000	0.000	0.000	0.056	-	-		0.000	0.000	0.000	0.061	-	-	0.000	0.000	0.000	0.067	-			0.010
1.000	0.000	0.000	0.000	0.030		-	-	0.000	0.000	0.000	0.037	-	-		0.000	0.000	0.000	0.093	-	-	0.000	0.000	0.000	0.099	-	-		0.010
1.100	0.000	0.000	0.000	0.010		-		0.000	0.000	0.000	0.015	-	-		0.000	0.000	0.000	0.173	-	-	0.000	0.000	0.000	0.176	-	-		0.011
1.200	0.000	0.000	0.000	0.003		-	-	0.000	0.000	0.000	0.005	-	-		0.000	0.000	0.000	0.266	-	-	0.000	0.000	0.000	0.267	-	-		0.012
1.300	0.000	0.000	0.000	0.001		-		0.000	0.000	0.000	0.001	-	-		0.000	0.000	0.000	0.364	-	-	0.000	0.000	0.000	0.364	-	-		0.013
1.400	0.000	0.000	0.000	0.001		-	-	0.000	0.000	0.000	0.002	-	-		0.000	0.000	0.000	0.464	-	-	0.000	0.000	0.000	0.464	-	-		0.014
1.500	0.000	0.000	0.000	0.001		-		0.000	0.000	0.000	0.001	-	-		0.000	0.000	0.000	0.564	-	-	0.000	0.000	0.000	0.564	-	-		0.015
1.600						-	-	0.000	0.000	0.000	0.001	-	-						-	-	0.000	0.000	0.000	0.664	-	-		0.016
1.700						-		0.000	0.000	0.000	0.001	-	-						-	-	0.000	0.000	0.000	0.764	-	-		0.017
1.800						-	-	0.000	0.000	0.000	0.001		-							-	0.000	0.000	0.000	0.864	-	-		0.018
1.900						-	-	0.000	0.000	0.000	0.001	-	-						-	-	0.000	0.000	0.000	0.964	-	-		0.019
	Totals:				C	0	0					0	0	0 0					0	0					0	0	0 0	-
	Number	of Trades:				0							0	0						0.00						0	0	

Year: 143 Trading Day No: 202 Section 7: Stock Options

Tuesday, 25 October, 2022

NATIONAL BANK (CR)

(Contract Size: 100 Securities, Excercise Style: American, Physical Delivery)

NATION		•	•				Call Opt	ions													Put Op	tions					
			Nove	ember 2022					[December 2022			Other Months			Nov	ember 2022					D	ecember 2022			Other Month	s
Excerise Price	Open price	Price max	Price min Last p	rice Closing price	Volum	Open Intere	st Open price	Price ma	x Price min 1	Last price Closing pric	e Volume	Open Interest	Volume Open Interest	Open	Price ma	Price min Last p	rice Closing price	Volume	Open Interest	Open price	Price max	Price min La	ast price Closing price	e Volume	Open Interest	Volume Open Int	erest Excerise Price
1.800						-	0.000	0.000	0.000	1.77	-	-						-	-	0.000	0.000	0.000	0.001		-		0.018
1.900					-	-	0.000	0.000	0.000	1.67										0.000	0.000	0.000	0.001				0.019
2.000	0.000	0.000	0.000	1.56	-	-	0.000	0.000	0.000	1.57				0.00	0.000	0.000	0.001			0.000	0.000	0.000	0.001	-			0.020
2.200	0.000	0.000	0.000	1.36	-	-	0.000	0.000	0.000	1.37	-	-		0.00	0.000	0.000	0.001	-	-	0.000	0.000	0.000	0.001				0.022
2.400	0.000	0.000	0.000	1.16	-	-	0.000	0.000	0.000	1.17				0.00	0.000	0.000	0.002	-	-	0.000	0.000	0.000	0.001		-		0.024
2.600	0.000	0.000	0.000	0.964	-	-	0.000	0.000	0.000	0.972	-	-		0.00	0.000	0.000	0.001	-		0.000	0.000	0.000	0.004		-		0.026
2.800	0.000	0.000	0.000	0.765	-	-	0.000	0.000	0.000	0.782	-	-		0.00	0.000	0.000	0.001	-		0.000	0.000	0.000	0.014		-		0.028
3.000	0.000	0.000	0.000	0.570	-	-	0.000	0.000	0.000	0.605	-	-		0.00	0.000	0.000	0.005	-	6	0.000	0.000	0.000	0.036		-		0.030
3.200	0.000	0.000	0.000	0.388	-	3	0.000	0.000	0.000	0.448	-	-		0.00	0.000	0.000	0.024	-		0.000	0.000	0.000	0.079		-		0.032
3.400	0.000	0.000	0.000	0.237	-	4	0.000	0.000	0.000	0.315	-	-		0.00	0.000	0.000	0.072	-		0.000	0.000	0.000	0.145		-		0.034
3.600	0.000	0.000	0.000	0.126	-	-	0.000	0.000	0.000	0.213	-	-		0.00	0.000	0.000	0.162		-	0.000	0.000	0.000	0.243	-	-		0.036
3.800	0.000	0.000	0.000	0.058	-	-	0.000	0.000	0.000	0.137	-	-		0.00	0.000	0.000	0.294	-		0.000	0.000	0.000	0.367		-		0.038
4.000	0.000	0.000	0.000	0.023	-	-	0.000	0.000	0.000	0.084	-	-		0.00	0.000	0.000	0.459	-		0.000	0.000	0.000	0.515		-		0.040
4.400	0.000	0.000	0.000	0.002	-	-	0.000	0.000	0.000	0.028	-	-		0.00	0.000	0.000	0.840	-	-	0.000	0.000	0.000	0.859	-	-		0.044
4.800	0.000	0.000	0.000	0.001	-	-	0.000	0.000	0.000	0.008	-	-		0.00	0.000	0.000	1.24	-	-	0.000	0.000	0.000	1.24	-	-		0.048
5.200	0.000	0.000	0.000	0.001	-	-	0.000	0.000	0.000	0.002	-	-		0.00	0.000	0.000	1.64	-	-	0.000	0.000	0.000	1.64		-		0.052
5.600					-	-	0.000	0.000	0.000	0.001								-	-	0.000	0.000	0.000	2.04				0.056
6.000							0.000	0.000	0.000	0.001	-							-		0.000	0.000	0.000	2.44				0.060
	Totals:				0	7					0	0	0 0					0	6					0	0	0 0	
	Number	of Trades:				0						0	0						0.00						0	0	

Year: 143 Trading Day No: 202 Tuesday, 25 October, 2022

Put Options

(Contract Size: 100 Securities, Excercise Style: American, Physical Delivery) OPAP (CR) Call Options

			No	lovember 20	22						December 2022			Other	Months				November 2022					D	ecember 2022				Other Month	s
Excerise Price	Open price	Price ma	x Price min La	ast price Closi	ng price Vo	Op Olume	oen Interest	Open price	Price max	Price min 1	Last price Closing price	Volume	Open Interest	Volume	Open Interest	Open price	Price max	Price min	Last price Closing price	Volume	Open Interest	Open price	Price max F	rice min La	ast price Closing	price V	olume	Open Interest	Volume Open In	erest Excerise Price
8.800	0.000	0.000	0.000	3	3.66	-		0.000	0.000	0.000	3.68	-	-			0.000	0.000	0.000	0.001		-	0.000	0.000	0.000	0.0)1	-	-	•	0.088
9.200	0.000	0.000	0.000	3	3.26		-	0.000	0.000	0.000	3.28	-	-			0.000	0.000	0.000	0.001			0.000	0.000	0.000	0.0)1	-	-		0.092
9.600	0.000	0.000	0.000	2	2.86	-	-	0.000	0.000	0.000	2.88	-	-			0.000	0.000	0.000	0.001	-	-	0.000	0.000	0.000	0.0)2	-	-		0.096
10.000	0.000	0.000	0.000	2	2.46	-		0.000	0.000	0.000	2.49	-	-			0.000	0.000	0.000	0.001		-	0.000	0.000	0.000	0.0)6		-		0.100
11.000	0.000	0.000	0.000	1	.48	-	-	0.000	0.000	0.000	1.55	-	-			0.000	0.000	0.000	0.010		-	0.000	0.000	0.000	0.0	54		-		0.110
12.000	0.000	0.000	0.000	0	.617	-	2	0.000	0.000	0.000	0.783	-	-			0.000	0.000	0.000	0.150		63	0.000	0.000	0.000	0.2	9		-		0.120
13.000	0.000	0.000	0.000	0	.144	-	15	0.000	0.000	0.000	0.308	-	40			0.000	0.000	0.000	0.679	-	-	0.000	0.000	0.000	0.8	25		-		0.130
14.000	0.000	0.000	0.000	0	.016	-		0.000	0.000	0.000	0.090	-	-			0.000	0.000	0.000	1.56		-	0.000	0.000	0.000	1.6	1		-		0.140
15.000	0.000	0.000	0.000	0	.001		-	0.000	0.000	0.000	0.021	-	-			0.000	0.000	0.000	2.55		-	0.000	0.000	0.000	2.5	5		-		0.150
16.000	0.000	0.000	0.000	0	.001			0.000	0.000	0.000	0.004	-	-			0.000	0.000	0.000	3.55			0.000	0.000	0.000	3.5	5		-		0.160
17.000	0.000	0.000	0.000	0	.002	-		0.000	0.000	0.000	0.001	-	-			0.000	0.000	0.000	4.55	-	-	0.000	0.000	0.000	4.5	5		-		0.170
18.000	0.000	0.000	0.000	0	.001		-	0.000	0.000	0.000	0.001	-	-			0.000	0.000	0.000	5.55		-	0.000	0.000	0.000	5.5	5		-		0.180
19.000	0.000	0.000	0.000	0	.001		-	0.000	0.000	0.000	0.001		-			0.000	0.000	0.000	6.55		-	0.000	0.000	0.000	6.5	5		-		0.190
20.000								0.000	0.000	0.000	0.001											0.000	0.000	0.000	7.5	5		-		0.200
	Totals:					0	17					0	40	0	0					0	63						0	0	0 0	
	Number o	of Trades				0							0		0						0.00							0	0	

Section 7: Stock Options

Year: 143 Trading Day No: 202 Tuesday, 25 October, 2022

(Contract Size: 100 Securities, Excercise Style: American, Physical Delivery)

OTE (CR)		
	Call Options	Put Options

| | | | | | | • | un optio |

 | | |

 | | | | |
 | | | | | | | i ui o
 | ptions | | | |
 | | |
|---------------|---|---|---|---|---|---|---
--
--
--
--
---|----------------------
--
--
--
--|--|---
--|--|--|--|--|--|--
--	---	---	--
---	--		

 | | |

 | | | Othe | er Months | | |
 | | | November 2022 | | | |
 | | | | |
 | Other Month | S |
| Open
price | Price ma | ax Price mi | n Last price Closii | ng price | Volume O | pen Interest | Open
price | Price max

 | Price min 1 | Last price C | losing price

 | Volume | Open Interest | Volume | Open Interest | Open
price
 | Price max | Price min | Last price Closing price | e Volume | Open Interest | Open
price | Price ma:
 | Price min L | ast price Closin | price Vo | olume | Open Interest
 | Volume Open In | erest Excerise
Price |
| 0.000 | 0.000 | 0.000 | 6 | .19 | - | - | 0.000 | 0.000

 | 0.000 | | 6.21

 | - | - | | | 0.000
 | 0.000 | 0.000 | 0.001 | - | - | 0.000 | 0.000
 | 0.000 | 0.0 | 01 | - | -
 | | 0.096 |
| 0.000 | 0.000 | 0.000 | 5 | i.79 | - | - | 0.000 | 0.000

 | 0.000 | | 5.81

 | - | | | | 0.000
 | 0.000 | 0.000 | 0.001 | - | - | 0.000 | 0.000
 | 0.000 | 0.0 | 01 | - | -
 | | 0.100 |
| 0.000 | 0.000 | 0.000 | 4 | .80 | - | - | 0.000 | 0.000

 | 0.000 | | 4.81

 | - | - | | | 0.000
 | 0.000 | 0.000 | 0.001 | - | - | 0.000 | 0.000
 | 0.000 | 0.0 | 01 | - | -
 | | 0.110 |
| 0.000 | 0.000 | 0.000 | 3 | 3.80 | | - | 0.000 | 0.000

 | 0.000 | | 3.82

 | - | - | | | 0.000
 | 0.000 | 0.000 | 0.001 | - | - | 0.000 | 0.000
 | 0.000 | 0.0 | 04 | - | -
 | | 0.120 |
| 0.000 | 0.000 | 0.000 | 2 | 2.80 | - | - | 0.000 | 0.000

 | 0.000 | | 2.84

 | - | - | | | 0.000
 | 0.000 | 0.000 | 0.001 | - | - | 0.000 | 0.000
 | 0.000 | 0.0 | 26 | - | -
 | | 0.130 |
| 0.000 | 0.000 | 0.000 | 1 | .82 | | - | 0.000 | 0.000

 | 0.000 | | 1.94

 | - | - | | | 0.000
 | 0.000 | 0.000 | 0.026 | - | - | 0.000 | 0.000
 | 0.000 | 0.1 | 20 | - | -
 | | 0.140 |
| 0.000 | 0.000 | 0.000 | 0. | .970 | - | 5 | 0.000 | 0.000

 | 0.000 | | 1.18

 | - | - | | | 0.000
 | 0.000 | 0.000 | 0.169 | - | - | 0.000 | 0.000
 | 0.000 | 0.3 | 62 | - | -
 | | 0.150 |
| 0.000 | 0.000 | 0.000 | 0. | .386 | - | 47 | 0.000 | 0.000

 | 0.000 | | 0.636

 | - | - | | | 0.000
 | 0.000 | 0.000 | 0.586 | - | - | 0.000 | 0.000
 | 0.000 | 0.0 | 13 | - | -
 | | 0.160 |
| 0.000 | 0.000 | 0.000 | 0. | .109 | - | 20 | 0.265 | 0.265

 | 0.265 | 0.265 | 0.265

 | 5 | - | | | 0.000
 | 0.000 | 0.000 | 1.31 | - | - | 0.000 | 0.000
 | 0.000 | 1. | .8 | - | -
 | | 0.170 |
| 0.000 | 0.000 | 0.000 | 0. | .021 | - | - | 0.000 | 0.000

 | 0.000 | | 0.120

 | - | - | | | 0.000
 | 0.000 | 0.000 | 2.23 | - | - | 0.000 | 0.000
 | 0.000 | 2. | 0 | - | -
 | | 0.180 |
| 0.000 | 0.000 | 0.000 | 0. | .003 | - | - | 0.000 | 0.000

 | 0.000 | | 0.043

 | - | - | | | 0.000
 | 0.000 | 0.000 | 3.22 | - | - | 0.000 | 0.000
 | 0.000 | 3. | 4 | - | -
 | | 0.190 |
| 0.000 | 0.000 | 0.000 | 0. | .001 | | - | 0.000 | 0.000

 | 0.000 | | 0.014

 | - | - | | | 0.000
 | 0.000 | 0.000 | 4.22 | - | - | 0.000 | 0.000
 | 0.000 | 4. | !2 | - | -
 | | 0.200 |
| 0.000 | 0.000 | 0.000 | 0. | .001 | - | - | 0.000 | 0.000

 | 0.000 | | 0.001

 | - | - | | | 0.000
 | 0.000 | 0.000 | 6.22 | - | - | 0.000 | 0.000
 | 0.000 | 6. | .2 | - | -
 | | 0.220 |
| 0.000 | 0.000 | 0.000 | 0. | .001 | - | - | 0.000 | 0.000

 | 0.000 | | 0.001

 | - | - | | | 0.000
 | 0.000 | 0.000 | 8.22 | - | - | 0.000 | 0.000
 | 0.000 | 8. | !2 | - | -
 | | 0.240 |
| | | | | | - | | 0.000 | 0.000

 | 0.000 | | 0.001

 | - | - | | |
 | | | | - | - | 0.000 | 0.000
 | 0.000 | 10 | 22 | - | -
 | | 0.260 |
| Totals: | | | | | 0 | 72 | |

 | | |

 | 5 | 0 | 0 | 0 |
 | | | | 0 | 0 | |
 | | | | 0 | 0
 | 0 0 | |
| Number | of Trades | : | | | (| 0 | |

 | | |

 | | 1 | | 0 |
 | | | | | 0.00 | |
 | | | | | 0
 | 0 | |
| | 0.000 0.000 0.000 0.000 0.000 0.000 0.000 0.000 0.000 0.000 0.000 0.000 0.000 0.000 | 0.000 | 0.000 | Open price Price max Price min Last price Closi price 0.000 0.000 0.000 6 0.000 0.000 0.000 5 0.000 0.000 0.000 4 0.000 0.000 0.000 3 0.000 0.000 0.000 2 0.000 0.000 0.000 0 0.000 0.000 0.000 0 0.000 0.000 0.000 0 0.000 0.000 0.000 0 0.000 0.000 0.000 0 0.000 0.000 0.000 0 0.000 0.000 0.000 0 0.000 0.000 0.000 0 0.000 0.000 0.000 0 0.000 0.000 0.000 0 0.000 0.000 0.000 0 0.000 0.000 0.000 0 0.000 0.000 | 0.000 0.000 0.000 6.19 0.000 0.000 0.000 5.79 0.000 0.000 0.000 4.80 0.000 0.000 0.000 3.80 0.000 0.000 0.000 2.80 0.000 0.000 0.000 1.82 0.000 0.000 0.000 0.970 0.000 0.000 0.000 0.386 0.000 0.000 0.000 0.386 0.000 0.000 0.000 0.109 0.000 0.000 0.000 0.001 0.000 0.000 0.000 0.001 0.000 0.000 0.000 0.001 0.000 0.000 0.000 0.001 0.000 0.000 0.000 0.001 0.000 0.000 0.000 0.001 0.000 0.000 0.000 0.001 | Open price Price max Price min Last price Closing price Volume Colume 0.000 0.000 0.000 6.19 - 0.000 0.000 0.000 5.79 - 0.000 0.000 0.000 4.80 - 0.000 0.000 0.000 3.80 - 0.000 0.000 0.000 2.80 - 0.000 0.000 0.000 1.82 - 0.000 0.000 0.000 0.970 - 0.000 0.000 0.000 0.386 - 0.000 0.000 0.000 0.021 - 0.000 0.000 0.000 0.021 - 0.000 0.000 0.003 - - 0.000 0.000 0.001 - - 0.000 0.000 0.001 - - 0.000 0.000 0.001 - - 0.000 0.000 | November 2022 Open price Price max Price min Last price Closing price price Volume Open Interest Process 0.000 0.000 0.000 6.19 - - 0.000 0.000 0.000 5.79 - - 0.000 0.000 0.000 4.80 - - 0.000 0.000 0.000 3.80 - - 0.000 0.000 0.000 2.80 - - 0.000 0.000 0.000 0.970 - 5 0.000 0.000 0.000 0.386 - 47 0.000 0.000 0.001 - 20 0.000 0.000 0.021 - - 0.000 0.000 0.003 - - 0.000 0.000 0.001 - - 0.000 0.000 0.001 - - 0.000 0.000 0.000 0.001 - | November 2022 Open price Price max Price min Last price Closing price price Volume Open Interest Open price price 0.000 0.000 0.000 6.19 - - 0.000 0.000 0.000 0.000 5.79 - - 0.000 0.000 0.000 0.000 4.80 - - 0.000 0.000 0.000 0.000 3.80 - - 0.000 0.000 0.000 0.000 2.80 - - 0.000 0.000 0.000 0.000 1.82 - - 0.000 0.000 0.000 0.000 0.970 - 5 0.000 0.000 0.000 0.000 0.386 - 47 0.000 0.000 0.000 0.000 0.021 - 0.000 0.000 0.000 0.000 0.001 - 0.000 0.000 0.000 0.000 0.001 - <td>November 2022 Open price Price max Price min Last price Closing price price Volume Open Interest Open price price Price max Price max Price min Last price Closing price price Volume Open Interest Open Price max Pr</td> <td> November 2022 Open</td> <td>Open price Price max Price min Last price Closing price Volume Open Interest Open price Open price Price max Price max Price min Last price Common price Open price Price max Price min Last price Common price Open price Price max Price min Last price Common price Open price Price max Price min Last price Common price Common price Open price Price max Price max Price min Last price Common price Common price Open price Price max Price max<td>November 2022 Open price of of price of</td><td>Open price of price of price of the price of th</td><td>Open price Price max <</td><td> November 2022 December 2022 Other Commonweal Price min Last price Closing price Volume Open Interest Open Price max Price min Last price Closing price Volume Open Interest Open Open </td><td> November 2022 Other Months Open Price max Price min Last price Closing price Volume Open Interest Open Price max Price min Last price Closing price Volume Open Interest Open Price max Price min Last price Closing price Volume Open Interest Volume Open Interest One One</td><td> November 2022 December 2022 Other Months </td><td> November 2022 December 2022 Other Months </td><td> November 2022 December 2022 Other Months Open Interest Open price Volume Open Interest price Open price Volume Open Interest price Open pri</td><td> November 2022 Other Months Price max Price min Last price Closing price price Volume Open Interest price Volume Open Open Interest price Open price Volume Open Interest price Open price O</td><td> November 2022 Open Price max Price min Last price Closing price Volume Open Interest price Open Price max Price min Last price Closing price Volume Open Interest price Open Price max Price min Last price Closing price Volume Open Interest Open Price max Price min Last price Closing price Volume Open Interest Open Price max Price min Last price Closing price Volume Open Interest Open Price max Price min Last price Closing price Volume Open Interest Open Price max Price min Last price Closing price Volume Open Interest Open Price max Price min Last price Closing price Volume Open Interest Open Price max Price min Last price Closing price Volume Open Interest Open Price max Price min Last price Closing price Volume Open Interest Open Op</td><td> November 2022 December 2022 Other Months November 2022 Other Months Open Interest Open Interest</td><td> November 2022 Section Price min Last price Closing price Volume Open Interest price Closing price Volume Open Interest price Closing price Volume Open Interest price Open Open Interest Volume Open Interest Volume Open Interest Open Open</td><td> November 2022 Other Months Pice max Pice min Last price Closing price Volume Open Interest price Open Open</td><td> November 2022 Section December 2022 Dece</td><td> November 2022 December 2022 Open Piter max Piter min Last price Closing price Volume Open Interest Open Piter max Piter min Last price Closing price Volume Open Interest Open Piter max Piter min Last price Closing price Volume Open Interest Open Piter max Piter min Last price Closing price Volume Open Interest Open Open Interest Open Open Interest Open Open</td><td> November 2022 Other Months Oth</td><td> Company Comp</td><td> Part Part </td><td> Process Proc</td></td> | November 2022 Open price Price max Price min Last price Closing price price Volume Open Interest Open price price Price max Price max Price min Last price Closing price price Volume Open Interest Open Price max Pr | November 2022 Open | Open price Price max Price min Last price Closing price Volume Open Interest Open price Open price Price max Price max Price min Last price Common price Open price Price max Price min Last price Common price Open price Price max Price min Last price Common price Open price Price max Price min Last price Common price Common price Open price Price max Price max Price min Last price Common price Common price Open price Price max Price max <td>November 2022 Open price of of price of</td> <td>Open price of price of price of the price of th</td> <td>Open price Price max <</td> <td> November 2022 December 2022 Other Commonweal Price min Last price Closing price Volume Open Interest Open Price max Price min Last price Closing price Volume Open Interest Open Open </td> <td> November 2022 Other Months Open Price max Price min Last price Closing price Volume Open Interest Open Price max Price min Last price Closing price Volume Open Interest Open Price max Price min Last price Closing price Volume Open Interest Volume Open Interest One One</td> <td> November 2022 December 2022 Other Months </td> <td> November 2022 December 2022 Other Months </td> <td> November 2022 December 2022 Other Months Open Interest Open price Volume Open Interest price Open price Volume Open Interest price Open pri</td> <td> November 2022 Other Months Price max Price min Last price Closing price price Volume Open Interest price Volume Open Open Interest price Open price Volume Open Interest price Open price O</td> <td> November 2022 Open Price max Price min Last price Closing price Volume Open Interest price Open Price max Price min Last price Closing price Volume Open Interest price Open Price max Price min Last price Closing price Volume Open Interest Open Price max Price min Last price Closing price Volume Open Interest Open Price max Price min Last price Closing price Volume Open Interest Open Price max Price min Last price Closing price Volume Open Interest Open Price max Price min Last price Closing price Volume Open Interest Open Price max Price min Last price Closing price Volume Open Interest Open Price max Price min Last price Closing price Volume Open Interest Open Price max Price min Last price Closing price Volume Open Interest Open Op</td> <td> November 2022 December 2022 Other Months November 2022 Other Months Open Interest Open Interest</td> <td> November 2022 Section Price min Last price Closing price Volume Open Interest price Closing price Volume Open Interest price Closing price Volume Open Interest price Open Open Interest Volume Open Interest Volume Open Interest Open Open</td> <td> November 2022 Other Months Pice max Pice min Last price Closing price Volume Open Interest price Open Open</td> <td> November 2022 Section December 2022 Dece</td> <td> November 2022 December 2022 Open Piter max Piter min Last price Closing price Volume Open Interest Open Piter max Piter min Last price Closing price Volume Open Interest Open Piter max Piter min Last price Closing price Volume Open Interest Open Piter max Piter min Last price Closing price Volume Open Interest Open Open Interest Open Open Interest Open Open</td> <td> November 2022 Other Months Oth</td> <td> Company Comp</td> <td> Part Part </td> <td> Process Proc</td> | November 2022 Open price of of price of | Open price of price of price of the price of th | Open price Price max < | November 2022 December 2022 Other Commonweal Price min Last price Closing price Volume Open Interest Open Price max Price min Last price Closing price Volume Open Interest Open Open | November 2022 Other Months Open Price max Price min Last price Closing price Volume Open Interest Open Price max Price min Last price Closing price Volume Open Interest Open Price max Price min Last price Closing price Volume Open Interest Volume Open Interest One One | November 2022 December 2022 Other Months | November 2022 December 2022 Other Months | November 2022 December 2022 Other Months Open Interest Open price Volume Open Interest price Open price Volume Open Interest price Open pri | November 2022 Other Months Price max Price min Last price Closing price price Volume Open Interest price Volume Open Open Interest price Open price Volume Open Interest price Open price O | November 2022 Open Price max Price min Last price Closing price Volume Open Interest price Open Price max Price min Last price Closing price Volume Open Interest price Open Price max Price min Last price Closing price Volume Open Interest Open Price max Price min Last price Closing price Volume Open Interest Open Price max Price min Last price Closing price Volume Open Interest Open Price max Price min Last price Closing price Volume Open Interest Open Price max Price min Last price Closing price Volume Open Interest Open Price max Price min Last price Closing price Volume Open Interest Open Price max Price min Last price Closing price Volume Open Interest Open Price max Price min Last price Closing price Volume Open Interest Open Op | November 2022 December 2022 Other Months November 2022 Other Months Open Interest Open Interest | November 2022 Section Price min Last price Closing price Volume Open Interest price Closing price Volume Open Interest price Closing price Volume Open Interest price Open Open Interest Volume Open Interest Volume Open Interest Open Open | November 2022 Other Months Pice max Pice min Last price Closing price Volume Open Interest price Open Open | November 2022 Section December 2022 Dece | November 2022 December 2022 Open Piter max Piter min Last price Closing price Volume Open Interest Open Piter max Piter min Last price Closing price Volume Open Interest Open Piter max Piter min Last price Closing price Volume Open Interest Open Piter max Piter min Last price Closing price Volume Open Interest Open Open Interest Open Open Interest Open Open | November 2022 Other Months Oth | Company Comp | Part Part | Process Proc |

Tuesday, 25 October, 2022

PIRAEUS FINANCIAL HOLD (CR)

(Contract Size: 100 Securities, Excercise Style: American, Physical Delivery)

						(Call Optio	ns													Put Op	otions					
			N	lovember 2022					[December 2022			Other Months				November 2022					D	ecember 2022			Other Months	
Excerise Price	Open price	Price max	Price min La	ast price Closing price	Volume	Open Interest	Open price	Price max	Price min L	ast price Closing price	Volume	Open Interes	Volume Open Interest	Open price	Price ma:	Price m	in Last price Closing price	Volume	Open Interest	Open price	Price max	Price min La	ast price Closing price	Volume	Open Interest	Volume Open Intere	est Excerise Price
0.500					-	-	0.000	0.000	0.000	0.761	-	-	_					-	-	0.000	0.000	0.000	0.001	-	-		0.005
0.550					-	-	0.000	0.000	0.000	0.712	-	-						-	-	0.000	0.000	0.000	0.001	-	-		0.006
0.600					-	-	0.000	0.000	0.000	0.662									-	0.000	0.000	0.000	0.001	-	-		0.006
0.650					-	-	0.000	0.000	0.000	0.612	-	-						-	-	0.000	0.000	0.000	0.001	-	-		0.007
0.700					-	-	0.000	0.000	0.000	0.562									-	0.000	0.000	0.000	0.001	-	-		0.007
0.750	0.000	0.000	0.000	0.511	-	-	0.000	0.000	0.000	0.512	-	-		0.000	0.000	0.000	0.001	-	-	0.000	0.000	0.000	0.001	-	-		0.008
0.800	0.000	0.000	0.000	0.461	-	-	0.000	0.000	0.000	0.463	-	-		0.000	0.000	0.000	0.001	-	-	0.000	0.000	0.000	0.002		-		0.008
0.850	0.000	0.000	0.000	0.411	-	-	0.000	0.000	0.000	0.413	-	-		0.000	0.000	0.000	0.002	-	-	0.000	0.000	0.000	0.001	-	-		0.009
0.900	0.000	0.000	0.000	0.362	-	-	0.000	0.000	0.000	0.364	-	-		0.000	0.000	0.000	0.001	-	-	0.000	0.000	0.000	0.001	-			0.009
0.950	0.000	0.000	0.000	0.312	-	-	0.000	0.000	0.000	0.316	-	-		0.000	0.000	0.000	0.001	-	-	0.000	0.000	0.000	0.003	-	-		0.010
1.000	0.000	0.000	0.000	0.264	-	-	0.000	0.000	0.000	0.270		-		0.000	0.000	0.000	0.003		2	0.000	0.000	0.000	0.007	-	-		0.010
1.100	0.000	0.000	0.000	0.176	-	-	0.000	0.000	0.000	0.186	-	-		0.000	0.000	0.000	0.014	-	5	0.000	0.000	0.000	0.023	-	-		0.011
1.200	0.000	0.000	0.000	0.103	-	-	0.000	0.000	0.000	0.118		-		0.000	0.000	0.000	0.042		-	0.000	0.000	0.000	0.055	-	-		0.012
1.300	0.000	0.000	0.000	0.053	-	-	0.000	0.000	0.000	0.070	-	-		0.000	0.000	0.000	0.092	-	-	0.000	0.000	0.000	0.106	-	-		0.013
1.400	0.000	0.000	0.000	0.024	-	-	0.000	0.000	0.000	0.038	-	-		0.000	0.000	0.000	0.163	-	-	0.000	0.000	0.000	0.174	-	-		0.014
1.500	0.000	0.000	0.000	0.010	-	-	0.000	0.000	0.000	0.019	-	-		0.000	0.000	0.000	0.248	-	-	0.000	0.000	0.000	0.256	-	-		0.015
1.600	0.000	0.000	0.000	0.003	-	-	0.000	0.000	0.000	0.009	-	-		0.000	0.000	0.000	0.342	-	-	0.000	0.000	0.000	0.346	-	-		0.016
1.700	0.000	0.000	0.000	0.001	-	-	0.000	0.000	0.000	0.004	-	-		0.000	0.000	0.000	0.440	-	-	0.000	0.000	0.000	0.442	-	-		0.017
1.800	0.000	0.000	0.000	0.001	-	-	0.000	0.000	0.000	0.002	-	-		0.000	0.000	0.000	0.540	-	-	0.000	0.000	0.000	0.540	-	-		0.018
1.900					-	-	0.000	0.000	0.000	0.001	-	-						-	-	0.000	0.000	0.000	0.640	-	-		0.019
2.000					-	-	0.000	0.000	0.000	0.002	-	-						-	-	0.000	0.000	0.000	0.740	-	-		0.020
2.200					-	-	0.000	0.000	0.000	0.001	-	-						-	-	0.000	0.000	0.000	0.940	-	-		0.022
2.400					-	-	0.000	0.000	0.000	0.001	-	-						-	-	0.000	0.000	0.000	1.14	-	-		0.024
	Totals:				0	0					0	0	0 0					0	7	-				0	0	0 0	
	Number	of Trades:				0						0	0						0.00						0	0	

Call Options

Year: 143 Trading Day No: 202 Tuesday, 25 October, 2022

(Contract Size: 100 Securities, Excercise Style: American, Physical Delivery)

Put Options

PPC (CR)

			Nover	mber 2022						December 2022			Other Months			N	lovember 2022					Dece	ember 2022			Other Months	
Excerise Price	Open price	Price max	Price min Last pri	ice Closing price	Volume	Open Interest	Open price	Price max	Price min L	ast price Closing price	Volume	Open Interest	Volume Open Interest	Open price	Price max	Price min La	st price Closing price	Volume	Open Interest	Open price	Price max	Price min Last p	rice Closing price	Volume	Open Interest	Volume Open Interest	Excerise Price
3.400						-	0.000	0.000	0.000	2.73	-	-						-	-	0.000	0.000	0.000	0.001		-		0.034
3.600	0.000	0.000	0.000	2.52		-	0.000	0.000	0.000	2.53	-			0.000	0.000	0.000	0.001	-		0.000	0.000	0.000	0.001				0.036
3.800	0.000	0.000	0.000	2.33		-	0.000	0.000	0.000	2.33	-			0.000	0.000	0.000	0.001	-		0.000	0.000	0.000	0.001				0.038
4.000	0.000	0.000	0.000	2.13		-	0.000	0.000	0.000	2.13	-	-		0.000	0.000	0.000	0.001		-	0.000	0.000	0.000	0.001				0.040
4.400	0.000	0.000	0.000	1.73	-	-	0.000	0.000	0.000	1.74	-	-		0.000	0.000	0.000	0.001	-	-	0.000	0.000	0.000	0.004	-	-		0.044
4.800	0.000	0.000	0.000	1.33		-	0.000	0.000	0.000	1.35	-	-		0.000	0.000	0.000	0.001		5	0.000	0.000	0.000	0.020				0.048
5.200	0.000	0.000	0.000	0.940		-	0.000	0.000	0.000	0.999	-	-		0.000	0.000	0.000	0.013	-	-	0.000	0.000	0.000	0.064		-		0.052
5.600	0.000	0.000	0.000	0.588		13	0.000	0.000	0.000	0.690	-	2		0.000	0.000	0.000	0.060	-	-	0.000	0.000	0.000	0.154		-		0.056
6.000	0.000	0.000	0.000	0.315		132	0.000	0.000	0.000	0.449	-	-		0.000	0.000	0.000	0.187	-	-	0.000	0.000	0.000	0.312		-		0.060
6.400	0.000	0.000	0.000	0.141		8	0.000	0.000	0.000	0.268	-	3		0.000	0.000	0.000	0.413	-	-	0.000	0.000	0.000	0.531		-		0.064
6.800	0.000	0.000	0.000	0.052	-	-	0.000	0.000	0.000	0.154	-	-		0.000	0.000	0.000	0.725	-	-	0.000	0.000	0.000	0.817	-	-		0.068
7.200	0.000	0.000	0.000	0.016	-	-	0.000	0.000	0.000	0.081	-	-		0.000	0.000	0.000	1.09	-	-	0.000	0.000	0.000	1.15	-	-		0.072
7.600	0.000	0.000	0.000	0.004	-	-	0.000	0.000	0.000	0.040	-	-		0.000	0.000	0.000	1.48	-	-	0.000	0.000	0.000	1.51	-	-		0.076
8.000	0.000	0.000	0.000	0.001	-	-	0.000	0.000	0.000	0.019	-	-		0.000	0.000	0.000	1.88	-	-	0.000	0.000	0.000	1.89	-	-		0.080
8.400					-	-	0.000	0.000	0.000	0.009	-	-						-	-	0.000	0.000	0.000	2.28	-	-		0.084
8.800					-	-	0.000	0.000	0.000	0.004	-	-						-	-	0.000	0.000	0.000	2.68	-	-		0.088
9.200						-	0.000	0.000	0.000	0.002	-							-		0.000	0.000	0.000	3.08				0.092
9.600					-	-	0.000	0.000	0.000	0.001	-	-						-	-	0.000	0.000	0.000	3.48	-	-		0.096
10.000						-	0.000	0.000	0.000	0.001	-	-						-	-	0.000	0.000	0.000	3.88		•		0.100
11.000					-	-	0.000	0.000	0.000	0.001	-	-						-	-	0.000	0.000	0.000	4.88	-	-		0.110
12.000						-	0.000	0.000	0.000	0.001	-	-						-	-	0.000	0.000	0.000	5.88		•		0.120
13.000					-	-	0.000	0.000	0.000	0.001	-	-						-	-	0.000	0.000	0.000	6.88	-	-		0.130
14.000					-	-	0.000	0.000	0.000	0.001	-	-						-	-	0.000	0.000	0.000	7.88	-	-		0.140
	Totals:				0	153					0	5	0 0					0	5					0	0	0 0	
	Number o	of Trades:				0	· 					0	0						0.00						0	0	=.

			Ми	ultilateral Trar	nsactions[1]		Bilateral	Transactions[2]	Stock Borrowing through OTC (volume)[3]
Lending Products	Underlying Title	Open Interest[5]	Volume(Offered)	Average Weighted	Transactions volume	Average Weighted	Transactions Volume	Average Weighted	Transactions Volume
ADMIEBOR	ADMIE (IPTO) HOLDING S.A. (CR)								122,668
AEGNBOR	AEGEAN AIRLINES (CR)	11,373			223	7.84%			51,910
ALPHABOR	ALPHA SERVICES HOLD (CR)								58,988,268
ALMYBOR	ALUMIL (CR)								
EEEBOR	CC HBC AG (CR)	16,714							70,546
CENERBOR	CENERGY HOLDINGS (CB)								
ELLAKTORBOR	ELLAKTOR (CR)	84,003							5,498
ELHABOR	ELVALHALCOR (CR)	50,866							64,887
EUROBBOR	EUROBANK HOLDINGS (CR)	764,421							34,134,612
EYDAPBOR	EYDAP S.A. (CR)	12,812							245,072
FGRPBOR	FOLLI FOLLIE (CR)								900,530
OYRKBOR	FOURLIS (CR)	625							18,250
GEKTERNABOR	GEK TERNA (CR)								12,565
SARBOR	GR. SARANTIS S.A. (CR)	1,945							71,840
EXAEBOR	HELLENIC EXCHANGES-A.S.E. (CR)	5,000							152,063
ELPEBOR	HELLENIQ ENERGY (CR)	8,000							163,887
NTRKBOR	INTRACOM HOLDINGS (CR)								
BELABOR	JUMBO SA (CR)	35,992			300	3.25%			478,577
.AMDABOR	LAMDA DEVELOPMENT SA (CR)								493,206
MIGBOR	MARFIN INVESTMENT GROUP (CR)	70,000							794,474
MOHBOR	MOTOR OIL (CR)	38,888			10,500	3.77%			312,208
IYTILBOR	MYTILINEOS (CR)	7,000			802	3.52%			254,850
TEBOR	NATIONAL BANK (CR)	98,414			1	5.75%			10,303,145
PAPBOR	OPAP (CR)	89,120							1,453,762
ITOBOR	OTE (CR)	34,665			8,708	4.71%			991,532
PABOR	P.P.A. S.A. (CR)	2,614							65,487
PEIRBOR	PIRAEUS FINANCIAL HOLD (CR)								780,449
PLAISBOR	PLAISIO COMPUTERS SA (CR)								
PPCBOR	PPC (CR)	2,103							3,097,505
QUALBOR	QUALITY & RELIABILITY SA (CR)								
QUESTBOR	QUEST HOLDINGS (CR)	1,487							82,458

Stock Lending Notes

- [1] Multilateral contracts Lending or Borrowing as per Methods 8-1, 8-2 and 8-3-3 (According to ATHEX BoD Resolution No.17)
- [2] Billateral Contracts Lending or Borrowing as per Methods 8-3-1 and 8-3-2 (According to ATHEX BoD Resolution No.20)
- [3] The information concerning OTC Stock Borrowing Transactions is based on the statements of the Dematerialised Securities System (DSS) operators involved and refers to volumes that have been registered up until the previous working day.
- [4] Average Price (Volume weighted)
- [5] The Data concerning Open Interest before the start of trading session

Hellenic Exchanges – Athens Stock Exchange S.A. Market Analysis & Communication Unit

Daily Official List Year: 143 Trading Day No: 202

Section 7: Stock Lending Analytic Figures

Tuesday, 25 October, 2022

			Mı	ultilateral Tran	sactions[1]		Bilateral [*]	Transactions[2]	Stock Borrowing through OTC (volume)[3]
Lending Products	Underlying Title	Open Interest[5]	Volume(Offered)	Average Weighted	Transactions volume	Average Weighted	Transactions Volume	Average Weighted	Transactions Volume
TENERGYBOR	TERNA ENERGY (CR)	350							45,964
TITCBOR	TITAN CEMENT (CB)	20,044							222,011
VIOBOR	VIOHALCO SA/NV (CB)	27,967							

Stock Lending Notes

- [1] Multilateral contracts Lending or Borrowing as per Methods 8-1, 8-2 and 8-3-3 (According to ATHEX BoD Resolution No.17)
- [2] Billateral Contracts Lending or Borrowing as per Methods 8-3-1 and 8-3-2 (According to ATHEX BoD Resolution No.20)
- [3] The information concerning OTC Stock Borrowing Transactions is based on the statements of the Dematerialised Securities System (DSS) operators involved and refers to volumes that have been registered up until the previous working day.
- [4] Average Price (Volume weighted)
- [5] The Data concerning Open Interest before the start of trading session

Hellenic Exchanges – Athens Stock Exchange S.A. Market Analysis & Communication Unit

Section 7, 2/2

Daily Official ListYear: 143 Trading Day No: 202Appendix A: Sectors codification for listed companiesTuesday, 25 October, 2022

Sectors codification for listed companies

	Jamoatton for hotoa demparitos		
12003 -	ETF	10101010	Computer Services
10101015	Software	10102030	Computer Hardware
15101010	Telecommunications Equipment	15102015	Telecommunications Services
20101010	Health Care Facilities	20101025	Health Care Services
20102010	Medical Equipment	20103015	Pharmaceuticals
30101010	Banks	30202000	Diversified Financial Services
30202010	Asset Managers & Custodians	30202015	Investment Services
30204000	Closed End Investments	30302010	Full Line Insurance
30302015	Insurance Brokers	30302025	Property and Casualty Insurance
35101010	Real Estate Holding and Development	35101015	Real Estate Services
35102000	Diversified REITs	35102030	Office REITs
40201040	Rental & Leasing Services: Consumer	40202010	Home Construction
40202015	Household Furnishings	40202020	Household Appliance
40203040	Electronic Entertainment	40203045	Toys
40204020	Clothing & Accessories	40301010	Entertainment
40301030	Publishing	40301035	Radio & TV Broadcasters
40401010	Diversified Retailers	40401020	Apparel Retailers
40401025	Home Improvement Retailers	40401030	Specialty Retailers
40501010	Airlines	40501015	Travel & Tourism
40501020	Casinos & Gambling	40501025	Hotels & Motels
45101015	Distillers & Vintners	45101020	Soft Drinks
45102010	Farming Fishing Ranching & Plantations	45102020	Food Products
45103010	Tobacco	45201010	Food Retailers & Wholesalers
45201020	Personal Products	50101010	Construction
50101020	Building Roof/Wallboard and Plumbing	50101030	Cement
50101035	Building Materials: Other	50202010	Electrical Components
50203000	Diversified Industrials	50203015	Plastics
50203030	Containers & Packaging	50204000	Machinery: Industrial
50204020	Machinery: Construction & Handling	50205010	Industrial Suppliers
50205020	Back Office Support HR & Consulting	50205030	Forms & Bulk Printing Services
50206015	Commercial Vehicles & Parts	50206030	Marine Transportation
50206060	Transportation Services	55101000	Diversified Materials
55101020	Textile Products	55102000	General Mining
55102010	Iron & Steel	55102015	Metal Fabricating
55102035	Aluminum	60101020	Oil Refining and Marketing
65101010	Alternative Electricity	65101015	Conventional Electricity
65102030	Water		

