
Hellenic Exchanges – Athens Stock Exchange S.A.

23

Ημερήσιο Δελτίο Συναλλακτικής Δραστηριότητας

Daily Official List of Trading Activity

Thursday, 11 May, 2023 Year: 144 Trading Day No: 87





Daily Official List

Year: 144 Trading Day No: 87

Thursday, 11 May, 2023

Disclaimer:

Hellenic Exchanges-Athens Stock Exchange S.A endeavours to ensure that the data and other material ("Information") presented on the Daily Official List are accurate and complete, but it is not liable for any errors or omissions of data or /and for the accuracy, credibility, updating and completeness of the aforesaid information nor it has any liability arising directly or indirectly from the use of the above Information.

The Company is not liable for the accuracy of the data included in listed companies' announcements. Only the sender of such an announcement is fully and solely liable for any infringement of third party's rights from the content of such announcement, All contents of the Daily Official List are provided only for information purposes and do not constitute investment advice or solicitation to invest in securities or other products listed for trading on the Exchange.

You acknowledge and agree that the Company is the owner of any property rights related to any Information appearing on the Daily Official List including intellectual property rights copyright, trademarks, etc.

The above data are a property of the Hellenic Exchanges-Athens Exchange and are copyright protected. Users are forbidden to reproduce, modify, copy, sale, transmit or redistribute, by all reproduction means and methods, part or the whole of the above data, without reference to their source.

The commercial exploitation of these data is, also, forbidden by third parties. Hellenic Exchanges-Athens Exchange does not carry any responsibility, direct or indirect, derived from usage or accidental alteration of the above data when used by third parties.

Hellenic Exchanges – Athens Stock Exchange S.A.

110 Athinon Ave.,10442 Athens, Tel: (210) 33.66.800, Fax: (210) 32.13.938 www.athexgroup.gr

Thessalonica Stock Exchange Center (T.S.E.C)

Athex Members Guarantee Fund

16-18 Katouni Str., Thessalonica 546 25 Tel: (2310) 567.667, Fax: (2310) 530.545 14-16 Fidiou Str., Athens 106 78, Tel: (210) 33.04.682, Fax: (210) 33.04.155

Hellenic Republic Capital Market Commission

1 Kolokotroni Str. & 1 Stadiou Str., Athens 10562 Tel: (210) 33.77.100 Fax: (210) 33.77.173

Hellenic Exchanges – Athens Stock Exchange S.A. Market Analysis & Communication Unit Daily Official List

Year: 144 Trading Day No: 87

Thursday, 11 May, 2023

Table of Contents

Section 1: Statistical Figures of Securities, Derivatives and Lending

Summary of Markets

Athex Indices

Analytic Figures for Athex Market's Boards and Categories

Trading Details by Athex Sectors and Financial Instruments (ETFs)

Top 10 best & worst performing Shares

Derivatives Summary

Section 2: Analytic Figures of Shares Transactions

Analytic Figures of Shares Transactions

Shares' Notes

Section 3: Figures of Securities Transactions

Securities Blocks Details

Shares Rights Details

Stock Borrowing

Forced Sales Details

Forced Sales Registered Shares

Exchange Traded Funds (ETFs) Characteristics

Section 5: Bonds traded in Fixed Income Assets Market

Convertible Corporate Bonds - Regulated Market

Non Convertible Corporate Bonds - Regulated Market

Government Bonds

Treasury Bills & Zero Coupon Government Bonds

Government Bonds Traded with the Open Outcry Method

State Banks Bonds

Section 6: Additional Infos

Athex & ATHEXClear Members List

List of Stocks under Market Making operations

Section 7: Derivatives Market Analytic Figures

Index Futures

Stock Futures

Index Options

Stock Options

Stock Lending Analytic Figures

Appendix A: Sectors codification for listed companies

Section codification follows the corresponding from the Greek version of Daily Official List for reference purposes.

0.98%

1.21%

7.04%

13.63%

85.66%

33.02%

12.85%

15.53%

1,607

183

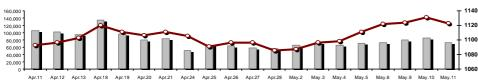
2,373

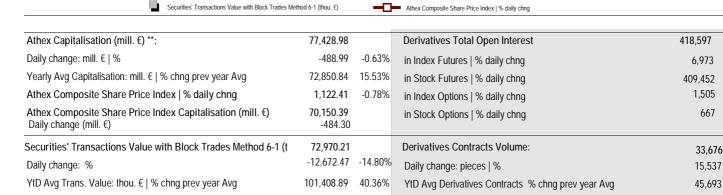
1,500

0

Summary of Markets







-8.89% 44.11% **Derivatives Trades Number:**

YtD Avg Trades number % chng prev year Avg

Daily change: number | %

Multilateral Lending

Bilateral Lending

10,392.56

0.25

1,161.06

25.535

-3,291

35,608

6

1 182

Securities: Transactions volume with Block Trades Method 6-1 (tho	22,357.0	6
Daily change: thou. pieces %	-2,182.27	
YtD Avg Volume: % chng prev year Avg	40,855.64	4
Blocks Transactions Volume of Method 6-1 (thou. Pieces)	1,385.15	
Blocks Transactions Volume of Method 6-2 & 6-3 (thou. Pieces)	0.02	
Bonds Transactions Volume	1,263,000	

Blocks Transactions Value of Method 6-1 (thou. €)

Bonds Transactions Value (thou.€)

Daily change: number | %

Number of Blocks Method 6-1

Number of Bonds Transactions

Number of Blocks Method 6-2 & 6-3


Blocks Transactions Value of Method 6-2 & 6-3 (thou. €)

Securities' Trades Number with Block Trades Method 6-1

YtD Avg Trades number % chng prev year Avg

Lending Total Open Interest	319,085	
Daily change: pieces %	-89,439	-21.89%
Lending Volume (Multilateral/Bilateral)	1,500	
Daily change: pieces %	1,200	

	Lending Trades Number:	1	
-11.42%	Daily change: %	-3	
21.04%	Multilateral Lending Trades Number	1	
	Bilateral Lending Trades Number	0	





Athex Composite Share Price Index at 10/05/2023

Daily Fluctuation of Athex Composite Share Price Index at 11/05/2023

Athex Indices									
Index name	11/05/2023	10/05/2023	pts.	%	Min	Max	Year min	Year max	Year change
Athex Composite Share Price Index	1,122.41 Œ	1,131.21	-8.80	-0.78%	1,120.70	1,135.50	929.79	1,140.96	20.72% #
Athex ESG Index	1,281.10 Œ	1,292.19	-11.09	-0.86%	1,279.00	1,297.49	1,057.52	1,311.72	21.12% #
FTSE/Athex Large Cap	2,737.69 Œ	2,762.35	-24.66	-0.89%	2,732.99	2,773.41	2,250.77	2,795.71	21.59% #
FTSE/Athex Mid Cap Index	1,644.65 Œ	1,656.28	-11.63	-0.70%	1,639.20	1,657.98	1,411.43	1,660.73	16.52% #
FTSE/ATHEX High Dividend Yield Index	3,444.54 Œ	3,469.08	-24.54	-0.71%	3,435.40	3,476.25	3,028.28	3,547.10	13.75% #
FTSE/ATHEX Global Traders Index Plus	3,161.58 Œ	3,181.87	-20.29	-0.64%	3,148.08	3,186.78	2,616.09	3,217.08	20.85% #
FTSE/ATHEX Mid & Small Cap Factor-Weighted Ind	4,819.58 Œ	4,872.64	-53.06	-1.09%	4,798.98	4,877.43	4,353.12	4,965.04	9.65% #
ATHEX Select Index Plus	3,638.15 Œ	3,666.62	-28.47	-0.78%	3,634.10	3,670.86	3,071.06	3,706.63	18.47% #
ATHEX Select Index	5,432.68 Œ	5,453.44	-20.76	-0.38%	5,417.47	5,477.82	4,343.88	6,091.85	25.07% #
FTSE/Athex Market Index	656.42 Œ	661.30	-4.88	-0.74%	655.32	664.36	539.21	664.36	21.71% #
Athex Composite Index Total Return Index	1,992.22 Œ	2,007.52	-15.30	-0.76%	1,989.18	2,015.45	1,641.17	2,015.89	21.39% #
FTSE/Athex Large Cap Total Return	4,402.14 Œ	4,441.79	-39.65	-0.89%			3,623.42	4,441.79	22.25% #
FTSE/Athex Mid Cap Total Return	2,168.42 Œ	2,183.75	-15.33	-0.70%			1,881.61	2,183.75	16.73% #
Hellenic Mid & Small Cap Index	1,576.98 Œ	1,590.62	-13.64	-0.86%	1,575.12	1,592.53	1,365.14	1,599.85	15.52% #
FTSE/Athex Banks	860.06 Œ	876.46	-16.40	-1.87%	854.21	878.04	640.09	954.15	34.27% #
FTSE/Athex Insurance	2,698.12 Œ	2,751.62	-53.50	-1.94%	2,675.19	2,751.62	2,652.26	3,042.07	-8.07% Œ
FTSE/Athex Financial Services	1,071.22 #	1,067.51	3.71	0.35%	1,053.59	1,074.93	672.72	1,375.02	56.29% #
FTSE/Athex Industrial Goods & Services	5,801.15 Œ	5,829.72	-28.57	-0.49%	5,783.64	5,849.98	4,603.86	6,374.93	25.07% #
FTSE/Athex Retail	1,136.19 Œ	1,138.77	-2.58	-0.23%	1,123.86	1,138.77	901.21	1,154.60	26.07% #
FTSE/ATHEX Real Estate	3,812.46 Œ	3,871.90	-59.44	-1.54%	3,812.46	3,891.61	3,783.96	4,461.05	-6.40% Œ
FTSE/Athex Consumer Goods & Services	12,761.39 Œ	12,798.74	-37.35	-0.29%	12,547.30	12,850.53	8,974.47	12,850.53	39.35% #
FTSE/Athex Food & Beverage	10,887.40 #	10,766.38	121.02	1.12%	10,766.38	10,945.07	8,101.49	10,945.07	28.60% #
FTSE/Athex Basic Resources	7,408.29 Œ	7,493.87	-85.58	-1.14%	7,408.29	7,512.67	6,463.31	7,812.43	14.16% #
FTSE/Athex Construction & Materials	3,795.47 Œ	3,816.00	-20.53	-0.54%	3,777.53	3,850.32	3,204.90	3,850.32	18.43% #
FTSE/Athex Energy	5,002.34 Œ	5,007.12	-4.78	-0.10%	4,964.12	5,033.35	4,780.16	5,856.79	-0.55% Œ
FTSE/Athex Travel & Leisure	2,742.09 Œ	2,794.37	-52.28	-1.87%	2,742.09	2,799.03	2,196.17	2,799.03	23.67% #
FTSE/Athex Technology	2,331.95 Œ	2,372.94	-40.99	-1.73%	2,331.26	2,374.93	2,047.81	2,396.71	13.52% #
FTSE/Athex Telecommunications	3,760.60 #	3,735.22	25.38	0.68%	3,735.22	3,788.40	3,511.53	4,391.80	-7.64% Œ
FTSE/Athex Utilities	5,156.73 Œ	5,217.74	-61.01	-1.17%	5,155.33	5,276.52	4,598.77	5,289.37	12.13% #
FTSE/Athex Health Care	396.25 Œ	398.51	-2.26	-0.57%	396.25	407.57	390.59	469.84	-5.40% Œ
FTSE/Athex Personal Products	7,217.89 #	7,208.99	8.90	0.12%	7,188.45	7,265.74	6,441.87	7,905.24	9.26% #
Athex All Share Index	270.43 Œ	272.14	-1.71	-0.63%	270.43	270.43	231.11	272.14	17.46% #
MSCI GREECE REBASED	4,315.37 Œ	4,366.71	-51.34	-1.18%	4,303.50	4,379.26	4,125.04	4,379.26	¬
Hellenic Corporate Bond Index	121.81 #	121.61	0.20	0.17%			118.78	121.81	2.37% #
Hellenic Corporate Bond Price Index	87.18 #	87.04	0.14	0.16%			85.96	87.55	1.11% #
N 4 FTOF/M 400							00/05/0000		

Note 1: FTSE/Med 100, Hellenic Corporate Bond Price Index and Hellenic Corporate Bond Index closing prices refer to the previous trading day of 09/05/2023.

Note 2: The Hellenic Mid & Small Cap Index is a Customized index calculated by the Athens Exchange.

Analytic Figures for Athex Market's Boards and Categories

	Total Traded Securities	Main Market	Surveillance	xchange Traded Funds (ETFs)	
Totals	114	104	9	1	
Gain / Lose / Same:	32 / 62 / 20	30 / 59 / 15	2/2/5	0/1/0	
Athex Capitalisation (mill. €) **	77,428.98	77,076.27	352.71		
Daily Average Trans/ons Value(thou.€)	101,408.89	101,150.27	268.98	36.15	
Transactions Value	72,970.46	72,702.77	129.16	138.53	
Main Board:	62,577.66	62,309.97	129.16	138.53	
Blocks Board 6_2_3:	10,392.80	10,392.80	0.00	0.00	
Forced Sales Board:	0.00	0.00	0.00	0.00	
Special Terms Board:	0.00	0.00	0.00	0.00	
Daily Average Transactions Volume	40,855,636	39,614,978	1,247,487	1,416	
Transactions Volume	22,357,075	21,659,723	692,351	5,001	
Main Board:	20,971,906	20,274,554	692,351	5,001	
Blocks Board 6_2_3:	1,385,169	1,385,169	0	0	
Forced Sales Board:	0	0	0	0	
Special Terms Board:	0	0	0	0	
Daily Average Number of Trades	35,608	35,348	257	3	
Number of Trades	25,536	25,411	122	3	
Main Board:	25,529	25,404	122	3	
Blocks Board 6_2_3:	7	7	0	0	
Forced Sales Board:	0	0	0	0	
Special Terms Board:	0	0	0	0	

Trading Details by Athex Sectors and Financial Instruments (ETFs)

Code	Sectors	Gain / Lose / Same	Number of Trades	Transactions Volume	Transactions Value	% of Total Trans. Value
3010 -	Banks	0/6/0	8,730	16,422,468	28,227,861.33	38.68%
5510 -	Basic Resources	6/7/0	811	262,039	693,205.34	0.95%
5010 -	Construction & Materials	5/5/2	1,978	706,912	3,526,963.23	4.83%
4020 -	Consumer Products & Services	0/2/4	1,358	293,434	3,803,365.28	5.21%
6010 -	Energy	1/2/1	1,567	205,245	2,905,299.06	3.98%
12000 -	Financial Instruments	0/1/0	3	5,001	138,527.39	0.19%
3020 -	Financial Services	2/1/1	607	270,565	1,133,073.21	1.55%
4510 -	Food Beverage & Tobacco	3/2/2	288	49,392	1,160,441.64	1.59%
2010 -	Health Care	0/3/0	186	272,878	128,807.42	0.18%
5020 -	Industrial Goods & Services	5/9/1	2,489	952,930	6,334,110.26	8.68%
3030 -	Insurance	0/1/0	8	1,205	4,248.05	0.01%
4030 -	Media	1/0/0	5	3,150	1,647.60	0.00%
4520 -	Personal Care, Drug & Grocery Stores	1/1/1	108	29,144	168,509.29	0.23%
3510 -	Real Estate	1/6/3	563	130,040	527,541.57	0.72%
4040 -	Retail	2/2/0	124	46,555	172,444.65	0.24%
1010 -	Technology	2/7/1	859	213,434	635,004.35	0.87%
1510 -	Telecommunications	2/0/0	1,438	308,659	4,148,895.08	5.69%
4050 -	Travel & Leisure	1/3/3	1,794	571,304	5,635,242.80	7.72%
6510 -	Utilities	0/4/1	2,620	1,612,720	13,625,272.31	18.67%

Top 10 best & worst performing Shares

		Main	Market		
With positive Price change	Closing price	change	With negative Price change	Closing price	change
KRI-KRI S.A. (CR)	7.1	2.31% #	TPA SA (CR)	24.3	-4.33% Œ
CPI SA (CR)	0.6	2.04% #	LAVIPHARM SA (CR)	0.438	-2.67% Œ
CC HBC AG (CR)	29.1	1.11% #	QUEST HOLDINGS (CR)	4.855	-2.51% Œ
ELLAKTOR (CR)	2.045	0.99% #	AEGEAN AIRLINES (CR)	7.7	-2.41% Œ
AUSTRIACARD (CB)	11.9	0.85% #	ALPHA SERVICES HOLD (CR)	1.1865	-2.18% Œ
PETROPOULOS PETROS (CR)	7.36	0.82% #	EUROBANK HOLDINGS (CR)	1.4115	-2.15% Œ
OTE (CR)	13.46	0.67% #	EPSILON NET (CR)	7.9	-2.11% Œ
TITAN CEMENT (CB)	15.6	0.52% #	NATIONAL BANK (CR)	5.174	-2.04% Œ
HELLENIC EXCHANGES-A.S.E. (CR)	4.18	0.48% #	ELVALHALCOR (CR)	1.68	-1.87% Œ
ELTON SA (CR)	2.45	0.41% #	LAMDA DEVELOPMENT SA (CR)	5.6	-1.84% Œ
With the highest Transactions Value	Value (thou. €)	change	With the highest Transactions Volume	Volume	change
PPC (CR)	12,318.17	-1.67% Œ	ALPHA SERVICES HOLD (CR)	7,755,657	-2.18% Œ
ALPHA SERVICES HOLD (CR)	9,293.59	-2.18% Œ	EUROBANK HOLDINGS (CR)	4,330,320	-2.15% Œ
PIRAEUS FINANCIAL HOLD (CR)	7,857.18	-0.43% Œ	PIRAEUS FINANCIAL HOLD (CR)	3,389,755	-0.43% Œ
EUROBANK HOLDINGS (CR)	6,138.32	-2.15% Œ	PPC (CR)	1,480,004	-1.67% Œ
MYTILINEOS (CR)	5,221.98	-0.47% Œ	NATIONAL BANK (CR)	945,828	-2.04% Œ
OPAP (CR)	5,101.51	-1.82% Œ	OPAP (CR)	314,221	-1.82% Œ
NATIONAL BANK (CR)	4,924.77	-2.04% Œ	OTE (CR)	307,593	0.67% #
OTE (CR)	4,142.09	0.67% #	LAVIPHARM SA (CR)	264,809	-2.67% Œ
JUMBO SA (CR)	3,579.29	-0.26% Œ	HELLENIC EXCHANGES-A.S.E. (CR)	263,031	0.48% #
MOTOR OIL (CR)	2,198.42	-0.09% Œ	MYTILINEOS (CR)	205,969	-0.47% Œ

Note: Stocks that are not included in the "Under Supervision" category, and the transactions value is more than 10,000 €.

Derivatives Summary

Derivatives Summary			
	Number of Trades	Volume	Open Interest
Index Futures	163	782	6,973
FTSE/Athex Banks	18	144	1,071
FTSE/Athex Large Cap	138	568	5,878
MSCI GREECE REBASED	7	70	24
Stock Futures	1,438	32,789	409,452
ADMIE (IPTO) HOLDING S.A. (CR)	3	20	12,525
AEGEAN AIRLINES (CR)	0	0	1,806
ALPHA SERVICES HOLD (CR)	275	17,700	163,649
AUTOHELLAS SA (CR)	0	0	83
AVAX S.A. (CR)	1	5	354
CC HBC AG (CR)	7	17	240
CENERGY HOLDINGS (CB)	19	127	6,048
ELLAKTOR (CR)	11	39	827
ELVALHALCOR (CR)	0	0	1,304
EUROBANK HOLDINGS (CR)	134	4,158	29,828
EYDAP S.A. (CR)	3	8	513
FOURLIS (CR)	0	0	1,625
GEK TERNA (CR)	9	20	8,175
HELLENIC EXCHANGES-A.S.E. (CR)	57	196	1,643
HELLENIQ ENERGY (CR)	1	5	1,653
INTRACOM HOLDINGS (CR)	3	17	4,616
INTRAKAT (CR)	39	534	8,522
JUMBO SA (CR)	6	14	387
LAMDA DEVELOPMENT SA (CR)	4	6	5,855
MIG (CR)	0	0	1,377
MOTOR OIL (CR)	26	94	1,876
MYTILINEOS (CR)	67	182	3,855
NATIONAL BANK (CR)	207	3,409	19,405
OPAP (CR)	9	65	1,785
OTE (CR)	52	254	10,628
P.P.A. S.A. (CR)	0	0	361
PIRAEUS FINANCIAL HOLD (CR)	221	4,760	78,976
PPC (CR)	196	913	24,445
QUEST HOLDINGS (CR)	0	0	24,443
TERNA ENERGY (CR)	25	54	10,351
TITAN CEMENT (CB)	53	163	831
VIOHALCO SA/NV (CB)	10	29	5,812
Index Options	6	105	1,505
·			
FTSE/Athex Large Cap	6	105	1,505
Stock Options	0	0	667
ALPHA SERVICES HOLD (CR)	0	0	49
NATIONAL BANK (CR)	0	0	278
OPAP (CR)	0	0	116
OTE (CR)	0	0	4
PIRAEUS FINANCIAL HOLD (CR)	0	0	28
PPC (CR)	0	0	192
Total Derivatives Traded	1,607	33,676	418,597

48,624,764 0.080 0.23 0.46 0.65 24/04/2023 0 190,162,681 0.7/07/2022 2 3,710,677,508 0.220 0.2/05/2008 2 52,131,944 1.00 0.1102 30/06/2022 2 305,635,185 2.18 0.1 0.1 0.3 11/01/2023 0 83,600,000 0.880 03/07/2007 2 160,523,985 0.300 12/08/2008 3 136,059,759 0.880 0.77 0.77 21/03/2023 0 176,736,715 0.300 26/04/2007 2 31,317,025 0.400 26/04/2007 1 107,222,688 0.440 (0.5667) 17/06/2022 2	Dividends [1] 2021 2	[1] Date 2022 Divider	of Last Coupon Id [2] Right	Note	Shares	Closing price	% change	Previous closing price/date	Open price		Price Last Av max price price		Last Ask [7]	P/E after ta:	_x Year	Volume	Trades 1	ransactions Value[8]	Company Mkt Value (thou. €		year high	
45,033,921 0.050	Liquidi	dity Class	5																			
18,176,934 1.00		07/04	1/2008 18/04/20	17	ALPHA SERVICES HOLD (CR)	1.1865	-2.18 (E	1.213 10/05/2023	1.219	1.1775	1.219 1.1865	1.198 5000@1.18	500@1.19			7,755,657	2,806	9,293,589.1	2,786,980.01	1.0015 1.	.513	30101010
48,624,764 0.080 0.23 0.46 0.65 24/04/2023 0.190,162,681 0.65 24/04/2023 0.65 190,162,681 0.7/07/2022 2.3 372,553,049 6.70 0.64 0.71 0.7/07/2022 2.3 3,710,677,508 0.220 0.205/2008 2.2 0.206/2022 300,66/2022 300,66/2022 300,66/2022 300,66/2022 300,66/2022 300,66/2022 300,77/2007 1101/2023 0.3 1101/2023 0.3 1101/2023 0.3 1101/2023 0.3 1101/2023 0.3 1101/2023 0.3 1101/2023 0.3 0.3/07/2007 0.3 1101/2023 0.3 0.3/07/2007 0.3 1103/07/2007 0.0 0		04/0	5/2008 27/03/202	23	ATTICA BANK S.A. (CR)	12.72	-0.31 Œ	12.76 10/05/2023	12.8	12.72	12.94 12.72	12.783 110@12.50	39@12.94			147	13	1,879.0	572,831.48	10.62 48	8.75	30101010
190,162,681			27/01/202	23	AUSTRIACARD (CB)	11.9	$0.85\mathrm{p}$	11.8 10/05/2023	11.7	11.7	12 11.9	11.846 32@11.80	79@11.90			4,243	43	50,261.30	216,305.51	10.4 13	3.42	10101010
372,553,049 6.70 0.64 0.71 07/07/2022 3,710,677,508 0.220 02/05/2008 2 52,131,944 1.00 0.1102 30/06/2022 2 305,635,185 2.18 0.1 0.1 0.3 11/01/2023 3 83,600,000 0.880 03/07/2007 2 160,523,985 0.300 21/08/2008 3 12/08/2008 3 176,736,715 0.300 22/00/2007 3 30/05/2007 3 30/05/2007 3 31,317,025 0.400 26/04/2007 1 17/06/2022 17/06/2022 17/06/2022 17/06/2022 17/06/2022 1 03/06/2022 1 03/06/2022 1 03/06/2022 1 17/06/2022 1 17/06/2022 1 01/07/2011 2 232,000,000 2.12 0.1069 0.0854 0.0682 29/08/2022 2 </td <td>3 0.46</td> <td>0.65 24/04</td> <td>1/2023 05/12/202</td> <td>22</td> <td>AUTOHELLAS SA (CR)</td> <td>13.2</td> <td>-0.60 (E</td> <td>13.28 10/05/2023</td> <td>13.26</td> <td>13.12</td> <td>13.34 13.2</td> <td>13.225 80@13.12</td> <td>300@13.22</td> <td></td> <td></td> <td>14,440</td> <td>149</td> <td>190,968.02</td> <td>641,846.88</td> <td>10.06</td> <td>13.6</td> <td>40201040</td>	3 0.46	0.65 24/04	1/2023 05/12/202	22	AUTOHELLAS SA (CR)	13.2	-0.60 (E	13.28 10/05/2023	13.26	13.12	13.34 13.2	13.225 80@13.12	300@13.22			14,440	149	190,968.02	641,846.88	10.06	13.6	40201040
3,710,677,508 0.220 02/05/2008 22 52,131,944 1.00 0.1102 30/06/2022 2 305,635,185 2.18 0.1 0.1 0.3 11/01/2023 3 83,600,000 0.880 0.30/07/2007 160,523,985 0.300 12/08/2008 3 136,059,759 0.880 0.77 0.77 21/03/2023 3 176,736,715 0.300 30/05/2007 3 3,317,025 0.400 26/04/2007 107,222,688 0.440 (0.5667) 17/06/2022 17/06/2022 17/06/2022 17/06/2022 17/06/2022 11/06/2022 1			07/12/20	16	CENERGY HOLDINGS (CB)	4.63	-0.32 (E	4.645 10/05/2023	4.64	4.6	4.67 4.63	4.632 10705@4.60	1823@4.63			151,626	367	702,379.99	880,453.21	3.015	4.77	50202010
52,131,944 1.00	4 0.71	07/07	7/2022 29/04/20	13	CC HBC AG (CR)	29.1	1.11 p	28.78 10/05/2023	29	29	29.26 29.1	29.155 2@29.02	274@29.10			38,112	209	1,111,143.13	10,841,293.73	21.54 29	9.26	45101020
305,635,185 2.18		02/05	5/2008 20/05/20	19	EUROBANK HOLDINGS (CR)	1.4115	-2.15 (E	1.4425 10/05/2023	1.442	1.3865	1.447 1.4115	1.418 952@1.40	6002@1.41			4,330,320	2,154	6,138,322.99	5,237,621.30	1.0495 1.4	935	30101010
83,600,000 0.880 03/07/2007 160,523,985 0.300 12/08/2008 136,059,759 0.880 0.77 0.77 21/03/2023 176,736,715 0.300 26/04/2007 31,317,025 0.400 26/04/2007 107,222,688 0.440 (0.5667) 17/06/2022 78,325,475 03/06/2022 278,325,475 03/06/2022 2144,321,516 0.300 01/07/2011 232,000,000 2.12 0.1069 0.0854 0.0682 29/08/2022 29/08/2022 90,167,100 0.500 03/06/2019 3382,000,000 2.48 03/06/2019 3382,000,000 2.48 20/07/2015 914,715,153 1.00 16/05/2008 3375,241,586 0.390 0.01 0.03 05/07/2011 60,348,000 0.420 0.07 0.1515 08/06/2022 106,500,000 0.400	0.1102	30/06	6/2022 23/07/20	19	FOURLIS (CR)	3.98	-0.25 (E	3.99 10/05/2023	3.95	3.93	3.99 3.98	3.959 500@3.96	2442@3.99			34,397	88	136,171.15	207,485.14	3.26	4.03	40401010
160,523,985 0.300 12/08/2028 136,059,759 0.880 0.77 0.77 21/03/2023 176,736,715 0.300 26/04/2007 31,317,025 0.400 26/04/2007 107,222,688 0.440 (0.5667) 17/06/2022 78,325,475 03/06/2022 2 144,321,516 0.300 01/07/2011 232,000,000 2.12 0.1069 0.0854 0.0682 29/08/2022 90,167,100 0.500 03/06/2019 3 382,000,000 2.48 01/08/2011 0 382,000,000 2.48 01/08/2011 0 914,715,153 1.00 05/07/2015 0 914,715,156 0.390 0.01 0.03 05/07/2011 0 60,348,000 0.420 0.07 0.1515 08/06/2022 0	1 0.1	0.3 11/0	1/2023 01/10/200	03	HELLENIQ ENERGY (CR)	7.37	-0.14 (E	7.38 10/05/2023	7.37	7.27	7.43 7.37	7.332 250@7.31	734@7.37			93,495	497	685,461.95	2,252,531.31	6.93	8.68	60101020
136,059,759 0.880 0.77 0.77		03/07	7/2007 23/09/202	22	INTRACOM HOLDINGS (CR)	1.812	-1.52 Œ	1.84 10/05/2023	1.83	1.812	1.874 1.812	1.838 1580@1.81	100@1.84			76,780	160	141,138.82	151,483.20	1.678	2.12	10101010
176,736,715 0.300 30/05/2007 31,317,025 0.400 26/04/2007 107,222,688 0.440 (0.5667) 17/06/2022 78,325,475 03/06/2022 03/06/2022 01/07/2011 2 232,000,000 2.12 0.1069 0.0854 0.0682 29/08/2022 01/07/2011 2 332,000,000 2.12 0.1069 0.0854 0.0682 29/08/2022 03/06/2019 1 103,423,291 0.570 03/06/2019 2 0.108/2011 0 382,000,000 2.48 20/07/2015 0 0/07/2015 0 0 16/05/2008 3 375,241,586 0.390 0.01 0.03 05/07/2021 0 0 0,348,000 0.420 0.07 0.1515 08/06/2022 0 106,500,000 0.600 0.28		12/08	3/2008 30/12/202	22	INTRAKAT (CR)	1.67	-1.77 (E	1.7 10/05/2023	1.71	1.67	1.716 1.67	1.693 450@1.66	500@1.68			149,960	299	253,941.46	268,075.05	1.366 1.	.788	50101010
31,317,025 0.400 26/04/2007 107,222,688 0.440 (0.5667) 17/06/2022 78,325,475 0.3/06/2022 2 259,189,761 0.02 0.1 03/06/2022 2 144,321,516 0.300 01/07/2011 2 232,000,000 2.12 0.1069 0.0854 0.0682 29/08/2022 2 90,167,100 0.500 03/06/2019 2 103,423,291 0.570 01/08/2011 3 382,000,000 2.48 20/07/2015 3 314,715,153 1.00 16/05/2008 3 375,241,586 0.390 0.01 0.03 05/07/2011 6 60,348,000 0.420 0.07 0.1515 08/06/2022 1 106,500,000 0.600 0.28 05/09/2022 1	7 0.77	21/03	3/2023 05/03/20	14	JUMBO SA (CR)	22.6	-0.26 (E	22.66 10/05/2023	22.74	22.18	22.76 22.6	22.436 1001@22.38	2384@22.60			159,532	1,077	3,579,286.20	3,074,950.55	15.61 22	2.76	4020304
107,222,688 0.440 (0.5667) 17/06/2022 78,325,475		30/05	5/2007 27/11/20	19	LAMDA DEVELOPMENT SA (CR)	5.6	-1.84 (E	5.705 10/05/2023	5.705	5.6	5.745 5.6	5.666 4460@5.60	19@5.63			57,586	314	326,267.59	989,725.60	5.55	6.6	3510101
78,325,475 0.02 0.1 03/06/2022 2 144,321,516 0.300 01/07/2011 2 232,000,000 2.12 0.1069 0.0854 0.0682 29/08/2022 2 90,167,100 0.500 03/06/2019 2 103,423,291 0.570 01/08/2011 382,000,000 2.48 20/07/2015 914,715,153 1.00 16/05/2008 375,241,586 0.390 0.01 0.03 30/05/2022 348,192,005 0.040 05/07/2011 60,348,000 0.420 0.07 0.1515 08/06/2022 106,500,000 0.600 0.28 05/09/2022 110,782,980 0.750 0.9054 0.4058 21/11/2022 25,000,000 2.00 0.4 <td></td> <td> 26/04</td> <td>1/2007 10/05/202</td> <td>23</td> <td>MIG (CR)</td> <td>4.26</td> <td></td> <td>0.142 * 09/05/2023</td> <td></td> <td></td> <td></td> <td></td> <td>***</td> <td></td> <td></td> <td></td> <td></td> <td></td> <td>133,410.53</td> <td>0.987</td> <td>8.4</td> <td>3020200</td>		26/04	1/2007 10/05/202	23	MIG (CR)	4.26		0.142 * 09/05/2023					***						133,410.53	0.987	8.4	3020200
259,189,761 0.02 0.1	(0.5667)	17/0	5/2022 16/03/202	22	QUEST HOLDINGS (CR)	4.855	-2.51 (E	4.98 10/05/2023	4.945	4.855	4.985 4.855	4.938 100@4.85	500@4.94			24,215	106	119,582.58	520,566.15	4.655	5.46	1010101
144,321,516 0.300			23/07/20	19	TITAN CEMENT (CB)	15.6	0.52 p	15.52 10/05/2023	15.76	15.3	15.78 15.6	15.622 8@15.58	4@15.62			49,567	606	774,317.28	1,221,877.41	12.04	16	5010103
232,000,000 2.12 0.1069 0.0854 0.0682 29/08/2022 90,167,100 0.500 03/06/2019 2103,423,291 0.570 01/08/2011 0.3423,291 0.570 20/07/2015 382,000,000 2.48 16/05/2008 2375,241,586 0.390 0.01 0.03 30/05/2022 348,192,005 0.040 05/07/2011 0.03/48,000 0.420 0.07 0.1515 08/06/2022 0.040 05/07/2011 0.03/48,000 0.420 0.07 0.1515 08/06/2022 0.040 0.28 05/09/2022 0.040 0.28 05/09/2022 0.042,891,161 0.970 0.378 0.4341 24/06/2022 0.042,891,161 0.970 0.378 0.4341 24/06/2022 0.05/09/2022	2 0.1	03/06	6/2022 26/02/20	16	VIOHALCO SA/NV (CB)	4.82	-1.03 (E	4.87 10/05/2023	4.89	4.82	4.89 4.82	4.857 34@4.81	6@4.84			83,273	309	404,461.15	1,249,294.65	3.995	5.02	55102015
90,167,100 0.500 03/06/2019 2 103,423,291 0.570 01/08/2011 0 382,000,000 2.48 20/07/2015 2 914,715,153 1.00 16/05/2008 2 375,241,586 0.390 0.01 0.03 30/05/2022 2 348,192,005 0.040 0.5/07/2011 6 60,348,000 0.420 0.07 0.1515 08/06/2022 0 106,500,000 0.600 0.28 05/09/2022 2 110,782,980 0.750 0.9054 0.4058 21/11/2022 0 142,891,161 0.970 0.378 0.4341 24/06/2022 0 25,000,000 2.00 0.4 0.628 25/07/2022 2 363,341,859 0.300 0.55 0.6 0.3 19/10/2022 2 433,664,596 2.83 0.6879 0.8231 01/07/2022 2		01/07	7/2011 22/01/202	20	AVAX S.A. (CR)	0.96	-1.44 Œ	0.974 10/05/2023	0.975	0.951	0.978 0.96	0.965 50@0.955	5227@0.963			132,634	223	127,974.17	138,548.66	0.748	1	50101010
103,423,291 0.570 01/08/2011 0 382,000,000 2.48 20/07/2015 2 914,715,153 1.00 16/05/2008 2 375,241,586 0.390 0.01 0.03 30/05/2022 2 348,192,005 0.040 05/07/2011 0 60,348,000 0.420 0.07 0.1515 08/06/2022 0 106,500,000 0.600 0.28 05/09/2022 2 110,782,980 0.750 0.9054 0.4058 21/11/2022 0 142,891,161 0.970 0.378 0.4341 24/06/2022 0 25,000,000 2.00 0.4 0.628 25/07/2022 2 363,341,859 0.300 0.55 0.6 0.3 19/10/2022 2 433,664,596 2.83 0.6879 0.8231 01/07/2022 2	9 0.0854	0.0682 29/08	3/2022 19/06/20	17	ADMIE (IPTO) HOLDING S.A. (CR)	1.82	-1.41 (E	1.846 10/05/2023	1.858	1.82	1.86 1.82	1.831 3000@1.82	1200@1.83	14.51	2022	55,702	167	101,964.20	422,240.00	1.64 2.	.035	6510101
382,000,000 2.48 20/07/2015 2 914,715,153 1.00 16/05/2008 2 375,241,586 0.390 0.01 0.03 30/05/2022 2 348,192,005 0.040 0.5/07/2011 2 60,348,000 0.420 0.07 0.1515 08/06/2022 2 106,500,000 0.600 0.28 05/09/2022 2 110,782,980 0.750 0.9054 0.4058 21/11/2022 2 142,891,161 0.970 0.378 0.4341 24/06/2022 0 25,000,000 2.00 0.4 0.628 25/07/2022 2 363,341,859 0.300 0.55 0.6 0.3 19/10/2022 2 433,664,596 2.83 0.6879 0.8231 01/07/2022 2		03/06	5/2019 24/05/202	21	AEGEAN AIRLINES (CR)	7.7	-2.41 (E	7.89 10/05/2023	7.77	7.69	7.86 7.7	7.763 92@7.69	2585@7.70			42,974	210	333,592.97	694,286.67	5.27	B.15	40501010
914,715,153 1.00		01/08	3/2011 06/09/202	22	GEK TERNA (CR)	12.1	-1.63 (E	12.3 10/05/2023	12.26	12.06	12.38 12.1	12.106 258@12.08	67@12.12			166,670	359	2,017,656.88	1,251,421.82	10.42 12	2.74	50101010
375,241,586 0.390 0.01 0.03 30/05/2022 2 348,192,005 0.040 0.5/07/2011 2 60,348,000 0.420 0.07 0.1515 08/06/2022 2 106,500,000 0.600 0.28 05/09/2022 2 110,782,980 0.750 0.9054 0.4058 21/11/2022 2 142,891,161 0.970 0.378 0.4341 24/06/2022 2 25,000,000 2.00 0.4 0.628 25/07/2022 2 363,341,859 0.300 0.55 0.6 0.3 19/10/2022 2 433,664,596 2.83 0.6879 0.8231 01/07/2022 2		20/07	7/2015 12/12/200	01	PPC (CR)	8.26	-1.67 Œ	8.4 10/05/2023	8.46	8.26	8.56 8.26	8.323 1800@8.25	1000@8.35			1,480,004	1,542	12,318,165.40	3,155,320.00	6.6	8.56	65101015
348,192,005 0.040 05/07/2011 1 60,348,000 0.420 0.07 0.1515 08/06/2022 0 106,500,000 0.600 0.28 05/09/2022 1 110,782,980 0.750 0.9054 0.4058 21/11/2022 0 142,891,161 0.970 0.378 0.4341 24/06/2022 0 25,000,000 2.00 0.4 0.628 25/07/2022 0 363,341,859 0.300 0.55 0.6 0.3 19/10/2022 0 433,664,596 2.83 0.6879 0.8231 01/07/2022 0		16/05	5/2008 29/08/20	18	NATIONAL BANK (CR)	5.174	-2.04 Œ	5.282 10/05/2023	5.28	5.138	5.288 5.174	5.207 2834@5.15	500@5.18			945,828	1,604	4,924,766.62	4,732,736.20	3.746 5.	.528	30101010
60,348,000 0.420 0.07 0.1515 08/06/2022 0 106,500,000 0.600 0.28 05/09/2022 0 110,782,980 0.750 0.9054 0.4058 21/11/2022 0 142,891,161 0.970 0.378 0.4341 24/06/2022 0 25,000,000 2.00 0.4 0.628 25/07/2022 0 363,341,859 0.300 0.55 0.6 0.3 19/10/2022 0 433,664,596 2.83 0.6879 0.8231 01/07/2022 0	1 0.03	30/05	5/2022 14/07/200	06	ELVALHALCOR (CR)	1.68	-1.87 (E	1.712 10/05/2023	1.708	1.68	1.73 1.68	1.7 950@1.68	516@1.70			82,038	261	139,473.86	630,405.86	1.52 1.	.894	55102015
106,500,000 0.600 0.28 05/09/2022 2 110,782,980 0.750 0.9054 0.4058 21/11/2022 (142,891,161 0.970 0.378 0.4341 24/06/2022 (25,000,000 2.00 0.4 0.628 25/07/2022 (363,341,859 0.300 0.55 0.6 0.3 19/10/2022 2 433,664,596 2.83 0.6879 0.8231 01/07/2022 2		05/07	7/2011 16/07/202	21	ELLAKTOR (CR)	2.045	0.99 p	2.025 10/05/2023	2	2	2.1 2.045	2.061 1674@2.01	2405@2.05			147,930	319	304,861.84	712,052.65	1.706 2.	.455	50101010
110,782,980 0.750 0.9054 0.4058 21/11/2022 0 142,891,161 0.970 0.378 0.4341 24/06/2022 0 25,000,000 2.00 0.4 0.628 25/07/2022 0 363,341,859 0.300 0.55 0.6 0.3 19/10/2022 0 433,664,596 2.83 0.6879 0.8231 01/07/2022 0	7 0.1515	08/06	5/2022 04/08/202	21	HELLENIC EXCHANGES-A.S.E. (CR)	4.18	0.48 p	4.16 10/05/2023	4.15	4.085	4.205 4.18	4.124 2000@4.12	866@4.18			263,031	481	1,084,734.8	252,254.64	3.09 4.	.525	3020201
142,891,161 0.970 0.378 0.4341 24/06/2022 0 25,000,000 2.00 0.4 0.628 25/07/2022 0 363,341,859 0.300 0.55 0.6 0.3 19/10/2022 0 433,664,596 2.83 0.6879 0.8231 01/07/2022	- 0.28	05/09	9/2022 13/09/202	21	EYDAP S.A. (CR)	6.26	-1.73 (E	6.37 10/05/2023	6.37	6.26	6.37 6.26	6.295 1580@6.25	74@6.32			19,682	236	123,904.28	666,690.00	6.11	7.34	65102030
25,000,000 2.00 0.4 0.628 25/07/2022 0 363,341,859 0.300 0.55 0.6 0.3 19/10/2022 0 433,664,596 2.83 0.6879 0.8231 01/07/2022 0	0.9054	0.4058 21/1	1/2022 04/11/20	13	MOTOR OIL (CR)	21.88	-0.09 Œ	21.9 10/05/2023	21.84	21.74	22 21.88	21.824 297@21.78	1870@21.88			100,734	1,035	2,198,424.0	2,423,931.60	20.84 25	5.82	60101020
363,341,859 0.300 0.55 0.6 0.3 19/10/2022 2 433,664,596 2.83 0.6879 0.8231 01/07/2022 2	8 0.4341	24/0	5/2022 07/07/20	17	MYTILINEOS (CR)	25.32	-0.47 (E	25.44 10/05/2023	25.44	25.24	25.54 25.32	25.353 140@25.30	2532@25.32			205,969	1,605	5,221,984.20	3,618,004.20	19.94	28.4	50203000
433,664,596 2.83 0.6879 0.8231 01/07/2022	4 0.628	25/07	7/2022 08/08/200	03	P.P.A. S.A. (CR)	19.38	-0.72 Œ	19.52 10/05/2023	19.5	19.26	19.6 19.38	19.395 338@19.26	40@19.38	9.16	2022	3,188	82		484,500.00	15.86 19	9.84	50206060
433,664,596 2.83 0.6879 0.8231 01/07/2022	5 0.6				OPAP (CR)	16.14		16.44 10/05/2023	16.47		16.47 16.14	16.235 3510@16.13	1422@16.29			314,221	1,505		5,864,337.60	13.02 16	6.47	40501020
	9 0.8231				OTE (CR)	13.46		13.37 10/05/2023	13.37	13.37	13.56 13.46	13.466 1658@13.45	250@13.47			307,593	1,420	4,142,089.40	5,837,125.46	12.57 1	5.73	1510201
					PIRAEUS FINANCIAL HOLD (CR)	2.31	•	2.32 10/05/2023	2.32		2.346 2.31	2.318 6792@2.30	9539@2.31			3,389,755	2,142		2,888,348.29	1.43 2.	449	30101010
43,741,452 0.660	6 0.2723				` '	4.06	-1.70 (E		4.15		4.175 4.06	4.097 116@4.04	100@4.06			7,609	125		177,590.30			50203015
69,877,484 0.780 0.2239 0.1493 0.1495 09/05/2023						7.22		7.22 10/05/2023	7.22		7.27 7.22	7.217 5068@7.22	63@7.29			22,570	99		504,515.43	6.39		45201020
115,855,090 0.300 0.3407 0.3411 04/07/2022 (• • •	19.86		19.86 10/05/2023			19.94 19.86	19.75 56@19.85	2173@19.86			54,228	649	. ,	2,300,882.09			65101010

Daily Official List Year: 144 Trading Day No: 87 Thursday, 11 May, 2023

Number of Last Bid Last Ask [7] Dividends [1] Date of Last Coupon P/E Nominal Closing Previous closing Open Price Price Last Avg Trades Transactions Company Mkt Year low Year Sector[Note Shares after tax Year Volume Outstanding % change [7] Value price price/date price min max price price Value[8] Value (thou, €) high 2020 2021 2022 Dividend [2] Right 4] Securities Main Market - Medium Liquidity Class 13,126,020 0.660 0.0837 0.1163 --- 22/06/2022 04/09/2020 --- AS COMPANY SA (CR) 2,212 2000@2.19 2788@2 25 2 792 29.533.55 2.25 0.45 **D** 2.24 10/05/2023 2.2 2.2 2.25 2.25 6.176.00 2.02 2.38 40401030 1.82 **p** 3.114.144 0.360 0.3427 --- 14/06/2022 02/06/2020 ALPHA TRUST (CR) 5.6 5.5 10/05/2023 5.6 5.6 5.6 5.6 5.6 100@5.45 164@5.60 1.400 66 7.840.00 17.439.21 4.32 5.7 30202010 0.1558 14.000.000 4.15 3.42 --- 14/09/2022 29/06/1999 ALPHA REAL ESTATE SA(CR) 7.38 -0.81 Œ 7.44 10/05/2023 7.32 7.32 7.48 7.38 7.362 23@7.38 200@7.56 5.234 34 38.534.60 103.320.00 6.68 9.22 35101015 215.805.843 0.300 0.05 --- 30/12/2021 15/11/2022 ATTICA HOLDINGS (CR) 2.49 -0.40 Œ 2.5 10/05/2023 2.49 2.48 2.5 2.49 2.49 9900@2.49 2322@2.50 40.938 17 101.928.64 537.356.55 1.865 2.52 40501015 --- 01/07/2008 21/02/2020 AVE (CR) 0.524 0.38 p 0.522 10/05/2023 0.532 0.518 0.532 0.53 0.523 2000@0.516 5000@0.530 3,150 40301010 151.654.947 0.040 1.647.60 79.467.19 0.506 0.586 35.764.593 2.10 0.06 0.075 0.1046 02/05/2023 25/11/2019 BRIQ PROPERTIES (CR) 1.935 -0.51 **(E** 1.945 10/05/2023 1 93 1925 1945 194 1 936 1896@1 93 6800@1 94 19 619 61 37 983 NR 60 204 40 19 2 11 35102030 101 123 806 0 360 --- 22/07/2010 28/06/2011 ---CENTRIC HOLDINGS (CR) 0.276 --- - 0 276 10/05/2023 0.284 0.271 0.284 0.276 n 273 185@n 272 543@0.276 111.741 114 30 466 63 27 910 17 0.263 0.333 40203040 784.500 10.00 0.3 2022 30202010 ------ 24/05/2022 31/07/2018 CNL CAPITAL (CR) 6.95 --- ¬ 6.95 10/05/2023 6.95 6.95 6.95 6.95 100@6.90 570@6.95 -(6)-130 903.50 5.452.28 10.246.800 0.300 06/10/2005 13/02/2002 0.6 2.04 p 0.588 10/05/2023 0.59 0.608 0.597 10@0.584 4313@0.600 20.770 59 12.397.57 6.148.08 0.548 10102030 18,680,300 0.050 06/07/2022 DIMAND (CR) 11.8 -0.42 Œ 11.85 10/05/2023 11.75 11.9 11.8 11.822 20@11.65 190@11.80 4,422 50 52.276.90 220.427.54 11.45 35101010 0.035 --- 19/07/2022 23/11/2021 EPSILON NET (CR) 7.9 7.9 9.693 10101015 54.200.000 0.075 -2.11 **(E** 8.07 10/05/2023 7.83 8 7 885 90@7 83 200@8.00 111 76.425.08 428 180 00 6.2 40.134.921 0.400 --- 30/08/1993 05/12/2022 471 481 4745 4 746 102@4 71 350@4 76 7.510 54 35,645.39 190.440.20 10102030 IDEAL HOLDINGS (CR) 4.745 -1.56 OE 4.82 10/05/2023 3 38 4 95 167,868,482 0,300 --- 20/08/2007 28/11/2022 LAVIPHARM SA (CR) 0.438 -2.67 **(E** 0.45 10/05/2023 0.432 0.455 0.438 0.442 500@0.435 633@0.438 145 117,150.23 73,526.40 20103015 0.454 264 809 0.366 0.48 4,740,000 0.860 14/03/2003 LOGISMOS S.A. (CR) 0.975 --- ¬ 0.975 10/05/2023 --- 230@0.900 1000@0.970 -(6)-2022 4 621 50 0.9 10101015 17,120,280 0.940 0.06 0.06 --- 27/06/2022 02/08/2019 LOULIS FOOD (CR) 2.46 -1.21 Œ 2.49 10/05/2023 2.47 2.4 2.47 2.46 2.433 300@2.41 50@2.46 1,992 24 4,846.22 42,115.89 2.38 2.82 45102020 4,419,616 1.58 0.1131 01/03/2023 04/03/2015 MEDICON S.A (CR) 3.5 -0.57 Œ 3.52 10/05/2023 36 3.5 3.6 3.5 3.521 281@3.50 22@3.60 ------35 9 123 25 15,468.66 3 45 4.15 20102010 MERMEREN KOMB. A.D. PR. (GDR) 42.6 --- 30@38.00 1.42 2022 468,700 2.24 --- 03/05/2022 21/05/2004 42.6 10/05/2023 24@41.00 19.966.62 59 55102000 --- 24/06/2008 22/07/2022 MEVACO SA (CR) 0.58 **p** 3.42 10/05/2023 355.20 55102015 10.500.000 n 950 3.44 3.38 3.38 3.44 3.44 3.383 100@3.36 763@3 44 11 40 2022 105 3 36.120.00 2.52 3.5 87.127.162 0.500 --- 21/05/2008 28/07/2021 PREMIA (CR) 1.11 -0.36 **©** 1.114 10/05/2023 1.108 1.116 1.11 1.112 4000@1.11 500@1.11 21.147 62 23.506.28 96.711.15 1.07 1.36 35101010 24,377,795 0.230 --- 27/06/2022 08/06/2022 PROFILE SA (CR) 3.367 150@3.31 81,665.61 2.575 10101010 3.35 -1.47 Œ 3.4 10/05/2023 3.37 3.32 3.42 3.35 374@3.35 29.957 125 100.871.33 3.56 QUALITY & RELIABILITY SA (CR) 27,345,120 0.280 --- 18/07/2005 26/02/2014 0.588 -1.01 **(E** 0.594 10/05/2023 0.594 0.572 0.594 0.588 0.582 50@0.572 1865@0.588 18.330 85 10,664.20 16,078.93 0.465 0.6 10101010 6,456,530 1.08 0.0804 0.12 --- 14/07/2022 02/08/2010 ---SPACE HELLAS SA (CR) 6.38 1.92 p 6.26 10/05/2023 6.32 6.4 6.38 6.384 70@6.32 175@6.36 1.066 18 6 805 68 41,192,66 5.28 6.9 15101010 17,190,046 0.290 --- 16/11/1992 30/11/2022 UNIBIOS (CR) 0.658 -0.90 **(F** 0.664 10/05/2023 0.652 0.646 0.666 0.658 0.66 1000@0.648 355@0.658 33,225 37 21.928.08 11,311.05 0.558 0.719 50204000 32.413.681 0.370 15/07/2009 11/05/2000 ALUMIL (CR) 2.05 -1 44 **G** 2.08 10/05/2023 2.09 2.05 2.13 2.05 2.071 100@2.04 800@2.07 36,201 97 74.985.05 66.448.05 1.986 55102035 3,534,269 3.44 (0.4452) 0.6908 --- 16/12/2022 19/07/2022 ANDROMEDA SA (CR) 6.54 -1.80 **Œ** 6.66 10/05/2023 6.52 6.78 6.54 6.595 400@6.46 3625@6.54 2022 6,004 51 39,594.90 23,114.12 5.9 7.1 30204000 18,810,000 0.400 08/07/2010 14/11/2007 VARVERIS - MODA BAGNO SA (CR) 0.66 10/05/2023 --- 250@0.630 280@0.660 12,414.60 0.6 0.8 40401025 0.66 BIOKARPET S.A.(CR) 2.04 1.5 50101035 23.986.500 1.05 --- 26/06/2009 15/03/2000 2.04 10/05/2023 80@1.99 300@2.05 48.932.46 2.17 --- 04/07/2022 17/02/2014 2.14 10/05/2023 --- 40@2 18 1 97 50205010 6.325.000 0.600 0.19 VOYATZOGLOU (CR) 2.14 40@2.28 13 535 50 2.48 --------- -24 060 000 0 300 0.035 0.055 0.075 25/04/2023 01/07/2019 ---GEN. COMMERCIAL & IND.SA (CR) 1.28 1.99 D 1.255 10/05/2023 1 23 1 225 1 28 1 28 1.233 999@1.23 1927@1 28 7.91 2022 651 802.73 30 796 80 1.175 1 42 50205010 15,878,748 0.480 --- 10/07/2006 22/03/2004 DOMIKI KRITIS SA (CR) 0.784 --- ¬ 0.784 10/05/2023 0.758 0.758 0.79 0.784 0.782 150@0.762 1355@0.784 201 7 157.28 12,448.94 0.71 0.85 50101010 34,720,000 0.310 16/06/2010 01/08/2007 DROMEAS SA (CR) 0.31 0.31 10/05/2023 --- 400@0 309 2000@0.315 10.763.20 0.3 40202015 0.8 0.835 0.835 13,673,200 0.880 18/07/2008 26/07/2001 EVROFARMA SA (CR) 0.83 2.47 p 0.81 10/05/2023 8.0 0.832 200@0.780 1234@0.830 320 4 266.35 11,348.76 0.684 0.876 45102020 92 11.250.000 0.520 --- 0.0405 --- 01/08/2022 09/11/2015 FKTFR SA (CR) 1.545 -0.64 Œ 1.555 10/05/2023 1.535 1.53 1.58 1.545 1.55 400@1.54 1382@1.55 21,453 33.256.85 17.381.25 1.33 1.755 50101010 0.027 55102010 18.410.839 1.00 0.262 --- 24/08/2022 10/09/2010 ELASTRON (CR) 2 68 -0.37 **(F** 2.69 10/05/2023 2 69 265 27 268 2 678 50@2 65 1639@2 68 19 395 35 51 942 40 49.341.05 2 21 2.82 60.295.607 0.240 --- 09/07/2007 01/07/2021 FLGEKA SA (CR) 0.446 -0.22 Œ 0.447 10/05/2023 0.44 0.448 0.446 0.444 1411@0.428 8780@0.447 5.100 2.265.01 26.891.84 0.38 45201010 23,828,130 0,500 --- 0.0737 --- 18/07/2022 17/02/2009 ELINOIL S.A. (CR) 2.26 2.26 10/05/2023 2 24 2.2 2.27 2.26 2.227 200@2.19 592@2.27 7.247 24 16.141.55 53.851.57 1.82 2.5 60101020 19,864,886 5.60 0.672 0.672 0.672 20/04/2023 02/07/2008 BANK OF GREECE (CR) 15.9 -0.63 Œ 16 10/05/2023 15.9 16 15.9 15.934 21@15.90 290@15.95 761 12,125.60 315,851.69 15.7 18 30101010

Hellenic Exchanges – Athens Stock Exchange S.A. Market Analysis & Communication Unit

Section 2, 2/5

Number of Outstanding Value		vidends [2021		Date of Last	t Coupon Right	Note	Shares	Closing price	% change		ous closing ice/date	Open price		rice Last Avg	Last Bid [7]	Last Ask [7]	P/E after ta	_{ix} Year	Volume	ades Tr	ansactions Value[8]	Company Mki Value (thou. €		ow Year high	
Securities 26,730,187 0.520	0.08	0.1			01/08/2017		ELTON SA (CR)	2.45	0.41 p	2 11	10/05/2023	2.44	2 //1	2.45 2.45	2.423 200@2.42	166@2.45			22,587	82	54,722.28	65,488.96	2.08	2.59	5020501
30,000,000 0.050	0.06	0.09			11/06/2020		ENTERSOFT (CR)	4.4	•	4.4		4.4			4.371 240@4.32	100@2.43			19.447	102	85.009.31		3.61	4.68	1010101
36,300,000 1.12		0.2186			12/12/2007		THESSALONIKA WATER & SEWERAG				10/05/2023	3.28			3.304 179@3.26	4305@3.28			3,104	26	,	118,338.00			6510203
14,833,480 0.300	0.223	0.2100			04/02/2022		EUROCONSULTANTS S.A. (CR)	0.646			10/05/2023	0.648			0.636 600@0.640	4010@0.646			4,936	23	3,141.03		0.576	0.66	5020502
86,735,980 0.310					18/08/2022			1.425			10/05/2023	1.43			1.436 100@1.41	1079@1.43			8,034	32	11,533.94		1.4	1.8	2010102
114,320,400 0.100		0.01			05/08/2019		IKTINOS HELLAS SA (CR)	0.519			10/05/2023	0.519			0.515 300@0.511	6086@0.519			6,771	17	3,485.65			0.675	5010103
8,226,132 0.450		0.01			13/10/2014		ILYDA S.A. (CR)	1.21	•		10/05/2023				1.209 1000@1.17	349@1.21		2022	2,489	14	3,008.77	9,953.62		1.41	1010101
2,566,836 0.440		0.016			09/01/2007		INTERWOOD-XYLEMPORIA (PR)	0.33			10/05/2023	1.103	1.103	1.25 1.21		2500@0.362	7.75	2022	2,407		3,000.77	10,433.34		0.332	501010
34,986,430 0.440		0.010			23/02/2010		INTERWOOD-XYLEMPORIA (CR)	0.274			10/05/2023	0.274	0.272 (0.274 3000@0.230	3800@0.275			24,300	31	6,649.10	10,433.34		0.332	5010102
18,567,912 0.590	0.12	0.12			26/01/2021		INTERLIFE G.C.I.(CR)	3.53				3.55			3.525 2954@3.51	400@3.68		2022	1,205	8	4,248.05			3.98	3030202
8,424,900 0.500	0.12	0.12			04/07/2019		INTERTECH SA (CR)	0.994	_		10/05/2023	1.01			0.993 50@0.992	81@1.02		2022	765	10	759.81	8,374.35		1.235	5020501
19,804,134 0.150					06/11/2017		KEKROPS SA (CR)	1.1			10/05/2023				1.099 10@1.10	250@1.12		2022	4,250	10	4,672.06			1.4	3510101
40,219,218 0.260					10/06/2019		, ,	0.976			10/05/2023				0.977 166@0.976	900@0.978	2.07	2022	2,226	13	2,175.32			0.988	501010
11,510,102 0.890					06/10/1999		NAFPAKTOS TEXTILE (CR)	0.770	•		10/05/2023	0.97		0.97 0.97	0.97 50@0.950	725@0.970			155	1	150.35		0.93	1.23	551010
	0.0035	0.02			25/04/2006		KORDELLOS BROS SA (CR)	0.548			10/05/2023			0.56 0.548	0.55 2500@0.546	2000@0.556		2022	8,231	17	4,523.35		0.462	0.7	551020
33,065,136 0.380		0.2001			16/09/2013		KRI-KRI S.A. (CR)	7.1	_		10/05/2023	6.96			6.975 44@6.94	942@7.10		2022	5,216	27	36.379.64		6.08	7.1	451020
18,017,472 0.360	0.2	0.2001			28/08/2017		. ,	1.71	r		10/05/2023	1.64			1.622 500@1.62	1839@1.71	73.74	2022	3,617	18	5,866.30		1.55	1.78	451010
7,595,160 0.600					18/08/2010		KIRIAKOULIS SHIPPING SA (CR)	0.956			10/05/2023				0.956 5@0.932	50@0.946			5	1	4.78			1.265	405010
6,200,000 0.500					01/11/1995		MINERVA KNITWEAR (CR)	0.730	•			0.730	0.730 (1.750 0.750	3000@0.400	500@0.490			3	'	4.70	3,100.00	0.414		402040
5,939,268 0.620					03/01/2002		LANAKAM SA (CR)	0.93			10/05/2023				50@0.860	1000@0.910						5,523.52			404010
9,819,370 0.500					09/01/2004		. ,	0.73							200@0.670	523@0.700						6,873.56		0.885	551010
29,250,000 0.360		0.0401			25/04/2019		MOTODYNAMICS S.A. (CR)	3.2			10/05/2023	3.24	3.18		3.215 2837@3.18	2759@3.20			9,352	25	30,065.66			3.37	404010
32,188,050 1.04	0.02	0.0401			20/01/2000		MOUZAKIS (CR)	0.72			10/05/2023	0.69			0.699 580@0.710	1600@0.730			9,360	12	6,539.90			0.806	551010
43,200,000 1.00		0.0824			14/06/2022		MPLE KEDROS (CR)	2.42			10/05/2023	2.41		2.42 2.42	2.41 500@2.40	510@2.43			14,950	19	36,027.50		2.19	2.42	351010
6,340,000 0.600	0.134	0.0624			12/01/2023		NAKAS MUSIC	2.42			10/05/2023	2.24			2.41 500@2.40	13@2.36			14,930	2	31.84	14,455.20	2.19	2.42	404010
10,080,000 3.00	1.42	1.5			27/08/2001		TPA SA (CR)	24.3	r			2.24			24.101 244@24.00	297@24.10			3,747	44	90,305.90			26.3	502060
	1.42	1.5					PAIRIS SA (CR)	0.958			10/05/2023				0.938 50@0.942	83@0.958			608	9	570.19	4,762.66		1.18	502030
4,971,466 1.46 27,098,594 0.540	0.07	0.05			08/10/2003 14/01/2021		PAPOUTSANIS (CR)	2.34	-1.24 Œ		10/05/2023	2.35			2.281 214@2.29	450@2.34	21 12	2022	1,474	4	3,362.05		0.83	2.51	452010
		0.3242			06/05/2016		PETROPOULOS PETROS (CR)	7.36	•		10/05/2023	7.36			7.359 5@7.32	400@7.34	21.13	2022	15,388	57	113,239.32		5.9	7.5	502060
21,912,599 0.300	0.1001	0.3242			23/02/2007		REVOIL (CR)	1.4	1		10/05/2023	1.395			1.399 14@1.38	237@1.39			3,769	11	5,271.50		1.21	1.5	601010
13,582,223 1.35					02/02/2016		SIDMA STEEL (CR)	2.29	г			2.26		2.29 2.29	2.26 500@2.27	159@2.29			251	5	5,271.50		1.85	2.85	551020
40,693,350 5.00					26/05/2015		TECHNICAL OLYMPIC SA (CR)	2.29	r		10/05/2023 10/05/2023	2.20			2.028 400@2.01	1778@2.29			1.221	15	2,476.76		1.76	2.63	402020
							, ,												,	19					
3,048,000 0.300 10,203,575 0,730					01/06/2021 18/10/1999		TZIRAKIAN PROFIL (CR) FIERATEX SA (CR)	1.845 0.397	r		10/05/2023	1.82 0.351			1.821 250@1.80 0.397 200@0.390	57@1.85 80@0.406	32.32	2022	816 16.464	43	1,485.85 6.531.44	5,623.56 4.050.82	1.76 0.351	2.22	551020 551010
8.340.750 1.16							HAIDEMENOS SA (CR)	0.397	•		10/05/2023 10/05/2023	0.351		0.5 0.5	0.397 200@0.390	1499@0.500		2022	591	3	295.28	4,050.82		0.5	502050
Main Market - L	OW I	iauid					,		Р													.,			
11,795,024 0,540		•	,		20/00/2010		FLEXOPACK SA (CR)	8.05		8.05	10/05/2023				5@8.10	17@0.40						94.949.94	7 /5	0.45	502030
10,500,000 4.00	0.087	0.136			30/08/2019		INTERCONTINENTAL (CR)	6.55			10/05/2023	6.55	6.55	6.55 6.55	5@8.10 6.55 50@6.55	17@8.40 1685@6.65	12.50	2022	950	2	6,222.50		7.45 6.3	9.45 6.85	3510200
10,300,000 4.00	0.37	0.29		31/03/2022	02/06/2016		INTERCONTINENTAL (CR)	0.05		0.00	10/05/2023	υ.55	0.00	ნ. მ მ წ.მშ	0.00 0U@0.00	1003@0.05	12.50	2022	950	Z	0,222.50	00,775.00	0.3	0.00	3010200

Hellenic Exchanges – Athens Stock Exchange S.A. Market Analysis & Communication Unit

Section 2, 3/5

Year: 144 Trading Day No: 87

Thursday, 11 May, 2023

Number of Outstanding Securities Nominal Value		dends [1 2021	Date of La Dividend [2]		Note	Shares	Closing price	% change	Previous closing price/date	Open price		Price Last A max price p		Last Ask [7]	P/E after ta	Year	Volume Tra	ades Trans Va		Company Mk Value (thou. €		low Yea high	
57,434,884 1.31			05/06/200	8 12/06/2009)	REDS S.A. (CR)	2.69	7	2.69 10/05/202	3 2.57	2.57	2.57 2.57	2.57 24@2.	57 170@2.69			75	1	192.75	154,499.84	2.26	3	35101010
151,532,467 0.500	0.01	0.02	22/07/202	2 10/06/2020)	TRASTOR REAL EST. INV. CO.(CR)	1.03	0.98 p	1.02 10/05/2023	3 1.03	0.99	1.04 1	1.028 989@1	.00 71@1.03			1,807	10	1,858.31	156,078.44	0.965	1.14	35102000
15,300,000 0.300			30/07/200	9 13/12/1999		ATTICA PUBLICATIONS SA (CR)	0.266		0.266 10/05/2023	3			300@0.	270 960@0.288						4,069.80	0.236	0.39	40301030
15,000,000 0.300			06/07/200	7 18/07/2000)	DAIOS PLASTICS SA (CR)	3		3 10/05/2023	3			100@3	10 109@3.30						45,000.00	2.92	3.52	50203015
3,307,500 0.210			11/08/201	0 30/11/2022		ELVE SA (CR)	4.82	¬	4.82 10/05/2023	3 4.74	4.74	4.74 4.74	4.74 60@4.	74 72@4.90	19.00	2022	2	1	9.48	15,942.15	4.6	5.2	40204020
2,760,000 11.83	9.4	11	14/06/202	2 16/07/1990)	KARELIA (CR)	330	¬	330 10/05/2023	3 330	330	330 330	330 1@322	.00 1@338.00			5	1	1,650.00	910,800.00	288	340	45103010
6,700,000 0.800	0.179	0.047	24/08/202	2 29/05/2014		MILLS KEPENOS (CR)	2.28	¬	2.28 10/05/202	3 2.12	2.12	2.28 2.28	2.231 50@2.	14 120@2.30	16.84	2022	130	5	290.00	15,276.00	1.93	2.54	45102020
21,364,000 1.12			29/07/201	9 08/03/2023		LAMPSA HOTEL SA (CR)	23.4	¬	23.4 10/05/2023	3			100@23	100@24.00						499,917.60	20.6	24	40501025
8,321,682 0.670			17/08/200	7 23/11/1999		N. LEVENTERIS (CR)	0.27	¬	0.27 10/05/202	3				2990@0.270		2022				2,856.12	0.22	0.364	55102010
2,160,524 0.670			03/12/201	8 23/11/1999		N. LEVENTERIS (PR)	0.282	¬	0.282 10/05/2023	3				1110@0.310		2022				2,856.12	0.218	0.342	55102010
27,379,200 0.980			03/07/202	0 29/08/2022		CRETE PLASTICS SA (CR)	16	-4.19 (E	16.7 10/05/202	3 16.1	16	16.3 16.3	16.036 50@16	.10 97@16.90			303	3	4,858.90	438,067.20	14.7	17.1	50203015
255,494,534 2.71	0.352	0.279	0.11 14/12/202	2 30/09/2021		PRODEA (CR)	8.15	¬	8.15 10/05/2023	3			150@7	.55 24@8.10						2,082,280.45	7.3	8.6	35102000
4,181,450 0.500			21/08/200	0 05/03/2002		FLOUR MILLS SARANTOPOULOS SA	1.02	¬	1.02 10/05/2023	3			90@0.9	3595@1.02						4,265.08	1.02	1.5	45102020
Exchange Trad	led Fu 	nds 	(ETFs) 	15/06/2016	·	ALPHA ETF FTSE Athex Large Cap	27.57	-0.93 Q	27.83 10/05/202	3 27.67	27.57	27.7 27.57	27.7 250@20	o.50 108@30.00			5,001	3	138,527.39		22.5	27.83	12003
Surveillance																							
356,314,416 0.060			07/07/201	0 21/09/2017	5160	FRIGOGLASS SA (CR)	0.052	1.96 p	0.051 10/05/2023	3 0.052	0.0520	0.0525 0.052	0.05230000@0	0.052 50000@0.05	3		501,737	38	26,117.82	18,528.35	0.05	0.158	50204000
65,326,268 0.530						SATO SA (CR)	0.024	•	0.024 10/05/2023			0.0285 0.0285	0.024 5000@0				6,498	2	158.19	1,567.83	0.018	0.069	40202015
13,191,620 0.620			04/08/201	0 09/09/2002	5232	YALCO - CONSTANTINOU (CR)	0.15		0.15 10/05/2023	3			500@0.	150 1730@0.180						1,978.74	0.122	0.28	40202020
13,000,000 1.00			01/08/200	7 07/04/2000	5093	AKRITAS SA (CR)	0.48	¬	0.48 10/05/2023	3 0.458	0.458	0.458 0.458	0.458 100@0.	458 10@0.480			50	5	22.90	6,240.00	0.45	0.67	50101035
221,519,681 0.300			02/07/200	8 28/02/2011	4957	ANEK LINES SA (CR)	0.204	¬	0.204 10/05/2023	3 0.206	0.204	0.206 0.204	0.20526050@0	1.202 2104@0.204			14,396	11	2,952.78	46,115.28	0.177	0.248	40501015
312,163 0.300			02/07/200	8 28/02/2011	4959	ANEK LINES SA (PR, issue '90)	0.072	¬	0.072 10/05/2023	3			55000@0	1.086						46,115.28	0.072	0.086	40501015
2,969,713 0.300			02/07/200	8 28/02/2011	4958	ANEK LINES SA (PR, issue '96)	0.304		0.304 10/05/2023	3 0.244	0.244	0.244 0.244	0.244 95@0.2	44 400@0.356			25	2	6.10	46,115.28	0.173	0.38	40501015
17,579,754 4.16			18/08/200	6 02/08/2010)	BIOTER SA (CR)	0.258		0.258 10/05/2023	3			550@0.	216 1351@0.256						4,535.58	0.21	0.398	50101010
54,654,600 0.050			01/07/199	8 30/12/2022	5275	VIS SA (CR)	0.156	7	0.156 10/05/2023	3			310@0.	156 2000@0.186		2022				8,526.12	0.149	0.378	50203030
51,754,364 0.300			23/12/200	3 24/01/2007	5197	SELECTED TEXT. IND. ASSOC (CR)	0.154	18.46 p	0.13 10/05/2023	3 0.154	0.154	0.154 0.154	0.154 400@0.	121 4000@0.151			1,750	3	269.50	7,970.17	0.11	0.202	55101020
371,337,000 0.300			30/05/201	3 01/07/2022		INTRALOT (CR)	0.6		0.6 10/05/2023	3 0.6	0.6	0.6 0.6	0.6 5055@0	.595 2080@0.600			158,745	48	95,247.00	222,802.20	0.565	0.765	40501020
15,842,391 1.51			15/07/200	9 12/05/2000	5141	BITROS HOLDING SA (CR)	0.48	-14.29 (E	0.56 10/05/2023	3 0.48	0.48	0.48 0.48	0.48 400@0.	458 600@0.510			4,000	6	1,920.00	7,604.35	0.408	0.82	55102010
24,319,250 0.300			09/07/200	2 04/07/2007	5165	PROODEFTIKH SA (CR)	0.47	-6.00 (E	0.5 10/05/202	3 0.5	0.47	0.5 0.47	0.479 1725@0	.470 928@0.498			5,150	7	2,464.50	11,430.05	0.4	0.6	50101010
28,438,268 0.070			21/08/200	6 24/11/1999	5253	SPIROY AGRICULTURE SA (CR)	0.19			3			35@0.	60 1980@0.208						5,403.27	0.15	0.23	45102010
1,011,000 1.00			01/07/200	4 11/12/2012	5193	TRIA ALFA SA (CR)	9.9	¬	9.9 10/05/202	3			100@9	.05 55@9.80	75.82	2022				10,008.90	7.6	16.9	55101020
Suspension St	atus																						
66,948,210 0.300			22/09/201	5 22/09/2015	5179	FOLLI FOLLIE (CR)	4.8	¬	4.8 24/05/2018	В										321,351.41	4.8	4.8	40401030
12,417,000 0.310			27/08/201	9 28/08/2017	5233	MLS MULTIMEDIA SA (CR)	0.57	7	0.57 12/05/2020)										7,077.69	0.57	0.57	10101015
6,330,002 0.300			25/06/200	2 15/03/2019	5278	VARVARESSOS (CR)	0.24	¬	0.24 02/05/2023	3				4@0.280						1,519.20	0.16	0.25	55101020
3,961,300 1.28						DUROS SA (CR)	0.25		0.25 24/04/202	3										990.33	0.2	0.3	40204020

Hellenic Exchanges – Athens Stock Exchange S.A. Market Analysis & Communication Unit

Section 2, 4/5

Daily Official List Year: 144 Trading Day No: 87

Section 2: Analytic Figures of Shares Transactions Thursday, 11 May, 2023

Number of Outstanding Securities Nominal Value		dends [1] 2021 20	Date of Last Coupon Dividend [2] Right Note Shares	Closing price	% change	Previous closing price/date	Price Price Last Avg min max price price		Last Ask [7]	P/E after tax Year	Volume	Trades Transactions Value[8]	Company Mk Value (thou. €		v Year high	Sector[4]
7,125,216 0.650			01/07/2005 14/12/1999 4955 KRE.KA SA (CR)	0.28	¬	0.28 06/04/2023	 						1,995.06	0.17	0.43	45102010
7,734,375 1.00			09/07/2007 07/01/2011 5277 LIVANIS SA (CR)	0.125	¬	0.125 28/04/2023	 	841@0.130					966.80	0.12	ე.18	40301030
22,075,665 0.330	0.05	0.1	21/06/2022 23/11/2021 PLAISIO COMPUTERS SA (CR)	4.58	¬	4.58 19/04/2023	 						101,106.55	4.48	4.6	40401010

Daily Official ListYear: 144 Trading Day No: 87Section 2: Shares' NotesThursday, 11 May, 2023

Shares' Notes

Code	de Note text	
, ,		

- () Adjusted dividends.
 - Last adjusted closing price.
- [1] Net dividends.
- [2] The "Date of Last Coupon" for New listings refers to the date company's stocks started to trade in Athex
- [3] The Company Market Value is referred to the number of outstanding shares
- [4] Sectors codification can be found in Appendix A
- [5] The Market Value refers to the total number of shares listed (including their several classes) in the exchange by the company.
- [6] P/E greater than 100
- [7] Last view of the Order Book before the end of the trading session
- [8] All Blocks Methods' Transactions Value are included.
- 4750 Transfer to the Under Surveillance Category from 8/4/2011.
- 4955 Transfer to the Surveillance Category as from 5/4/2013.
- 4957 Transfer to the Surveillance Category as from 5/4/2013.
- 4958 Transfer to the Surveillance Category as from 5/4/2013.
- 4959 Transfer to the Surveillance Category as from 5/4/2013.
- 5093 Transfer to the Surveillance Category as of 8/4/2015.
- 5141 Transfer to the Surveillance Category as of 10/05/2017.
- 5160 Transfer to the Surveillance Category as of 15/04/2016.
- 5165 Transfer to the Surveillance Category as of 15/02/2018.
- 5179 Suspension of trading as of 25/05/2018.
- 5193 Transfer to the Surveillance Category as of 25/10/2018.
- 5197 Transfer to the Surveillance Category as of 07/11/2018.
- 5216 Suspension of trading as of 01/10/2019.
- 5232 Transfer to the Under Surveillance Category from 08/04/2011.
- 5233 Suspension of trading as of 13/05/2020.
- 5248 Transfer to the Surveillance Category as of 06/09/20116.
- 5253 Transfer to the Surveillance Category as of 14/5/2021.
- 5275 Transfer to the Surveillance Category as of 09/07/2020.
- 5277 Suspension of trading as of 02/05/2023.
- 5278 Suspension of trading as of 03/05/2023.

Daily Official ListYear: 144 Trading Day No: 87Section 3: Figures of Securities TransactionsThursday, 11 May, 2023

Securities Blocks Details					
Securities	Block Volume	Price	Block Trade Value	Time of approval	Note
ALPHA SERVICES HOLD (CR)	300,000	1.21	362,850.00	11:20:43	20
ATTICA BANK S.A. (CR)	19	13.00	247.00	15:25:14	18
PPC (CR)	36,007	8.41	302,818.87	15:29:58	20
JUMBO SA (CR)	23,500	22.36	525,460.00	17:02:37	20
GEK TERNA (CR)	129,739	12.10	1,569,841.90	17:11:47	20
PPC (CR)	866,904	8.26	7,160,627.04	17:11:53	20
OPAP (CR)	29,000	16.24	470,960.00	17:16:34	20

Blocks Notes

^{9 -} Method 6-1 / Special Fees

^{10 -} Method 6-1 / Special Fees, SDS

^{14 -} Method 6-3 / Settlement, Incomplete Buy and Sell

^{18 -} Method 6-2 / SPOT 1

^{19 -} Method 6-2 / SPOT 2

^{20 -} Method 6-1 $\,$ and Method 6-1 $\,$ Same Day Settlement

^{21 -} Other Pre-agreed

Daily Official List
Year: 144 Trading Day No: 87
Section 3: Figures of Securities Transactions
Thursday, 11 May, 2023

Shares Rights Details

Closing price Exercise until Trading until Price Price Last Bid Last Ask Transactions Occured Exercise Trades Rights Volume date from min Value max

No Rights Transactions.

Daily Official List				Year: 144 Trading	Day No: 87
Section 3: Figures of Securities Transactions				Thursday, 1	1 May, 2023
Forced Sales Details					
Securities	Category of Security	Transactions Volume	Number of Trades	Transactions Value	Note

Forced Sales Notes

No Forced Transactions.

- 1 Compulsory Public Forced Sales
- 2 Forced Sales of Fixed Registered Shares
- 3 Forced Sales of Remaining Fractional Shares

Daily Official ListYear: 144 Trading Day No: 87Section 3: Figures of Securities TransactionsThursday, 11 May, 2023

Exchange Traded Funds	(ETFs) Characteristics
------------------------------	------------------------

, ,										
	Transactions Date (T)	Creation / Redemption	Units (T-1)	New Units (T-1)	Redemption Units (T-1)	Units (T) [1]	Fund Assets [2]	Net Unit Price	Dividend per Uni	d Dividend t Date
ALPHA ETF FTSE Athex Large Cap	11/05/2023	5,000	906,928			906,928	25,243,820.00	27.8344	0.52	01/07/2022

ETFs Notes

^{[1] -} Units (T) = Units (T-1) + New Units (T-1) - Redemption Units (T-1)

^{[2] -} The Creation / Redemption Units of T-1 are included.

Year: 144 Trading Day No: 87 Thursday, 11 May, 2023

Non Convertible Corporate Bonds - Regulated Market

Num Listed	Nominal	Issue	Today's		Duration		C	oupon	Tradir	n o	Accrued Yield.T.	Mat Pric	ce min pr	rice may	Closina	Previous	closing		Transactions	Last c	rder		ear	Year
Bonds	price	price	Rate	Exp. Date	(years)	Note	Common	Preffered	Unit	⁹ Corporate Bonds	Int.			IICC IIIdx	price		date	Volume	Value	Price	Buy / Sell	Date	min	max
100,000	1,000.00	1,000.00	2.95	11/02/2027	5		3		1	SAFE BULKERS PARTICIPATIONS PLC (Non Convertible)	7.4569 4.97	50 92.	.9199 9	92.9199	92.9199	93.0000	10/05/2023	1,000	936.66	92.110	10 B	11/05/2023	89.9269	96.3000
320,000	1,000.00	1,000.00	3.40	21/07/2027	7		6		1	LAMDA DEVELOPMENT S.A. (Non Convertible)	10.5778 4.93	00 92.	.8000 9	93.5000	92.9412	93.5000	10/05/2023	183,000	172,089.73	92.700	0 B	11/05/2023	91.4001	95.5000
200,000	1,000.00	1,000.00	2.10	27/10/2027	7		6		1	O.P.A.P. S.A. (Non Convertible)	1.0500 3.70	50 92.	.3000 9	93.0000	93.0000	92.9960	10/05/2023	141,000	131,237.50	92.230	10 B	11/05/2023	91.9800	95.4000
200,000	1,000.00	1,000.00	1.90	23/03/2028	7		5		1	MOTOR OIL CORINTH REFINERIES SA (Non Convertible)	2.7972 4.52	10 88.	.2000 8	89.0000	88.6660	89.3000	10/05/2023	209,000	185,896.56	88.850	0 B	11/05/2023	87.5500	90.5000
100,000	1,000.00	1,000.00	2.70	25/05/2026	5		4		1	COSTAMARE PARTICIPATIONS PLC (Non Convertible)	12.8250 3.79	00 96.	.4300 9	96.4300	96.4300	96.4500	10/05/2023	2,000	1,954.25	95.700	10 B	11/05/2023	92.1400	97.0000
300,000	1,000.00	1,000.00	2.30	20/07/2028	7		4		1	PRODEA REIC S.A.(Non Convertible)	7.3472 6.37	82.	.3200 8	83.9000	82.8745	83.9000	10/05/2023	69,000	57,690.35	83.500	0 B	11/05/2023	82.0100	85.8000
150,000	1,000.00	1,000.00	2.65	22/10/2026	5		4		1	CPLP SHIPPING HOLDINGS PLC (Non Convertible)	1.5458 4.56	70 93.	.5200 9	94.0000	93.6400	93.6310	10/05/2023	8,000	7,503.57	93.520	10 B	11/05/2023	92.5500	96.0000
250,000	1,000.00	1,000.00	2.45	16/11/2028	7		3		1	ELVALHALCOR S.A. (Non Convertible)	12.2500 5.13	50 87.	.0000 8	88.5000	87.5000	87.9900	10/05/2023	37,000	32,948.98	87.500	0 B	11/05/2023	85.6375	91.0000
500,000	1,000.00	1,000.00	2.75	03/07/2027	7		6		1	GEK TERNA S.A. (Non Convertible)	10.0833 4.82	50 91.	.0000 9	91.4800	91.4034	90.9500	10/05/2023	216,000	199,561.84	91.200	10 B	11/05/2023	86.8000	91.4800
300,000	1,000.00	1,000.00	2.30	14/12/2028	7		3		1	GEK TERNA S.A. (Non Convertible)	9.7111 5.49	80 85.	.3500 8	85.4000	85.4000	85.2310	10/05/2023	58,000	50,070.24	85.400	10 B	11/05/2023	82.1339	87.4500
20,148	1,000.00	1,000.00	4.95	26/06/2023	5		10		1	B&F COMM. & GARM. INDUS. S.A. (Non Convertible)	19.1125 8.42	50				99.3000	21/04/2023		•••	100.00	00 B	11/05/2023	99.0571	100.6899
230,000	1,000.00	1,000.00	4.70	12/07/2029	7		2		1	LAMDA DEVELOPMENT S.A. (Non convertible)	16.0583 4.60	30 99.	.5000 9	99.5800	99.5610	99.4720	10/05/2023	21,000	21,245.03	99.250	0 B	11/05/2023	94.9889	101.0000
100,000	1,000.00	1,000.00	4.40	26/07/2029	7		2		1	CPLP SHIPPING HOLDINGS PLC (Non Convertible)	13.3222 4.35	00 99.	.4900 9	99.4900	99.4900	99.4200	10/05/2023	1,000	1,008.22	99.200	10 B	11/05/2023	97.2369	100.8000
200,000	1,000.00	1,000.00	3.60	12/03/2026	7		9		1	AEGEAN AIRLINES S.A. (Non Convertible)	6.3000 3.79	10 97.	.0000 9	97.9999	97.9999	97.2870	10/05/2023	47,000	45,977.80	97.000	10 B	11/05/2023	95.6301	98.6000
150,000	1,000.00	1,000.00	2.60	22/10/2026	7		8		1	TERNA ENERGY FINANCE S.A. (Non Convertible)	1.5167 4.17	20 93.	.9000 9	94.0043	94.0043	94.0040	08/05/2023	126,000	118,632.25	94.000	10 B	11/05/2023	92.5000	95.7400
100,000	1,000.00	1,000.00	2.80	25/01/2027	5		3		1	PREMIA S.A. (Non Convertible)	8.5556 5.82	50				90.0000	10/05/2023			88.550	12 B	11/05/2023	87.6862	92.5100
175,000	1,000.00	1,000.00	3.40	26/07/2024	5		8		1	ATTICA HOLDINGS S.A. (Non Convertible)	10.2944 4.14	20 97.	.8500 9	98.5000	98.5000	98.5000	09/05/2023	57,000	56,651.78	97.720	0 B	11/05/2023	96.6179	98.5000
120,000	1,000.00	1,000.00	3.95	04/04/2025	7		11		1	GEK TERNA S.A. (Non Convertible)	4.4986 3.72	20				99.0410	08/05/2023			99.040	0 B	11/05/2023	97.5523	99.8000
120,000	1,000.00	1,000.00	2.65	06/12/2028	7		3		1	NOVAL PROPERTY REIC (Non Convertible)	11.7778 5.16	50 87.	.5000 8	88.3000	88.1242	87.9900	10/05/2023	87,000	77,651.87	87.200	10 B	11/05/2023	84.3700	90.8700

Corporate Bonds Notes

Transactions Volume = (Pieces) * (Nominal Price). Transactions Value = (Pieces) * (Nominal Price) * (price %) + (Accrued interest).

The price of a Bond is stated as a percentage (%) of Bond's Nominal Price.

Nominal Price in Euros (€), except if it is noted differently.

Hellenic Exchanges – Athens Stock Exchange S.A. Market Analysis & Communication Unit

Government Bonds

Number Listed Bonds	Nominal price	Today's Rate	Accrued Interest Calc	Exp. Date [1]	Duration (years)	Note	Coupons Date	Curr. coupon value	Trading Unit	Government Bonds	Price min	Price max	Closino price	Previous closing price/date	Volume	Transactions Value		Last order Buy / Sell	
4,500,000	1,000.00	1.88	Actual/Actual	04/02/2035	15		04/02	1.88	1	GGB-FXD-040235-15Y-1.875-1.000									
2,500,000	1,000.00	3.45	Actual/Actual	02/04/2024	5		02/04	3.45	1	GGB-FXD-020424-05Y-3.450-1.000	***								
6,000,000	1,000.00	0.75	Actual/Actual	18/06/2031	10		18/06	0.75	1	GGB-FXD-180631-10Y-0.750-1.000									
2,500,000	1,000.00	3.88	Actual/Actual	15/06/2028	5		15/06	3.88	1	GGB-FXD-150628-05Y-3.875-1.000	***								
5,962,747,327	1.00	3.75	Actual/Actual	30/01/2028	10		/02 - 01/02 - 31/	3.75	1	GGB-FXD-300128-10Y-3.750-1.00				85.4610 13/07/20	18		1.0000	В	28/11/20
7,067,309,386	1.00	3.90	Actual/Actual	30/01/2033	15		/02 - 01/02 - 31/	3.90	1	GGB-FXD-300133-15Y-3.900-1.00				78.6730 13/07/20	18		1.0000	В	28/11/20
5,472,848,349	1.00	4.00	Actual/Actual	30/01/2037	19		/02 - 01/02 - 31/	4.00	1	GGB-FXD-300137-19Y-4.000-1.00				77.0370 13/07/20	18		1.0000	В	28/11/20
5,276,770,669	1.00	4.20	Actual/Actual	30/01/2042	24		/02 - 01/02 - 31/	4.20	1	GGB-FXD-300142-24Y-4.200-1.00				77.7640 13/07/20	18		1.0000	В	28/11/20
48,794,718	1.00	4.30	Actual/Actual	24/02/2024	12		24/02	4.30	1	GGB-FXD-240224-12Y-2.000-1.00				10.0000 22/06/20	15				
40,248,141	1.00	4.30	Actual/Actual	24/02/2025	13		24/02	4.30	1	GGB-FXD-240225-13Y-2.000-1.00				10.0000 22/06/20	15				
59,586,043	1.00	4.30	Actual/Actual	24/02/2026	14		24/02	4.30	1	GGB-FXD-240226-14Y-2.000-1.00				10.0000 22/06/20	15				
41,118,344	1.00	4.30	Actual/Actual	24/02/2027	15		24/02	4.30	1	GGB-FXD-240227-15Y-2.000-1.00				10.0000 22/06/20	15				
45,137,734	1.00	4.30	Actual/Actual	24/02/2028	16		24/02	4.30	1	GGB-FXD-240228-16Y-2.000-1.00				10.0000 22/06/20	15				
61,768,888	1.00	4.30	Actual/Actual	24/02/2029	17		24/02	4.30	1	GGB-FXD-240229-17Y-2.000-1.00				10.0000 22/06/20	15				
54,567,744	1.00	4.30	Actual/Actual	24/02/2030	18		24/02	4.30	1	GGB-FXD-240230-18Y-2.000-1.00				10.0000 22/06/20	15				
37,541,515	1.00	4.30	Actual/Actual	24/02/2031	19		24/02	4.30	1	GGB-FXD-240231-19Y-2.000-1.00				10.0000 22/06/20	15				
37,558,317	1.00	4.30	Actual/Actual	24/02/2032	20		24/02	4.30	1	GGB-FXD-240232-20Y-2.000-1.00				10.0000 22/06/20	15				
37,473,732	1.00	4.30	Actual/Actual	24/02/2033	21		24/02	4.30	1	GGB-FXD-240233-21Y-2.000-1.00				10.0000 22/06/20	15				
33,888,293	1.00	4.30	Actual/Actual	24/02/2034	22		24/02	4.30	1	GGB-FXD-240234-22Y-2.000-1.00				10.0000 22/06/20	15				
35,177,800	1.00	4.30	Actual/Actual	24/02/2035	23		24/02	4.30	1	GGB-FXD-240235-23Y-2.000-1.00				10.0000 22/06/20	15				
35,547,268	1.00	4.30	Actual/Actual	24/02/2036	24		24/02	4.30	1	GGB-FXD-240236-24Y-2.000-1.00				10.0000 22/06/20	15				
40,246,306	1.00	4.30	Actual/Actual	24/02/2037	25		24/02	4.30	1	GGB-FXD-240237-25Y-2.000-1.00				10.0000 22/06/20	15				
37,643,952	1.00	4.30	Actual/Actual	24/02/2038	26		24/02	4.30	1	GGB-FXD-240238-26Y-2.000-1.00				10.0000 22/06/20	15				
36,977,100	1.00	4.30	Actual/Actual	24/02/2039	27		24/02	4.30	1	GGB-FXD-240239-27Y-2.000-1.00				10.0000 22/06/20	15				
41,615,000	1.00	4.30	Actual/Actual	24/02/2040	28		24/02	4.30	1	GGB-FXD-240240-28Y-2.000-1.00				10.0000 22/06/20	15				
42,227,208	1.00	4.30	Actual/Actual	24/02/2041	29		24/02	4.30	1	GGB-FXD-240241-29Y-2.000-1.00				10.0000 22/06/20	15				
68,288,487	1.00	4.30	Actual/Actual	24/02/2042	30		24/02	4.30	1	GGB-FXD-240242-30Y-2.000-1.00				10.0000 22/06/20	15				
4,000,000	1,000.00	3.88	Actual/Actual	12/03/2029	10		12/03	3.88	1	GGB-FXD-120329-10Y-3.875-1.000							100.0000	В	15/10/20
4,500,000	1,000.00	0.00	Actual/Actual	12/02/2026	5		12/02	0.00	1	GGB-FXD-120226-05Y-0.000-1.000									
3,000,000	1,000.00	3.38	Actual/Actual	15/02/2025	7		15/02	3.38	1	GGB-FXD-150225-07Y-3.375-1.000									
964,000	1,000.00	3.25	Actual/Actual	20/03/2025	6		20/03	3.25	1	GGB-FXD-200325-06Y-3.250-1.000									
2,100,000	1,000.00	3.55	Actual/Actual	20/03/2026	7		20/03	3.55	1	GGB-FXD-200326-07Y-3.550-1.000									
40,000	1,000.00	2.18 FLF	R Actual/360	16/09/2023	1		16/03 - 16/09		1	GGB-FLT-160923-01Y-2.178-1.000									
5,500,000	1,000.00	1.50	Actual/Actual	18/06/2030	10		18/06	1.50	1	GGB-FXD-180630-10Y-1.500-1.000									
5,364,250	1,000.00	3.25	Actual/Actual	20/03/2050	30		20/03	3.25	1	GGB-FXD-200350-30Y-3.250-1.000									

Government Bonds Notes

Transactions Volume = (Pieces) * (Nominal Price). Transactions Value = (Pieces) * (Nominal Price) * (price %) + (Accrued interest).

The Value of current coupon for the issues with NV 0.01 euro refers to NV 100 euros

FLR: Floating Interest Rate.

[1] - The Expiration Date of the interest bearing period and the Date for coupon payment.

Hellenic Exchanges – Athens Stock Exchange S.A. Market Analysis & Communication Unit

Section 5, 1/2

Daily Official List

Section 5: Bonds traded in Fixed Income Assets Market

Thursday, 11 May, 2023

Year: 144 Trading Day No: 87

Government Bonds

	Number Listed Bonds	Nominal price	Today's Rate	Accrued Interest Calc	Exp. Date [1]	Duration (years)	Note	Coupons Date	Curr. coupon value	Tradin Unit	g Government Bond	Pric mi	Price max	Closing price	Previous price	Volume	Transactions Value	Price	Last order Buy / Sell	
_	3,924,361	1,000.00	2.00	Actual/Actual	22/04/2027	7		22/04	2.00	1	GGB-FXD-220427-07Y-2.000-1.0					 		99.9000	В	22/04/2020
	2,500,000	1,000.00	1.88	Actual/Actual	23/07/2026	7		23/07	1.88	1	GGB-FXD-230726-07Y-1.875-1.0					 				
	3,800,000	1,000.00	4.25	Actual/Actual	15/06/2033	10		15/06	4.25	1	GGB-FXD-150633-10Y-4.250-1.0					 				
	3,500,000	1,000.00	1.88	Actual/Actual	24/01/2052	30		24/01	1.88	1	GGB-FXD-240152-30Y-1.875-1.0					 				
	3,700,000	1,000.00	1.75	Actual/Actual	18/06/2032	10		18/06	1.75	1	GGB-FXD-180632-10Y-1.750-1.0					 				
	2,200,000	1,000.00	1.13 FLR	Actual/360	15/12/2027	5		- 15/12 - 15/03 -		1	GGB-FLT-151227-05Y-1.130-1.0					 		102.1600	В	30/12/2022

Government Bonds Notes

Transactions Volume = (Pieces) * (Nominal Price). Transactions Value = (Pieces) * (Nominal Price) * (price %) + (Accrued interest).

The Value of current coupon for the issues with NV 0.01 euro refers to NV 100 euros

FLR: Floating Interest Rate.

[1] - The Expiration Date of the interest bearing period and the Date for coupon payment.

Hellenic Exchanges – Athens Stock Exchange S.A.

Section 5, 2/2

Daily Official List Year: 144 Trading Day No: 87

Section 5: Bonds traded in Fixed Income Assets Market

Thursday, 11 May, 2023

Treasury Bills & Zero Coupon Government Bonds

				13-W	leek Maturi	ty							26-W	/eek Maturi	ty							52-V	leek Maturit	у			
Issue	Ехр.	Initial	Num Listed	Nominal	Issue	Last T	rade	Volume	Note	Exp.	Initial	Num Listed	Nominal	Issue	Last 7	Гrade	Volume	Note	Exp.	Initial	Num Listed	Nominal	Issue	Last T	rade	Volume	Note
Date	Date	Rate	Bonds	price	price	Price	Date	Traded	Note	Date	Rate	Bonds	price	price	Price	Date	Traded	Note	Date	Rate	Bonds	price	price	Price	Date	Traded	NOIC
10/06/2022																			09/06/2023	0.83	1,600,000	1,000.00	991.68				
09/09/2022																			08/09/2023	1.97	1,000,000	1,000.00	980.47				
09/12/2022																			08/12/2023	2.73	600,000	1,000.00	973.10				
10/03/2023																			08/03/2024	3.75	1,000,000	1,000.00	963.46				

Daily Official List

Year: 144 Trading Day No: 87

Section 5: Government Bonds Traded with the Open Outcry Method

Thursday, 11 May, 2023

Bonds in Circulation	Currency / Min nominal traded Value	Coupons Payment Date	Current Coupor Value	Note	Coupon	Trading Unit	Issue Date	Duration (years)	Today's Interest	A.I.C in days Bonds	Last price of Last Outcry in Cash (euro) Trades in Life previous days Price Buy / Sell Date Pieces min	Life Max
Corporate	Bonds in Foreig	n Currenc	y and Euro)								
103,746	GBP / 10	01/12	0.25		64	1	01/12/1930	98	2.5	360 National Mortgage Bank	2.27 05/02/1996 2.27 S 05/02/1996 2.27	2.27
0	GBP / 10	01/12	0.25		66	1	01/12/1928	100	2.5	360 National Mortgage Bank		

Government Bonds Notes

A.I.C: Accrued Interest Calculation base.

FLR: Floating Interest Rate.

 $\label{thm:continuity:equation:continuity:equation:continuity:equation: The minimum tradeable \ Nominal \ Value \ for \ all \ Demeterialised \ Government \ Titles \ is \ 100 \ Euros.$

(μτφρ-0)

Athex & ATHEXClear Members List

Member Name				Stock Market		Derivati	ves Market	ATHE	XClear Mer
Address	Phone	Fax	Market Member	Remote Member	Market Maker	Proprietary	Market Maker	General	Direct
A CADDIC CECUDITIES C A			a	Member	Makei		iviakei	Clearing	Clearing
A. SARRIS SECURITIES S.A. 5. ΔΡΑΓΑΤΣΑΝΙΟΥ 6 ATHINA	2103367700		а						
	2103307700								
AEONIC SECURITIES C.I.F. P.L.C. AAÏOY 6, FP. 301B, ANNA COURT	35725337600		а						
	33723337000								
ALPHA BANK S.A. ΣΤΑΔΙΟΥ 40 ATHINA	2102240000							а	
	2103260000		_		_		_		_
ALPHA FINANCE INVESTMENT SERVICES SINGLE MEMBER SA	2102/77400		а		а	а	а		а
5, ΠΑΝΕΠΙΣΤΗΜΙΟΥ 45 ATHINA	2103677400								
ARGUS STOCKBROKERS LTD	0025722717000		а	а		а			
25 , 25 ΛΕΩΦΟΡΟΣ ΔΗΜΟΣΘΕΝΗ ΣΕΒΕΡΗ	0035722717000		_	_					
ATLANTIC SECURITIES LTD	0005700445400		а	а					
37, ΠΡΟΔΡΟΜΟΥ 37	0035722445400								
AXON SECURITIES S.A.			а			а			
18, ΣΤΑΔΙΟΥ 48 ΑΤΗΙΝΑ	2103363800								
BETA SECURITIES S.A.			а		а	а			а
9 , Λ.ΑΛΕΞΑΝΔΡΑΣ 29 ΑΤΗΙΝΑ	2106478930								
BNP PARIBAS S.A.								а	
ΛΑΜΨΑΚΟΥ 2 ATHINA	2107468525								
BOFA SECURITIES EUROPE SA			а	а					
112 AVENUE KL?BER 75116	+33 153655555								
CAPITAL SECURITIES S.A.			a			а			
88, ΜΗΤΡΟΠΟΛΕΩΣ 58 ΑΤΗΙΝΑ	2103369700								
CITIGROUP GLOBAL MARKETS EUROPE AG			а	а					
6, REUTERWEG 16	+49 691366-0								
CITIGROUP GLOBAL MARKETS LIMITED			а						
, 33 CANADA SQUARE -CANARY WHARF	+44 02079864000								
CREDIT SUISSE BANK (EUROPE), S.A.			а	а					
CALLE AYALA 42, 3A PLANTA-B MADRID	+34917916000								
CREDIT SUISSE SECURITIES (EUROPE) LIMITED			а						
, ONE CABOT SQUARE LONDON	+44 2078888888								
CYCLOS SECURITIES S.A.			а			а			
9, ХАРІЛАОУ ТРІКОУПН 6-8-10 ATHINA	2103364300								
DEUTSCHE BANK S.A.				а					
, GREAT WINCHESTER STREET LONDON	+44 20 754 54209	00441133361437							
EUROBANK EQUITIES INVESTMENT FIRM SINGLE MEMBER SA			а		а	а	а		а
ΦΙΛΕΛΛΗΝΩΝ 10 & ΞΕΝΟΦΩΝΤΟΣ 13 ΑΤΗΙΝΑ	2103720425								
EUROBANK S.A.								а	
ΟΘΩΝΟΣ 8 ΑΤΗΙΝΑ	2103337000								
UROCORP INVESTMENT SERVICES S.A.			а			а			а
4, ΠΛ.ΦΙΛΙΚΗΣ ΕΤΑΙΡΕΙΑΣ 14 ΑΤΗΙΝΑ	2107263600								
EUROTRUST INVESTMENT FIRM SA			а						
113, ΣΕΒΑΣΤΟΥΠΟΛΕΩΣ 113 ΑΤΗΙΝΑ	2103363100								
	2103303100		а		а	a	а		а
EUROXX SECURITIES S.A.	(210) 6070400	(210)-6879401	а		a	a	a		a
, PALAIOLOGOU CHALANDRI	(210)-6879400								
, PALEOLOGOU CHALANDRI	+30 2106879400	210-6879401							
REEDOM FINANCE EUROPE LTD	00575			а					
XPIΣTAKH KPANOY 20	035725257786								
G. A. PERVANAS SECURITIES- INVESTMENT SERVICES S.A.			a						
-9, ΣΟΦΟΚΛΕΟΥΣ 7-9 ΑΤΗΙΝΑ	2103727200								
GLOBAL CAPITAL SECURITIES & FINANCIAL SERVICES LTD			а	а					
0, Λ.ΑΡΧΙΕΠΙΣΚΟΠΟΥ ΜΑΚΑΡΙΟΥ Γ50	0035722710710								
GREENPOST TRADING EUROPE LTD				а					
KIMONOS 3, ACROPOLIS MANSIONS, 2ND FLOOR, FLAT/OFFICE 202	035722521389								
ELLENIC AMERICAN SECURITIES S.A.			a		а	а			а
7, ΑΝΔΡΕΑ ΠΑΠΑΝΔΡΕΟΥ 27 MAROUSI	2103311100								
ELLENIC BANK (INVESTMENTS) LTD				а					
AVE.KYRIAKOU MATSI 31 - PO BOX 24747 NICOSIA	+357 22500100	357 22500110							
HSBC CONTINENTAL EUROPE								а	
09-111, Λ.ΜΕΣΟΓΕΙΩΝ 109-111	2106960000								
NDEX SECURITIES S.A.			а						
5, ΔΡΑΓΑΤΣΑΝΙΟΥ 6 ΑΤΗΙΝΑ	2103213920								

Athex & ATHEXClear Members List

J. CHR. MAVRIKIS SECURITIES S.A. 2103216730	Fax 357 22718567	Market Member a a a a a a a a a a a a a	Remote Member	a a	a a a a	Market Maker	General Clearing	Direct Clearing
5, ΣΟΦΟΚΛΕΟΥΣ 5 ATHINA KAPPA SECURITIES S.A. 15, ΒΑΛΑΩΡΙΤΟΥ 15 ATHINA A2103678600 KARAMANOF SECURITIES & INVESTMENT SERVICES S.A. 2, ΠΛ.ΑΓ.ΘΕΟΔΩΡΩΝ 2 ATHINA LAIKI FINANCIAL SERVICES LTD 26, ΑVE. VYRONOS NICOSIA 1, ΧΡΗΣΤΟΥ ΛΑΔΑ 1 ATHINA 103212767-28 MEGA EQUITY SECURITIES & FINANCIAL SERVICES PUBLIC LTD 42-44, ΛΕΟΦ.ΓΡΙΒΑ ΔΙΓΕΝΗ 42-44 MEGA EQUITY SECURITIES S.A. 5, ΣΟΦΟΚΛΕΟΥΣ 5 ATHINA MERRILL LYNCH INTERNATIONAL 2, 2 KING EDWARD STREET LONDON N. CHRYSSOCHOIDIS SECURITIES S.A. 7-9, ΣΟΦΟΚΛΕΟΥΣ 7-9 ATHINA NATIONAL BANK OF GREECE S.A. 86, ΑΙΟLOU STR. ATHINA (210)-3341000 68, ΑΚΑDIMIAS STR. ATHINA (210)-3328817 NATIONAL SECURITIES SINGLE MEMBER SA 66, ΛΕΟΦΟΡΟΣ ΑΘΗΝΩΝ 128-132 & IQIFENIAΣ ATHINA NUNTIUS BROKERAGE AND INVESTMENT SERVICES S.A 6, ΔΡΑΓΑΤΣΑΝΙΟΥ 6 ATHINA 2103328784 NUNTIUS BROKERAGE AND INVESTMENT SERVICES S.A 6, ΔΡΑΓΑΤΣΑΝΙΟΥ 6 ATHINA 2103350599 ONE PLUS CAPITAL LIMITED ,75 PRODROMOU AVENUE NICOSIA 1307 35722873760 OPTIMA BANK S.A. 32 , ΑΙΓΙΑΛΕΙΑΣ 32 & ΠΑΡΑΔΕΙΣΟΥ MAROUSI PANCRETA BANK S.A. 17, ΕΘΝΙΚΗΣ ΑΝΤΙΣΤΑΣΕΩΣ 57, ΚΤΙΡΙΟ Β CHALANDRI PEGASUS SECURITIES S.A. 17, ΒΑΛΑΩΡΙΤΟΥ 17 & ΑΜΕΡΙΚΗΣ ΑΤΗΙΝΑ 2103335000 PIRAEUS BANK S.A. 4, ΜΑΡΕΡΙΚΗΣ ΑΙΤΙΙΝΑ 2103335000 PIRAEUS BANK S.A. 4, ΜΑΡΕΡΙΚΗΣ ΑΙΤΙΙΝΑ 2103335000	(210)-3228187	a a a a a a a a	a	a	a a a a	a	a	
KAPPA SECURITIES S.A. 15, BAΛΑΩΡΙΤΟΥ 15 ATHINA 2103678600 KARAMANOF SECURITIES & INVESTMENT SERVICES S.A. 2, ΠΛ.ΑΓ.ΘΕΟΔΩΡΩΝ 2 ATHINA 2103212947 LAIKI FINANCIAL SERVICES LTD 26, AVE. VYRONOS NICOSIA 15, PACADA 1 ATHINA 2103213276 - 28 MEGA EQUITY SECURITIES S.A. 1, XPHΣΤΟΥ ΛΑΔΑ 1 ATHINA 2103213276 - 28 MEGA EQUITY SECURITIES & FINANCIAL SERVICES PUBLIC LTD 42-44, ΛΕΩΦ ΓΡΙΒΑ ΔΙΓΕΝΗ 42-44 MERIT SECURITIES S.A 5, ΣΟΦΟΚΛΕΟΥΣ 5 ATHINA 2103671880 MERRILL LYNCH INTERNATIONAL 2, 2 KING EDWARD STREET LONDON N. CHRYSSOCHOIDIS SECURITIES S.A. 7-9, ΣΟΦΟΚΛΕΟΥΣ 7-9 ATHINA NATIONAL BANK OF GREECE S.A. 86, ΑΙΟLOU STR. ATHINA (210)-3341000 68, ΑΚΑDIMIAS STR. ATHINA (210)-3328817 NATIONAL SECURITIES SINGLE MEMBER SA 66, ΛΕΩΦΟΡΟΣ ΑΘΗΝΩΝ 128-132 & IΦΙΓΕΝΙΑΣ ATHINA NATIONAL SECURITIES SINGLE MEMBER SA 66, ΛΕΩΦΟΡΟΣ ΑΘΗΝΩΝ 128-132 & IΦΙΓΕΝΙΑΣ ATHINA NUNTIUS BROKERAGE AND INVESTMENT SERVICES S.A 6, ΔΡΑΓΑΤΣΑΝΙΟΎ 6 ATHINA 2103350599 ONE PLUS CAPITAL LIMITED ,75 PRODROMOU AVENUE NICOSIA 1307 35722873760 OPTIMA BANK S.A. 32, ΑΙΓΙΑΛΕΙΑΣ 32 & ΠΑΡΑΔΕΙΣΟΎ MAROUSI PANCRETA BANK S.A. ,ΙΚΑΡΟΎ 5 2810 338800 PANTELAKIS SECURITIES S.A. 57, ΕΘΝΙΚΗΣ ΑΝΤΙΣΤΑΣΕΩΣ 57, ΚΤΙΡΙΟ Β CHALANDRI PEGASUS SECURITIES S.A. 17, ΒΑΛΑΩΡΙΤΟΎ 17 & AMEPIKHΣ ATHINA 2103335000 PIRALUS BANK S.A. ,ΛΜΕΡΙΚΗΣ 4 ΑΤΗΙΝΑ 2103335000	(210)-3228187	a a a a a a a	a	a	a a a a	a	a	
15, ΒΑΛΑΩΡΙΤΟΥ 15 ATHINA 2103678600 KARAMANOF SECURITIES & INVESTMENT SERVICES S.A. 2, ΠΛ.ΑΓ.ΘΕΟΔΩΡΩΝ 2 ATHINA 2103212947 LAIKI FINANCIAL SERVICES LTD 26, ΑVE. VYRONOS NICOSIA 357 22367367 LEON DEPOLAS SECURITIES S.A. 1, XPHETOY ΛΑΔΑ 1 ATHINA 2103213276 - 28 MEGA EQUITY SECURITIES & FINANCIAL SERVICES PUBLIC LTD 42-44, ΛΕΩΦ.ΓΡΙΒΑ ΔΙΓΕΝΗ 42-44 MERIT SECURITIES S.A 5, ΣΟΦΟΚΛΕΟΥΣ 5 ATHINA 2103671880 MERRILL LYNCH INTERNATIONAL 2, 2, KING EDWARD STREET LONDON 1, CHRYSSOCHOIDIS SECURITIES S.A. 7-9, ΣΟΦΟΚΛΕΟΥΣ 7-9 ATHINA 2103213913 NATIONAL BANK OF GREECE S.A. 86, ΑΙΟLOU STR. ATHINA (210)-3341000 68, ΚΑΔΙΜΙΑS STR. ATHINA (210)-3328817 NATIONAL SECURITIES SINGLE MEMBER SA 66, ΛΕΩΦΟΡΟΣ ΑΘΗΝΩΝ 128-132 & IPIΓΕΝΙΑΣ ΑΤΗΙΝΑ 1001-3328784 NUNTIUS BROKERAGE AND INVESTMENT SERVICES S.A 6, ΔΡΑΓΑΤΣΑΝΙΟΥ 6 ATHINA 2103350599 21031350599 2103173663 PANCETA BANK S.A. 22, ΑΙΓΙΑΛΕΙΑΣ 32 & ΓΙΑΡΑΔΕΙΣΟΥ MAROUSI PANTELAKIS SECURITIES S.A. 7-7, ΕΟΝΙΚΗΣ ΑΝΤΙΣΤΑΣΕΩΣ 57, ΚΤΙΡΙΟ Β CHALANDRI 2103670700 PEGASUS SECURITIES S.A. 17, ΒΑΛΑΩΡΙΤΟΥ 17 & ΑΜΕΡΙΚΗΣ ΑΤΗΙΝΑ 2103335000 PIRAEUS BANK S.A. 4, ΜΕΡΙΚΗΣ 4 ΑΤΗΙΝΑ 2103335000	(210)-3228187	a a a a a a a	a	a	a a a a	a	a	
KARAMANOF SECURITIES & INVESTMENT SERVICES S.A. 2, ΠΛΑΓΘΕΟΔΩΡΩΝ 2 ATHINA 2103212947 LAIKI FINANCIAL SERVICES LTD 26, AVE. VYRONOS NICOSIA 357 22367367 LEON DEPOLAS SECURITIES S.A. 1, ΧΡΗΣΤΟΥ ΛΑΔΑ 1 ATHINA 2103213276 -28 MEGA EQUITY SECURITIES & FINANCIAL SERVICES PUBLIC LTD 42-44, ΛΕΩΦ, ΓΡΙΒΑ ΔΙΓΕΝΗ 42-44 0035722711711 MERIT SECURITIES S.A 5, ΣΟΦΟΚΛΕΟΥΣ 5 ATHINA 2103671880 MERRILL LYNCH INTERNATIONAL 2, 2 KING EDWARD STREET LONDON 1. CHRYSSOCHOIDIS SECURITIES S.A. 7-9, ΣΟΦΟΚΛΕΟΎΣ 7-9 ATHINA 2103213913 NATIONAL BANK OF GREECE S.A. 36, ΑΙΟΙΟU STR. ATHINA (210)-3341000 458, ΑΚΑDIMIAS STR. ATHINA (210)-3328817 NATIONAL SECURITIES SINGLE MEMBER SA 456, ΛΕΦΦΟΡΟΣ ΑΘΗΝΩΝ 128-132 & ΙΦΙΓΕΝΙΑΣ ATHINA 2103328784 NUNTIUS BROKERAGE AND INVESTMENT SERVICES S.A 5, ΔΡΑΓΑΤΣΑΝΙΟΎ 6 ATHINA 2103350599 DONE PLUS CAPITAL LIMITED 75 PRODROMOU AVENUE NICOSIA 1307 35722873760 DOPTIMA BANK S.A. 32, ΑΙΓΙΑΛΕΊΑΣ 32 & ΠΑΡΑΔΕΊΣΟΥ MAROUSI 2108173663 PANCRETA BANK S.A. 382, ΑΙΓΙΑΝΕΊΑΣ SECURITIES S.A. 57, ΕΘΝΙΚΗΣ ΑΝΤΙΣΤΑΣΕΩΣ 57, ΚΤΙΡΙΟ Β CHALANDRI 2103670700 PEGASUS SECURITIES S.A 17, ΒΑΛΑΩΡΙΤΟΎ 17 & ΑΜΕΡΙΚΗΣ ΑΤΗΙΝΑ 2103335000	(210)-3228187	a a a a a a a	a	a	a a a	a	a	
2, ΓΙΛ.ΑΓ.ΘΕΟΔΩΡΩΝ 2 ΑΤΗΙΝΑ 2103212947 LAIKI FINANCIAL SERVICES LTD 26, ΑVE. VYRONOS NICOSIA 357 22367367 LEON DEPOLAS SECURITIES S.A. 1, ΧΡΗΣΤΟΥ ΛΑΔΑ 1 ΑΤΗΙΝΑ MEGA EQUITY SECURITIES & FINANCIAL SERVICES PUBLIC LTD 42-44, ΛΕΩΦ,ΓΡΙΒΑ ΔΙΓΕΝΗ 42-44 0035722711711 MERIT SECURITIES S.A 5, ΣΟΦΟΚΛΕΟΥΣ 5 ΑΤΗΙΝΑ MERRILL LYNCH INTERNATIONAL 2, 2 ΚΙΝΕ ΕΦΙΜΑΡΟ STREET LONDON N. CHRYSSOCHOIDIS SECURITIES S.A. 27-9, ΣΟΦΟΚΛΕΟΥΣ 7-9 ΑΤΗΙΝΑ NATIONAL BANK OF GREECE S.A. 36, ΑΙΟΙΟΟ STR. ATHΙΝΑ (210)-3328817 NATIONAL SECURITIES SINGLE MEMBER SA 46, ΛΕΩΦΟΡΟΣ ΑΘΗΝΩΝ 128-132 & ΙΦΙΓΕΝΙΑΣ ΑΤΗΙΝΑ (210)-3328817 NATIONAL SECURITIES SINGLE MEMBER SA 46, ΛΕΩΦΟΡΟΣ ΑΘΗΝΩΝ 128-132 & ΙΦΙΓΕΝΙΑΣ ΑΤΗΙΝΑ (2103328784 NUNTIUS BROKERAGE AND INVESTMENT SERVICES S.A 46, ΛΡΑΓΑΤΣΑΝΙΟΥ 6 ΑΤΗΙΝΑ (2103350599 DOTHIMA BANK S.A. 32, ΑΙΓΙΑΛΕΊΑΣ 32 & ΠΑΡΑΔΕΊΣΟΥ MAROUSI 2018173663 PANCRETA BANK S.A. 32, ΑΙΓΙΑΛΕΊΑΣ SECURITIES S.A. 57, ΕΘΝΙΚΗΣ ΑΝΤΙΣΤΑΣΕΩΣ 57, ΚΤΙΡΙΟ Β CHALANDRI 2103670700 PEGASUS SECURITIES S.A 17, ΒΑΛΑΩΡΙΤΟΥ 17 & ΑΜΕΡΙΚΗΣ ΑΤΗΙΝΑ 2103335000	(210)-3228187	a a a a a a a	a	a	a a a	a	a	
LAIKI FINANCIAL SERVICES LTD 26, AVE. VYRONOS NICOSIA 27, AVE. VYRONOS NICOSIA 357 22367367 LEON DEPOLAS SECURITIES S.A. 1, XPHΣΤΟΥ ΛΑΔΑ 1 ATHINA 2103213276 -28 MEGA EQUITY SECURITIES & FINANCIAL SERVICES PUBLIC LTD 12-44, ΛΕΩΦ,ΓΡΙΒΑ ΔΙΓΕΝΗ 42-44 0035722711711 MERIT SECURITIES S.A 5, ΣΟΦΟΚΛΕΟΥΣ 5 ATHINA 2103671880 MERRILL LYNCH INTERNATIONAL 2, 2 KING EDWARD STREET LONDON 1-444 20276281000 10. CHRYSSOCHOIDIS SECURITIES S.A. 1-9, ΣΟΦΟΚΛΕΟΎΣ 7-9 ATHINA 2103213913 NATIONAL BANK OF GREECE S.A. 36, ΑΙΟΙΟU STR. ATHINA (210)-3341000 36, ΑΚΑDIMIAS STR. ATHINA (210)-3328817 NATIONAL SECURITIES SINGLE MEMBER SA 36, ΛΕΦΦΟΡΟΣ ΑΘΗΝΩΝ 128-132 & ΙΦΙΓΕΝΙΑΣ ΑΤΗΙΝΑ 2103328784 NUNTIUS BROKERAGE AND INVESTMENT SERVICES S.A 36, ΔΡΑΓΑΤΣΑΝΙΟΎ 6 ATHINA 2103350599 DOTIMA BANK S.A. 32, ΛΙΓΙΑΛΕΙΑΣ 32 & ΠΑΡΑΔΕΙΣΟΎ MAROUSI 2108173663 PANCRETA BANK S.A 180, ΔΡΑΓΑΙΚΙ SECURITIES S.A 17, ΕΘΝΙΚΗΣ ΑΝΤΙΣΤΑΣΕΩΣ 57, ΚΤΙΡΙΟ Β CHALANDRI 2103670700 PEGASUS SECURITIES S.A 17, ΕΒΛΑΩΡΙΤΟΎ 17 & ΑΜΕΡΙΚΗΣ ΑΤΗΙΝΑ 2103335000 PERALUS BANK S.A. AMEPΙΚΗΣ 4 ΑΤΗΙΝΑ 2103335000	(210)-3228187	a a a a a a	a	a	a a a	a	a	
26, ΑVE. VYRONOS NICOSIA 26, ΑVE. VYRONOS NICOSIA 27, ΣΡΉΣΤΟΥ ΛΑΔΑ 1 ΑΤΗΙΝΑ 2103213276 - 28 2103213276 - 28 2103213276 - 28 2103213276 - 28 2103213276 - 28 2103213276 - 28 2103213276 - 28 2103213276 - 28 2103213276 - 28 21032711711 2103271711 210327171 210327171 21032717 2103271	(210)-3228187	a a a a a a	a	a	a a a	a	a	
LEON DEPOLAS SECURITIES S.A. 1, ΧΡΗΣΤΟΥ ΛΑΔΑ 1 ATHINA 2103213276 - 28 MEGA EQUITY SECURITIES & FINANCIAL SERVICES PUBLIC LTD 12-44, ΛΕΦ. ΓΡΙΒΑ ΔΙΓΕΝΗ 42-44 0035722711711 MERIT SECURITIES S.A 5, ΣΟΦΟΚΛΕΟΥΣ 5 ATHINA 2103671880 MERRILL LYNCH INTERNATIONAL 2, 2 KING EDWARD STREET LONDON 1, CHRYSSOCHOIDIS SECURITIES S.A. 2-9, ΣΟΦΟΚΛΕΟΎΣ 7-9 ATHINA 2103213913 NATIONAL BANK OF GREECE S.A. 36, ΑΙΟΙΟU STR. ATHINA (210)-3341000 38, ΑΚΑDIMIAS STR. ATHINA (210)-3328817 NATIONAL SECURITIES SINGLE MEMBER SA 36, ΛΕΦΦΟΡΟΣ ΑΘΗΝΏΝ 128-132 & ΙΦΙΓΕΝΙΑΣ ΑΤΗΙΝΑ 2103328784 NUNTIUS BROKERAGE AND INVESTMENT SERVICES S.A 3, ΔΡΑΓΑΤΣΑΝΙΟΎ 6 ATHINA 2103350599 DOEP LUS CAPITAL LIMITED 75 PRODROMOU AVENUE NICOSIA 1307 35722873760 DOPTIMA BANK S.A. 32, ΛΙΓΙΑΛΕΊΑΣ 32 & ΠΑΡΑΔΕΙΣΟΎ MAROUSI 2108173663 PANCRETA BANK S.A 18ΑΡΟΥ 5 2810 338800 PANTELAKIS SECURITIES S.A 37, ΕΘΝΙΚΗΣ ΑΝΤΙΣΤΑΣΕΩΣ 57, ΚΤΙΡΙΟ Β CHALANDRI 2103670700 PEGASUS SECURITIES S.A 17, ΒΑΛΑΩΡΙΤΟΎ 17 & ΑΜΕΡΙΚΗΣ ΑΤΗΙΝΑ 2103335000	(210)-3228187	a a a a a a		a	a a a	a	a	
LEON DEPOLAS SECURITIES S.A. 1, ΧΡΗΣΤΟΥ ΛΑΔΑ 1 ATHINA 2103213276 - 28 MEGA EQUITY SECURITIES & FINANCIAL SERVICES PUBLIC LTD 12-44, ΛΕΦ. ΓΡΙΒΑ ΔΙΓΕΝΗ 42-44 0035722711711 MERIT SECURITIES S.A 5, ΣΟΦΟΚΛΕΟΥΣ 5 ATHINA 2103671880 MERRILL LYNCH INTERNATIONAL 2, 2 KING EDWARD STREET LONDON 1, CHRYSSOCHOIDIS SECURITIES S.A. 2-9, ΣΟΦΟΚΛΕΟΎΣ 7-9 ATHINA 2103213913 NATIONAL BANK OF GREECE S.A. 36, ΑΙΟΙΟU STR. ATHINA (210)-3341000 38, ΑΚΑDIMIAS STR. ATHINA (210)-3328817 NATIONAL SECURITIES SINGLE MEMBER SA 36, ΛΕΦΦΟΡΟΣ ΑΘΗΝΏΝ 128-132 & ΙΦΙΓΕΝΙΑΣ ΑΤΗΙΝΑ 2103328784 NUNTIUS BROKERAGE AND INVESTMENT SERVICES S.A 3, ΔΡΑΓΑΤΣΑΝΙΟΎ 6 ATHINA 2103350599 DOEP LUS CAPITAL LIMITED 75 PRODROMOU AVENUE NICOSIA 1307 35722873760 DOPTIMA BANK S.A. 32, ΛΙΓΙΑΛΕΊΑΣ 32 & ΠΑΡΑΔΕΙΣΟΎ MAROUSI 2108173663 PANCRETA BANK S.A 18ΑΡΟΥ 5 2810 338800 PANTELAKIS SECURITIES S.A 37, ΕΘΝΙΚΗΣ ΑΝΤΙΣΤΑΣΕΩΣ 57, ΚΤΙΡΙΟ Β CHALANDRI 2103670700 PEGASUS SECURITIES S.A 17, ΒΑΛΑΩΡΙΤΟΎ 17 & ΑΜΕΡΙΚΗΣ ΑΤΗΙΝΑ 2103335000	(210)-3228187	a a a a a a		a	a a a	a	a	
1, ΧΡΗΣΤΟΥ ΛΑΔΑ 1 ATHINA 2103213276 - 28 MEGA EQUITY SECURITIES & FINANCIAL SERVICES PUBLIC LTD MERIT SECURITIES S.A 5, ΣΟΦΟΚΛΕΟΥΣ 5 ATHINA 2103671880 MERRILL LYNCH INTERNATIONAL 2, 2, KING EDWARD STREET LONDON 1, CHRYSSOCHOIDIS SECURITIES S.A. 7-9, ΣΟΦΟΚΛΕΟΥΣ 7-9 ATHINA 2103213913 NATIONAL BANK OF GREECE S.A. 86, ΑΙΟΙΟU STR. ATHINA (210)-3328817 NATIONAL SECURITIES SINGLE MEMBER SA 66, ΛΕΟΦΟΡΟΣ ΑΘΗΝΩΝ 128-132 & IΦΙΓΕΝΙΑΣ ΑΤΗΙΝΑ 2103328784 NUNTIUS BROKERAGE AND INVESTMENT SERVICES S.A 6, ΔΡΑΓΑΤΣΑΝΙΟΥ 6 ATHINA 2103350599 DOEP LUS CAPITAL LIMITED 75 PRODROMOU AVENUE NICOSIA 1307 35722873760 DOPTIMA BANK S.A. 32, ΑΙΓΙΑΛΕΙΑΣ 32 & ΠΑΡΑΔΕΙΣΟΥ MAROUSI 2108173663 PANCRETA BANK S.A 14, ΑΡΑΓΑΤΙΣΑΝΙΣ SECURITIES S.A 57, ΕΘΝΙΚΗΣ ΑΝΤΙΣΤΑΣΕΩΣ 57, ΚΤΙΡΙΟ Β CHALANDRI 2103670700 PEGASUS SECURITIES S.A 17, ΒΑΛΑΩΡΙΤΟΥ 17 & ΑΜΕΡΙΚΗΣ ΑΤΗΙΝΑ 2103335000		a a a a a a		a	a a a	a	a	
MEGA EQUITY SECURITIES & FINANCIAL SERVICES PUBLIC LTD 12-44, ΛΕΩΦ,ΓΡΙΒΑ ΔΙΓΕΝΗ 42-44 MERIT SECURITIES S.A 5, ΣΦΦΚΛΕΟΥΣ 5 ATHINA 2103671880 MERRILL LYNCH INTERNATIONAL 2, 2, KING EDWARD STREET LONDON 1, CHRYSSOCHOIDIS SECURITIES S.A. 2, 2, ΦΟΦΚΛΕΟΥΣ 7-9 ATHINA 2103213913 MATIONAL BANK OF GREECE S.A. 16, ΑΙΟLOU STR. ATHINA 12103-3341000 18, ΑΚΑΔΙΜΙΑS STR. ATHINA 1010-3328817 MATIONAL SECURITIES SINGLE MEMBER SA 16, ΛΕΩΦΟΡΟΣ ΑΘΗΝΩΝ 128-132 & ΙΦΙΓΕΝΙΑΣ ΑΤΗΙΝΑ 2103328784 MUNTIUS BROKERAGE AND INVESTMENT SERVICES S.A 17, ΑΙΓΙΑΛΕΊΑΣ 32 & ΠΑΡΑΔΕΊΣΟΥ MAROUSI 2108173663 PANCRETA BANK S.A. 18, ΑΙΓΙΑΛΕΊΑΣ 32 & ΠΑΡΑΔΕΊΣΟΥ MAROUSI 2108173663 PANCRETA BANK S.A 18, ΓΕΘΝΙΚΗΣ ΑΝΤΙΣΤΑΣΕΩΣ 57, ΚΤΙΡΙΟ Β CHALANDRI 2103670700 PEGASUS SECURITIES S.A 17, ΒΑΛΑΩΡΙΤΟΥ 17 & ΑΜΕΡΙΚΗΣ ΑΤΗΙΝΑ 2103335000		a a a a			a	a	a	
12-44, ΛΕΩΦ.ΓΡΙΒΑ ΔΙΓΕΝΗ 42-44 MERIT SECURITIES S.A 5, ΣΟΦΟΚΛΕΟΥΣ 5 ATHINA MERRILL LYNCH INTERNATIONAL 2, 2 KING EDWARD STREET LONDON M. CHRYSSOCHOIDIS SECURITIES S.A. 2, 2 KOOPOKAEOYΣ 7-9 ATHINA MATIONAL BANK OF GREECE S.A. 16, ΑΙΟLOU STR. ATHINA MATIONAL SECURITIES SINGLE MEMBER SA MA		a a a a			a	a	а	
MERIT SECURITIES S.A 5, ΣΟΦΟΚΛΕΟΥΣ 5 ATHINA 2103671880 MERRILL LYNCH INTERNATIONAL 2, 2 KING EDWARD STREET LONDON 3, CHRYSSOCHOIDIS SECURITIES S.A. 2-9, ΣΟΦΟΚΛΕΟΥΣ 7-9 ATHINA 2103213913 MATIONAL BANK OF GREECE S.A. 36, ΑΙΟLOU STR. ATHINA (210)-3341000 38, ΑΚΑΔΙΜΙΑS STR. ATHINA (210)-3328817 MATIONAL SECURITIES SINGLE MEMBER SA 36, ΛΕΦΦΟΡΟΣ ΑΘΗΝΏΝ 128-132 & ΙΦΙΓΕΝΙΑΣ ΑΤΗΙΝΑ 2103328784 MUNTIUS BROKERAGE AND INVESTMENT SERVICES S.A 3, ΔΡΑΓΑΤΣΑΝΙΟΥ 6 ATHINA 2103350599 DIE PLUS CAPITAL LIMITED 75 PRODROMOU AVENUE NICOSIA 1307 35722873760 DETIMA BANK S.A. 32, ΑΙΓΙΑΛΕΊΑΣ 32 & ΓΙΑΡΑΔΕΊΣΟΥ MAROUSI 2108173663 PANCRETA BANK S.A 157, ΕΘΝΙΚΗΣ ΑΝΤΙΣΤΑΣΕΩΣ 57, ΚΤΙΡΙΟ Β CHALANDRI 2103670700 PEGASUS SECURITIES S.A 17, ΒΑΛΑΩΡΙΤΟΥ 17 & ΑΜΕΡΙΚΗΣ ΑΤΗΙΝΑ 2103335000		a a a a	a		a	a	а	
2, ΣΟΦΟΚΛΕΟΥΣ 5 ATHINA 2103671880 MERRILL LYNCH INTERNATIONAL 2, 2, KING EDWARD STREET LONDON +44 20276281000 M. CHRYSSOCHOIDIS SECURITIES S.A. 3, ΣΟΦΟΚΛΕΟΥΣ 7-9 ATHINA 2103213913 MATIONAL BANK OF GREECE S.A. 36, AIOLOU STR. ATHINA (210)-3341000 88, AKADIMIAS STR. ATHINA (210)-3328817 MATIONAL SECURITIES SINGLE MEMBER SA 46, ΛΕΦΦΟΡΟΣ ΑΘΗΝΏΝ 128-132 & ΙΦΙΓΕΝΙΑΣ ΑΤΗΙΝΑ 2103328784 MUNTIUS BROKERAGE AND INVESTMENT SERVICES S.A 4, ΔΡΑΓΑΤΣΑΝΙΟΥ 6 ATHINA 2103350599 DIE PLUS CAPITAL LIMITED 75 PRODROMOU AVENUE NICOSIA 1307 35722873760 DIFIIMA BANK S.A. 22, ΑΙΓΙΑΛΕΊΑΣ 32 & ΠΑΡΑΔΕΊΣΟΥ MAROUSI 24, ΑΙΓΙΑΛΕΊΑΣ 32 & ΠΑΡΑΔΕΊΣΟΥ MAROUSI 25, ΑΙΓΙΑΛΕΊΑΣ SECURITIES S.A. 26, ΑΓΙΑΚΙ΄S SECURITIES S.A. 27, ΕΘΝΙΚΗΣ ΑΝΤΙΣΤΑΣΕΩΣ 57, ΚΤΙΡΙΟ Β CHALANDRI 2103670700 DIFIRACURITIES S.A. 27, ΒΑΛΑΩΡΙΤΟΥ 17 & ΑΜΕΡΙΚΗΣ ΑΤΗΙΝΑ 2103335000		a a a a	a		a	a	а	
MERRILL LYNCH INTERNATIONAL 2, 2 KING EDWARD STREET LONDON +44 20276281000 M. CHRYSSOCHOIDIS SECURITIES S.A. 1-9, ΣΟΦΟΚΛΕΟΥΣ 7-9 ATHINA 2103213913 MATIONAL BANK OF GREECE S.A. 16, AIOLOU STR. ATHINA (210)-3341000 18, AKADIMIAS STR. ATHINA (210)-3328817 MATIONAL SECURITIES SINGLE MEMBER SA 16, ΛΕΩΦΟΡΟΣ ΑΘΗΝΩΝ 128-132 & ΙΦΙΓΕΝΙΑΣ ΑΤΗΙΝΑ 2103328784 MUNTIUS BROKERAGE AND INVESTMENT SERVICES S.A 10, ΑΡΑΓΑΤΣΑΝΙΟΥ 6 ATHINA 2103350599 DIE PLUS CAPITAL LIMITED 75 PRODROMOU AVENUE NICOSIA 1307 35722873760 DIPTIMA BANK S.A. 12, ΑΙΓΙΑΛΕΊΑΣ 32 & ΠΑΡΑΔΕΊΣΟΥ MAROUSI 2108173663 PANCRETA BANK S.A. 14, ΕΘΝΙΚΗΣ ΑΝΤΙΣΤΑΣΕΩΣ 57, ΚΤΙΡΙΟ Β CHALANDRI 2106965000 PEGASUS SECURITIES S.A. 7, ΒΑΛΑΩΡΙΤΟΥ 17 & ΑΜΕΡΙΚΗΣ ΑΤΗΙΝΑ 2103335000		a a a a	a	а	a	a	a	а
2. 2 KING EDWARD STREET LONDON +44 20276281000 M. CHRYSSOCHOIDIS SECURITIES S.A. 1-9, ΣΟΦΟΚΛΕΟΥΣ 7-9 ATHINA 2103213913 MATIONAL BANK OF GREECE S.A. 16, AIOLOU STR. ATHINA (210)-3341000 18, AKADIMIAS STR. ATHINA (210)-3328817 MATIONAL SECURITIES SINGLE MEMBER SA 16, ΛΕΩΦΟΡΟΣ ΑΘΗΝΩΝ 128-132 & ΙΦΙΓΕΝΙΑΣ ΑΤΗΙΝΑ 2103328784 MUNTIUS BROKERAGE AND INVESTMENT SERVICES S.A 10, ΔΡΑΓΑΤΣΑΝΙΟΥ 6 ΑΤΗΙΝΑ 2103350599 POPLIUS CAPITAL LIMITED 75 PRODROMOU AVENUE NICOSIA 1307 35722873760 POPLIMA BANK S.A. 12, ΑΙΓΙΑΛΕΊΑΣ 32 & ΠΑΡΑΔΕΊΣΟΥ MAROUSI 2108173663 PANCRETA BANK S.A 14, ΕΘΝΙΚΗΣ ΑΝΤΙΣΤΑΣΕΩΣ 57, ΚΤΙΡΙΟ Β CHALANDRI 2106965000 PEGASUS SECURITIES S.A. 7, ΒΑΛΑΩΡΙΤΟΥ 17 & ΑΜΕΡΙΚΗΣ ΑΤΗΙΝΑ 2103335000		a a a a	a	а	a	a	а	а
N. CHRYSSOCHOIDIS SECURITIES S.A. 2-9, ΣΟΦΟΚΛΕΟΎΣ 7-9 ATHINA 2103213913 NATIONAL BANK OF GREECE S.A. 36, AIOLOU STR. ATHINA (210)-3341000 38, AKADIMIAS STR. ATHINA (210)-3328817 NATIONAL SECURITIES SINGLE MEMBER SA 36, ΛΕΦΦΟΡΟΣ ΑΘΗΝΩΝ 128-132 & ΙΦΙΓΕΝΙΑΣ ΑΤΗΙΝΑ 2103328784 NUNTIUS BROKERAGE AND INVESTMENT SERVICES S.A 3, ΔΡΑΓΑΤΣΑΝΙΟΎ 6 ΑΤΗΙΝΑ 2103350599 20 PE PLUS CAPITAL LIMITED 75 PRODROMOU AVENUE NICOSIA 1307 35722873760 20 PTIMA BANK S.A. 32 , ΑΙΓΙΑΛΕΊΑΣ 32 & ΠΑΡΑΔΕΊΣΟΥ MAROUSI 2108173663 22 PANCRETA BANK S.A 1KΑΡΟΎ 5 2810 338800 29 PANTELAKIS SECURITIES S.A. 37, ΕΘΝΙΚΉΣ ΑΝΤΙΣΤΑΣΕΩΣ 57, ΚΤΙΡΙΟ Β CHALANDRI 2103670700 20 PEGASUS SECURITIES S.A. 17, ΒΑΛΑΩΡΙΤΟΎ 17 & ΑΜΕΡΙΚΗΣ ΑΤΗΙΝΑ 2103335000		a a a	а	а	a	a	а	а
1-9, ΣΟΦΟΚΛΕΟΥΣ 7-9 ATHINA 2103213913 ATTIONAL BANK OF GREECE S.A. 16, AIOLOU STR. ATHINA (210)-3341000 18, AKADIMIAS STR. ATHINA (210)-3328817 ATTIONAL SECURITIES SINGLE MEMBER SA 16, ΛΕΩΦΟΡΟΣ ΑΘΗΝΩΝ 128-132 & ΙΦΙΓΕΝΙΑΣ ΑΤΗΙΝΑ 2103328784 AUNTIUS BROKERAGE AND INVESTMENT SERVICES S.A 10, ΔΡΑΓΑΤΣΑΝΙΟΥ 6 ΑΤΗΙΝΑ 2103350599 DIE PLUS CAPITAL LIMITED 75 PRODROMOU AVENUE NICOSIA 1307 35722873760 DIE PLUS CAPITAL LIMITED 75 PRODROMOU AVENUE NICOSIA 1307 35722873760 DIE PLUS CAPITAL LIMITED 75 PRODROMOU AVENUE NICOSIA 1307 20 PRIMA BANK S.A. 12, ΑΙΓΙΑΛΕΙΑΣ 32 & ΠΑΡΑΔΕΙΣΟΥ MAROUSI 21 2108173663 PANCRETA BANK S.A 1KΑΡΟΥ 5 2810 338800 PRATELAKIS SECURITIES S.A. 27, ΕΘΝΙΚΗΣ ΑΝΤΙΣΤΑΣΕΩΣ 57, ΚΤΙΡΙΟ Β CHALANDRI 2103670700 PEGASUS SECURITIES S.A. 7, ΒΑΛΑΩΡΙΤΟΥ 17 & ΑΜΕΡΙΚΗΣ ΑΤΗΙΝΑ 2103355000		a a a	a	а	a	a	а	а
NATIONAL BANK OF GREECE S.A. 36, AIOLOU STR. ATHINA (210)-3341000 58, AKADIMIAS STR. ATHINA (210)-3328817 NATIONAL SECURITIES SINGLE MEMBER SA 56, ΛΕΦΦΟΡΟΣ ΑΘΗΝΩΝ 128-132 & ΙΦΙΓΕΝΙΑΣ ΑΤΗΙΝΑ NUNTIUS BROKERAGE AND INVESTMENT SERVICES S.A 5, ΔΡΑΓΑΤΣΑΝΙΟΥ 6 ΑΤΗΙΝΑ 2103350599 20 PLUS CAPITAL LIMITED 75 PRODROMOU AVENUE NICOSIA 1307 35722873760 20 PTIMA BANK S.A. 32 , ΑΙΓΙΑΛΕΙΑΣ 32 & ΠΑΡΑΔΕΙΣΟΥ MAROUSI 2108173663 22 PANCRETA BANK S.A 11ΚΑΡΟΥ 5 2810 338800 29 PANTELAKIS SECURITIES S.A. 57, ΕΘΝΙΚΗΣ ΑΝΤΙΣΤΑΣΕΩΣ 57, ΚΤΙΡΙΟ Β CHALANDRI 2103670700 20 PEGASUS SECURITIES S.A 17, ΒΑΛΑΩΡΙΤΟΥ 17 & ΑΜΕΡΙΚΗΣ ΑΤΗΙΝΑ 2103335000		a a a	a	а		a	а	
36, ΑΙΟLOU STR. ATHINA (210)-3341000 38, ΑΚΑDIMIAS STR. ATHINA (210)-3328817 NATIONAL SECURITIES SINGLE MEMBER SA 36, ΛΕΩΦΟΡΟΣ ΑΘΗΝΩΝ 128-132 & IΦΙΓΕΝΙΑΣ ΑΤΗΙΝΑ 2103328784 NUNTIUS BROKERAGE AND INVESTMENT SERVICES S.A 5, ΔΡΑΓΑΤΣΑΝΙΟΎ 6 ΑΤΗΙΝΑ 2103350599 DIE PLUS CAPITAL LIMITED 75 PRODROMOU AVENUE NICOSIA 1307 35722873760 DPIIMA BANK S.A. 32, ΑΙΓΙΑΛΕΊΑΣ 32 & ΠΑΡΑΔΕΊΣΟΥ MAROUSI 2108173663 PANCETA BANK S.A IKAPOY 5 2810 338800 PANTELAKIS SECURITIES S.A. 57, ΕΘΝΙΚΉΣ ΑΝΤΙΣΤΑΣΕΩΣ 57, ΚΤΙΡΙΟ Β CHALANDRI 2106965000 PEGASUS SECURITIES S.A 17, ΒΑΛΑΩΡΙΤΟΎ 17 & ΑΜΕΡΙΚΉΣ ΑΤΗΙΝΑ 2103670700 PIRAEUS BANK S.A. ΑΜΕΡΙΚΉΣ 4 ΑΤΗΙΝΑ 2103335000		a a a	a	a		a	а	
S8, AKADIMIAS STR. ATHINA (210)-3328817 NATIONAL SECURITIES SINGLE MEMBER SA (26, ΛΕΩΦΟΡΟΣ ΑΘΗΝΩΝ 128-132 & ΙΦΙΓΕΝΙΑΣ ΑΤΗΙΝΑ (2103328784 NUNTIUS BROKERAGE AND INVESTMENT SERVICES S.A (2), ΔΡΑΓΑΤΣΑΝΙΟΥ 6 ΑΤΗΙΝΑ (2103350599 DINE PLUS CAPITAL LIMITED (75 PRODROMOU AVENUE NICOSIA 1307 (2014) (2014) (2014) (2014) (2015) (2015) (2016) (20		a	a	а	а	а		
188, AKADIMIAS STR. ATHINA (210)-3328817 NATIONAL SECURITIES SINGLE MEMBER SA 186, ΛΕΩΦΟΡΟΣ ΑΘΗΝΩΝ 128-132 & ΙΦΙΓΕΝΙΑΣ ΑΤΗΙΝΑ 19103328784 NUNTIUS BROKERAGE AND INVESTMENT SERVICES S.A 186, ΔΡΑΓΑΤΣΑΝΙΟΎ 6 ΑΤΗΙΝΑ 2103350599 2103350599 2103350599 2103350599 2103350599 2103350599 2103350599 2103350599 2103350599 210317360 210817360 210817363 210817363 210817363 210817363 210817363 210817363 210817363 210817363 210817363 210817363 210817363 210817363 2108173630 2108173630 2108173630 2108173630 2108173630 2108173630 2108173630 2108173630 2108173630		a	a	а	a	a		
NATIONAL SECURITIES SINGLE MEMBER SA 266, ΛΕΦΦΟΡΟΣ ΑΘΗΝΩΝ 128-132 & ΙΦΙΓΕΝΙΑΣ ΑΤΗΙΝΑ 2103328784 NUNTIUS BROKERAGE AND INVESTMENT SERVICES S.A 56, ΔΡΑΓΑΤΣΑΝΙΟΎ 6 ΑΤΗΙΝΑ 2103350599 DINE PLUS CAPITAL LIMITED 75 PRODROMOU AVENUE NICOSIA 1307 35722873760 DIPTIMA BANK S.A. 32 , ΑΙΓΙΑΛΕΙΑΣ 32 & ΠΑΡΑΔΕΙΣΟΎ MAROUSI 2108173663 PANCRETA BANK S.A IKAPOY 5 2810 338800 PANTELAKIS SECURITIES S.A. 57, ΕΘΝΙΚΗΣ ΑΝΤΙΣΤΑΣΕΩΣ 57, ΚΤΙΡΙΟ Β CHALANDRI 2106965000 PEGASUS SECURITIES S.A 17 , ΒΑΛΑΩΡΙΤΟΎ 17 & ΑΜΕΡΙΚΗΣ ΑΤΗΙΝΑ 2103335000	, ,,,,,,,,,,,,,,,,,,,,,,,,,,,,,,,,,,,,,	a	a	а	а	а		
266, ΛΕΩΦΟΡΟΣ ΑΘΗΝΩΝ 128-132 & ΙΦΙΓΕΝΙΑΣ ΑΤΗΙΝΑ 2103328784 NUNTIUS BROKERAGE AND INVESTMENT SERVICES S.A 5, ΔΡΑΓΑΤΣΑΝΙΟΥ 6 ΑΤΗΙΝΑ 2103350599 DINE PLUS CAPITAL LIMITED 75 PRODROMOU AVENUE NICOSIA 1307 35722873760 DIPTIMA BANK S.A. 32 , ΑΙΓΙΑΛΕΊΑΣ 32 & ΠΑΡΑΔΕΊΣΟΥ MAROUSI 2108173663 PANCRETA BANK S.A IKAPOY 5 2810 338800 PANTELAKIS SECURITIES S.A. 57, ΕΘΝΙΚΗΣ ΑΝΤΙΣΤΑΣΕΩΣ 57, ΚΤΙΡΙΟ Β CHALANDRI 2106965000 PEGASUS SECURITIES S.A 17 , ΒΑΛΑΩΡΙΤΟΥ 17 & ΑΜΕΡΙΚΗΣ ΑΤΗΙΝΑ 2103670700 PIRAEUS BANK S.A. AMEΡΙΚΗΣ 4 ΑΤΗΙΝΑ 2103335000		a	a					
NUNTIUS BROKERAGE AND INVESTMENT SERVICES S.A 5, ΔΡΑΓΑΤΣΑΝΙΟΥ 6 ΑΤΗΙΝΑ 2103350599 DINE PLUS CAPITAL LIMITED 75 PRODROMOU AVENUE NICOSIA 1307 35722873760 DIPTIMA BANK S.A. 32, ΑΙΓΙΑΛΕΙΑΣ 32 & ΠΑΡΑΔΕΙΣΟΥ MAROUSI 2108173663 PANCRETA BANK S.A IKAPOY 5 2810 338800 PANTELAKIS SECURITIES S.A. 57, ΕΘΝΙΚΗΣ ΑΝΤΙΣΤΑΣΕΩΣ 57, ΚΤΙΡΙΟ Β CHALANDRI 2106965000 PEGASUS SECURITIES S.A 17, ΒΑΛΑΩΡΙΤΟΥ 17 & ΑΜΕΡΙΚΗΣ ΑΤΗΙΝΑ 2103670700 PIRAEUS BANK S.A. ΑΜΕΡΙΚΗΣ 4 ΑΤΗΙΝΑ 2103335000		а	а					
20, ΔΡΑΓΑΤΣΑΝΙΟΥ 6 ATHINA 2103350599 20, ΔΡΑΓΑΤΣΑΝΙΟΥ 6 ATHINA 2103350599 20, ΔΡΑΓΑΤΣΑΝΙΟΥ 6 ATHINA 2103350599 20, ΔΡΕΓΑΙΣ ΑΡΙΤΑΙ LIMITED 21, ΑΙΓΙΑΛΕΊΑΣ 32 & ΠΑΡΑΔΕΊΣΟΥ ΜΑΡΟUSI 22, ΑΙΓΙΑΛΕΊΑΣ 32 & ΠΑΡΑΔΕΊΣΟΥ ΜΑΡΟUSI 23, ΑΙΓΙΑΛΕΊΑΣ 32 & ΠΑΡΑΔΕΊΣΟΥ ΜΑΡΟUSI 24, ΑΙΓΙΑΛΕΊΑΣ 32 & ΠΑΡΑΔΕΊΣΟΥ ΜΑΡΟUSI 25, ΑΙΓΙΑΛΕΊΑΣ 32 & ΠΑΡΑΔΕΊΣΟΥ ΜΑΡΟUSI 26, ΑΙΓΙΑΛΕΊΑΣ 32 & ΠΑΡΑΔΕΊΣΟΥ ΜΑΡΟUSI 27, ΕΘΝΙΚΉΣ ΑΝΤΙΣΤΑΣΕΩΣ 57, ΚΤΙΡΙΟ Β CHALANDRI 27, ΕΘΝΙΚΉΣ ΑΝΤΙΣΤΑΣΕΩΣ 57, ΚΤΙΡΙΟ Β CHALANDRI 27, ΒΑΛΑΩΡΙΤΟΥ 17 & ΑΜΕΡΙΚΉΣ ΑΤΗΙΝΑ 2103670700 28, ΕΡΙΚΕΊΑΣ 35, ΑΙΚΕΙΣ 35, ΑΙΚΕ		а	а					
DIE PLUS CAPITAL LIMITED 75 PRODROMOU AVENUE NICOSIA 1307 35722873760 DPTIMA BANK S.A. 32 , ΑΙΓΙΑΛΕΊΑΣ 32 & ΠΑΡΑΔΕΊΣΟΥ MAROUSI 2108173663 PANCRETA BANK S.A IKAPOY 5 2810 338800 PANTELAKIS SECURITIES S.A. 57, ΕΘΝΙΚΉΣ ΑΝΤΙΣΤΑΣΕΩΣ 57, ΚΤΙΡΙΟ Β CHALANDRI 2106965000 PEGASUS SECURITIES S.A 17 , ΒΑΛΑΩΡΙΤΟΥ 17 & ΑΜΕΡΙΚΉΣ ΑΤΗΙΝΑ 2103670700 PIRAEUS BANK S.A. ΑΜΕΡΙΚΉΣ 4 ΑΤΗΙΝΑ 2103335000			а					
75 PRODROMOU AVENUE NICOSIA 1307 35722873760 OPTIMA BANK S.A. 12 , ΑΙΓΙΑΛΕΙΑΣ 32 & ΠΑΡΑΔΕΙΣΟΥ MAROUSI 2108173663 PANCRETA BANK S.A IKAPOY 5 2810 338800 PANTELAKIS SECURITIES S.A. 17 , ΕΘΝΙΚΗΣ ΑΝΤΙΣΤΑΣΕΩΣ 57, ΚΤΙΡΙΟ Β CHALANDRI 2106965000 PEGASUS SECURITIES S.A 17 , ΒΑΛΑΩΡΙΤΟΥ 17 & ΑΜΕΡΙΚΗΣ ΑΤΗΙΝΑ 2103670700 PIRAEUS BANK S.A. AMEΡΙΚΗΣ 4 ΑΤΗΙΝΑ 2103335000			а					
ΟΡΤΙΜΑ ΒΑΝΚ S.A. 2108173663 12 , ΑΙΓΙΑΛΕΙΑΣ 32 & ΠΑΡΑΔΕΙΣΟΥ ΜΑROUSI 2108173663 2 PANCRETA BANK S.A 2810 338800 2 PANTELAKIS SECURITIES S.A. 2106965000 7, ΕΘΝΙΚΗΣ ΑΝΤΙΣΤΑΣΕΩΣ 57, ΚΤΙΡΙΟ Β CHALANDRI 2106965000 2 PEGASUS SECURITIES S.A. 2103670700 7, ΒΑΛΑΩΡΙΤΟΥ 17 & ΑΜΕΡΙΚΗΣ ΑΤΗΙΝΑ 2103670700 2 PIRAEUS BANK S.A. 2103335000		а						
22 , ΑΙΓΙΑΛΕΙΑΣ 32 & ΓΙΑΡΑΔΕΙΣΟΥ MAROUSI 2108173663 PANCRETA BANK S.A IKAPOY 5 PANTELAKIS SECURITIES S.A. 77, ΕΘΝΙΚΗΣ ΑΝΤΙΣΤΑΣΕΩΣ 57, ΚΤΙΡΙΟ Β CHALANDRI 2106965000 PEGASUS SECURITIES S.A 17, ΒΑΛΑΩΡΙΤΟΥ 17 & ΑΜΕΡΙΚΗΣ ΑΤΗΙΝΑ 2103670700 PIRAEUS BANK S.A. AMΕΡΙΚΗΣ 4 ΑΤΗΙΝΑ 2103335000		а						
PANCRETA BANK S.A IKAPOY 5 2810 338800 PANTELAKIS SECURITIES S.A. 7, ΕΘΝΙΚΗΣ ΑΝΤΙΣΤΑΣΕΩΣ 57, ΚΤΙΡΙΟ Β CHALANDRI 2106965000 PEGASUS SECURITIES S.A. 7, ΒΑΛΑΩΡΙΤΟΥ 17 & ΑΜΕΡΙΚΗΣ ΑΤΗΙΝΑ 2103670700 PIRAEUS BANK S.A. AMΕΡΙΚΗΣ 4 ΑΤΗΙΝΑ 2103335000				а	а	а	а	
2810 338800 PANTELAKIS SECURITIES S.A. 27, ΕΘΝΙΚΗΣ ΑΝΤΙΣΤΑΣΕΩΣ 57, ΚΤΙΡΙΟ Β CHALANDRI 2106965000 PEGASUS SECURITIES S.A. 2103670700 PIRAEUS BANK S.A. AMEPIKΗΣ 4 ΑΤΗΙΝΑ 2103335000								
PANTELAKIS SECURITIES S.A. 57, ΕΘΝΙΚΗΣ ΑΝΤΙΣΤΑΣΕΩΣ 57, ΚΤΙΡΙΟ Β CHALANDRI 2106965000 PEGASUS SECURITIES S.A 17, ΒΑΛΑΩΡΙΤΟΥ 17 & ΑΜΕΡΙΚΗΣ ΑΤΗΙΝΑ 2103670700 PIRAEUS BANK S.A. ΑΜΕΡΙΚΗΣ 4 ΑΤΗΙΝΑ 2103335000							а	
57, ΕΘΝΙΚΗΣ ΑΝΤΙΣΤΑΣΕΩΣ 57, ΚΤΙΡΙΟ Β CHALANDRI 2106965000 PEGASUS SECURITIES S.A 17 , ΒΑΛΑΩΡΙΤΟΥ 17 & ΑΜΕΡΙΚΗΣ ΑΤΗΙΝΑ 2103670700 PIRAEUS BANK S.A ΑΜΕΡΙΚΗΣ 4 ΑΤΗΙΝΑ 2103335000								
PEGASUS SECURITIES S.A 17 , ΒΑΛΑΩΡΙΤΟΥ 17 & ΑΜΕΡΙΚΗΣ ΑΤΗΙΝΑ 2103670700 PIRAEUS BANK S.A. , ΑΜΕΡΙΚΗΣ 4 ΑΤΗΙΝΑ 2103335000		а		а	а	а		
17 , ΒΑΛΑΩΡΙΤΟΥ 17 & ΑΜΕΡΙΚΗΣ ΑΤΗΙΝΑ 2103670700 PIRAEUS BANK S.A. 2103335000								
PIRAEUS BANK S.A. AMEPIKHΣ 4 ATHINA 2103335000		а			а			
PIRAEUS BANK S.A. AMEPIKHΣ 4 ATHINA 2103335000								
AMEPIKHΣ 4 ATHINA 2103335000		а			а		а	
INALUS SECURITIES S. A.		а		а	а	а		а
		a			a	C4		а
			_					
PROCHOICE SECURITIES LTD		а	а					
57, ΛΕΩΦ.ΣΠΥΡΟΥ ΚΥΠΡΙΑΝΟΥ 57, AKINHTA Φ 035724661192								
SHARELINK SECURITIES & FINANCIAL SERVICES LTD		а			а			
5 , HOUSE-ΘΕΟΤΟΚΗ 6 ΜΕΓΑΡΟ ΕΛΛΗΝΑ +357 22554200								
SOCIETE GENERALE S.A.		а	а		а			
17 COURS VALMY, CEDEX +157290504								
SOLIDUS SECURITIES S.A		а			а			а
4, ΛΟΥΙΖΗΣ PIANKOYP 64 ATHINA 2106900600								
ST. EM. LAVRENTAKIS SECURITIES S.A.		а			а			
-9, ΣΟΦΟΚΛΕΟΥΣ 7-9 ΑΤΗΙΝΑ 2103213336								
THE CYPRUS INVESTMENT & & SECURITIES CORPORATION LTD		а	а					
154, AΓΙΟΥ ΠΡΟΚΟΠΙΟΥ & ΠΟΣΕΙΔΩΝΟΣ 1 0035722121700		•	•					
		_	-					
UBS EUROPE SE		а	а					
OPERNTURM, BOCKENHEIMER LANDSTRASSE 2-4 496921790								
JBS LIMITED 1, FINSBURY AVENUE LONDON +44 2075687135			а					

Securities	Stock Category
Market Maker	Start Market Making
LS MULTIMEDIA SA (CR)	Suspension Status
PIRAEUS SECURITIES S. A.	01/08/2019
LPHA ETF FTSE Athex Large Cap	Exchange Traded Funds (ETFs)
ALPHA FINANCE INVESTMENT SERVICES SINGLE MEMBER SA	02/01/1900
NATIONAL SECURITIES SINGLE MEMBER SA	02/01/1900
DMIE (IPTO) HOLDING S.A. (CR)	Main Market
EUROBANK EQUITIES INVESTMENT FIRM SINGLE MEMBER SA	24/05/2021
HELLENIC AMERICAN SECURITIES S.A.	09/03/2020
PIRAEUS SECURITIES S. A.	29/06/2017
EGEAN AIRLINES (CR)	Main Market
EUROBANK EQUITIES INVESTMENT FIRM SINGLE MEMBER SA	22/09/2020
LPHA SERVICES HOLD (CR)	Main Market
ALPHA FINANCE INVESTMENT SERVICES SINGLE MEMBER SA	29/02/2016
EUROBANK EQUITIES INVESTMENT FIRM SINGLE MEMBER SA	22/10/2006
HELLENIC AMERICAN SECURITIES S.A.	25/07/2014
LEON DEPOLAS SECURITIES S.A. MERIT SECURITIES S.A	04/01/2016 03/09/2012
NATIONAL SECURITIES S.A NATIONAL SECURITIES SINGLE MEMBER SA	
	02/01/1900
PIRAEUS SECURITIES S. A. LPHA TRUST (CR)	28/05/2009
EUROBANK EQUITIES INVESTMENT FIRM SINGLE MEMBER SA	Main Market 06/02/2023
LEON DEPOLAS SECURITIES S.A.	06/02/2023 04/01/2021
	U4/U1/2U21 Main Market
NDROMEDA SA (CR) BETA SECURITIES S.A.	
BETA SECURITIES S.A. OPTIMA BANK S.A.	15/02/2021 03/04/2023
OPTIMA BANK S.A. TTICA BANK S.A. (CR)	03/04/2023 Main Market
	22/01/2016
EUROXX SECURITIES S.A. PIRAEUS SECURITIES S. A.	20/09/2017
USTRIACARD (CB)	Main Market
BETA SECURITIES S.A.	23/03/2023
UTOHELLAS SA (CR)	Z3/U3/2023 Main Market
ALPHA FINANCE INVESTMENT SERVICES SINGLE MEMBER SA	01/07/2019
EUROXX SECURITIES S.A.	02/07/2018
VAX S.A. (CR)	Main Market
EUROBANK EQUITIES INVESTMENT FIRM SINGLE MEMBER SA	14/12/2015
PIRAEUS SECURITIES S. A.	01/02/2021
VE (CR)	Main Market
EUROXX SECURITIES S.A.	05/06/2020
RIQ PROPERTIES (CR)	Main Market
EUROBANK EQUITIES INVESTMENT FIRM SINGLE MEMBER SA	09/09/2019
LEON DEPOLAS SECURITIES S.A.	22/02/2021
C HBC AG (CR)	Main Market
BETA SECURITIES S.A.	08/03/2021
NATIONAL SECURITIES SINGLE MEMBER SA	02/01/1900
PIRAEUS SECURITIES S. A.	04/05/2015
ENERGY HOLDINGS (CB)	Main Market
ALPHA FINANCE INVESTMENT SERVICES SINGLE MEMBER SA	02/01/2016
EUROBANK EQUITIES INVESTMENT FIRM SINGLE MEMBER SA	02/01/2016
OPTIMA BANK S.A.	14/03/2022
PANTELAKIS SECURITIES S.A.	27/12/2022
NL CAPITAL (CR)	Main Market
MERIT SECURITIES S.A	01/10/2018
MAND (CR)	Main Market
ALPHA FINANCE INVESTMENT SERVICES SINGLE MEMBER SA	08/08/2022
EUROBANK EQUITIES INVESTMENT FIRM SINGLE MEMBER SA	08/08/2022
KTER SA (CR)	Main Market
BETA SECURITIES S.A.	26/09/2022
EUROBANK EQUITIES INVESTMENT FIRM SINGLE MEMBER SA	16/10/2017
LEON DEPOLAS SECURITIES S.A.	21/05/2018
ASTRON (CR)	Main Market
LEON DEPOLAS SECURITIES S.A.	20/02/2017
LLAKTOR (CR)	Main Market
ALPHA FINANCE INVESTMENT SERVICES SINGLE MEMBER SA	18/03/2019
EUROBANK EQUITIES INVESTMENT FIRM SINGLE MEMBER SA	01/06/2012
EUROXX SECURITIES S.A.	24/09/2018
NATIONAL SECURITIES SINGLE MEMBER SA	02/01/1900
PIRAEUS SECURITIES S. A.	22/10/2018
	2210/2010

Securities	Stock Category
Market Maker	Start Market Making
ELTON SA (CR)	Main Market
BETA SECURITIES S.A.	03/09/2012
EUROBANK EQUITIES INVESTMENT FIRM SINGLE MEMBER SA	28/11/2022
OPTIMA BANK S.A.	30/01/2023
ELVALHALCOR (CR)	Main Market
ALPHA FINANCE INVESTMENT SERVICES SINGLE MEMBER SA	07/05/2018
BETA SECURITIES S.A.	09/01/2023
EUROBANK EQUITIES INVESTMENT FIRM SINGLE MEMBER SA	07/05/2018
ENTERSOFT (CR)	Main Market
ALPHA FINANCE INVESTMENT SERVICES SINGLE MEMBER SA	23/03/2023
EUROBANK EQUITIES INVESTMENT FIRM SINGLE MEMBER SA	22/06/2020
CUROBANK HOLDINGS (CR)	Main Market
ALPHA FINANCE INVESTMENT SERVICES SINGLE MEMBER SA	09/01/2006
EUROBANK EQUITIES INVESTMENT FIRM SINGLE MEMBER SA	01/06/2012
HELLENIC AMERICAN SECURITIES S.A.	25/07/2014
LEON DEPOLAS SECURITIES S.A.	30/11/2018
MERIT SECURITIES S.A	06/11/2017
NATIONAL SECURITIES SINGLE MEMBER SA	02/01/1900
PIRAEUS SECURITIES S. A.	28/09/2009
TUROCONSULTANTS S.A. (CR)	Main Market
OPTIMA BANK S.A.	01/02/2023
YDAP S.A. (CR)	Main Market
ALPHA FINANCE INVESTMENT SERVICES SINGLE MEMBER SA	27/01/2020
EUROBANK EQUITIES INVESTMENT FIRM SINGLE MEMBER SA	10/06/2019
OURLIS (CR)	Main Market
EUROBANK EQUITIES INVESTMENT FIRM SINGLE MEMBER SA	01/12/2016
PIRAEUS SECURITIES S. A.	06/03/2017
GEK TERNA (CR)	Main Market
BETA SECURITIES S.A.	08/03/2021
EUROBANK EQUITIES INVESTMENT FIRM SINGLE MEMBER SA	24/05/2021
PIRAEUS SECURITIES S. A.	29/08/2019
GR. SARANTIS S.A. (CR)	Main Market
BETA SECURITIES S.A.	14/05/2012
EUROBANK EQUITIES INVESTMENT FIRM SINGLE MEMBER SA	24/10/2016
HELLENIC EXCHANGES-A.S.E. (CR)	Main Market
HELLENIC AMERICAN SECURITIES S.A.	01/09/2014
NATIONAL SECURITIES SINGLE MEMBER SA	02/01/1900
PIRAEUS SECURITIES S. A.	04/05/2015
HELLENIQ ENERGY (CR)	Main Market
HELLENIC AMERICAN SECURITIES S.A.	14/09/2015
PIRAEUS SECURITIES S. A.	20/03/2017
DEAL HOLDINGS (CR)	Main Market
EUROBANK EQUITIES INVESTMENT FIRM SINGLE MEMBER SA	07/06/2021
PIRAEUS SECURITIES S. A.	07/06/2021
NTERCONTINENTAL (CR)	Main Market
LEON DEPOLAS SECURITIES S.A.	03/06/2019
NTERLIFE G.C.I.(CR)	Main Market
BETA SECURITIES S.A.	24/10/2022
NTERWOOD-XYLEMPORIA (CR)	Main Market
EUROBANK EQUITIES INVESTMENT FIRM SINGLE MEMBER SA	05/07/2021
PANTELAKIS SECURITIES S.A.	01/07/2021
NTRAKAT (CR)	Main Market
BETA SECURITIES S.A.	04/10/2021
PANTELAKIS SECURITIES S.A.	10/10/2022
UMBO SA (CR)	Main Market
BETA SECURITIES S.A.	01/02/2021
EUROBANK EQUITIES INVESTMENT FIRM SINGLE MEMBER SA	25/05/2020
MERIT SECURITIES S.A	25/05/2020 06/11/2017
PIRAEUS SECURITIES S. A.	06/11/2017
CLOUKINAS - LAPPAS SA (CR)	Main Market
OPTIMA BANK S.A.	02/01/2023
(RI-KRI S.A. (CR)	Main Market
EUROBANK EQUITIES INVESTMENT FIRM SINGLE MEMBER SA	07/05/2018
LEON DEPOLAS SECURITIES S.A.	16/01/2017

ist of Stocks under Market Making operations	
ecurities	Stock Category
Market Maker	Start Market Making
IMDA DEVELOPMENT SA (CR)	Main Market
EUROBANK EQUITIES INVESTMENT FIRM SINGLE MEMBER SA	08/12/2014
PANTELAKIS SECURITIES S.A.	06/11/2017
PIRAEUS SECURITIES S. A. MPSA HOTEL SA (CR)	29/06/2017 Main Market
LEON DEPOLAS SECURITIES S.A.	16/01/2017
G (CR)	Main Market
EUROBANK EQUITIES INVESTMENT FIRM SINGLE MEMBER SA	23/03/2015
PIRAEUS SECURITIES S. A.	02/02/2009
OTOR OIL (CR)	Main Market
BETA SECURITIES S.A.	08/03/2021
EUROBANK EQUITIES INVESTMENT FIRM SINGLE MEMBER SA	22/10/2006
LEON DEPOLAS SECURITIES S.A.	01/04/2019
MERIT SECURITIES S.A	25/02/2019
NATIONAL SECURITIES SINGLE MEMBER SA	02/01/1900
PIRAEUS SECURITIES S. A.	04/05/2015
LE KEDROS (CR)	Main Market
MERIT SECURITIES S.A	30/09/2022
TILINEOS (CR)	Main Market
ALPHA FINANCE INVESTMENT SERVICES SINGLE MEMBER SA	15/04/2019
BETA SECURITIES S.A.	11/04/2022
EUROBANK EQUITIES INVESTMENT FIRM SINGLE MEMBER SA	20/09/2017
MERIT SECURITIES S.A	25/02/2019
NATIONAL SECURITIES SINGLE MEMBER SA	02/01/1900
PIRAEUS SECURITIES S. A.	04/05/2015
TIONAL BANK (CR)	Main Market
ALPHA FINANCE INVESTMENT SERVICES SINGLE MEMBER SA	09/01/2006
EUROBANK EQUITIES INVESTMENT FIRM SINGLE MEMBER SA	22/10/2006
HELLENIC AMERICAN SECURITIES S.A.	25/07/2014
LEON DEPOLAS SECURITIES S.A.	20/05/2015
MERIT SECURITIES S.A	03/09/2012
NATIONAL SECURITIES SINGLE MEMBER SA	02/01/1900
PIRAEUS SECURITIES S. A.	08/09/2008
AP (CR)	Main Market
ALPHA FINANCE INVESTMENT SERVICES SINGLE MEMBER SA	09/01/2006
BETA SECURITIES S.A.	11/04/2022
EUROBANK EQUITIES INVESTMENT FIRM SINGLE MEMBER SA	22/10/2006
HELLENIC AMERICAN SECURITIES S.A.	25/07/2014
MERIT SECURITIES S.A	20/03/2017
NATIONAL SECURITIES SINGLE MEMBER SA	02/01/1900
PIRAEUS SECURITIES S. A.	04/05/2015
E (CR)	Main Market
ALPHA FINANCE INVESTMENT SERVICES SINGLE MEMBER SA BETA SECURITIES S.A.	09/01/2006 11/04/2022
EUROBANK EQUITIES INVESTMENT FIRM SINGLE MEMBER SA	22/10/2006
HELLENIC AMERICAN SECURITIES S.A.	25/07/2014
LEON DEPOLAS SECURITIES S.A.	20/04/2015
MERIT SECURITIES S.A	20/03/2017
NATIONAL SECURITIES SINGLE MEMBER SA	02/01/1900
PIRAEUS SECURITIES S. A.	08/09/2008
P.A. S.A. (CR)	Main Market
EUROBANK EQUITIES INVESTMENT FIRM SINGLE MEMBER SA	06/02/2019
POUTSANIS (CR)	Main Market
BETA SECURITIES S.A.	25/11/2013
TROPOULOS PETROS (CR)	Main Market
EUROBANK EQUITIES INVESTMENT FIRM SINGLE MEMBER SA	01/04/2019
PANTELAKIS SECURITIES S.A.	16/03/2020
RAEUS FINANCIAL HOLD (CR)	Main Market
ALPHA FINANCE INVESTMENT SERVICES SINGLE MEMBER SA	15/04/2019
EUROBANK EQUITIES INVESTMENT FIRM SINGLE MEMBER SA	22/10/2006
EUROXX SECURITIES S.A.	15/02/2016
HELLENIC AMERICAN SECURITIES S.A.	25/07/2014
LEON DEPOLAS SECURITIES S.A.	30/11/2018
MERIT SECURITIES S.A.	16/09/2013
NATIONAL SECURITIES SINGLE MEMBER SA	02/01/1900
WILLOW E DECOMPLES SHOULD INCIDENT OF	02/01/1700
PIRAEUS SECURITIES S. A.	16/02/2009

Securities	Stock Category
Market Maker	Start Market Making
PPC (CR)	Main Market
ALPHA FINANCE INVESTMENT SERVICES SINGLE MEMBER SA	09/01/2006
BETA SECURITIES S.A.	01/02/2021
EUROBANK EQUITIES INVESTMENT FIRM SINGLE MEMBER SA	22/10/2006
HELLENIC AMERICAN SECURITIES S.A.	01/09/2014
MERIT SECURITIES S.A	06/11/2017
NATIONAL SECURITIES SINGLE MEMBER SA	02/01/1900
PIRAEUS SECURITIES S. A.	28/09/2009
PREMIA (CR)	Main Market
BETA SECURITIES S.A.	01/06/2021
LEON DEPOLAS SECURITIES S.A.	05/12/2022
PANTELAKIS SECURITIES S.A.	23/12/2021
PROFILE SA (CR)	Main Market
OPTIMA BANK S.A.	03/04/2023
PANTELAKIS SECURITIES S.A.	01/07/2019
QUALITY & RELIABILITY SA (CR)	Main Market
OPTIMA BANK S.A.	03/01/2023
QUEST HOLDINGS (CR)	Main Market
BETA SECURITIES S.A.	26/03/2018
EUROBANK EQUITIES INVESTMENT FIRM SINGLE MEMBER SA	28/01/2019
SIDMA STEEL (CR)	Main Market
LEON DEPOLAS SECURITIES S.A.	06/06/2022
SPACE HELLAS SA (CR)	Main Market
MERIT SECURITIES S.A	09/12/2022
TECHNICAL OLYMPIC SA (CR)	Main Market
BETA SECURITIES S.A.	04/04/2022
TERNA ENERGY (CR)	Main Market
EUROBANK EQUITIES INVESTMENT FIRM SINGLE MEMBER SA	24/05/2021
PIRAEUS SECURITIES S. A.	09/12/2019
THRACE PLASTICS SA (CR)	Main Market
ALPHA FINANCE INVESTMENT SERVICES SINGLE MEMBER SA	26/03/2018
EUROBANK EQUITIES INVESTMENT FIRM SINGLE MEMBER SA	26/03/2018
TITAN CEMENT (CB)	Main Market
BETA SECURITIES S.A.	01/02/2021
EUROBANK EQUITIES INVESTMENT FIRM SINGLE MEMBER SA	06/11/2019
PIRAEUS SECURITIES S. A.	18/01/2021
TZIRAKIAN PROFIL (CR)	Main Market
LEON DEPOLAS SECURITIES S.A.	19/07/2021
VIOHALCO SA/NV (CB)	Main Market
ALPHA FINANCE INVESTMENT SERVICES SINGLE MEMBER SA	11/03/2008
EUROBANK EQUITIES INVESTMENT FIRM SINGLE MEMBER SA	04/03/2014
MERIT SECURITIES S.A	17/03/2014

Section 7: Index Futures Thursday, 11 May, 2023

	Underlyin	ng As	sset								1	Derivatives Market					
Price max	Price min (Closin	ng price change	Delivery Month	Open price	Price max	Price min	Last price	Closing price	Last Bid	Last Ask	Fixing price*	Life high	Life low	Trades	Volume	Open Interest
FTSE/Ath	hex Large	e Cap)														(Trade Unit: 1 Index Point x 2€, Cash Settlement)
2,773.41	2,732.99	2,73	37.69 -0.89%	May 2023	2,770.00	2,778.00	2,736.00	2,736.00	2,736.00				2,778.00		104	413	5,543
				June 2023	2,769.25	2,769.25	2,726.00	2,726.00	2,726.00				2,769.25		34	155	335
				July 2023					2,773.50								
				September 2023					2,782.00								
				December 2023					2,796.00								
				March 2024					2,810.00								
FTSE/Ath	hex Banks	S															(Trade Unit: 1 Index Point x 15€, Cash Settlement)
878.04	854.21	860	0.06 -1.87%	June 2023	870.00	870.00	855.50	858.00	858.00				878.50		18	144	1,071
				September 2023					882.75								
				December 2023					887.00								
				March 2024					891.50								
MSCI GR	REECE RE	BAS	SED														(Trade Unit: 1 Index Point x 2€, Cash Settlement)
4,379.26	4,303.50	4,31	15.37 -1.18%	May 2023					4,362.00				4,362.00				22
				June 2023	4,335.00	4,335.00	4,298.00	4,298.00	4,298.00				4,335.00	4,298.00	7	70	2
				July 2023					4,384.25								
				September 2023					4,397.75								
				December 2023					4,419.75								
				March 2024					4,442.00								

Derivatives notes

Fixing prices and final open positions can be retrieved from the following path http://www.helex.gr/el/web/guest/statistics-end-of-day-derivatives

						tives Market	Deriva									g Asset	Underlyir	ı
Open Interest	ime	Vol	Trades	ife low	Life high Li	Fixing price*	Last Ask	Last Bid	ng price	st price Closi	rice min Las	rice max P	Open price P	Delivery Month	e change	Closing price	Price min	Price max
(Contract Size: 100 Securities, Physical Deliv															A. (CR)	DING S.	PTO) HOI	ADMIE (IF
12,525	20		3		1.92				1.84	1.84	1.84	1.84	1.84	June 2023	-1.41%	1.82	1.82	1.86
									1.86					September 2023				
									1.87					December 2023				
									1.88					March 2024				
(Contract Size: 100 Securities, Physical Deliv																S (CR)	AIRLINE	AEGEAN
1,806					8.09				7.82					June 2023	-2.41%	7.7	7.69	7.86
									7.95					September 2023				
									7.99					December 2023				
									8.03					March 2024				
(Contract Size: 100 Securities, Physical Deliv															CR)	HOLD (ERVICES	alpha s
163,619	553	17	270		1.52				1.18	1.18	1.18	1.23	1.22	June 2023	-2.18%	1.1865	1.1775	1.219
30	147		5		1.25				1.20	1.20	1.20	1.23	1.23	September 2023				
									1.23					December 2023				
									1.23					March 2024				
(Contract Size: 100 Securities, Physical Deliv																(CR)	LLAS SA	AUTOHEI
83					13.18				13.23					June 2023	-0.60%	13.2	13.12	13.34
									13.37					September 2023				
									13.44					December 2023				
									13.51					March 2024				
(Contract Size: 100 Securities, Physical Deliv																	A. (CR)	AVAX S.A
354	5		1		0.966				0.940	0.940	0.940	0.940	0.940	June 2023	-1.44%	0.96	0.951	0.978
									0.981					September 2023				
									0.986					December 2023				
									0.991					March 2024				
(Contract Size: 100 Securities, Physical Deliv																	AG (CR)	CC HBC A
240	17		7		28.40				28.22	28.22	28.22	28.40	28.39	June 2023	1.11%	29.1	29	29.26
									28.98					September 2023				
									29.13					December 2023				
									29.28					March 2024				
(Contract Size: 100 Securities, Physical Deliv)	IGS (CB)	Y HOLDII	CENERG
6,043	127		19		4.76				4.67	4.67	4.62	4.68	4.67	June 2023	-0.32%	4.63	4.6	4.67
- 5					4.35				4.69					September 2023			***	****
									4.70					December 2023				
									4.72					March 2024				

Fixing prices and final open positions can be retrieved from the following path http://www.helex.gr/el/web/guest/statistics-end-of-day-derivatives

Hellenic Exchanges – Athens Stock Exchange S.A. Market Analysis & Communication Unit

					ratives Market	Derivat									Asset	Jnderlying	
Open Interest	Volume	Trades	e low	Life high Life	Fixing price*	Last Ask	Last Bid	ng price	t price Closi	rice min Las	rice max P	Open price P	Delivery Month	change	osing price	Price min C	Price max
(Contract Size: 100 Securities, Physical Deli																R (CR)	ELLAKT(
827	39	11		2.17		***		2.06	2.06	2.06	2.10	2.10	June 2023	0.99%	2.045	2	2.1
								2.04					September 2023				
								2.05					December 2023				
								2.06					March 2024				
(Contract Size: 100 Securities, Physical Deli															?)	LCOR (CI	ELVALH
1,304				1.79				1.69					June 2023	-1.87%	1.68	1.68	1.73
								1.72					September 2023				
								1.73					December 2023				
								1.74					March 2024				
(Contract Size: 100 Securities, Physical Deli														R)	NGS (CI	NK HOLDI	EUROBA
29,828	4,158	134		1.46				1.41	1.41	1.38	1.45	1.45	June 2023	-2.15%	1.4115	1.3865	1.447
·								1.45					September 2023				
								1.46					December 2023				
								1.47					March 2024				
(Contract Size: 100 Securities, Physical Deli																A. (CR)	EYDAP S
513	8	3		6.95				6.28	6.28	6.28	6.30	6.30	June 2023	-1.73%	6.26	6.26	6.37
				6.83				6.23					September 2023				
								6.45					December 2023				
								6.48					March 2024				
(Contract Size: 100 Securities, Physical Deli																(CR)	OURLIS
1,625				4.05				4.03					June 2023	-0.25%	3.98	3.93	3.99
								4.02					September 2023				
								4.04					December 2023				
								4.06					March 2024				
(Contract Size: 100 Securities, Physical Deli																NA (CR)	SEK TER
8,175	20	9		12.75				12.20	12.20	12.14	12.29	12.29	June 2023	-1.63%	12.1	12.06	12.38
								12.39					September 2023				
								12.45					December 2023				
								12.51					March 2024				
(Contract Size: 100 Securities, Physical Deli)	.S.E. (CR)	GES-A.	EXCHA	IELLENI
1,643	196	57		4.23				4.02	4.02	3.99	4.08	4.02	June 2023	0.48%	4.18	4.085	4.205
								4.19					September 2023				
								4.21					December 2023				
								4.23					March 2024				

Fixing prices and final open positions can be retrieved from the following path http://www.helex.gr/el/web/guest/statistics-end-of-day-derivatives

Hellenic Exchanges – Athens Stock Exchange S.A. Market Analysis & Communication Unit

Section 7, 2/5

						atives Market	Derivat									g Asset	Underlyir	
Open Interest	Volume	les	Trades	Life low	Life high	Fixing price*	Last Ask	Last Bid	ing price	t price Clos	rice min Las	rice max P	Open price P	Delivery Month	change	losing price	Price min	Price ma
(Contract Size: 100 Securities, Physical Deliv																Y (CR)	IIQ ENERO	HELLE!
1,647	5	1	1		8.08				7.37	7.37	7.37	7.37	7.37	June 2023	-0.14%	7.37	7.27	7.43
6					7.18				7.30					September 2023				
									7.47					December 2023				
									7.51					March 2024				
(Contract Size: 100 Securities, Physical Deliv)	NGS (CR	OM HOLD	NTRAC
4,614	17	3	3		2.07				1.84	1.84	1.84	1.85	1.85	June 2023	-1.52%	1.812	1.812	1.874
2					1.84				1.87					September 2023				
									1.86					December 2023				
									1.87					March 2024				
(Contract Size: 100 Securities, Physical Deliv																	AT (CR)	INTRAK
8,237	334	38	38		1.79				1.68	1.68	1.68	1.71	1.71	June 2023	-1.77%	1.67	1.67	1.716
285	200	1	1		1.72				1.69	1.69	1.69	1.69	1.69	September 2023				
									1.72					December 2023				
									1.73					March 2024				
(Contract Size: 100 Securities, Physical Deliv																	SA (CR)	JUMBO
387	14	6	6		22.58				22.22	22.22	22.22	22.58	22.58	June 2023	-0.26%	22.6	22.18	22.76
									22.82					September 2023				
									22.94					December 2023				
									23.05					March 2024	-			
(Contract Size: 100 Securities, Physical Deliv															(CR)	MENT SA	DEVELOP	LAMDA
5,855	6	4	4		6.53				5.65	5.65	5.65	5.77	5.77	June 2023	-1.84%	5.6	5.6	5.745
									5.75					September 2023				
									5.77					December 2023				
									5.80					March 2024				
(Contract Size: 3 Securities, Physical Deliv																	<u>'</u>)	ЛIG (CF
1,377									3.87					June 2023	0.00%	4.26		
									4.29					September 2023				
									4.31					December 2023				
									4.33					March 2024				
(Contract Size: 100 Securities, Physical Deliv																	OIL (CR)	лотог
1,741	94	26	26		25.05				21.82	21.82	21.78	21.97	21.97	June 2023	-0.09%	21.88	21.74	22
135					22.18				20.90					September 2023				
			-						22.17					December 2023				
									22.28					March 2024				

Fixing prices and final open positions can be retrieved from the following path http://www.helex.gr/el/web/guest/statistics-end-of-day-derivatives

Hellenic Exchanges – Athens Stock Exchange S.A. Market Analysis & Communication Unit Section 7, 3/5

					tives Market	Derivat									g Asset	Jnderlyin	
Open Interest	Volume	Trades	low	Life high Life	Fixing price*	Last Ask	Last Bid	ing price	st price Clos	rice min Las	rice max P	Open price P	Delivery Month	change	Closing price	Price min (Price max
(Contract Size: 100 Securities, Physical Del																OS (CR)	MYTILINE
3,855	165	66		28.34		200-		25.35	25.35	25.32	25.62	25.62	June 2023	-0.47%	25.32	25.24	25.54
	17	1		24.60				24.60	24.60	24.60	24.60	24.60	September 2023				
								25.75					December 2023				
								25.88					March 2024				
(Contract Size: 100 Securities, Physical Deli															CR)	L BANK (NATIONA
19,405	3,409	207		5.46				5.16	5.16	5.15	5.30	5.28	June 2023	-2.04%	5.174	5.138	5.288
								5.32					September 2023				
								5.35					December 2023				
								5.37					March 2024				
(Contract Size: 100 Securities, Physical Del																₹)	OPAP (C
1,785	65	9		15.80				15.63	15.63	15.63	15.80	15.80	June 2023	-1.82%	16.14	16.14	16.47
								16.56					September 2023				
								16.64					December 2023				
								16.72					March 2024				
(Contract Size: 100 Securities, Physical Del																	OTE (CR)
10,577	254	52		15.20				13.48	13.48	13.48	13.59	13.53	June 2023	0.67%	13.46	13.37	13.56
51				14.32				13.59					September 2023				
								13.53					December 2023				
								13.60					March 2024				
(Contract Size: 100 Securities, Physical Del																A. (CR)	P.P.A. S.
361				19.64				19.52					June 2023	-0.72%	19.38	19.26	19.6
								19.66					September 2023				
								19.76					December 2023				
								19.86					March 2024				
(Contract Size: 100 Securities, Physical Del														O (CR)	AL HOLE	FINANCI	PIRAEUS
78,976	4,760	221		2.46				2.31	2.31	2.30	2.36	2.32	June 2023	-0.43%	2.31	2.294	2.346
								2.34					September 2023				
								2.35					December 2023				
								2.36					March 2024				
(Contract Size: 100 Securities, Physical Del																	PPC (CR)
24,445	913	196		8.56				8.33	8.33	8.31	8.56	8.49	June 2023	-1.67%	8.26	8.26	8.56
								8.46					September 2023				
						***		8.50					December 2023				
								8.54					March 2024				

Fixing prices and final open positions can be retrieved from the following path http://www.helex.gr/el/web/guest/statistics-end-of-day-derivatives

Hellenic Exchanges – Athens Stock Exchange S.A. Market Analysis & Communication Unit Section 7, 4/5

l	Underlying A	Asset									Deriva	tives Market						
Price max	Price min Clos	sing price	change	Delivery Month	Open price F	Price max F	Price min La	st price Clo	sing price	Last Bid	Last Ask	Fixing price*	Life high L	ite low	Trades	Volume		Open Interest
QUEST H	OLDINGS (C	CR)															(Co	ontract Size: 100 Securities, Physical Deliver
4.985	4.855	4.855	-2.51%	June 2023					4.92				5.21					97
				September 2023					5.02									
				December 2023					5.04									
				March 2024					5.07									
ERNA E	NERGY (CR)															(Co	ontract Size: 100 Securities, Physical Deliver
19.94	19.48	19.86	0.00%	June 2023	19.87	19.90	19.48	19.90	19.90				20.98		25	54		10,351
				September 2023					20.00				20.75					
				December 2023					20.10									
				March 2024					20.20									
ITAN CE	MENT (CB)																(Co	ontract Size: 100 Securities, Physical Deliver
15.78	15.3	15.6	0.52%	June 2023	15.89	15.89	15.43	15.62	15.62				15.89		53	163		831
				September 2023					15.63									
				December 2023					15.71									
				March 2024					15.79									
/IOHALC	O SA/NV (C	B)															(Co	ontract Size: 100 Securities, Physical Deliver
4.89	4.82	4.82	-1.03%	June 2023	4.88	4.90	4.83	4.83	4.83				5.04		10	29		5,792
				September 2023					4.88				4.46					20
				December 2023					4.93									
				March 2024					4.95									

Derivatives notes

Fixing prices and final open positions can be retrieved from the following path http://www.helex.gr/el/web/guest/statistics-end-of-day-derivatives

FTSE/Athex Large Cap

(Trade Unit: 1 Index Point x 2€ - Excercise Style: European, Cash Settlement)

FTSE/Att			•				С	all Optio	ns															Put O _l	ptions						
				May 2							June				Other Months				May							June	2023			Other Months	
Excerise Price	Open price	Price max	Price min	Last price	Closing price	Volume	Open Interest	Open price	Price max	Price min	Last price	Closing price	Volume	Open Interest	Volume Open Interest	Open price	Price max	Price min	Last price	Closing price	Volume	Open Interest	Open price	Price max	Price min	Last price	Closing price	Volume	Open Interest	Volume Open Interest	Excerise Price
1,725	-	-	-	-	-	-	-	0.00	0.00	0.00	-	1,024.00	-	-		-	-	-	-	-	-	-	0.00	0.00	0.00	-	0.01	-	-		1,725
1,750	-			-	-		-	0.00	0.00	0.00	-	999.00	-	-		-	-	-		-			0.00	0.00	0.00	-	0.01	-			1,750
1,775	-	-	-	-	-	-	-	0.00	0.00	0.00	-	974.00	-	-		-	-	-	-	-		-	0.00	0.00	0.00	-	0.02	-	-		1,775
1,800	-			-	-		-	0.00	0.00	0.00	-	949.00	-	-		-	-	-		-			0.00	0.00	0.00	-	0.01	-			1,800
1,825	-	-	-	-	-	-	-	0.00	0.00	0.00	-	924.00	-	-		-	-	-	-	-		-	0.00	0.00	0.00	-	0.01	-	-		1,825
1,850	-			-	-	-	-	0.00	0.00	0.00	-	899.00	-	-		-	-	-		-		-	0.00	0.00	0.00	-	0.01	-	-		1,850
1,875	-	-	-	-	-	-	-	0.00	0.00	0.00	-	874.00	-	-		-	-	-	-	-		-	0.00	0.00	0.00	-	0.01	-	-		1,875
1,900	-	-	-	-	-	-	-	0.00	0.00	0.00	-	850.00	-	-		-	-	-	-	-	-	-	0.00	0.00	0.00	-	0.01	-	-		1,900
1,925		-	-	-	-	-	-	0.00	0.00	0.00	-	825.00	-	-		-	-	-	-	-	-	-	0.00	0.00	0.00		0.01	-	-		1,925
1,950	-	-	-	-	-	-	-	0.00	0.00	0.00	-	800.00	-	-		-	-	-	-	-	-	-	0.00	0.00	0.00	-	0.01	-	-		1,950
1,975		-	-	-	-	-	-	0.00	0.00	0.00	-	775.00	-	-		-	-	-		-	-	-	0.00	0.00	0.00		0.01	-	-		1,975
2,000	-	-	-	-	-	-	-	0.00	0.00	0.00	-	750.00	-	-		-	-	-		-		-	0.00	0.00	0.00	-	0.01	-	-		2,000
2,050		-	-	-	-	-	-	0.00	0.00	0.00	-	700.00	-	-		-	-	-		-	-	-	0.00	0.00	0.00		0.01	-	-		2,050
2,100	-	-	-	-	-	-	-	0.00	0.00	0.00	-	650.00	-	-		-	-	-	-	-	-	-	0.00	0.00	0.00	-	0.01	-	-		2,100
2,150	-	-	-	-	-	-	-	0.00	0.00	0.00	-	600.00	-	-		-	-	-	-	-	-	-	0.00	0.00	0.00		0.01	-	-		2,150
2,200	0.00	0.00	0.00	-	563.00	-	-	0.00	0.00	0.00	-	550.00	-	-		0.00	0.00	0.00	-	0.01	-	-	0.00	0.00	0.00	-	0.01	-	-		2,200
2,250	0.00	0.00	0.00	-	513.00	-	-	0.00	0.00	0.00	-	500.00	-	-		0.00	0.00	0.00	-	0.01	-	-	0.00	0.00	0.00	-	0.01	-	-		2,250
2,300	0.00	0.00	0.00	-	463.00	-	-	0.00	0.00	0.00	-	450.00	-	-		0.00	0.00	0.00	-	0.01	-	-	0.00	0.00	0.00		0.06	-	-		2,300
2,350	0.00	0.00	0.00	-	413.00	-	-	0.00	0.00	0.00	-	401.00	-	-		0.00	0.00	0.00	-	0.01	-	-	0.00	0.00	0.00	-	0.20	-	-		2,350
2,400	0.00	0.00	0.00	-	363.00	-	-	0.00	0.00	0.00	-	351.00	-	-		0.00	0.00	0.00	-	0.01	-	20	0.00	0.00	0.00	-	0.58	-	-		2,400
2,450	0.00	0.00	0.00	-	313.00	-	40	0.00	0.00	0.00	-	302.00	-	-		0.00	0.00	0.00	-	0.01	-	-	0.00	0.00	0.00		1.50	-	-		2,450
2,500	0.00	0.00	0.00	-	263.00	-	20	0.00	0.00	0.00		254.00	-	-		0.00	0.00	0.00		0.01	-	67	0.00	0.00	0.00	-	3.60	-	-		2,500
2,550	0.00	0.00	0.00	-	213.00	-	60	0.00	0.00	0.00	-	208.00	-	-		0.00	0.00	0.00	-	0.10	-	175	0.00	0.00	0.00	-	7.60	-	17		2,550
2,600	0.00	0.00	0.00	-	164.00	-	21	0.00	0.00	0.00	-	166.00	-	-		0.00	0.00	0.00	-	0.67	-	164	0.00	0.00	0.00	-	14.75	-	48		2,600
2,650	0.00	0.00	0.00	-	117.00	-	30	0.00	0.00	0.00	-	127.00	-	20		0.00	0.00	0.00	-	3.10	-	143	0.00	0.00	0.00	-	26.00	-	21		2,650
2,700	0.00	0.00	0.00	-	74.00	-	251	88.00	88.00	88.00	88.00	88.00	20	20		0.00	0.00	0.00	-	10.50	-	170	0.00	0.00	0.00		42.50	-	21		2,700
2,750	0.00	0.00	0.00	-	40.50	-	20	0.00	0.00	0.00	-	66.00	-	18		20.50	0.00	20.50	25.25	25.25	60	46	0.00	0.00	0.00	-	65.00	-	2		2,750
2,800	14.00	14.00	14.00	14.00	14.00	5	60	40.50	40.50	40.50	40.50	40.50	20	51		0.00	14.00	0.00		55.00	-	-	0.00	0.00	0.00	-	93.00	-	-		2,800
2,850	0.00	0.00	0.00	-	6.80	-	-	0.00	0.00	0.00	-	28.50	-	-		0.00	0.00	0.00	-	93.50	-	-	0.00	0.00	0.00		127.00	-	-		2,850
2,900	0.00	0.00	0.00		2.00		-	0.00	0.00	0.00		17.50	-			0.00	0.00	0.00		138.00		•	0.00	0.00	0.00		166.00	-			2,900
2,950	0.00	0.00	0.00	-	0.48	-	-	0.00	0.00	0.00	-	10.25	-	-		0.00	0.00	0.00	-	187.00	-	-	0.00	0.00	0.00	-	209.00	-	-		2,950
3,000	0.00	0.00	0.00	-	0.09	-	-	0.00	0.00	0.00	-	5.60	-	-		0.00	0.00	0.00	-	236.00	-	-	0.00	0.00	0.00	-	254.00	-	-		3,000
	Totals:					5	502						40	109	0 0						60	785						0	109	0 0	
	Number o	of Trades:					1							2	0							3							0	0	

ALPHA SERVICES HOLD (CR)

(Contract Size: 100 Securities, Excercise Style: American, Physical Delivery)

						C	all Option	ons													Put Op	tions					
			May 2	2023						June 2023			Other Months				May 2023						June 2023			Other Months	
Excerise Price	Open price	Price max Pric	e min Last price	Closing price	Volume O _l	pen Interest	Open price	Price max	Price min La	st price Closing price	Volume	Open Interest	Volume Open Interest	Open price	Price max	Price min L	ast price Closing price	Volume	Open Interest	Open price	Price max	Price min 1	ast price Closing price	Volume	Open Interest	Volume Open Interest	Excerise Price
0.500					-	-	0.000	0.000	0.000	0.711	-	-	-					-	-	0.000	0.000	0.000	0.001	-	-		0.005
0.550					-		0.000	0.000	0.000	0.661	-	-						-	-	0.000	0.000	0.000	0.001	-	-		0.006
0.600							0.000	0.000	0.000	0.611	-	-						-	-	0.000	0.000	0.000	0.001	-	-		0.006
0.650					-		0.000	0.000	0.000	0.561	-	-						-	-	0.000	0.000	0.000	0.001	-	-		0.007
0.700							0.000	0.000	0.000	0.511	-	-						-	-	0.000	0.000	0.000	0.001	-	-		0.007
0.750					-		0.000	0.000	0.000	0.462	-	-						-	-	0.000	0.000	0.000	0.002	-	-		0.008
0.800	0.000	0.000 0.0	000	0.410			0.000	0.000	0.000	0.412	-	-		0.000	0.000	0.000	0.001	-	-	0.000	0.000	0.000	0.001	-	-		0.008
0.850	0.000	0.000 0.0	100	0.360	-		0.000	0.000	0.000	0.362	-	-		0.000	0.000	0.000	0.001	-	-	0.000	0.000	0.000	0.001	-	-		0.009
0.900	0.000	0.000 0.0	100	0.311		-	0.000	0.000	0.000	0.313	-	-		0.000	0.000	0.000	0.001	-	-	0.000	0.000	0.000	0.001	-	-		0.009
0.950	0.000	0.000 0.0	100	0.262		-	0.000	0.000	0.000	0.264	-			0.000	0.000	0.000	0.001	-		0.000	0.000	0.000	0.002	-	-		0.010
1.000	0.000	0.000 0.0	000	0.214		7	0.000	0.000	0.000	0.217	-	-		0.000	0.000	0.000	0.004	-	-	0.000	0.000	0.000	0.005	-	-		0.010
1.100	0.000	0.000 0.0	100	0.128	-		0.000	0.000	0.000	0.135	-	-		0.000	0.000	0.000	0.018	-	20	0.000	0.000	0.000	0.022	-	-		0.011
1.200	0.000	0.000 0.0	000	0.065		2	0.000	0.000	0.000	0.072	-	-		0.000	0.000	0.000	0.054	-	-	0.000	0.000	0.000	0.060	-	-		0.012
1.300	0.000	0.000 0.0	100	0.027	-		0.000	0.000	0.000	0.034	-	-		0.000	0.000	0.000	0.116	-	-	0.000	0.000	0.000	0.121	-	-		0.013
1.400	0.000	0.000 0.0	100	0.009			0.000	0.000	0.000	0.014	-	-		0.000	0.000	0.000	0.199	-	-	0.000	0.000	0.000	0.201	-	-		0.014
1.500	0.000	0.000 0.0	100	0.003	-		0.000	0.000	0.000	0.005	-	-		0.000	0.000	0.000	0.292	-	-	0.000	0.000	0.000	0.293	-	-		0.015
1.600	0.000	0.000 0.0	100	0.001			0.000	0.000	0.000	0.001	-	-		0.000	0.000	0.000	0.390	-	-	0.000	0.000	0.000	0.390	-	-		0.016
1.700	0.000	0.000 0.0	000	0.001	-	-	0.000	0.000	0.000	0.001	-	-		0.000	0.000	0.000	0.490	-	-	0.000	0.000	0.000	0.490	-	-		0.017
1.800	0.000	0.000 0.0	000	0.001			0.000	0.000	0.000	0.002	-	-		0.000	0.000	0.000	0.590	-	-	0.000	0.000	0.000	0.590	-	-		0.018
1.900	0.000	0.000 0.0	100	0.001			0.000	0.000	0.000	0.001	-	-		0.000	0.000	0.000	0.690	-	-	0.000	0.000	0.000	0.690	-	-		0.019
2.000	0.000	0.000 0.0	100	0.001			0.000	0.000	0.000	0.002	-	-		0.000	0.000	0.000	0.790	-	-	0.000	0.000	0.000	0.790	-	-		0.020
	Totals:				0	9					0	0	0 0					0	20	-				0	20	0 0	
	Number	of Trades:			0)						0	0						0.00						0	0	

(Contract Size: 100 Securities, Excercise Style: American, Physical Delivery)

NATIONAL BANK (CR)			
	Call Options	P	ut Options

			May 2023						June 2023			Other Months			Ma	ay 2023					J	une 2023			Other Months	
Excerise Price	Open price	Price max Price min Las	st price Closing price	Volume Op	oen Interest	Open price	Price max	Price min L	ast price Closing price	Volume	Open Interest	Volume Open Interest	Open price	Price max	Price min Last pri	ice Closing price	Volume	Open Interest	Open price	Price max	Price min Last	price Closing price	Volume	Open Interest	Volume Open Interest	Excerise Price
1.900					-	0.000	0.000	0.000	3.38	-	-						-	-	0.000	0.000	0.000	0.001	-	-		0.019
2.000						0.000	0.000	0.000	3.28		-						-	-	0.000	0.000	0.000	0.002		-		0.020
2.200						0.000	0.000	0.000	3.08	-	-						-	-	0.000	0.000	0.000	0.001	-	-		0.022
2.400						0.000	0.000	0.000	2.88	-	-						-	-	0.000	0.000	0.000	0.001		-		0.024
2.600				-	-	0.000	0.000	0.000	2.69	-	-						-	-	0.000	0.000	0.000	0.001	-	-		0.026
2.800						0.000	0.000	0.000	2.49	-							-	-	0.000	0.000	0.000	0.001	-	-		0.028
3.000					-	0.000	0.000	0.000	2.29	-							-	-	0.000	0.000	0.000	0.001	-	-		0.030
3.200	0.000	0.000 0.000	2.08			0.000	0.000	0.000	2.09	-	-		0.000	0.000	0.000	0.001	-	-	0.000	0.000	0.000	0.001		-		0.032
3.400	0.000	0.000 0.000	1.88			0.000	0.000	0.000	1.89	-	-		0.000	0.000	0.000	0.001	-	-	0.000	0.000	0.000	0.001	-	-		0.034
3.600	0.000	0.000 0.000	1.68			0.000	0.000	0.000	1.69	-	-		0.000	0.000	0.000	0.001	-	-	0.000	0.000	0.000	0.002		-		0.036
3.800	0.000	0.000 0.000	1.48		-	0.000	0.000	0.000	1.49	-			0.000	0.000	0.000	0.001	-	-	0.000	0.000	0.000	0.001	-	-		0.038
4.000	0.000	0.000 0.000	1.28			0.000	0.000	0.000	1.29		-		0.000	0.000	0.000	0.001	-	-	0.000	0.000	0.000	0.003		-		0.040
4.400	0.000	0.000 0.000	0.882	-	-	0.000	0.000	0.000	0.911	-	-		0.000	0.000	0.000	0.001	-	2	0.000	0.000	0.000	0.022	-	-		0.044
4.800	0.000	0.000 0.000	0.490		2	0.000	0.000	0.000	0.578	-	-		0.000	0.000	0.000	0.007	-	-	0.000	0.000	0.000	0.089		-		0.048
5.200	0.000	0.000 0.000	0.171	-	-	0.000	0.000	0.000	0.323	-	4		0.000	0.000	0.000	0.089	-	-	0.000	0.000	0.000	0.233	-	-		0.052
5.600	0.000	0.000 0.000	0.029			0.000	0.000	0.000	0.157	-	-		0.000	0.000	0.000	0.347	-	-	0.000	0.000	0.000	0.467	-	-		0.056
6.000	0.000	0.000 0.000	0.002			0.000	0.000	0.000	0.067	-	-		0.000	0.000	0.000	0.721	-	-	0.000	0.000	0.000	0.777	-	-		0.060
6.400	0.000	0.000 0.000	0.002			0.000	0.000	0.000	0.025	-	-		0.000	0.000	0.000	1.12	-	-	0.000	0.000	0.000	1.14		-		0.064
6.800	0.000	0.000 0.000	0.001		-	0.000	0.000	0.000	0.008	-	-		0.000	0.000	0.000	1.52	-	-	0.000	0.000	0.000	1.52	-	-		0.068
7.200	0.000	0.000 0.000	0.001	-	-	0.000	0.000	0.000	0.002	-	-		0.000	0.000	0.000	1.92		-	0.000	0.000	0.000	1.92	-	-		0.072
7.600	0.000	0.000 0.000	0.001	-	-	0.000	0.000	0.000	0.001	-	-		0.000	0.000	0.000	2.32	-	-	0.000	0.000	0.000	2.32	-	-		0.076
	Totals:			0	2					0	4	0 0					0	2					0	270	0 0	•
	Number o	of Trades:		0							0	0						0.00						0	0	

OPAP (CR) (Contract Size: 100 Securities, Excercise Style: American, Physical Delivery)

01711 (0	•						C	all Optio	ns													Put Option	ons					
				May 2023							June 2023			Other Months				May 2023						June 2023			Other Months	
Excerise Price	Open price	Price max	Price min Last	t price Closing p	orice Ve	olume Op	oen Interest	Open price	Price max	Price min	Last price Closing price	Volume	Open Interest	Volume Open Interest	Open price	Price ma	x Price min	Last price Closing price	Volume	Open Interest	Open price	Price max Pr	ice min La	ast price Closing price	Volume	Open Interest	Volume Open Interest	Exceris Price
8.800						-	-	0.000	0.000	0.000	7.66	-	-							-	0.000	0.000	.000	0.001	-		-	0.08
9.200						-	-	0.000	0.000	0.000	7.26	-	-							-	0.000	0.000	.000	0.001	-	-		0.09
9.600	0.000	0.000	0.000	6.84		-		0.000	0.000	0.000	6.86	-	-		0.000	0.000	0.000	0.001	-	-	0.000	0.000	.000	0.001	-	-		0.0
10.000	0.000	0.000	0.000	6.44		-		0.000	0.000	0.000	6.46	-	-		0.000	0.000	0.000	0.001	-	-	0.000	0.000	.000	0.001	-	-		0.10
11.000	0.000	0.000	0.000	5.45		-		0.000	0.000	0.000	5.46	-	-		0.000	0.000	0.000	0.001	-	-	0.000	0.000	.000	0.001	-	-		0.1
12.000	0.000	0.000	0.000	4.45		-	-	0.000	0.000	0.000	4.46	-	-		0.000	0.000	0.000	0.001		-	0.000	0.000	.000	0.001	-	-		0.1
13.000	0.000	0.000	0.000	3.45		-	-	0.000	0.000	0.000	3.47	-	-		0.000	0.000	0.000	0.002	-	-	0.000	0.000	.000	0.002	-	-		0.1
14.000	0.000	0.000	0.000	2.45		-	-	0.000	0.000	0.000	2.49	-	-		0.000	0.000	0.000	0.001		20	0.000	0.000	.000	0.021	-	-		0.1
15.000	0.000	0.000	0.000	1.45		-	-	0.000	0.000	0.000	1.59	-	-		0.000	0.000	0.000	0.003	-	32	0.000	0.000	.000	0.118	-	-		0.1
16.000	0.000	0.000	0.000	0.552	2	-	14	0.000	0.000	0.000	0.860	-	50		0.000	0.000	0.000	0.104	-	-	0.000	0.000	.000	0.388	-	-		0.1
17.000	0.000	0.000	0.000	0.086	5	-	-	0.000	0.000	0.000	0.389	-	-		0.000	0.000	0.000	0.639	-	-	0.000	0.000	.000	0.918	-	-		0.1
18.000	0.000	0.000	0.000	0.004	4	-	-	0.000	0.000	0.000	0.143	-	-		0.000	0.000	0.000	1.56		-	0.000	0.000	.000	1.68	-	-		0.1
19.000	0.000	0.000	0.000	0.00	1	-	-	0.000	0.000	0.000	0.043	-	-		0.000	0.000	0.000	2.56	-	-	0.000	0.000	.000	2.58	-	-		0.1
20.000	0.000	0.000	0.000	0.00	1	-	-	0.000	0.000	0.000	0.010	-	-		0.000	0.000	0.000	3.56	-	-	0.000	0.000	.000	3.56	-	-		0.2
22.000	0.000	0.000	0.000	0.00	1	-		0.000	0.000	0.000	0.001	-			0.000	0.000	0.000	5.56	-		0.000	0.000	.000	5.56		-		0.22
	Totals:					0	14					0	50	0 0					0	52					0	0	0 0	
	Number o	of Trades:				0							0	0						0.00						0	0	

Year: 144 Trading Day No: 87 Section 7: Stock Options Thursday, 11 May, 2023

OTE (CR)

(Contract Size: 100 Securities, Excercise Style: American, Physical Delivery)

							C	all Optio	ns													Put O	tions					
				May 2023							June 2023			Other Months				May 2023						June 2023			Other Months	
Excerise Price	Open price	Price ma:	Price min Las	st price Closing p	orice Vo	Op olume	en Interest	Open price	Price max	Price min 1	ast price Closing price	Volume	Open Interest	Volume Open Interest	Open price	Price max	Price min Last	price Closing price	Volume	Open Interest	Open price	Price max	Price min La	st price Closing pric	e Volume	Open Interest	Volume Open Interes	Excerise Price
9.200	0.000	0.000	0.000	4.17	1			0.000	0.000	0.000	4.19		-		0.000	0.000	0.000	0.001		-	0.000	0.000	0.000	0.001	-	-		0.092
9.600	0.000	0.000	0.000	3.77	,			0.000	0.000	0.000	3.79	-	-		0.000	0.000	0.000	0.001	-	-	0.000	0.000	0.000	0.001				0.096
10.000	0.000	0.000	0.000	3.37	,		-	0.000	0.000	0.000	3.39	-	-		0.000	0.000	0.000	0.001	-	-	0.000	0.000	0.000	0.001	-	-		0.100
11.000	0.000	0.000	0.000	2.38	3	-		0.000	0.000	0.000	2.40	-	-		0.000	0.000	0.000	0.003	-	-	0.000	0.000	0.000	0.003	-			0.110
12.000	0.000	0.000	0.000	1.38	3	-		0.000	0.000	0.000	1.44	-	-		0.000	0.000	0.000	0.003	-	-	0.000	0.000	0.000	0.044	-	-		0.120
13.000	0.000	0.000	0.000	0.48	7			0.000	0.000	0.000	0.660	-	-		0.000	0.000	0.000	0.111	-	4	0.000	0.000	0.000	0.264				0.130
14.000	0.000	0.000	0.000	0.06	4		-	0.000	0.000	0.000	0.209	-	-		0.000	0.000	0.000	0.688	-	-	0.000	0.000	0.000	0.814	-	-		0.140
15.000	0.000	0.000	0.000	0.00	2			0.000	0.000	0.000	0.044		-		0.000	0.000	0.000	1.63	-	-	0.000	0.000	0.000	1.66				0.150
16.000	0.000	0.000	0.000	0.00	1			0.000	0.000	0.000	0.006		-		0.000	0.000	0.000	2.63		-	0.000	0.000	0.000	2.63	-	-		0.160
17.000	0.000	0.000	0.000	0.00	1	-		0.000	0.000	0.000	0.001				0.000	0.000	0.000	3.63			0.000	0.000	0.000	3.63		-		0.170
18.000	0.000	0.000	0.000	0.00	1	-		0.000	0.000	0.000	0.001	-	-		0.000	0.000	0.000	4.63	-	-	0.000	0.000	0.000	4.63	-	-		0.180
19.000	0.000	0.000	0.000	0.00	1			0.000	0.000	0.000	0.001		-		0.000	0.000	0.000	5.63	-	-	0.000	0.000	0.000	5.63				0.190
20.000	0.000	0.000	0.000	0.00	1			0.000	0.000	0.000	0.001		-		0.000	0.000	0.000	6.63		-	0.000	0.000	0.000	6.63	-	-		0.200
22.000						-		0.000	0.000	0.000	0.001										0.000	0.000	0.000	8.63		-		0.220
24.000								0.000	0.000	0.000	0.001										0.000	0.000	0.000	10.63	-	-		0.240
	Totals:					0	0					0	0	0 0					0	4					0	0	0 0	=
	Number	of Trades:				0							0	0						0.00						0	0	

Year: 144 Trading Day No: 87 Section 7: Stock Options Thursday, 11 May, 2023

(Contract Size: 100 Securities, Excercise Style: American, Physical Delivery) PIRAEUS FINANCIAL HOLD (CR)

				(Call Option	ons												Put Option	s				
			May 2023				June 2023			Other Months				May 2023					June 2023			Other Months	
xcerise rice	Open price	Price max Price min Last	price Closing price Volume	Open Interest	Open price	Price max Price min	Last price Closing price	Volume Op	pen Interest	Volume Open Interest	Open price	Price max	Price min Last	price Closing price	Volume O	pen Interest	Open price	Price max Price	min Last price Closing pri	Ce Volume	Open Interest	Volume Open Interest	Excerise Price
0.500			-	-	0.000	0.000 0.000	1.82	-	-						-	-	0.000	0.000 0.0	00 0.001	-	-	-	0.00
0.550			-	-	0.000	0.000 0.000	1.77	-	-						-	-	0.000	0.000 0.0	0.001	-	-		0.00
0.600			-	-	0.000	0.000 0.000	1.72	-	-						-	-	0.000	0.000 0.0	0.001	-	-		0.00
0.650			-	-	0.000	0.000 0.000	1.67										0.000	0.000 0.0	0.001		-		0.00
0.700			-	-	0.000	0.000 0.000	1.62	-	-						-	-	0.000	0.000 0.0	0.001	-	-		0.00
0.750					0.000	0.000 0.000	1.57	-	-						-		0.000	0.000 0.0	0.001	-			0.00
0.800			-	-	0.000	0.000 0.000	1.52	-	-						-	-	0.000	0.000 0.0	0.001	-	-		0.008
0.850					0.000	0.000 0.000	1.47	-	-						-		0.000	0.000 0.0	0.001	-			0.009
0.900			-	-	0.000	0.000 0.000	1.42	-	-						-	-	0.000	0.000 0.0	00 0.001	-	-		0.009
0.950			-	-	0.000	0.000 0.000	1.37		-						-	-	0.000	0.000 0.0	0.001	-	-		0.01
1.000			-	-	0.000	0.000 0.000	1.32	-	-						-	-	0.000	0.000 0.0	00 0.001	-	-		0.01
1.100			-		0.000	0.000 0.000	1.22	-							•	•	0.000	0.000 0.0	0.001	-			0.01
1.200			-	-	0.000	0.000 0.000	1.12	-							-	-	0.000	0.000 0.0	00 0.001		-		0.01
1.300	0.000	0.000 0.000	1.02 -	-	0.000	0.000 0.000	1.02	-			0.000	0.000	0.000	0.001	•	•	0.000	0.000 0.0	0.001				0.01
1.400	0.000	0.000 0.000	0.921 -			0.000 0.000	0.923	-	•				0.000	0.001	•	•	0.000	0.000 0.0		-			0.01
1.500		0.000 0.000	0.821 -	•		0.000 0.000	0.823	•	•			0.000		0.001	•	•		0.000 0.0		-	•		0.01
1.600		0.000 0.000	0.721 -			0.000 0.000	0.724	•	•				0.000	0.001	•	•		0.000 0.0					0.01
1.700		0.000 0.000	0.621 -	•		0.000 0.000	0.626	•	•			0.000		0.001	•	•		0.000 0.0		-	•		0.01
1.800		0.000 0.000	0.521 -	-		0.000 0.000	0.531	•	-			0.000		0.003	•	•		0.000 0.0			-		0.018
1.900		0.000 0.000	0.422 -	•		0.000 0.000	0.440	•	•			0.000		0.001	•	•		0.000 0.0		-	•		0.01
2.000		0.000 0.000	0.324 -	-	0.000		0.356	-			0.000		0.000	0.003	•		0.000	0.000 0.0		_	-		0.02
2.200		0.000 0.000	0.153 -	3	0.000		0.214	•	2				0.000	0.031	•	20	0.000	0.000 0.0		-	•		0.02
2.400		0.000 0.000	0.048 -	-		0.000 0.000	0.115	•	•			0.000		0.127	•	•		0.000 0.0					0.02
2.600		0.000 0.000	0.009 -	•	0.000		0.056	•	•				0.000	0.288	•	•		0.000 0.0		-	•		0.02
2.800		0.000 0.000	0.001 -	-	0.000		0.024		•				0.000	0.481	•	•		0.000 0.0					0.02
3.000		0.000 0.000	0.003 -	•		0.000 0.000	0.010	•	-			0.000		0.680	•	•		0.000 0.0		•	•		0.03
3.200		0.000 0.000	0.001 -	-		0.000 0.000	0.003		•				0.000	0.880	•	•		0.000 0.0					0.03
3.400		0.000 0.000	0.002 -	-	0.000	0.000 0.000	0.001	-	•		0.000	0.000	0.000	1.08	•	•	0.000	0.000 0.0	00 1.08	•	-		0.03
	Totals:		0	3				0	2	0 0					0	20				0	3	0 0	
	Number	r of Trades:		0				(0	0					0	.00					0	0	

Year: 144 Trading Day No: 87 Section 7: Stock Options Thursday, 11 May, 2023

PPC (CR) (Contract Size: 100 Securities, Excercise Style: American, Physical Delivery) Call Options Put Options

				Ü	ali Optioi	15													Put Op	110115					
		May 2023						June 2023			Other Months				May 2023						June 2023			Other Months	
Excerise Price	Open Price max Price m	in Last price Closing price	Volume	Open Interest	Open price	Price max P	Price min Last	st price Closing price V	olume (Open Interest	Volume Open Interest	Open price	Price max	Price min L	ast price Closing price	Volume	Open Interest	Open price	Price max	Price min La	ast price Closing price	Volume	Open Interest	Volume Open Interest	Excerise Price
3.400			-	-	0.000	0.000	0.000	5.01	-	-		-				-	-	0.000	0.000	0.000	0.001	-	-	-	0.034
3.600			-	-	0.000	0.000	0.000	4.81	-	-						-	-	0.000	0.000	0.000	0.001	-	-		0.036
3.800				-	0.000	0.000	0.000	4.61	-	-						-	-	0.000	0.000	0.000	0.001		-		0.038
4.000			-	-	0.000	0.000	0.000	4.41	-	-						-	-	0.000	0.000	0.000	0.001	-	-		0.040
4.400				-	0.000	0.000	0.000	4.01	-	-						-	-	0.000	0.000	0.000	0.001		-		0.044
4.800			-	-	0.000	0.000	0.000	3.61	-	-						-	-	0.000	0.000	0.000	0.001	-	-		0.048
5.200				-	0.000	0.000	0.000	3.21	-	-						-	-	0.000	0.000	0.000	0.001		-		0.052
5.600	0.000 0.000 0.000	2.80	-	-	0.000	0.000	0.000	2.81	-	-		0.000	0.000	0.000	0.001	-	-	0.000	0.000	0.000	0.001	-	-		0.056
6.000	0.000 0.000 0.000	2.40		-	0.000	0.000	0.000	2.41	-	-		0.000	0.000	0.000	0.001	-	-	0.000	0.000	0.000	0.001		-		0.060
6.400	0.000 0.000 0.000	2.00	-	-	0.000	0.000	0.000	2.02	-	-		0.000	0.000	0.000	0.001	-	-	0.000	0.000	0.000	0.004	-	-		0.064
6.800	0.000 0.000 0.000	1.60	-		0.000	0.000	0.000	1.63	-	-		0.000	0.000	0.000	0.001	-	1	0.000	0.000	0.000	0.015		-		0.068
7.200	0.000 0.000 0.000	1.20	-	-	0.000	0.000	0.000	1.26	-	-		0.000	0.000	0.000	0.001	-	4	0.000	0.000	0.000	0.047	-	-		0.072
7.600	0.000 0.000 0.000	0.813		55	0.000	0.000	0.000	0.927	-	56		0.000	0.000	0.000	0.009	-	-	0.000	0.000	0.000	0.112	-	-		0.076
8.000	0.000 0.000 0.000	0.460	-	50	0.000	0.000	0.000	0.646	-	-		0.000	0.000	0.000	0.056	-	5	0.000	0.000	0.000	0.230	-	-		0.080
8.400	0.000 0.000 0.000	0.202	-	11	0.000	0.000	0.000	0.418	-	-		0.000	0.000	0.000	0.198	-	-	0.000	0.000	0.000	0.402	-	-		0.084
8.800	0.000 0.000 0.000	0.066	-	5	0.000	0.000	0.000	0.259	-	2		0.000	0.000	0.000	0.462	-	-	0.000	0.000	0.000	0.643	-	-		0.088
9.200	0.000 0.000 0.000	0.015	-	-	0.000	0.000	0.000	0.150	-	-		0.000	0.000	0.000	0.812	-	-	0.000	0.000	0.000	0.934	-	-		0.092
9.600	0.000 0.000 0.000	0.002	-	-	0.000	0.000	0.000	0.080	-	-		0.000	0.000	0.000	1.20	-	-	0.000	0.000	0.000	1.27	-	-		0.096
10.000	0.000 0.000 0.000	0.001		-	0.000	0.000	0.000	0.040	-	-		0.000	0.000	0.000	1.60	-	-	0.000	0.000	0.000	1.63		-		0.100
11.000	0.000 0.000 0.000	0.001	-	-	0.000	0.000	0.000	0.006	-			0.000	0.000	0.000	2.60	-	-	0.000	0.000	0.000	2.60	-	-		0.110
	Totals:		0	121					0	58	0 0					0	10					0	3	0 0	-
	Number of Trades:			0						0	0						0.00						0	0	

			Ми	ultilateral Trar	nsactions[1]		Bilateral	Transactions[2]	Stock Borrowing through OTC (volume)[3]
Lending Products	Underlying Title	Open Interest[5]	Volume(Offered)	Average Weighted	Transactions volume	Average Weighted	Transactions Volume	Average Weighted	Transactions Volume
ADMIEBOR	ADMIE (IPTO) HOLDING S.A. (CR)								500,153
AEGNBOR	AEGEAN AIRLINES (CR)								24,094
ALPHABOR	ALPHA SERVICES HOLD (CR)								59,570,320
ALMYBOR	ALUMIL (CR)								
OTOELBOR	AUTOHELLAS SA (CR)	11,360							46,960
AVAXBOR	AVAX S.A. (CR)								
EEEBOR	CC HBC AG (CR)	8,986							41,108
CENERBOR	CENERGY HOLDINGS (CB)								
ELLAKTORBOR	ELLAKTOR (CR)	9,960							14,176
ELHABOR	ELVALHALCOR (CR)	30,389							64,887
EUROBBOR	EUROBANK HOLDINGS (CR)	105,987							34,076,283
EYDAPBOR	EYDAP S.A. (CR)	17,951							181,574
FFGRPBOR	FOLLI FOLLIE (CR)								886,310
FOYRKBOR	FOURLIS (CR)								31,786
GEKTERNABOR	GEK TERNA (CR)								1,293
SARBOR	GR. SARANTIS S.A. (CR)	564							42,209
EXAEBOR	HELLENIC EXCHANGES-A.S.E. (CR)	1,000							163,401
ELPEBOR	HELLENIQ ENERGY (CR)								394,870
INTRKBOR	INTRACOM HOLDINGS (CR)								
INKATBOR	INTRAKAT (CR)								
BELABOR	JUMBO SA (CR)	43,836			1,500	4.25%			361,993
LAMDABOR	LAMDA DEVELOPMENT SA (CR)								490,283
MIGBOR	MIG (CR)								1,205,478
MOHBOR	MOTOR OIL (CR)	21,402							1,425,305
MYTILBOR	MYTILINEOS (CR)	1,750							118,488
ETEBOR	NATIONAL BANK (CR)	1,500							10,047,601
OPAPBOR	OPAP (CR)	2,000							1,430,101
HTOBOR	OTE (CR)								1,036,257
PPABOR	P.P.A. S.A. (CR)	3,250							65,287
TPEIRBOR	PIRAEUS FINANCIAL HOLD (CR)	21,330							928,744
PPCBOR	PPC (CR)	3,000							1,694,937

Stock Lending Notes

- [1] Multilateral contracts Lending or Borrowing as per Methods 8-1, 8-2 and 8-3-3 (According to ATHEX BoD Resolution No.17)
- [2] Billateral Contracts Lending or Borrowing as per Methods 8-3-1 and 8-3-2 (According to ATHEX BoD Resolution No.20)
- [3] The information concerning OTC Stock Borrowing Transactions is based on the statements of the Dematerialised Securities System (DSS) operators involved and refers to volumes that have been registered up until the previous working day.
- [4] Average Price (Volume weighted)
- [5] The Data concerning Open Interest before the start of trading session

Hellenic Exchanges – Athens Stock Exchange S.A. Market Analysis & Communication Unit

Daily Official List
Year: 144 Trading Day No: 87

Section 7: Stock Lending Analytic Figures

Thursday, 11 May, 2023

			Mu	ultilateral Trar	nsactions[1]		Bilateral	Transactions[2]	Stock Borrowing through OTC (volume)[3]
Lending Products	Underlying Title	Open Interest[5]	Volume(Offered)	Average Weighted	Transactions volume	Average Weighted	Transactions Volume	Average Weighted	Transactions Volume
QUALBOR	QUALITY & RELIABILITY SA (CR)								
QUESTBOR	QUEST HOLDINGS (CR)	11,143							59,191
TENERGYBOR	TERNA ENERGY (CR)								126,524
TITCBOR	TITAN CEMENT (CB)	2,200							351,517
VIOBOR	VIOHALCO SA/NV (CB)	21,477							

Stock Lending Notes

- [1] Multilateral contracts Lending or Borrowing as per Methods 8-1, 8-2 and 8-3-3 (According to ATHEX BoD Resolution No.17)
- [2] Billateral Contracts Lending or Borrowing as per Methods 8-3-1 and 8-3-2 (According to ATHEX BoD Resolution No.20)
- [3] The information concerning OTC Stock Borrowing Transactions is based on the statements of the Dematerialised Securities System (DSS) operators involved and refers to volumes that have been registered up until the previous working day.
- [4] Average Price (Volume weighted)
- [5] The Data concerning Open Interest before the start of trading session

Hellenic Exchanges – Athens Stock Exchange S.A. Market Analysis & Communication Unit

Section 7, 2/2

Daily Official List
Appendix A: Sectors codification for listed companies
Year: 144 Trading Day No: 87
Thursday, 11 May, 2023

Sectors codification for listed companies

amounter netou companies		
ETF	10101010	Computer Services
Software	10102030	Computer Hardware
Telecommunications Equipment	15102015	Telecommunications Services
Health Care Facilities	20101025	Health Care Services
Medical Equipment	20103015	Pharmaceuticals
Banks	30202000	Diversified Financial Services
Asset Managers & Custodians	30202015	Investment Services
Closed End Investments	30302010	Full Line Insurance
Insurance Brokers	30302025	Property and Casualty Insurance
Real Estate Holding and Development	35101015	Real Estate Services
Diversified REITs	35102030	Office REITs
Rental & Leasing Services: Consumer	40202010	Home Construction
Household Furnishings	40202020	Household Appliance
Electronic Entertainment	40203045	Toys
Clothing & Accessories	40301010	Entertainment
Publishing	40301035	Radio & TV Broadcasters
Diversified Retailers	40401020	Apparel Retailers
Home Improvement Retailers	40401030	Specialty Retailers
Airlines	40501015	Travel & Tourism
Casinos & Gambling	40501025	Hotels & Motels
Distillers & Vintners	45101020	Soft Drinks
Farming Fishing Ranching & Plantations	45102020	Food Products
Tobacco	45201010	Food Retailers & Wholesalers
Personal Products	50101010	Construction
Building Roof/Wallboard and Plumbing	50101030	Cement
Building Materials: Other	50202010	Electrical Components
Diversified Industrials	50203015	Plastics
Containers & Packaging	50204000	Machinery: Industrial
Machinery: Construction & Handling	50205010	Industrial Suppliers
Back Office Support HR & Consulting	50205030	Forms & Bulk Printing Services
Commercial Vehicles & Parts	50206030	Marine Transportation
Transportation Services	55101000	Diversified Materials
Textile Products	55102000	General Mining
Iron & Steel	55102015	Metal Fabricating
Aluminum	60101020	Oil Refining and Marketing
Alternative Electricity	65101015	Conventional Electricity
Water		
	Software Telecommunications Equipment Health Care Facilities Medical Equipment Banks Asset Managers & Custodians Closed End Investments Insurance Brokers Real Estate Holding and Development Diversified REITs Rental & Leasing Services: Consumer Household Furnishings Electronic Entertainment Clothing & Accessories Publishing Diversified Retailers Home Improvement Retailers Airlines Casinos & Gambling Distillers & Vintners Farming Fishing Ranching & Plantations Tobacco Personal Products Building Materials: Other Diversified Industrials Containers & Packaging Machinery: Construction & Handling Back Office Support HR & Consulting Commercial Vehicles & Parts Transportation Services Textile Products Iron & Steel Aluminum Alternative Electricity	Software 1010100 Software 10102030 Telecommunications Equipment 15102015 Health Care Facilities 20101025 Medical Equipment 20103015 Banks 30202000 Asset Managers & Custodians 30202015 Closed End Investments 30302010 Insurance Brokers 30302025 Real Estate Holding and Development 35101015 Diversified REITS 35102030 Rental & Leasing Services: Consumer 40202010 Household Furnishings 40202020 Electronic Entertainment 40202002 Clothing & Accessories 40301035 Diversified Retailers 40401020 Home Improvement Retailers 40401020 Home Improvement Retailers 40501015 Casinos & Gambling 40501025 Distillers & Vintners 45101020 Farming Fishing Ranching & Plantations 4510202 Tobacco 45201010 Personal Products 50101010 Building Materials: Other 50202010 Divers

