
Hellenic Exchanges – Athens Stock Exchange S.A.

23

Ημερήσιο Δελτίο Συναλλακτικής Δραστηριότητας

Daily Official List of Trading Activity

Wednesday, 28 June, 2023 Year: 144 Trading Day No: 120





Daily Official List

Year: 144 Trading Day No: 120

Wednesday, 28 June, 2023

Disclaimer:

Hellenic Exchanges-Athens Stock Exchange S.A endeavours to ensure that the data and other material ("Information") presented on the Daily Official List are accurate and complete, but it is not liable for any errors or omissions of data or /and for the accuracy, credibility, updating and completeness of the aforesaid information nor it has any liability arising directly or indirectly from the use of the above Information.

The Company is not liable for the accuracy of the data included in listed companies' announcements. Only the sender of such an announcement is fully and solely liable for any infringement of third party's rights from the content of such announcement, All contents of the Daily Official List are provided only for information purposes and do not constitute investment advice or solicitation to invest in securities or other products listed for trading on the Exchange.

You acknowledge and agree that the Company is the owner of any property rights related to any Information appearing on the Daily Official List including intellectual property rights copyright, trademarks, etc.

The above data are a property of the Hellenic Exchanges-Athens Exchange and are copyright protected. Users are forbidden to reproduce, modify, copy, sale, transmit or redistribute, by all reproduction means and methods, part or the whole of the above data, without reference to their source.

The commercial exploitation of these data is, also, forbidden by third parties. Hellenic Exchanges-Athens Exchange does not carry any responsibility, direct or indirect, derived from usage or accidental alteration of the above data when used by third parties.

Hellenic Exchanges – Athens Stock Exchange S.A.

110 Athinon Ave.,10442 Athens, Tel: (210) 33.66.800, Fax: (210) 32.13.938

www.athexgroup.gr

Thessalonica Stock Exchange Center (T.S.E.C)

Athex Members Guarantee Fund

16-18 Katouni Str., Thessalonica 546 25 Tel: (2310) 567.667, Fax: (2310) 530.545

14-16 Fidiou Str., Athens 106 78, Tel: (210) 33.04.682, Fax: (210) 33.04.155

Hellenic Republic Capital Market Commission

1 Kolokotroni Str. & 1 Stadiou Str., Athens 10562 Tel: (210) 33.77.100 Fax: (210) 33.77.173

Hellenic Exchanges – Athens Stock Exchange S.A. Market Analysis & Communication Unit Daily Official List

Year: 144 Trading Day No: 120

Wednesday, 28 June, 2023

Table of Contents

Section 1: Statistical Figures of Securities, Derivatives and Lending

Summary of Markets

Athex Indices

Analytic Figures for Athex Market's Boards and Categories

Trading Details by Athex Sectors and Financial Instruments (ETFs)

Top 10 best & worst performing Shares

Derivatives Summary

Section 2: Analytic Figures of Shares Transactions

Analytic Figures of Shares Transactions

Shares' Notes

Section 3: Figures of Securities Transactions

Securities Blocks Details

Shares Rights Details

Stock Borrowing

Forced Sales Details

Forced Sales Registered Shares

Exchange Traded Funds (ETFs) Characteristics

Section 5: Bonds traded in Fixed Income Assets Market

Convertible Corporate Bonds - Regulated Market

Non Convertible Corporate Bonds - Regulated Market

Government Bonds

Treasury Bills & Zero Coupon Government Bonds

Government Bonds Traded with the Open Outcry Method

State Banks Bonds

Section 6: Additional Infos

Athex & ATHEXClear Members List

List of Stocks under Market Making operations

Section 7: Derivatives Market Analytic Figures

Index Futures

Stock Futures

Index Options

Stock Options

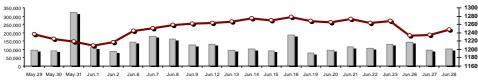
Stock Lending Analytic Figures

Appendix A: Sectors codification for listed companies


Section codification follows the corresponding from the Greek version of Daily Official List for reference purposes.

Summary of Markets





Securities' Transactions Value with Block Trades Met	thod 6-1 (thou. €)	-0	Athex Composite Share Price Index % daily chng		
Athex Capitalisation (mill. €) **:	83,962.37		Derivatives Total Open Interest	444,051	
Daily change: mill. € %	782.19	0.94%	in Index Futures % daily chng	5,740	-0.43%
Yearly Avg Capitalisation: mill. € % chng prev year Avg	75,562.67	19.83%	in Stock Futures % daily chng	436,771	1.17%
Athex Composite Share Price Index % daily chng	1,247.20	0.97%	in Index Options % daily chng	954	3.25%
Athex Composite Share Price Index Capitalisation (mill. ϵ) Daily change (mill. ϵ)	76,908.17 795.19		in Stock Options % daily chng	586	0.00%
Securities' Transactions Value with Block Trades Method 6-1 (t	102,258.50		Derivatives Contracts Volume:	22,793	
Daily change: %	6,364.88	6.64%	Daily change: pieces %	-7,212	-24.04%
YtD Avg Trans. Value: thou. $\in \%$ chng prev year Avg	109,220.87	51.17%	YtD Avg Derivatives Contracts % chng prev year Avg	50,329	46.51%
Blocks Transactions Value of Method 6-1 (thou. €)	28,171.13		Derivatives Trades Number:	1,493	
Blocks Transactions Value of Method 6-2 & 6-3 (thou. €)	0.00		Daily change: number %	-189	-11.24%
Bonds Transactions Value (thou.€)	1,458.59		YtD Avg Trades number % chng prev year Avg	2,468	20.14%
Securities' Transactions Volume with Block Trades Method 6-1 (tho 38,580.0	60	Lending Total Open Interest	118,285	
Daily change: thou. pieces %	6,532.81	20.38%	Daily change: pieces %	-8,426	-6.65%
YtD Avg Volume: % chng prev year Avg	39,402.87	38.99%	Lending Volume (Multilateral/Bilateral)	29,150	
Blocks Transactions Volume of Method 6-1 (thou. Pieces)	15,854.35		Daily change: pieces %	-28,310	
Blocks Transactions Volume of Method 6-2 & 6-3 (thou. Pieces)	0.00				
Bonds Transactions Volume	1,575,000		Multilateral Lending	1,150	
			Bilateral Lending	28,000	
Securities' Trades Number with Block Trades Method 6-1	30,267		Lending Trades Number:	10	-65.52%
Daily change: number %	747	2.53%	Daily change: %	-19	
YtD Avg Trades number % chng prev year Avg	36,341	23.54%	Multilateral Lending Trades Number	7	
Number of Blocks Method 6-1	29		ŭ		
Number of Blocks Method 6-2 & 6-3	0		Bilateral Lending Trades Number	3	



130



Athex Composite Share Price Index at 27/06/2023

Daily Fluctuation of Athex Composite Share Price Index at 28/06/2023

Number of Bonds Transactions

Athex Indices									
Index name	28/06/2023	27/06/2023	pts.	%	Min	Max	Year min	Year max	Year change
Athex Composite Share Price Index	1,247.20 #	1,235.27	11.93	0.97%	1,235.27	1,248.00	929.79	1,280.16	34.14% #
Athex ESG Index	1,416.30 #	1,399.76	16.54	1.18%	1,399.76	1,418.77	1,057.52	1,460.28	33.91% #
FTSE/Athex Large Cap	3,016.56 #	2,980.46	36.10	1.21%	2,980.46	3,022.33	2,250.77	3,116.02	33.98% #
FTSE/Athex Mid Cap Index	1,933.00 #	1,915.30	17.70	0.92%	1,915.30	1,936.58	1,411.43	1,966.50	36.95% #
FTSE/ATHEX High Dividend Yield Index	3,794.96 #	3,784.99	9.97	0.26%	3,758.84	3,800.58	3,028.28	3,917.70	25.32% #
FTSE/ATHEX Global Traders Index Plus	3,628.63 #	3,589.90	38.73	1.08%	3,586.91	3,628.63	2,616.09	3,729.34	38.70% #
FTSE/ATHEX Mid & Small Cap Factor-Weighted Ind	5,198.38 #	5,172.08	26.30	0.51%	5,152.13	5,198.38	4,353.12	5,316.68	18.26% #
ATHEX Select Index Plus	4,216.45 #	4,181.77	34.68	0.83%	4,167.58	4,217.14	3,071.06	4,281.85	37.30% #
ATHEX Select Index	6,012.37 #	5,968.63	43.74	0.73%	5,968.63	6,029.54	4,343.88	6,290.95	38.41% #
FTSE/Athex Market Index	718.05 #	709.43	8.62	1.22%	709.43	719.02	539.21	739.78	33.13% #
Athex Composite Index Total Return Index	2,246.12 #	2,218.62	27.50	1.24%	2,218.62	2,247.56	1,641.17	2,284.38	36.86% #
FTSE/Athex Large Cap Total Return	4,920.92 #	4,862.03	58.89	1.21%			3,623.42	5,029.46	36.66% #
FTSE/Athex Mid Cap Total Return	2,580.45 #	2,550.78	29.67	1.16%			1,881.61	2,605.39	38.91% #
Hellenic Mid & Small Cap Index	1,810.59 #	1,797.71	12.88	0.72%	1,796.25	1,810.74	1,365.14	1,858.99	32.63% #
FTSE/Athex Banks	975.71 #	961.00	14.71	1.53%	961.00	982.63	640.09	1,038.96	52.32% #
FTSE/Athex Financial Services	1,219.30 #	1,200.77	18.53	1.54%	1,200.77	1,235.36	672.72	1,375.02	77.89% #
FTSE/Athex Industrial Goods & Services	7,233.08 #	7,185.30	47.78	0.66%	7,185.30	7,244.42	4,603.86	7,589.36	55.94% #
FTSE/Athex Retail	1,251.98 #	1,246.91	5.07	0.41%	1,244.39	1,259.16	901.21	1,303.36	38.92% #
FTSE/ATHEX Real Estate	4,465.54 #	4,414.04	51.50	1.17%	4,391.49	4,481.65	3,750.22	4,524.65	9.64% #
FTSE/Athex Consumer Goods & Services	13,543.53 #	13,099.87	443.66	3.39%	13,099.87	13,611.02	8,974.47	14,429.52	47.89% #
FTSE/Athex Food & Beverage	10,189.71 #	10,012.14	177.57	1.77%	9,989.97	10,189.71	8,101.49	11,188.59	20.36% #
FTSE/Athex Basic Resources	9,041.22 #	8,912.18	129.04	1.45%	8,844.97	9,041.22	6,463.31	9,456.60	39.32% #
FTSE/Athex Construction & Materials	4,301.26 Œ	4,318.10	-16.84	-0.39%	4,268.29	4,318.10	3,204.90	4,437.58	34.21% #
FTSE/Athex Energy	5,285.10 Œ	5,363.36	-78.26	-1.46%	5,222.90	5,363.36	4,780.16	5,856.79	5.07% #
FTSE/Athex Travel & Leisure	2,806.66 #	2,797.47	9.19	0.33%	2,797.47	2,844.71	2,196.17	2,925.32	26.58% #
FTSE/Athex Technology	2,621.77 #	2,607.89	13.88	0.53%	2,599.32	2,638.12	2,047.81	2,703.32	27.63% #
FTSE/Athex Telecommunications	4,282.14 #	4,217.72	64.42	1.53%	4,217.72	4,318.27	3,511.53	4,391.80	5.17% #
FTSE/Athex Utilities	5,824.88 #	5,740.98	83.90	1.46%	5,740.98	5,833.20	4,598.77	6,025.34	26.66% #
FTSE/Athex Health Care	406.22 Œ	416.16	-9.94	-2.39%	406.22	430.39	387.42	469.84	-3.02% Œ
FTSE/Athex Personal Products	7,477.52 #	7,426.70	50.82	0.68%	7,323.15	7,496.30	6,441.87	7,905.24	13.19% #
Athex All Share Index	293.34 #	290.60	2.74	0.94%	293.34	293.34	231.11	301.05	27.41% #
MSCI GREECE REBASED	4,787.03 #	4,729.76	57.27	1.21%	4,729.76	4,811.03	4,125.04	4,962.49	¬
Hellenic Corporate Bond Index	123.98 #	123.97	0.00	0.00%			118.78	124.10	4.19% #
Hellenic Corporate Bond Price Index	88.24 Œ	88.24	0.00	-0.01%			85.96	88.53	2.33% #

Note 1: FTSE/Med 100, Hellenic Corporate Bond Price Index and Hellenic Corporate Bond Index closing prices refer to the previous trading day of 26/06/2023.

Note 2: The Hellenic Mid & Small Cap Index is a Customized index calculated by the Athens Exchange.

Analytic Figures for Athex Market's Boards and Categories

	Total Traded Securities	Main Market	Surveillance	ксhange Traded Funds (ETFs)	
Totals	126	115	10	1	
Gain / Lose / Same:	70 / 28 / 28	67 / 26 / 22	2/2/6	1/0/0	
Athex Capitalisation (mill. €) **	83,962.37	83,587.29	375.07		
Daily Average Trans/ons Value(thou.€)	109,220.87	108,969.96	244.03	58.29	
Transactions Value	102,258.50	102,042.26	97.58	118.66	
Main Board:	74,073.40	73,857.16	97.58	118.66	
Blocks Board 6_2_3:	28,171.13	28,171.13	0.00	0.00	
Forced Sales Board:	13.97	13.97	0.00	0.00	
Special Terms Board:	0.00	0.00	0.00	0.00	
Daily Average Transactions Volume	39,402,866	38,333,616	1,075,129	2,071	
Transactions Volume	38,580,598	38,281,223	295,517	3,858	
Main Board:	22,722,858	22,423,483	295,517	3,858	
Blocks Board 6_2_3:	15,854,347	15,854,347	0	0	
Forced Sales Board:	3,393	3,393	0	0	
Special Terms Board:	0	0	0	0	
Daily Average Number of Trades	36,341	36,102	237	3	
Number of Trades	30,267	30,125	138	4	
Main Board:	30,223	30,081	138	4	
Blocks Board 6_2_3:	29	29	0	0	
Forced Sales Board:	15	15	0	0	
Special Terms Board:	0	0	0	0	

Trading Details by Athex Sectors and Financial Instruments (ETFs)

Code	Sectors	Gain / Lose / Same	Number of Trades	Transactions Volume	Transactions Value	% of Total Trans. Value
3010 -	Banks	3/2/1	12,485	32,751,980	61,263,354.98	59.91%
5510 -	Basic Resources	6/5/4	1,153	397,511	1,230,603.37	1.20%
5010 -	Construction & Materials	7/4/3	1,907	862,078	2,247,433.45	2.20%
4020 -	Consumer Products & Services	3/2/1	1,353	298,206	4,456,283.23	4.36%
6010 -	Energy	2/2/0	2,172	282,699	4,310,662.41	4.22%
12000 -	Financial Instruments	1/0/0	4	3,858	118,663.32	0.12%
3020 -	Financial Services	4/1/0	548	440,394	2,174,874.11	2.13%
4510 -	Food Beverage & Tobacco	3/0/4	229	45,599	670,913.98	0.66%
2010 -	Health Care	0/2/1	359	446,905	288,882.05	0.28%
5020 -	Industrial Goods & Services	13 / 2 / 3	2,236	690,428	5,006,790.18	4.90%
3030 -	Insurance	1/0/0	61	56,924	233,441.03	0.23%
4030 -	Media	0/0/1	1	40	12.00	0.00%
4520 -	Personal Care, Drug & Grocery Stores	3/0/0	127	66,048	424,084.47	0.41%
3510 -	Real Estate	4/2/5	818	270,544	1,498,921.26	1.47%
4040 -	Retail	6/0/0	237	46,743	165,206.20	0.16%
1010 -	Technology	6/3/2	790	270,979	1,186,121.76	1.16%
1510 -	Telecommunications	2/0/0	1,446	403,200	6,179,801.51	6.04%
4050 -	Travel & Leisure	3/1/3	1,841	509,143	3,998,383.05	3.91%
6510 -	Utilities	3/2/0	2,500	737,319	6,804,067.33	6.65%

Top 10 best & worst performing Shares

		Main	Market		
With positive Price change	Closing price	change	With negative Price change	Closing price	change
UNIBIOS (CR)	0.91	13.75% #	HELLENIQ ENERGY (CR)	7.79	-5.12% Œ
KEKROPS SA (CR)	1.335	11.25% #	TITAN CEMENT (CB)	16.66	-2.46% Œ
ALUMIL (CR)	2.9	8.61% #	LAVIPHARM SA (CR)	0.61	-2.24% Œ
BIOKARPET S.A.(CR)	2.48	5.98% #	THESSALONIKA WATER & SEWERAGE	3.5	-1.96% Œ
EUROCONSULTANTS S.A. (CR)	0.764	5.23% #	DOMIKI KRITIS SA (CR)	0.98	-1.21% Œ
INTERWOOD-XYLEMPORIA (CR)	0.309	4.75% #	AVAX S.A. (CR)	1.232	-1.12% Œ
JUMBO SA (CR)	24	3.63% #	PETROPOULOS PETROS (CR)	8.38	-0.71% Œ
PIRAEUS FINANCIAL HOLD (CR)	2.826	3.59% #	AUSTRIACARD (CB)	14.2	-0.70% Œ
INTERLIFE G.C.I.(CR)	4.19	3.46% #	CENTRIC HOLDINGS (CR)	0.32	-0.62% Œ
ELVALHALCOR (CR)	1.968	3.04% #	TPA SA (CR)	24.2	-0.41% Œ
With the highest Transactions Value	Value (thou. €)	change	With the highest Transactions Volume	Volume	change
EUROBANK HOLDINGS (CR)	26,045.98	1.28% #	EUROBANK HOLDINGS (CR)	18,007,795	1.28% #
ALPHA SERVICES HOLD (CR)	13,906.27	0.00% ¬	ALPHA SERVICES HOLD (CR)	9,373,703	0.00% ¬
NATIONAL BANK (CR)	11,830.58	2.09% #	PIRAEUS FINANCIAL HOLD (CR)	3,317,887	3.59% #
PIRAEUS FINANCIAL HOLD (CR)	9,327.12	3.59% #	NATIONAL BANK (CR)	2,043,159	2.09% #
OTE (CR)	6,177.56	1.52% #	LAVIPHARM SA (CR)	440,588	-2.24% Œ
JUMBO SA (CR)	4,143.37	3.63% #	HELLENIC EXCHANGES-A.S.E. (CR)	425,071	1.54% #
PPC (CR)	3,996.43	2.56% #	PPC (CR)	409,660	2.56% #
MOTOR OIL (CR)	3,239.72	-0.26% Œ	OTE (CR)	402,878	1.52% #
MYTILINEOS (CR)	3,060.12	0.63% #	INTRAKAT (CR)	230,704	2.62% #
OPAP (CR)	2,844.05	0.00% ¬	LAMDA DEVELOPMENT SA (CR)	186,393	1.44% #

Note: Stocks that are not included in the "Under Supervision" category, and the transactions value is more than 10,000 €.

Derivatives Summary

	Number of Trades	Volume	Open Interest
Index Futures	135	684	5,740
FTSE/Athex Banks	8	37	1,126
FTSE/Athex Large Cap	117	547	4,405
MSCI GREECE REBASED	10	100	209
Stock Futures	1,354	22,082	436,771
ADMIE (IPTO) HOLDING S.A. (CR)	11	42	14,942
AEGEAN AIRLINES (CR)	31	195	5,729
ALPHA SERVICES HOLD (CR)	195	8,088	194,761
AUTOHELLAS SA (CR)	0	0	106
AVAX S.A. (CR)	4	11	734
CC HBC AG (CR)	3	3	1,620
CENERGY HOLDINGS (CB)	24	69	6,260
ELLAKTOR (CR)	3	12	531
ELVALHALCOR (CR)	7	21	1,771
EUROBANK HOLDINGS (CR)	180	4,014	31,130
EYDAP S.A. (CR)	3	3	877
FOURLIS (CR)	0	0	1,340
GEK TERNA (CR)	5	15	7,433
HELLENIC EXCHANGES-A.S.E. (CR)	90	523	5,937
HELLENIQ ENERGY (CR)	13	31	1,035
INTRACOM HOLDINGS (CR)	10	36	3,042
INTRAKAT (CR)	13	63	9,393
JUMBO SA (CR)	3	4	214
LAMDA DEVELOPMENT SA (CR)	12	61	4,915
MIG (CR)	6	18	65
MOTOR OIL (CR)	7	24	1,301
MYTILINEOS (CR)	26	70	2,444
NATIONAL BANK (CR)	234	3,010	15,211
OPAP (CR)	13	75	1,812
OTE (CR)	98	473	11,601
P.P.A. S.A. (CR)	0	0	321
PIRAEUS FINANCIAL HOLD (CR)	232	4,672	69,781
PPC (CR)	98	332	25,541
QUEST HOLDINGS (CR)	0	0	128
TERNA ENERGY (CR)	5	11	11,188
TITAN CEMENT (CB)	11	109	350
VIOHALCO SA/NV (CB)	17	97	5,258
Index Options	4	27	954
FTSE/Athex Large Cap	4	27	954
Stock Options	0	0	586
ALPHA SERVICES HOLD (CR)	0	0	14
NATIONAL BANK (CR)	0	0	293
OPAP (CR)	0	0	91
OTE (CR)	0	0	31
PIRAEUS FINANCIAL HOLD (CR)	0	0	5
PPC (CR)	0	0	152
Total Derivatives Traded	1,493	22,793	444,051

Daily Official List Year: 144 Trading Day No: 120 Wednesday, 28 June, 2023

Number of Outstanding Securities Nominal Value		1] Date of Last Coupon 2022 Dividend [2] Right N	ote Shares	Closing price	% change	Previous closing price/date	Open price	Price Price Last Avg min max price pric	7 [7]	Last Ask [7]	P/E after tax	Year	Volume	Trades T	ransactions Value[8]	Company Mkt Value (thou. €)		Year Sector high 4]
Main Market - I	High Liquic	lity Class																
2,348,908,567 0.290		07/04/2008 18/04/2017	ALPHA SERVICES HOLD (CR)	1.47		1.47 27/06/2023	1.488	1.47 1.498 1.47	1.484 3000@1.47	2011@1.47			9,373,703	4,082	13,906,270.1	0 3,452,895.59	1.0015 1.60	85 3010101
45,033,921 0.050		04/06/2008 27/03/2023	ATTICA BANK S.A. (CR)	12.7	-2.31 Œ	13 27/06/2023	12.98	12.7 12.98 12.7	12.778 50@12.34	25@12.96			234	7	2,986.6	0 571,930.80	10.62 48.7	75 3010101
18,176,934 1.00		27/01/2023	AUSTRIACARD (CB)	14.2	-0.70 Œ	14.3 27/06/2023	14.2	14.2 14.5 14.2	14.382 2563@14.20	332@14.60			11,952	83	171,899.4	0 258,112.46	10.4 15	5.4 1010101
48,624,764 0.080	0.23 0.46	0.65 24/04/2023 05/12/2022	AUTOHELLAS SA (CR)	13.62	1.64 p	13.4 27/06/2023	13.42	13.2 13.66 13.62	13.456 177@13.46	283@13.62			19,502	207	262,421.7	0 662,269.29	10.06 14.7	76 4020104
190,162,681		0.05 19/06/2023 07/12/2016	CENERGY HOLDINGS (CB)	6		6 27/06/2023	6	5.95 6.07 6	6.004 60@5.99	1058@6.01			127,079	394	762,964.4	3 1,140,976.09	3.015 6.3	34 5020201
372,553,049 6.70	0.64 0.71	0.78 25/05/2023 29/04/2013	CC HBC AG (CR)	27.18	1.80 p	26.7 27/06/2023	26.99	26.64 27.18 27.18	26.87 2000@26.90	3@27.20			20,781	163	558,384.3	810,125,991.87	21.54 29.9	91 4510102
3,710,677,508 0.220		02/05/2008 20/05/2019	EUROBANK HOLDINGS (CR)	1.4605	1.28 p	1.442 27/06/2023	1.45	1.4265 1.472 1.4605	1.446 6483@1.46	5000@1.46			18,007,795	2,638	26,045,984.4	7 5,419,444.50	1.0495 1.7	72 3010101
52,131,944 1.00	0.1102	30/06/2022 23/07/2019	FOURLIS (CR)	4.51	0.22 p	4.5 27/06/2023	4.5	4.5 4.55 4.51	4.53 269@4.51	500@4.54			26,752	153	121,179.0	4 235,115.07	3.26 4.7	75 4040101
305,635,185 2.18	0.1 0.1	0.3 28/06/2023 01/10/2003	HELLENIQ ENERGY (CR)	7.79	-5.12 Œ	8.21 27/06/2023	7.73	7.72 7.84 7.79	7.793 516@7.78	483@7.79			135,702	809	1,057,591.4	9 2,380,898.09	6.93 8.6	68 6010102
83,600,000 0.880		03/07/2007 23/09/2022	INTRACOM HOLDINGS (CR)	2.035	1.85 p	1.998 27/06/2023	2.01	1.98 2.06 2.035	2.043 1076@2.04	40@2.06			71,829	146	146,771.5	3 170,126.00	1.678 2.19	95 1010101
160,523,985 0.300		12/08/2008 30/12/2022	INTRAKAT (CR)	2.155	2.62 p	2.1 27/06/2023	2.125	2.1 2.16 2.155	2.142 250@2.14	28933@2.16			230,704	347	494,087.8	7 345,929.19	1.366 2.1	19 5010101
136,059,759 0.880	0.77 0.77	21/03/2023 05/03/2014	JUMBO SA (CR)	24	3.63 p	23.16 27/06/2023	23.16	23.16 24.18 24	23.937 114@23.94	305@24.02			173,092	1,026	4,143,369.6	0 3,265,434.22	15.61 25.6	64 4020304
176,736,715 0.300		30/05/2007 27/11/2019	LAMDA DEVELOPMENT SA (CR)	6.7	1.44 p	6.605 27/06/2023	6.57	6.55 6.74 6.7	6.657 2398@6.70	18@6.71			186,393	570	1,240,835.6	7 1,184,135.99	5.505 6.7	78 3510101
31,317,025 0.400		26/04/2007 10/05/2023	MIG (CR)	4.005	-0.37 Œ	4.02 27/06/2023	4.095	4 4.17 4.005	4.068 156@4.00	20@4.11			12,783	98	51,785.7	9 125,424.69	0.987 8	3.4 3020200
107,222,688 0.440	(0.5667)	0.2 20/06/2023 16/03/2022	QUEST HOLDINGS (CR)	5.98	0.17 p	5.97 27/06/2023	6.05	5.98 6.05 5.98	6.016 56@5.98	1000@6.00			18,156	85	109,232.9	1 641,191.67	4.655 6.5	58 1010101
78,325,475		0.6 28/06/2023 23/07/2019	TITAN CEMENT (CB)	16.66	-2.46 Œ	17.08 27/06/2023	16.64	16.46 16.66 16.66	16.522 18@16.58	610@16.68			44,578	391	736,499.6	8 1,304,902.41	12.04 17.2	22 5010103
259,189,761	0.02 0.1	0.12 19/06/2023 26/02/2016	VIOHALCO SA/NV (CB)	5.98	0.50 p	5.95 27/06/2023	5.95	5.86 6 5.98	5.928 400@5.97	790@5.98			120,186	483	712,497.7	5 1,549,954.77	3.995 6.3	34 5510201
144,321,516 0.300		0.07 19/06/2023 22/01/2020	AVAX S.A. (CR)	1.232	-1.12 Œ	1.246 27/06/2023	1.25	1.212 1.262 1.232	1.236 7480@1.22	2958@1.23			128,685	314	159,098.2	7 177,804.11	0.748 1.30	08 5010101
232,000,000 2.12	0.1069 0.0854	0.0682 29/08/2022 19/06/2017	ADMIE (IPTO) HOLDING S.A. (CR)	2.18	1.39 p	2.15 27/06/2023	2.185	2.14 2.2 2.18	2.176 561@2.18	5500@2.20	17.38	2022	185,223	364	402,964.0	4 505,760.00	1.64 2.28	85 6510101
90,167,100 0.500		03/06/2019 24/05/2021	AEGEAN AIRLINES (CR)	10.42	2.96 p	10.12 27/06/2023	10.2	10.2 10.42 10.42	10.329 750@10.36	3005@10.44			94,819	540	979,431.6	6 939,541.18	5.27 10.9	94 4050101
103,423,291 0.570		01/08/2011 06/09/2022	GEK TERNA (CR)	14.16	0.28 p	14.12 27/06/2023	14.12	14 14.3 14.16	14.186 301@14.14	981@14.16			25,021	317	354,946.1	2 1,464,473.80	10.42 14	1.7 5010101
382,000,000 2.48		20/07/2015 12/12/2001	PPC (CR)	9.83	2.56 p	9.585 27/06/2023	9.6	9.6 9.83 9.83	9.755 535@9.82	1131@9.84			409,660	1,269	3,996,434.4	5 3,755,060.00	6.6 10.3	32 6510101
914,715,153 1.00		16/05/2008 29/08/2018	NATIONAL BANK (CR)	5.778	2.09 p	5.66 27/06/2023	5.71	5.71 5.86 5.778	5.79 970@5.76	12257@5.78			2,043,159	3,253	11,830,582.3	1 5,285,224.15	3.746 <i>6</i>	5.3 3010101
375,241,586 0.390	0.01 0.03	0.06 26/06/2023 14/07/2006	ELVALHALCOR (CR)	1.968	•	1.91 27/06/2023	1.92	1.902 1.97 1.968	1.928 25@1.97	140@1.97			130,515	320	251,604.8	8 738,475.44	1.52 2.0	08 5510201
348,192,005 0.040		05/07/2011 16/07/2021	ELLAKTOR (CR)	2.285	2.01 p	2.24 27/06/2023	2.27	2.25 2.3 2.285	2.282 10204@2.27	2432@2.28			122,044	214	278,529.0	7 795,618.73	1.706 2.45	55 5010101
60,348,000 0.420	0.07 0.1515	0.1565 14/06/2023 04/08/2021	HELLENIC EXCHANGES-A.S.E. (CI	R) 4.935	•	4.86 27/06/2023	4.9	4.89 5 4.935	4.955 500@4.91	1630@4.95			425,071	407	2,106,036.9	6 297,817.38	3.09 5	5.3 3020201
106,500,000 0.600	0.28	05/09/2022 13/09/2021	EYDAP S.A. (CR)	6.67	0.30 p	6.65 27/06/2023	6.6	6.6 6.67 6.67	6.649 98@6.65	468@6.67			19,083	192	126,891.2	5 710,355.00	6.06 7.3	34 6510203
110,782,980 0.750	0.9054	1.6299 26/06/2023 04/11/2013	MOTOR OIL (CR)	23.12	•	23.18 27/06/2023	23.44	22.7 23.44 23.12	23.01 22@23.12	3100@23.22			140,793	1,328	3,239,715.5	0 2,561,302.50	20.84 25.	82 6010102
142,891,161 0.970	0.378 0.4341	1.24 27/06/2023 07/07/2017	MYTILINEOS (CR)	31.7	0.63 p	31.5 27/06/2023	31.5	31.5 31.76 31.7	31.685 441@31.68	1004@31.70			96,579	954	3,060,123.9	8 4,529,649.80	19.94 33.4	48 5020300
25,000,000 2.00	0.4 0.628		P.P.A. S.A. (CR)	20.5	•	20.4 27/06/2023	20.5	20.4 20.6 20.5	20.444 5@20.30	848@20.50	9.69	2022	6,024	66		0 512,500.00		21 5020606
370,062,741 0,300	0.55 0.6	1 06/06/2023 19/06/2023		15.59	•	15.59 27/06/2023	15.7		15.704 1358@15.59	704@15.70			181,102	1.198		2 5,769,278.131		
433,664,596 2.83	0.6879 0.8231		OTE (CR)	15.33		15.1 27/06/2023	15.16		15.334 332@15.32	1696@15.36			402,878	1,435		7 6,648,078.26	12.57 15.7	
1,250,367,223 0.930			PIRAEUS FINANCIAL HOLD (CR)	2.826	•	2.728 27/06/2023	2.776	2.77 2.848 2.826	2.811 1982@2.82	535208@2.83			3,317,887	2,393		0 3,533,537.77	1.43 3.0	
43,741,452 0.660	0.16 0.2723		THRACE PLASTICS SA (CR)	5.39	•	5.26 27/06/2023	5.27	5.15 5.39 5.39	5.203 250@5.27	1000@5.44			79,462	212		7 235,766.43	3.76 5.4	
69.877.484 0.780			GR. SARANTIS S.A. (CR)	7.48	•	7.43 27/06/2023	7.4	7.32 7.5 7.48	7.398 10@7.39	5@7.48			55,951	90		3 522,683.58		8 4520102
		0.3798 26/06/2023 05/03/2020	` '	20.08	•	20.12 27/06/2023			20.189 766@20.06	2000@20.18			110,610	611		4 2,371,550.21		
110,100,000 0.300	0.3407 0.3411	0.3770 20/00/2023 03/03/2020	ILNIVA EIVERGT (CR)	20.08	-U.ZU (E	20.12 27/00/2023	20.34	20.08 20.34 20.08	20.109 /00@20.00	2000@20.18			110,010	011	2,233,070.9	4 2,3/1,000.21	17.89 21.	34 0310101

Hellenic Exchanges – Athens Stock Exchange S.A. Market Analysis & Communication Unit

Daily Official List Year: 144 Trading Day No: 120 Wednesday, 28 June, 2023

Number of Outstanding Securities Nominal Value		ends [1] 021	Date of Last Dividend [2]	t Coupon Right	Note	Shares	Closing price	% change	Previous closing price/date	Open price	Price Price min max	Last Avg price price	Last Bid [7]	Last Ask [7]	P/E after ta:	x Year	Volume	Trades	Transactions Value[8]	Company Mkt Value (thou. €)		ow Yea higi	ar Sector h 4]
Main Market - I	Mediun	n Liq	uidity Class	5																			
13,126,020 0.660	0.0837 0	.1163	22/06/2022	04/09/2020		AS COMPANY SA (CR)	2.45	$2.08\mathbf{p}$	2.4 27/06/2023	2.45	2.45 2.45	2.45	2.45 250@2.40	700@2.45			55	1	134.7	32,158.75	2.02	2.49	40401030
3,114,144 0.360	0.1558 0	.3427	0.2304 29/05/2023	02/06/2020		ALPHA TRUST (CR)	6.15	$0.82\mathbf{p}$	6.1 27/06/2023	6.15	6.15 6.15	6.15	6.15 100@6.05	200@6.15			804	19	4,944.6	19,151.99	4.32	6.3	30202010
14,000,000 4.15		3.42	14/09/2022	29/06/1999		ALPHA REAL ESTATE SA(CR)	8	¬	8 27/06/2023	8.24	8.02 8.24	8.02	8.046 75@8.04	25@8.04			34	2	273.5	5 112,000.00	6.68	9.22	3510101
215,805,843 0.300	0.05		30/12/2021	15/11/2022		ATTICA HOLDINGS (CR)	2.59	$0.39\mathbf{p}$	2.58 27/06/2023	2.58	2.58 2.59	2.59	2.58 22000@2.58	22639@2.59			33,555	14	86,581.5	558,937.13	1.865	2.62	4050101
151,654,947 0.040			01/07/2008	21/02/2020		AVE (CR)	0.542		0.542 27/06/2023				9950@0.524	9950@0.540						- 82,196.98	0.506	0.586	40301010
35,764,593 2.10	0.06	0.075	0.1046 02/05/2023	25/11/2019		BRIQ PROPERTIES (CR)	1.96	¬	1.96 27/06/2023	1.96	1.95 1.97	1.96	1.964 222@1.96	6500@2.00			14,600	30	28,680.0	70,098.60	1.9	2.11	35102030
101,123,806 0.360			22/07/2010	28/06/2011		CENTRIC HOLDINGS (CR)	0.32	-0.62 Œ	0.322 27/06/2023	0.326	0.315 0.326	0.32	0.31910000@0.314	41377@0.320			77,726	56	24,786.7	32,359.62	0.263	0.349	40203040
784,500 10.00		0.3	24/05/2022	31/07/2018		CNL CAPITAL (CR)	7.05	3.68 p	6.8 27/06/2023	6.9	6.9 7.2	7.2	7.049 100@7.20	100@7.30	-(6)-	2022	265	5	1,868.0	5,530.73	6.5	8	30202010
10,246,800 0.300			06/10/2005	13/02/2002		CPI SA (CR)	0.628	0.32 p	0.626 27/06/2023	0.612	0.612 0.628	0.628	0.612 1100@0.614	482@0.628			14,420	10	8,827.5	6,434.99	0.548	0.722	10102030
18,680,300 0.050				06/07/2022		DIMAND (CR)	12.95	¬	12.95 27/06/2023	13.05	12.9 13.05	12.95 12	2.954 500@12.65	791@12.95			11,396	56	147,628.30	241,909.89	11	14.9	35101010
54,200,000 0.075		0.035	19/07/2022	23/11/2021		EPSILON NET (CR)	8	7	8 27/06/2023	7.9	7.9 8.06	8	7.955 10@7.92	1321@8.00			47,940	75	381,340.6	433,600.00	6.2	8.36	1010101
40,134,921 0.400			30/08/1993	26/06/2023		IDEAL HOLDINGS (CR)	5.04	7	5.04 27/06/2023	5.09	5.02 5.11	5.04	5.08 1600@5.03	2763@5.05			23,612	88	119,955.0	3 202,280.00	3.38	5.36	10102030
167,868,482 0.300			20/08/2007	28/11/2022		LAVIPHARM SA (CR)	0.61	-2.24 Œ	0.624 27/06/2023	0.636	0.61 0.65	0.61	0.632 4123@0.610	2000@0.632			440,588	331	278,587.1	3 102,399.77	0.366	0.66	2010301
4,740,000 0.860			***	14/03/2003		LOGISMOS S.A. (CR)	1.08	-0.92 Œ	1.09 27/06/2023	1.08	1.08 1.08	1.08	1.08 350@1.04	665@1.08	-(6)-	2022	50	1	54.0	5,119.20	0.91	1.1	1010101!
17,120,280 0.940	0.06	0.06	27/06/2022	26/06/2023		LOULIS FOOD (CR)	2.78	1.09 p	2.75 27/06/2023	2.73	2.73 2.83	2.78	2.765 870@2.77	511@2.78			1,340	7	3,705.2	47,594.38	2.38	3.12	45102020
4,419,616 1.58			0.1131 01/03/2023	04/03/2015		MEDICON S.A (CR)	3.49	-3.06 Œ	3.6 27/06/2023	3.56	3.49 3.56	3.49	3.503 5@3.48	620@3.58			35	3	122.60	15,424.46	3.45	4.15	20102010
468,700	2.24	3.42	03/05/2022	21/05/2004		MERMEREN KOMB. A.D. PR. (GDR)	38.4	1.05 p	38 27/06/2023	38.4	38.4 38.4	38.4	38.4 12@38.00	33@38.40	1.28	2022	21	1	806.40	17,998.08	31	59	55102000
10,500,000 0.950			24/06/2008	22/07/2022		MEVACO SA (CR)	4.12	3.00 p	4 27/06/2023	3.98	3.94 4.12	4.12	4.034 100@4.02	2@4.12	13.66	2022	3,494	19	14,093.8	43,260.00	2.52	4.2	5510201
87,127,162 0.500			08/06/2023	28/07/2021		PREMIA (CR)	1.234	$0.33\mathbf{p}$	1.23 27/06/2023	1.24	1.22 1.24	1.234	1.233 1000@1.22	450@1.23			36,862	99	45,438.70	107,514.92	1.07	1.36	35102000
24,377,795 0.230			27/06/2022	08/06/2022		PROFILE SA (CR)	4.11	1.48 p	4.05 27/06/2023	4.06	4.05 4.13	4.11	4.093 530@4.10	200@4.13			35,897	148	146,913.0	3 100,192.74	2.575	4.35	10101010
27,345,120 0.280			18/07/2005	26/02/2014		QUALITY & RELIABILITY SA (CR)	0.736	1.66 p	0.724 27/06/2023	0.728	0.72 0.74	0.736	0.733 167@0.720	992@0.736			28,443	48	20,855.1	9 20,126.01	0.465	0.764	10101010
6,456,530 1.08	0.0804	0.12	14/07/2022	02/08/2010		SPACE HELLAS SA (CR)	6.96	2.35 p	6.8 27/06/2023	6.84	6.84 7.16	6.96	6.961 150@6.80	30@6.96			322	11	2,241.5	44,937.45	5.28	7.28	15101010
17,190,046 0.290			16/11/1992	30/11/2022		UNIBIOS (CR)	0.91	13.75 p	0.8 27/06/2023	0.818	0.818 0.91	0.91	0.878 2000@0.908	1300@0.914			176,447	255	154,856.2	3 15,642.94	0.558	0.91	50204000
32,413,681 0.370			15/07/2009	11/05/2000		ALUMIL (CR)	2.9	8.61 p	2.67 27/06/2023	2.67	2.67 2.99	2.9	2.845 193@2.87	1067@2.90			61,081	148	173,756.8	1 93,999.67	1.986	2.99	5510203
3,534,269 3.44	(0.4452) 0	.8907	22/05/2023	19/07/2022		ANDROMEDA SA (CR)	6.98	0.29 p	6.96 27/06/2023	7	6.94 7	6.98	6.96 10@6.84	2950@6.98		2022	1,471	19	10,238.7	5 24,669.20	5.9	7.3	30204000
18,810,000 0.400			08/07/2010	14/11/2007		VARVERIS - MODA BAGNO SA (CR)	0.715	2.14 p	0.7 27/06/2023	0.715	0.715 0.72	0.72	0.716 1000@0.685	2900@0.715			925	3	662.5	1 13,449.15	0.6	0.8	4040102
23,986,500 1.05			26/06/2009	15/03/2000		BIOKARPET S.A.(CR)	2.48	5.98 p	2.34 27/06/2023	2.36	2.36 2.5	2.48	2.437 2100@2.45	52@2.48			12,318	36	30,023.0	5 59,486.52	1.5	2.7	5010103
6,325,000 0.600		0.19	04/07/2022	17/02/2014		VOYATZOGLOU (CR)	2.5	1.63 p	2.46 27/06/2023	2.56	2.42 2.56	2.5	2.448 300@2.44	200@2.50			1,901	13	4,654.3	2 15,812.50	1.97	2.76	50205010
24,060,000 0.300	0.035	0.055	0.075 25/04/2023	01/07/2019		GEN. COMMERCIAL & IND.SA (CR)	1.41	0.71 p	1.4 27/06/2023	1.4	1.39 1.41	1.41	1.397 138@1.39	570@1.41	8.72	2022	3,230	18	4,512.7	33,924.60	1.175	1.495	50205010
15,878,748 0.480			10/07/2006	22/03/2004		DOMIKI KRITIS SA (CR)	0.98	-1.21 Œ	0.992 27/06/2023	1	0.95 1	0.98	0.974 1589@0.980	250@0.990			39,711	58	38,696.6	5 15,561.17	0.71	1.015	50101010
34,720,000 0.310			16/06/2010	01/08/2007		DROMEAS SA (CR)	0.349	-2.24 Œ	0.357 27/06/2023	0.37	0.348 0.37	0.349	0.356 10@0.349	1669@0.359			20,405	22	7,256.3	1 12,117.28	0.3	0.389	4020201
13,673,200 0.880			18/07/2008	26/07/2001		EVROFARMA SA (CR)	0.86	2.99 p	0.835 27/06/2023	0.85	0.85 0.87	0.87	0.859 200@0.830	217@0.875			700	7	601.50	11,758.95	0.684	0.92	45102020
11,250,000 0.520	0	.0405	01/08/2022	09/11/2015		EKTER SA (CR)	1.69	¬	1.69 27/06/2023	1.7	1.69 1.71	1.69	1.698 153@1.69	100@1.71			15,377	55	26,116.1	2 19,012.50	1.33	1.89	50101010
18,410,839 1.00	0.027	0.262	24/08/2022	10/09/2010		ELASTRON (CR)	3.11	0.65 p	3.09 27/06/2023	3.12	3.06 3.12	3.11	3.096 60@3.06	115@3.11			2,245	19	6,951.2	57,257.71	2.21	3.18	55102010
60,295,607 0.240			09/07/2007	01/07/2021		ELGEKA SA (CR)	0.49	0.41 p	0.488 27/06/2023	0.49	0.48 0.49	0.49	0.486 499@0.490	1500@0.500			7,238	14	3,515.3	1 29,544.85	0.38	0.516	45201010
23,828,130 0.500	0	.0737	18/07/2022	17/02/2009		ELINOIL S.A. (CR)	2.39	0.42 p	2.38 27/06/2023	2.31	2.28 2.4	2.39	2.35 400@2.32	160@2.39			4,730	18	11,116.70	56,949.23	1.82	2.5	60101020
19,864,886 5.60	0.672	0.672	0.672 20/04/2023	02/07/2008		BANK OF GREECE (CR)	16.5	•	16.55 27/06/2023	16.75	16.2 16.75	16.5 16	6.345 247@16.45	200@16.60			9,202	112	150,407.20	327,770.62	15.55	18	30101010

Hellenic Exchanges – Athens Stock Exchange S.A. Market Analysis & Communication Unit

Wednesday, 28 June, 2023

Number of Outstanding Value Securities			ends [1] 2021 2	Date of La Dividend [2]		Not	• Shares	Closing price	% change	Previous closing price/date	Open price	Price Price Last A min max price p		Last Ask [7]	P/E after ta	_x Year	Volume	Trades	Transactions Value[8]	Company Mkt Value (thou. €		low Yea high	
26,730,187 0.520	0.	08	0.1	29/06/202	2 01/08/20	17	- ELTON SA (CR)	2.87	0.70 p	2.85 27/06/2023	2.87	2.83 2.9 2.87	2.86 400@2.85	1433@2.87			16,329	62	46,698.0	76,715.64	2.08	2.92	5020501
30,000,000 0.050	0.	06	0.09	0.1 09/06/202	3 11/06/20)20	- ENTERSOFT (CR)	4.96	0.41 p	4.94 27/06/2023	4.98	4.9 5 4.96	4.971 100@4.90	288@4.96			15,262	82	75,871.2	148,800.00	3.61	5.22	1010101
36,300,000 1.12	0.2	23 0	.2186	14/09/202	2 12/12/20	07	- THESSALONIKA WATER & SEWERA	GE 3.5	-1.96 Œ	3.57 27/06/2023	3.54	3.49 3.54 3.5	3.508 745@3.50	797@3.54			12,743	64	44,706.6	127,050.00	3.21	3.78	6510203
14,833,480 0.300)			02/06/201	04/02/20	122	- EUROCONSULTANTS S.A. (CR)	0.764	5.23 p	0.726 27/06/2023	0.754	0.734 0.766 0.764	0.756 500@0.746	7610@0.766			39,674	83	30,003.2	11,332.78	0.576	0.786	5020502
86,735,980 0.310)			06/07/200	9 18/08/20	122	- ATHENS MEDICAL CENTER SA (CR)	1.62	¬	1.62 27/06/2023	1.655	1.61 1.655 1.62	1.619 515@1.61	530@1.62			6,282	25	10,172.3	140,512.29	1.375	1.8	2010102
114,320,400 0.100)		0.01	26/11/202	1 05/08/20	119	- IKTINOS HELLAS SA (CR)	0.564	-0.35 Œ	0.566 27/06/2023	0.568	0.557 0.568 0.564	0.562 9435@0.558	4471@0.564			138,445	103	77,837.4	64,476.71	0.4855	0.675	5010103
8,226,132 0.450)			15/05/200	9 13/10/20	14	- ILYDA S.A. (CR)	1.3	-1.52 Œ	1.32 27/06/2023	1.32	1.28 1.32 1.3	1.288 1500@1.29	5940@1.30	8.32	2022	3,418	24	4,401.2	10,693.97	1.055	1.42	1010101
2,566,836 0.440)		0.016	15/07/202	2 09/01/20	07	- INTERWOOD-XYLEMPORIA (PR)	0.376	29.66 p	0.29 27/06/2023	0.376	0.376 0.376 0.376	0.376 840@0.376				800	2	300.80	11,775.94	0.192	0.42	5010102
34,986,430 0.440)			25/07/200	3 23/02/20	10	- INTERWOOD-XYLEMPORIA (CR)	0.309	4.75 p	0.295 27/06/2023	0.307	0.296 0.31 0.309	0.306 2000@0.304	20@0.309			75,460	48	23,111.8	11,775.94	0.1975	0.321	5010102
18,567,912 0.590	0.	12	0.12	06/07/202	2 26/01/20	21	- INTERLIFE G.C.I.(CR)	4.19	3.46 p	4.05 27/06/2023	4.05	4.01 4.19 4.19	4.101 500@4.15	1070@4.20		2022	56,924	61	233,441.0	77,799.55	3.47	4.32	3030202
8,424,900 0.500)			12/07/201	04/07/20	119	- INTERTECH SA (CR)	1.12	0.90 p	1.11 27/06/2023	1.135	1.095 1.135 1.12	1.103 100@1.12	3434@1.12	19.34	2022	10,412	40	11,481.8	9,435.89	0.92	1.25	5020501
19,804,134 0.150)			01/07/200	4 06/11/20	17	- KEKROPS SA (CR)	1.335	11.25 p	1.2 27/06/2023	1.23	1.23 1.345 1.335	1.293 1000@1.25	2970@1.34	2.54	2022	14,420	37	18,639.43	26,438.52	0.903	1.4	3510101
40,219,218 0.260)			29/08/202	2 10/06/20	119	- KLOUKINAS - LAPPAS SA (CR)	0.986	0.20 p	0.984 27/06/2023	0.986	0.98 0.986 0.986	0.98419008@0.980	98@0.986			28,355	15	27,898.6	39,656.15	0.5	0.99	5010101
11,510,102 0.890)			24/06/200	5 06/10/19	199	NAFPAKTOS TEXTILE (CR)	1.07	-1.83 Œ	1.09 27/06/2023	1.06	1.06 1.07 1.07	1.061 400@1.05	132@1.08			640	4	678.80	12,315.81	0.91	1.23	5510102
21,224,340 0.420	0.00	35	0.02	06/09/202	2 25/04/20	06	- KORDELLOS BROS SA (CR)	0.646		0.646 27/06/2023	0.65	0.634 0.664 0.646	0.649 500@0.636	708@0.646	5.68	2022	49,602	46	32,188.4	13,710.92	0.462	0.7	5510201
33,065,136 0.380) (0.2 0	.2001	18/08/202	2 16/09/20	113	- KRI-KRI S.A. (CR)	8		8 27/06/2023	8	7.96 8.06 8	7.994 500@7.82	1001@8.00	83.31	2022	11,288	42	90,237.0	264,521.09	6.08	9.8	4510202
18,017,472 0.360)			09/09/202	2 28/08/20	17	- KTIMA KOSTAS LAZARIDIS SA (CR)	1.79	7	1.79 27/06/2023	1.7	1.7 1.79 1.79	1.703 260@1.79	1500@1.81			10,290	5	17,519.10	32,251.27	1.55	1.81	4510101
7,595,160 0.600)			10/09/201	9 18/08/20	10	- KIRIAKOULIS SHIPPING SA (CR)	1	-2.91 Œ	1.03 27/06/2023	1.005	1 1.005 1	1 180@0.974	482@1.03			3,000	8	3,000.4	7,595.16	0.868	1.265	4050101
6,200,000 0.500)			22/06/201	01/11/19	95	- MINERVA KNITWEAR (CR)	0.496	3.33 p	0.48 27/06/2023	0.496	0.442 0.496 0.496	0.476 480@0.470	279@0.496			100	8	47.6	3,075.20	0.414	0.585	4020402
5,939,268 0.620)			10/07/200	3 03/01/20	02	- LANAKAM SA (CR)	0.96	2.13 p	0.94 27/06/2023	0.935	0.9 0.96 0.96	0.925 500@0.920	260@0.960			7,683	25	7,105.8	5,701.70	0.716	1.16	4040102
9,819,370 0.500)			14/08/200	7 09/01/20	04	MATHIOS REFRACTORY SA (CR)	1.07	-2.73 Œ	1.1 27/06/2023	1.11	1.07 1.11 1.07	1.082 1500@1.06	5@1.09			3,899	10	4,217.9	10,506.73	0.565	1.19	5510100
29,250,000 0.360	0.	02 0	.0401 (0.0908 15/06/202	3 25/04/20)19	- MOTODYNAMICS S.A. (CR)	3.22	0.63 p	3.2 27/06/2023	3.24	3.13 3.24 3.22	3.189 750@3.18	20@3.22			11,327	54	36,121.1	94,185.00	2.04	3.77	4040103
32,188,050 1.04				21/07/200	3 20/01/20	00	- MOUZAKIS (CR)	0.71	¬	0.71 27/06/2023			600@0.665	196@0.725						22,853.52	0.65	0.806	5510102
43,200,000 1.00		0	.0824	07/09/202	2 14/06/20	122	- MPLE KEDROS (CR)	2.53	¬	2.53 27/06/2023	2.53	2.52 2.53 2.53	2.529 1000@2.51	150@2.54			4,817	13	12,180.89	109,296.00	2.19	2.53	3510200
6,340,000 0.600	0.1	34	0.17	0.1 09/12/202	2 12/01/20)23	NAKAS MUSIC	2.9	7.41 p	2.7 27/06/2023	2.9	2.9 2.9 2.9	2.9 10@2.66	3000@2.90			1	1	2.9	18,386.00	2.16	2.98	4040103
10,080,000 3.00	1.	42	1.5	1.45 11/05/202	3 27/08/20	01	- TPA SA (CR)	24.2	-0.41 Œ	24.3 27/06/2023	24.3	23.9 24.3 24.2	24.099 73@24.10	64@24.30			601	17	14,483.60	243,936.00	22.7	26.3	5020606
4,971,466 1.46				04/07/200	7 08/10/20	03	- PAIRIS SA (CR)	1.055	2.43 p	1.03 27/06/2023	1.065	1.04 1.085 1.045	1.045 250@1.05	150@1.08			4,445	16	4,646.9	5,244.90	0.83	1.225	5020303
27,098,594 0.540	0.	07	0.05	0.0401 22/05/202	3 14/01/20)21	- PAPOUTSANIS (CR)	2.35	0.86 p	2.33 27/06/2023	2.35	2.28 2.35 2.35	2.316 13@2.29	90@2.35	21.22	2022	2,859	23	6,620.2	63,681.70	2.23	2.51	4520102
7,070,400 0.930	0.10	81 0	.3242	17/06/202	2 06/05/20	116	PETROPOULOS PETROS (CR)	8.38	-0.71 Œ	8.44 27/06/2023	8.4	8.16 8.42 8.38	8.259 300@8.32	2800@8.42			44,220	70	365,227.50	59,249.95	5.9	8.68	5020601
21,912,599 0.300)			0.048 18/05/202	3 23/02/20	07	- REVOIL (CR)	1.525	0.33 p	1.52 27/06/2023	1.535	1.5 1.54 1.525	1.519 150@1.50	160@1.53			1,474	17	2,238.7	33,416.71	1.21	1.6	6010102
13,582,223 1.35				24/06/200	3 02/02/20	116	- SIDMA STEEL (CR)	2.77	¬	2.77 27/06/2023	2.83	2.69 2.88 2.77	2.747 500@2.71	363@2.77			10,221	64	28,081.4	37,622.76	1.85	2.94	5510201
40,693,350 5.00				03/07/200	6 26/05/20	15	- TECHNICAL OLYMPIC SA (CR)	2.49	¬	2.49 27/06/2023	2.53	2.47 2.53 2.49	2.493 199@2.49	8245@2.50			7,381	34	18,401.2	101,326.44	1.76	2.7	4020201
3,048,000 0.300)			06/07/200	7 01/06/20	21	TZIRAKIAN PROFIL (CR)	1.99	-0.50 Œ	2 27/06/2023	2	1.99 2.03 1.99	1.994 250@1.98	9@1.99	34.86	2022	702	9	1,399.6	6,065.52	1.755	2.22	5510201
10,203,575 0.730)			16/07/200	7 18/10/19	199	- FIERATEX SA (CR)	0.444		0.444 27/06/2023	0.41	0.41 0.447 0.444	0.42 150@0.420	523@0.444		2022	21	7	8.8	4,530.39	0.351	0.5	5510102
8,340,750 1.16				25/06/200	9 17/09/20	118	HAIDEMENOS SA (CR)	0.54	4.85 p	0.515 27/06/2023	0.52	0.52 0.54 0.54	0.534 820@0.520	280@0.540		2022	70	3	37.4	4,504.01	0.452	0.6	5020503
Main Market -	- Low	/ Lic	quidit	y Class																			
11,869,224 0.540	0.0	87	0.136	04/07/202	2 30/08/20	119	- FLEXOPACK SA (CR)	8.7	0.58 p	8.65 27/06/2023	8.65	8.5 8.7 8.7	8.67 8@8.50	36@8.70			219	4	1,898.6	103,262.25	7.45	9.45	5020303
10.500.000 4.00	0.	37	0.29	0.3 16/05/202	3 02/08/20)16	- INTERCONTINENTAL (CR)	6.15	-5.38 (F	6.5 27/06/2023	6 15	6.15 6.15 6.15	6.15 326@6.15	1000@6.35	11.73	2022	145	2	891.7	64,575.00	6.15	6.85	3510200

Hellenic Exchanges – Athens Stock Exchange S.A. Market Analysis & Communication Unit Section 2, 3/5

Year: 144 Trading Day No: 120

Wednesday, 28 June, 2023

Section 2: Analytic F	gures	of Shar	es Transaction:	S																wean	esday,	28 Jur	ne, 2023
Number of Outstanding Securities Nominal Value		ridends [1] 2021 2	Date of Las 2022 Dividend [2]	t Coupon Right	Note	Shares	Closing price	% change	Previous closing price/date	Open price	Price Price Last min max price		Last Bid [7]	Last Ask [7]	P/E after ta	_x Year	Volume Trac	des Trans Va		Company Mkt /alue (thou. €)		ow Yea high	r Sector[h 4]
57,434,884 1.31			05/06/2008	12/06/2009		REDS S.A. (CR)	2.4	4.35 p	2.3 27/06/2023	2.39	2.39 2.4 2.4	4	2.399 270@2.35	3424@2.40			600	3	1,439.10	137,843.72	2.26	3	35101010
152,360,643 0.500	0.01	0.02	0.03 23/06/2023	10/06/2020		TRASTOR REAL EST. INV. CO.(CR)	1.02	-7.27 Œ	1.1 27/06/2023	1.02	1.02 1.02 1.02	2	1.02 10000@1.03	611@1.10			1,023	1	1,043.46	155,407.86	0.965	1.14	35102000
15,300,000 0.300			30/07/2009	13/12/1999		ATTICA PUBLICATIONS SA (CR)	0.316	¬	0.316 27/06/2023	0.3	0.3 0.3 0.3	.3	0.3 462@0.296	538@0.316			40	1	12.00	4,834.80	0.236	0.39	40301030
15,000,000 0.300			06/07/2007	18/07/2000		DAIOS PLASTICS SA (CR)	3.22	¬	3.22 27/06/2023				117@3.20	89@3.54						48,300.00	2.92	3.54	50203015
3,307,500 0.210			11/08/2010	30/11/2022		ELVE SA (CR)	4.78	7	4.78 27/06/2023				50@4.72	5@4.90	18.84	2022				15,809.85	4.54	5.2	40204020
2,760,000 11.83	9.4	11	11.8 14/06/2023	16/07/1990		KARELIA (CR)	336	7	336 27/06/2023				5@336.00	10@350.00						927,360.00	288	356	45103010
6,700,000 0.800	0.179	0.047	24/08/2022	29/05/2014		MILLS KEPENOS (CR)	2.32	7	2.32 27/06/2023				700@2.18	341@2.40	17.14	2022				15,544.00	1.93	2.54	45102020
21,364,000 1.12			29/07/2019	08/03/2023		LAMPSA HOTEL SA (CR)	24.8	7	24.8 27/06/2023				100@24.20	100@25.40						529,827.20	20.6	25.2	40501025
8,321,682 0.670			17/08/2007	23/11/1999		N. LEVENTERIS (CR)	0.282	7	0.282 27/06/2023	0.254	0.254 0.262 0.262	2	0.26 1088@0.262	500@0.278		2022	1,202	3	312.43	3,016.48	0.22	0.364	55102010
2,160,524 0.670			03/12/2018	23/11/1999		N. LEVENTERIS (PR)	0.31	¬	0.31 27/06/2023					1500@0.328		2022				3,016.48	0.218	0.342	55102010
27,379,200 0.980			03/07/2020	29/08/2022		CRETE PLASTICS SA (CR)	16.3	¬	16.3 27/06/2023	16.2	16.2 16.2 16.2	.2	16.2 197@16.20	460@16.70			48	2	777.60	446,280.96	14.7	17.9	50203015
255,494,534 2.71	0.352	0.279	0.255 16/06/2023	30/09/2021		PRODEA (CR)	7.65	¬	7.65 27/06/2023	7.35	7.35 7.4 7.35	5	7.364 300@7.40	70@7.95			254	5	1,870.40	1,954,533.19	7.1	8.6	35102000
4,181,450 0.500			21/08/2000	05/03/2002		FLOUR MILLS SARANTOPOULOS SA	1.11	7	1.11 27/06/2023	1.1	1.1 1.11 1.1	1	1.103	910@1.11			300	2	330.90	4,641.41	0.875	1.5	45102020
Exchange Trad	od Ei	ınde (ETEc\																				
906,928	eu ru) <i>ح</i> ىدىد	 	15/06/2016		ALPHA ETF FTSE Athex Large Cap	30.76	1.02 p	30.45 27/06/2023	30.62	30.62 30.76 30.76	6 3	0.758 720@30.62	59@33.00			3,858	4	118,663.32		22.5	33.8	12003
Surveillance																							
356,314,416 0.060			07/07/2010	21/09/2017	5160	FRIGOGLASS SA (CR)	0.061	7	0.061 27/06/2023	0.061	0.061 0.061 0.06	.1	0.06178000@0.059	44474@0.060			71,260	12	4,346.86	21,735.18	0.05	0 158	50204000
65,326,268 0.530						SATO SA (CR)	0.0375		0.0375 27/06/2023			_	14000@0.034	5000@0.041						2,449.74			40202015
13,191,620 0.620						YALCO - CONSTANTINOU (CR)	0.16		0.16 27/06/2023				2500@0.144	499@0.175						2,110.66	0.12		40202020
13,000,000 1.00						AKRITAS SA (CR)	0.46	7	0.46 27/06/2023	0.454	0.454 0.456 0.456	6	0.456 40@0.460	1500@0.505			50	2	22.78	5,980.00	0.45	0.67	50101035
221,519,681 0.300						ANEK LINES SA (CR)	0.27	1.50 p	0.266 27/06/2023	0.266	0.266 0.27 0.2	7	0.2716600@0.262	2100@0.276			98,364	34	26,525.40	60,723.70	0.177	0.27	40501015
312,163 0.300			02/07/2008	28/02/2011	4959	ANEK LINES SA (PR, issue '90)	0.072	•	0.072 27/06/2023	0.079	0.079 0.079 0.079	9	0.07919930@0.079				105	1	8.30	60,723.70	0.072	0.086	40501015
2,969,713 0.300			02/07/2008	28/02/2011	4958	ANEK LINES SA (PR, issue '96)	0.3	7	0.3 27/06/2023					1179@0.300						60,723.70	0.173	0.38	40501015
17,579,754 4.16						BIOTER SA (CR)	0.21	¬					3000@0.190	3000@0.230						3,691.75			50101010
54,654,600 0.050			01/07/1998	30/12/2022	5275	VIS SA (CR)	0.28	6.87 p	0.262 27/06/2023	0.28	0.28 0.28 0.28	18	0.28 2000@0.272	5896@0.280		2022	12,428	15	3,479.84	15,303.29	0.136	0.378	50203030
51,754,364 0.300						SELECTED TEXT. IND. ASSOC (CR)	0.141	•	0.142 27/06/2023	0.151	0.14 0.151 0.14	4	0.141 3020@0.140	5000@0.145			6,530	6	919.70	7,297.37	0.11		55101020
371,337,000 0.300			30/05/2013	01/07/2022		INTRALOT (CR)	0.595	7	0.595 27/06/2023	0.6	0.595 0.6 0.595	5	0.599 778@0.595	27118@0.600			98,198	46	58,790.36	220,945.52	0.565	0.765	40501020
15,842,391 1.51			15/07/2009	12/05/2000	5141	BITROS HOLDING SA (CR)	0.42	-8.70 Œ	0.46 27/06/2023	0.494	0.42 0.494 0.42	.2	0.431 100@0.414	2581@0.460			7,152	14	3,085.24	6,653.80	0.408	0.82	55102010
24,319,250 0.300			09/07/2002	04/07/2007	5165	PROODEFTIKH SA (CR)	0.496	7	0.496 27/06/2023	0.5	0.5 0.5 0.5	.5	0.5 400@0.450	5930@0.500			530	5	265.00	12,062.35	0.4	0.6	50101010
28,438,268 0.070						SPIROY AGRICULTURE SA (CR)	0.158		0.158 27/06/2023	0.151			0.151 1601@0.152	2178@0.173			900	3	135.90	4,493.25	0.144	0.23	45102010
1,011,000 1.00			01/07/2004	11/12/2012	5193	TRIA ALFA SA (CR)	11.5	7	11.5 27/06/2023					80@12.00	88.08	2022				11,626.50	7.6	16.9	55101020
Suspension Sta	atus																						
66,948,210 0.300			22/09/2015	22/09/2015	5179	FOLLI FOLLIE (CR)	4.8		4.8 24/05/2018											321,351.41	4.8	4.8	40401030
12,417,000 0.310						MLS MULTIMEDIA SA (CR)	0.57	7	0.57 12/05/2020											7,077.69	0.57	0.57	10101015
6,330,002 0.300						VARVARESSOS (CR)	0.24	7	0.24 02/05/2023											1,519.20		0.25	55101020
3,961,300 1.28						DUROS SA (CR)	0.25	7	0.25 24/04/2023											990.33	0.2	0.3	40204020
7,085,888 1.59						ELVIEMEK (CR)	2.6	7	2.6 30/09/2019											18,423.31	2.6	2.6	35101010
.,, 1107					0	(7	2.0													,			

Hellenic Exchanges – Athens Stock Exchange S.A. Market Analysis & Communication Unit Section 2, 4/5

Daily Official List Year: 144 Trading Day No: 120 Section 2: Analytic Figures of Shares Transactions Wednesday, 28 June, 2023

Number of Outstanding Securities Nominal Dividends [1] Date of Last Coupon Value 2020 2021 2022 Dividend [2] Right Note ShareS	Closing % cha		Open Price Price Last Avg price min max price price	Last Ask [7]	P/E after tax Year Volume	Trades Transactions Value[8]	Company Mkt Year lov Value (thou. €)	w Year Sector[high 4]
7,125,216 0.650 01/07/2005 14/12/1999 4955 KRE.KA SA (CR)	0.28	¬ 0.28 06/04/2023		 			1,995.06 0.17	0.43 45102010
7,734,375 1.00 09/07/2007 07/01/2011 5277 LIVANIS SA (CR)	0.125	¬ 0.125 28/04/2023		 			966.80 0.12	0.18 40301030

Daily Official ListYear: 144 Trading Day No: 120Section 2: Shares' NotesWednesday, 28 June, 2023

Shares' Notes

Code Note text

- () Adjusted dividends.
 - Last adjusted closing price.
- [1] Net dividends.
- [2] The "Date of Last Coupon" for New listings refers to the date company's stocks started to trade in Athex
- [3] The Company Market Value is referred to the number of outstanding shares
- [4] Sectors codification can be found in Appendix A
- [5] The Market Value refers to the total number of shares listed (including their several classes) in the exchange by the company.
- [6] P/E greater than 100
- [7] Last view of the Order Book before the end of the trading session
- [8] All Blocks Methods' Transactions Value are included.
- 4750 Transfer to the Under Surveillance Category from 8/4/2011.
- 4955 Transfer to the Surveillance Category as from 5/4/2013.
- 4957 Transfer to the Surveillance Category as from 5/4/2013.
- 4958 Transfer to the Surveillance Category as from 5/4/2013.
- 4959 Transfer to the Surveillance Category as from 5/4/2013.
- 5093 Transfer to the Surveillance Category as of 8/4/2015.
- 5141 Transfer to the Surveillance Category as of 10/05/2017.
- 5160 Transfer to the Surveillance Category as of 15/04/2016.
- 5165 Transfer to the Surveillance Category as of 15/02/2018.
- 5179 Suspension of trading as of 25/05/2018.
- 5193 Transfer to the Surveillance Category as of 25/10/2018.
- 5197 Transfer to the Surveillance Category as of 07/11/2018.
- 5216 Suspension of trading as of 01/10/2019.
- 5232 Transfer to the Under Surveillance Category from 08/04/2011.
- 5233 Suspension of trading as of 13/05/2020.
- 5248 Transfer to the Surveillance Category as of 06/09/20116.
- 5253 Transfer to the Surveillance Category as of 14/5/2021.
- 5275 Transfer to the Surveillance Category as of 09/07/2020.
- 5277 Suspension of trading as of 02/05/2023.
- 5278 Suspension of trading as of 03/05/2023.

Securities Blocks Details

Securities	Block Volume	Price	Block Trade Value	Time of approval	Note
EPSILON NET (CR)	39,757	7.95	316,068.15	10:34:49	20
NATIONAL BANK (CR)	100,000	5.78	578,000.00	10:58:12	20
ALPHA SERVICES HOLD (CR)	500,000	1.49	746,750.00	11:01:08	20
HELLENIC EXCHANGES-A.S.E. (CR)	100,000	4.95	495,000.00	11:06:37	20
ALPHA SERVICES HOLD (CR)	500,000	1.49	745,250.00	11:37:37	20
EUROBANK HOLDINGS (CR)	1,909,713	1.43	2,739,483.30	12:01:18	20
ALPHA SERVICES HOLD (CR)	220,520	1.49	328,685.06	12:01:25	20
EUROBANK HOLDINGS (CR)	500,000	1.44	720,000.00	12:04:23	20
EUROBANK HOLDINGS (CR)	1,150,000	1.44	1,658,875.00	12:23:15	20
PIRAEUS FINANCIAL HOLD (CR)	100,000	2.78	278,400.00	12:40:08	20
EUROBANK HOLDINGS (CR)	450,000	1.44	649,125.00	12:40:52	20
TERNA ENERGY (CR)	11,908	20.26	241,256.08	12:48:04	20
EUROBANK HOLDINGS (CR)	615,000	1.44	887,137.50	13:08:32	20
EUROBANK HOLDINGS (CR)	300,000	1.45	435,000.00	13:17:46	20
EUROBANK HOLDINGS (CR)	500,000	1.45	725,000.00	13:19:07	20
HELLENIC EXCHANGES-A.S.E. (CR)	40,000	4.95	198,000.00	13:50:02	20
OTE (CR)	20,000	15.31	306,200.00	13:58:06	20
HELLENIQ ENERGY (CR)	30,000	7.80	234,000.00	14:15:44	20
EUROBANK HOLDINGS (CR)	1,000,000	1.45	1,449,000.00	14:33:39	20
NATIONAL BANK (CR)	312,444	5.82	1,819,673.86	15:30:31	20
EUROBANK HOLDINGS (CR)	1,000,000	1.44	1,443,500.00	15:45:00	20
JUMBO SA (CR)	10,000	23.90	239,000.00	15:45:14	20
PIRAEUS FINANCIAL HOLD (CR)	100,000	2.83	282,600.00	15:55:55	20
PIRAEUS FINANCIAL HOLD (CR)	100,000	2.82	282,000.00	16:10:28	20
JUMBO SA (CR)	48,000	23.96	1,150,080.00	16:11:21	20
EUROBANK HOLDINGS (CR)	320,000	1.45	463,360.00	16:24:55	20
EUROBANK HOLDINGS (CR)	5,500,000	1.45	7,975,000.00	17:00:36	20
ALPHA SERVICES HOLD (CR)	205,000	1.47	301,350.00	17:12:54	20
PIRAEUS FINANCIAL HOLD (CR)	172,005	2.81	483,334.05	17:12:56	20

Blocks Notes

^{9 -} Method 6-1 / Special Fees

^{10 -} Method 6-1 / Special Fees, SDS

^{14 -} Method 6-3 / Settlement, Incomplete Buy and Sell

^{18 -} Method 6-2 / SPOT 1

^{19 -} Method 6-2 / SPOT 2

^{20 -} Method 6-1 and Method 6-1 Same Day Settlement

^{21 -} Other Pre-agreed

Daily Official ListYear: 144 Trading Day No: 120Section 3: Figures of Securities TransactionsWednesday, 28 June, 2023

Shares Rights Details

Closing price Trading until Price Price Last Bid Last Ask Transactions Occured Exercise Exercise Trades Rights Volume date from until min Value max

No Rights Transactions.

Daily Official ListYear: 144 Trading Day No: 120Section 3: Figures of Securities TransactionsWednesday, 28 June, 2023

Forced Sales Details

Securities	Category of Security	Transactions Volume	Number of Trades	Transactions Value	Note
ATTICA BANK S.A. (CR)	Stocks	44	3	558.80	3
MIG (CR)	Stocks	3,349	12	13,412.76	3

Forced Sales Notes

- 1 Compulsory Public Forced Sales
- 2 Forced Sales of Fixed Registered Shares
- 3 Forced Sales of Remaining Fractional Shares

Daily Official List	Year: 144 Trading Day No: 120
Section 3: Figures of Securities Transactions	Wednesday, 28 June, 2023
Exchange Traded Funds (ETFs) Characteristics	

Exchange Traded Funds (ETFs) Cl	haracteristics									
	Transactions Date (T)	Creation / Redemption	Units (T-1)	New Units (T-1)	Redemption Units (T-1)	Units (T) [1]	Fund Assets [2]	Net Unit Price	Dividend per Unit	Dividend Date
ALPHA ETF FTSE Athex Large Cap	28/06/2023	5,000	906,928			906,928	27,550,530.00	30.3779	0.52	01/07/2022

ETFs Notes

^{[1] -} Units (T) = Units (T-1) + New Units (T-1) - Redemption Units (T-1)

^{[2] -} The Creation / Redemption Units of T-1 are included.

Year: 144 Trading Day No: 120

Non Convertible Corporate Bonds - Regulated Market

lum Listed Bonds	Nominal price	Issue price	Today's Rate	Exp. Date	Duration (years)	Note		Coupon Preffered	Tradir Unit	⁹ Corporate Bonds	Accrued Yie Int.	eld.T.Mat	Price min	Price max	Closing price	Previous closii price/date	ng Volume	Transactions Value	Last order Price Buy / Sel	I Date	ear min	Year max
300,000	1,000.00	1,000.00	2.30	14/12/2028	7		4		1	GEK TERNA S.A. (Non Convertible)	1.0222	4.6930	88.6640	88.9000	88.7314	88.6640 27/06	2023 7,000	6,218.36	88.7000 B	28/06/2023	82.1339	90.2000
320,000	1,000.00	1,000.00	3.40	21/07/2027	7		6		1	LAMDA DEVELOPMENT S.A. (Non Convertible)	14.9222	4.7050	93.0010	93.8500	93.8500	93.8500 27/06	2023 82,000	78,043.64	93.2100 B	28/06/2023	91.4001	95.5000
200,000	1,000.00	1,000.00	2.10	27/10/2027	7		6		1	O.P.A.P. S.A. (Non Convertible)	3.7333	3.9810	92.1039	92.6000	92.1200	92.2390 27/06	2023 196,000	181,803.35	92.1200 B	28/06/2023	91.3710	95.4000
200,000	1,000.00	1,000.00	1.90	23/03/2028	7		5		1	MOTOR OIL CORINTH REFINERIES SA (Non Convertible)	5.2250	3.6750	91.6000	92.1000	92.0941	91.5840 27/06	2023 306,000	283,406.85	91.6000 B	28/06/2023	87.5500	92.6000
100,000	1,000.00	1,000.00	2.70	25/05/2026	5		5		1	COSTAMARE PARTICIPATIONS PLC (Non Convertible)	2.7000	4.1960	95.4000	95.8500	95.4409	95.4000 27/06	2023 33,000	31,584.60	95.5000 B	28/06/2023	92.1400	97.0000
300,000	1,000.00	1,000.00	2.30	20/07/2028	7		4		1	PRODEA REIC S.A.(Non Convertible)	10.2861	5.6070	85.8000	85.9000	85.8029	85.9000 27/06	2023 210,000	182,346.08	85.6000 B	28/06/2023	82.0100	86.0000
150,000	1,000.00	1,000.00	2.65	22/10/2026	5		4		1	CPLP SHIPPING HOLDINGS PLC (Non Convertible)	4.9319	4.1960	94.8799	94.8799	94.8799	94.0000 27/06	2023 1,000	953.73	94.0000 B	28/06/2023	92.5500	96.0000
500,000	1,000.00	1,000.00	2.75	03/07/2027	7		6		1	GEK TERNA S.A. (Non Convertible)	13.5972	4.4540	92.5500	92.9000	92.8462	92.5250 27/06	2023 258,000	242,718.07	92.7000 B	28/06/2023	86.8000	93.800
120,000	1,000.00	1,000.00	2.65	06/12/2028	7		4		1	NOVAL PROPERTY REIC (Non Convertible)	1.7667	5.1460	88.2500	88.6000	88.3405	88.1140 27/06	2023 131,000	115,957.43	88.0100 B	28/06/2023	84.3700	90.8700
120,000	1,000.00	1,000.00	3.95	04/04/2025	7		11		1	GEK TERNA S.A. (Non Convertible)	9.5458	3.5100				99.5000 27/06	2023		98.7500 B	28/06/2023	97.5523	100.500
100,000	1,000.00	1,000.00	2.95	11/02/2027	5		3		1	SAFE BULKERS PARTICIPATIONS PLC (Non Convertible)	11.2264	4.9120	93.2600	93.2600	93.2600	92.2890 27/06	2023 1,000	943.83	92.3000 B	28/06/2023	89.9269	97.0000
230,000	1,000.00	1,000.00	4.70	12/07/2029	7		2		1	LAMDA DEVELOPMENT S.A. (Non convertible)	22.0639	4.4940	99.0941	100.0999	99.9995	100.0000 27/06	2023 50,000	51,027.28	98.6500 B	28/06/2023	94.9889	101.000
100,000	1,000.00	1,000.00	4.40	26/07/2029	7		2		1	CPLP SHIPPING HOLDINGS PLC (Non Convertible)	18.9444	4.4440	98.9000	98.9000	98.9000	98.8560 27/06	2023 1,000	1,007.94	98.7000 B	28/06/2023	97.2369	100.800
200,000	1,000.00	1,000.00	3.60	12/03/2026	7		9		1	AEGEAN AIRLINES S.A. (Non Convertible)	10.9000	3.7720				98.1000 26/06	2023		98.0000 B	28/06/2023	95.6301	98.9000
150,000	1,000.00	1,000.00	2.60	22/10/2026	7		8		1	TERNA ENERGY FINANCE S.A. (Non Convertible)	4.8389	4.3240	93.0000	93.7000	93.6999	93.5000 27/06	2023 34,000	31,812.52	93.3000 B	28/06/2023	92.5000	95.7400
100,000	1,000.00	1,000.00	2.80	25/01/2027	5		3		1	PREMIA S.A. (Non Convertible)	12.1333	5.2950	91.7000	92.0000	91.7500	91.7500 27/06	2023 6,000	5,577.80	91.7000 B	28/06/2023	87.6862	95.9899
175,000	1,000.00	1,000.00	3.40	26/07/2024	5		8		1	ATTICA HOLDINGS S.A. (Non Convertible)	14.6389	4.4720	98.2000	98.5000	98.2500	98.6800 27/06	2023 135,000	134,765.96	98.2001 B	28/06/2023	96.6179	98.9000
250,000	1,000.00	1,000.00	2.45	16/11/2028	7		4		1	ELVALHALCOR S.A. (Non Convertible)	3.0625	4.8620	88.7000	89.0000	88.7419	88.3800 27/06	2023 124,000	110,419.71	87.8000 B	28/06/2023	85.6375	91.0000

Corporate Bonds Notes

Transactions Volume = (Pieces) * (Nominal Price). Transactions Value = (Pieces) * (Nominal Price) * (price %) + (Accrued interest).

The price of a Bond is stated as a percentage (%) of Bond's Nominal Price.

Nominal Price in Euros (€), except if it is noted differently.

Hellenic Exchanges – Athens Stock Exchange S.A. Market Analysis & Communication Unit

Year: 144 Trading Day No: 120 Wednesday, 28 June, 2023

Government Bonds

Number Listed Bonds	Nominal price	Today's Rate	Accrued Interest Calc	Exp. Date [1]	Duration (years)	Note	Coupons Date	Curr. coupon value	Trading Unit	Government Bonds	Price min	Pri m	Closing price	Previous price/		Volume	Transactions Value		Last orde Buy / Sell	
4,500,000	1,000.00	1.88	Actual/Actual	04/02/2035	15		04/02	1.88	1	GGB-FXD-040235-15Y-1.875-1.000										
2,500,000	1,000.00	3.45	Actual/Actual	02/04/2024	5		02/04	3.45	1	GGB-FXD-020424-05Y-3.450-1.000										
6,000,000	1,000.00	0.75	Actual/Actual	18/06/2031	10		18/06	0.75	1	GGB-FXD-180631-10Y-0.750-1.000										
2,500,000	1,000.00	3.88	Actual/Actual	15/06/2028	5		15/06	3.88	1	GGB-FXD-150628-05Y-3.875-1.000	***									
5,962,747,327	1.00	3.75	Actual/Actual	30/01/2028	10		/02 - 01/02 - 31/	3.75	1	GGB-FXD-300128-10Y-3.750-1.00				85.4610 1	3/07/2018			1.0000	В	28/11/2018
7,067,309,386	1.00	3.90	Actual/Actual	30/01/2033	15		/02 - 01/02 - 31/	3.90	1	GGB-FXD-300133-15Y-3.900-1.00	***			78.6730 1	3/07/2018			1.0000	В	28/11/2018
5,622,848,349	1.00	4.00	Actual/Actual	30/01/2037	19		/02 - 01/02 - 31/	4.00	1	GGB-FXD-300137-19Y-4.000-1.00				77.0370 1	3/07/2018			1.0000	В	28/11/2018
5,476,770,669	1.00	4.20	Actual/Actual	30/01/2042	24		/02 - 01/02 - 31/	4.20	1	GGB-FXD-300142-24Y-4.200-1.00	***			77.7640 1	3/07/2018			1.0000	В	28/11/2018
48,794,718	1.00	4.30	Actual/Actual	24/02/2024	12		24/02	4.30	1	GGB-FXD-240224-12Y-2.000-1.00				10.0000 2	2/06/2015					
40,248,141	1.00	4.30	Actual/Actual	24/02/2025	13		24/02	4.30	1	GGB-FXD-240225-13Y-2.000-1.00	***			10.0000 2	2/06/2015					
59,586,043	1.00	4.30	Actual/Actual	24/02/2026	14		24/02	4.30	1	GGB-FXD-240226-14Y-2.000-1.00				10.0000 2	2/06/2015					
41,118,344	1.00	4.30	Actual/Actual	24/02/2027	15		24/02	4.30	1	GGB-FXD-240227-15Y-2.000-1.00				10.0000 2	2/06/2015					
45,137,734	1.00	4.30	Actual/Actual	24/02/2028	16		24/02	4.30	1	GGB-FXD-240228-16Y-2.000-1.00				10.0000 2	2/06/2015					
61,768,888	1.00	4.30	Actual/Actual	24/02/2029	17		24/02	4.30	1	GGB-FXD-240229-17Y-2.000-1.00				10.0000 2	2/06/2015					
54,567,744	1.00	4.30	Actual/Actual	24/02/2030	18		24/02	4.30	1	GGB-FXD-240230-18Y-2.000-1.00				10.0000 2	2/06/2015					
37,541,515	1.00	4.30	Actual/Actual	24/02/2031	19		24/02	4.30	1	GGB-FXD-240231-19Y-2.000-1.00				10.0000 2	2/06/2015					
37,558,317	1.00	4.30	Actual/Actual	24/02/2032	20		24/02	4.30	1	GGB-FXD-240232-20Y-2.000-1.00				10.0000 2	2/06/2015					
37,473,732	1.00	4.30	Actual/Actual	24/02/2033	21		24/02	4.30	1	GGB-FXD-240233-21Y-2.000-1.00				10.0000 2	2/06/2015					
33,888,293	1.00	4.30	Actual/Actual	24/02/2034	22		24/02	4.30	1	GGB-FXD-240234-22Y-2.000-1.00				10.0000 2	2/06/2015					
35,177,800	1.00	4.30	Actual/Actual	24/02/2035	23		24/02	4.30	1	GGB-FXD-240235-23Y-2.000-1.00				10.0000 2	2/06/2015					
35,547,268	1.00	4.30	Actual/Actual	24/02/2036	24		24/02	4.30	1	GGB-FXD-240236-24Y-2.000-1.00				10.0000 2	2/06/2015					
40,246,306	1.00	4.30	Actual/Actual	24/02/2037	25		24/02	4.30	1	GGB-FXD-240237-25Y-2.000-1.00				10.0000 2	2/06/2015					
37,643,952	1.00	4.30	Actual/Actual	24/02/2038	26		24/02	4.30	1	GGB-FXD-240238-26Y-2.000-1.00				10.0000 2	2/06/2015					
36,977,100	1.00	4.30	Actual/Actual	24/02/2039	27		24/02	4.30	1	GGB-FXD-240239-27Y-2.000-1.00				10.0000 2	2/06/2015					
41,615,000	1.00	4.30	Actual/Actual	24/02/2040	28		24/02	4.30	1	GGB-FXD-240240-28Y-2.000-1.00				10.0000 2	2/06/2015					
42,227,208	1.00	4.30	Actual/Actual	24/02/2041	29		24/02	4.30	1	GGB-FXD-240241-29Y-2.000-1.00				10.0000 2	2/06/2015					
68,288,487	1.00	4.30	Actual/Actual	24/02/2042	30		24/02	4.30	1	GGB-FXD-240242-30Y-2.000-1.00				10.0000 2	2/06/2015					
4,000,000	1,000.00	3.88	Actual/Actual	12/03/2029	10		12/03	3.88	1	GGB-FXD-120329-10Y-3.875-1.000								100.0000	В	15/10/2019
4,500,000	1,000.00	0.00	Actual/Actual	12/02/2026	5		12/02	0.00	1	GGB-FXD-120226-05Y-0.000-1.000	***									
3,000,000	1,000.00	3.38	Actual/Actual	15/02/2025	7		15/02	3.38	1	GGB-FXD-150225-07Y-3.375-1.000										
964,000	1,000.00	3.25	Actual/Actual	20/03/2025	6		20/03	3.25	1	GGB-FXD-200325-06Y-3.250-1.000										
2,100,000	1,000.00	3.55	Actual/Actual	20/03/2026	7		20/03	3.55	1	GGB-FXD-200326-07Y-3.550-1.000										
40,000	1,000.00	2.18 FLR	Actual/360	16/09/2023	1		16/03 - 16/09		1	GGB-FLT-160923-01Y-2.178-1.000										
5,500,000	1,000.00	1.50	Actual/Actual	18/06/2030	10		18/06	1.50	1	GGB-FXD-180630-10Y-1.500-1.000										
5,364,250	1,000.00	3.25	Actual/Actual	20/03/2050	30		20/03	3.25	1	GGB-FXD-200350-30Y-3.250-1.000										

Government Bonds Notes

Transactions Volume = (Pieces) * (Nominal Price). Transactions Value = (Pieces) * (Nominal Price) * (price %) + (Accrued interest).

The Value of current coupon for the issues with NV 0.01 euro refers to NV 100 euros

FLR: Floating Interest Rate.

[1] - The Expiration Date of the interest bearing period and the Date for coupon payment.

Hellenic Exchanges – Athens Stock Exchange S.A. Market Analysis & Communication Unit

Section 5, 1/2

Daily Official List

Section 5: Bonds traded in Fixed Income Assets Market

Wednesday, 28 June, 2023

Year: 144 Trading Day No: 120

Government Bonds

umber ed Bonds	Nominal price	Today's Rate	Accrued Interest Calc	Exp. Date [1]	Duration (years)	Note	Coupons Date	Curr. coupon value	Tradin Unit	Government Bor	5	Price min	Price max	Closing price	s closing e/date	Volume	Transactions Value	Price	Last orde Buy / Sell	
 3,924,361	1,000.00	2.00	Actual/Actual	22/04/2027	7		22/04	2.00	1	GGB-FXD-220427-07Y-2.000	00				 			99.9000	В	22/04/2020
2,500,000	1,000.00	1.88	Actual/Actual	23/07/2026	7		23/07	1.88	1	GGB-FXD-230726-07Y-1.875	00				 					
4,050,000	1,000.00	4.25	Actual/Actual	15/06/2033	10		15/06	4.25	1	GGB-FXD-150633-10Y-4.250	00				 					
3,500,000	1,000.00	1.88	Actual/Actual	24/01/2052	30		24/01	1.88	1	GGB-FXD-240152-30Y-1.875	00				 					
3,700,000	1,000.00	1.75	Actual/Actual	18/06/2032	10		18/06	1.75	1	GGB-FXD-180632-10Y-1.750	00				 					
2,200,000	1,000.00	1.13 FLR	Actual/360	15/12/2027	5		- 15/12 - 15/03		1	GGB-FLT-151227-05Y-1.130	00				 ***			102.1600	В	30/12/2022

Government Bonds Notes

Transactions Volume = (Pieces) * (Nominal Price). Transactions Value = (Pieces) * (Nominal Price) * (price %) + (Accrued interest).

The Value of current coupon for the issues with NV 0.01 euro refers to NV 100 euros

FLR: Floating Interest Rate.

[1] - The Expiration Date of the interest bearing period and the Date for coupon payment.

Hellenic Exchanges – Athens Stock Exchange S.A.

Section 5, 2/2

Market Analysis & Communication Unit

Daily Official List Year: 144 Trading Day No: 120

Section 5: Bonds traded in Fixed Income Assets Market

Wednesday, 28 June, 2023

Treasury Bills & Zero Coupon Government Bonds

				13-W	leek Maturi	ty							26-W	/eek Maturi	ty							52-W	eek Maturit/	у			
Issue Date	Exp. Date	Initial Rate	Num Listed Bonds	Nominal price	Issue price	Last T Price	rade Date	Volume Traded	Note	Exp. Date	Initial Rate	Num Listed Bonds	Nominal price	Issue price	Last 7 Price	Frade Date	Volume Traded	Note	Exp. Date	Initial Rate	Num Listed Bonds	Nominal price	Issue price	Last T Price	rade Date	Volume Traded	Note
09/09/2022																			08/09/2023	1.97	1,000,000	1,000.00	980.47				
09/12/2022																			08/12/2023	2.73	600,000	1,000.00	973.10				
10/03/2023																			08/03/2024	3.75	1,000,000	1,000.00	963.46				
09/06/2023																			07/06/2024	3.84	1,600,000	1,000.00	962.60				

Daily Official List

Year: 144 Trading Day No: 120

Section 5: Government Bonds Traded with the Open Outcry Method

Wednesday, 28 June, 2023

Bonds in Circulation	Currency / Min nominal traded Value	Coupons Payment Date	Current Coupor Value	Note	Coupon	Trading Unit	Issue Date	Duration (years)	Today's Interest	A.I.C in days Bonds	Last price of previous days	Last Outco Price Bo		euro) Date	Trades in Pieces		Life Max
Corporate	Bonds in Foreig	n Currenc	y and Euro)													
103,746	GBP / 10	01/12	0.25		64	1	01/12/1930	98	2.5	360 National Mortgage Bank	2.27 05/02/1996	2.27	S 05	5/02/1996		2.27	2.27
0	GBP / 10	01/12	0.25		66	1	01/12/1928	100	2.5	360 National Mortgage Bank							

Government Bonds Notes

A.I.C: Accrued Interest Calculation base.

FLR: Floating Interest Rate.

 $\label{thm:continuity:equation:continuity:equation:continuity:equation: The minimum tradeable Nominal Value for all Demeterialised Government Titles is 100 Euros.$

(μτφρ-0)

Athex & ATHEXClear Members List

Member Name				Stock Market		Derivat	ves Market	ATHE	XClear Memb
Address	Phone	Fax	Market	Remote	Market	Proprietary	Market	General	Direct
	THORE	Tux	Member	Member	Maker	Торпсыту	Maker	Clearing	Clearing
A. SARRIS SECURITIES S.A.	21022/7700		а						
S, ΔΡΑΓΑΤΣΑΝΙΟΥ 6 ATHINA	2103367700								
AEONIC SECURITIES C.I.F. P.L.C. AAÏOY 6, FP. 301B, ANNA COURT	35725337600		а						
ALPHA BANK S.A.	33723337000							а	
ΣΤΑΔΙΟΥ 40 ΑΤΗΙΝΑ	2103260000								
ALPHA FINANCE INVESTMENT SERVICES SINGLE MEMBER SA	210020000		а		а	а	а		а
5, ΠΑΝΕΠΙΣΤΗΜΙΟΥ 45 ATHINA	2103677400								
ARGUS STOCKBROKERS LTD			а	а		а			
25 , 25 ΛΕΩΦΟΡΟΣ ΔΗΜΟΣΘΕΝΗ ΣΕΒΕΡΗ	0035722717000								
ATLANTIC SECURITIES LTD			а	а					
7, ΠΡΟΔΡΟΜΟΥ 37	0035722445400								
XON SECURITIES S.A.			а			а			
8, ΣΤΑΔΙΟΥ 48 ΑΤΗΙΝΑ	2103363800								
BETA SECURITIES S.A.			а		а	а			а
9 , Λ.ΑΛΕΞΑΝΔΡΑΣ 29 ΑΤΗΙΝΑ	2106478930								
INP PARIBAS S.A.								а	
ΛΑΜΨΑΚΟΥ 2 ATHINA	2107468525								
OFA SECURITIES EUROPE SA			а	а					
112 AVENUE KL?BER 75116	+33 153655555								
APITAL SECURITIES S.A.			а			а			
8, ΜΗΤΡΟΠΟΛΕΩΣ 58 ΑΤΗΙΝΑ	2103369700								
CITIGROUP GLOBAL MARKETS EUROPE AG			а	а					
6, REUTERWEG 16	+49 691366-0								
CITIGROUP GLOBAL MARKETS LIMITED			а						
, 33 CANADA SQUARE -CANARY WHARF	+44 02079864000								
CREDIT SUISSE BANK (EUROPE), S.A.			а	а					
CALLE AYALA 42, 3A PLANTA-B MADRID	+34917916000								
CREDIT SUISSE SECURITIES (EUROPE) LIMITED			а						
, ONE CABOT SQUARE LONDON	+44 2078888888								
CYCLOS SECURITIES S.A.			а			а			
9, XAPIAAOY TPIKOYNH 6-8-10 ATHINA	2103364300								
DEUTSCHE BANK S.A.				а					
, GREAT WINCHESTER STREET LONDON	+44 20 754 54209	00441133361437							
EUROBANK EQUITIES INVESTMENT FIRM SINGLE MEMBER SA			а		а	а	а		а
ΦΙΛΕΛΛΗΝΩΝ 10 & ΞΕΝΟΦΩΝΤΟΣ 13 ΑΤΗΙΝΑ	2103720425								
EUROBANK S.A.								а	
ΟΘΩΝΟΣ 8 ΑΤΗΙΝΑ	2103337000								
EUROCORP INVESTMENT SERVICES S.A.			а			а			а
4, ΠΛ.ΦΙΛΙΚΗΣ ΕΤΑΙΡΕΙΑΣ 14 ΑΤΗΙΝΑ	2107263600								
EUROTRUST INVESTMENT FIRM SA	21022/2100		а						
113, ΣΕΒΑΣΤΟΥΠΟΛΕΩΣ 113 ΑΤΗΙΝΑ	2103363100		_		_	~			
EUROXX SECURITIES S.A.	(210)-6879400	(210) 6970401	а		а	а	а		а
T, PALAIOLOGOU CHALANDRI		(210)-6879401							
, PALEOLOGOU CHALANDRI	+30 2106879400	210-6879401		_					
REEDOM FINANCE EUROPE LTD	025725257704			а					
XPIΣTAKH KPANOY 20	035725257786								
G. A. PERVANAS SECURITIES- INVESTMENT SERVICES S.A9, ΣΟΦΟΚΛΕΟΥΣ 7-9 ΑΤΗΙΝΑ	2103727200		а						
SLOBAL CAPITAL SECURITIES & FINANCIAL SERVICES LTD	2103121200		а	а					
0, Λ.ΑΡΧΙΕΠΙΣΚΟΠΟΥ MAKAPIOY Γ50	0035722710710								
REENPOST TRADING EUROPE LTD	0033122110110		а	а	а				
REENPOST TRADING EUROPE LTD KIMONOS 3, ACROPOLIS MANSIONS, 2ND FLOOR, FLAT/OFFICE 202	035722521390		a	a	a				
ELLENIC AMERICAN SECURITIES S.A.	000122021307		а		а	а			а
ELLENIC AMERICAN SECURITIES S.A. 7, ΑΝΔΡΕΑ ΠΑΠΑΝΔΡΕΟΥ 27 MAROUSI	2103311100		_		_				_
ELLENIC BANK (INVESTMENTS) LTD	2100011100			а					
AVE.KYRIAKOU MATSI 31 - PO BOX 24747 NICOSIA	+357 22500100	357 22500110							
ISBC CONTINENTAL EUROPE		22. 22000110						а	
109-111, Λ.ΜΕΣΟΓΕΙΩΝ 109-111	2106960000							a	
NDEX SECURITIES S.A.	,		а						
ο, ΔΡΑΓΑΤΣΑΝΙΟΥ 6 ATHINA	2103213920								

Athex & ATHEXClear Members List

Member Name				Stock Market		Derivat	ives Market	AIHE/	(Clear Memb
Address	Phone	Fax	Market Member	Remote Member	Market Maker	Proprietary	Market Maker	General Clearing	Direct Clearing
. CHR. MAVRIKIS SECURITIES S.A.			а					_	
ΣΟΦΟΚΛΕΟΥΣ 5 ΑΤΗΙΝΑ	2103216730								
APPA SECURITIES S.A.			а			а			
5, ΒΑΛΑΩΡΙΤΟΥ 15 ΑΤΗΙΝΑ	2103678600								
ARAMANOF SECURITIES & INVESTMENT SERVICES S.A.			а						
, ΠΛ.ΑΓ.ΘΕΟΔΩΡΩΝ 2 ΑΤΗΙΝΑ	2103212947								
AIKI FINANCIAL SERVICES LTD				а					
6, AVE. VYRONOS NICOSIA	357 22367367	357 22718567							
EON DEPOLAS SECURITIES S.A.			а		а	а			
, ΧΡΗΣΤΟΥ ΛΑΔΑ 1 ΑΤΗΙΝΑ	2103213276 -28								
IEGA EQUITY SECURITIES & FINANCIAL SERVICES PUBLIC LTD			а	а		а			
2-44, ΛΕΩΦ.ΓΡΙΒΑ ΔΙΓΕΝΗ 42-44	0035722711711		-	-					
	0033722711711		а		а	а			а
ERIT SECURITIES S.A ΣΟΦΟΚΛΕΟΥΣ 5 ΑΤΗΙΝΑ	2103671880		а		а	а			а
	2103071000		_						
MERRILL LYNCH INTERNATIONAL	.44 2027/201025		а						
, 2 KING EDWARD STREET LONDON	+44 20276281000								
CHRYSSOCHOIDIS SECURITIES S.A.			а			а			а
-9, ΣΟΦΟΚΛΕΟΥΣ 7-9 ΑΤΗΙΝΑ	2103213913								
ATIONAL BANK OF GREECE S.A.			а			а		а	
6, AIOLOU STR. ATHINA	(210)-3341000	(210)-3228187							
B, AKADIMIAS STR. ATHINA	(210)-3328817	(210)-3328678							
IATIONAL SECURITIES SINGLE MEMBER SA			а		а	а	а		
6, ΛΕΩΦΟΡΟΣ ΑΘΗΝΩΝ 128-132 & ΙΦΙΓΕΝΙΑΣ ΑΤΗΙΝΑ	2103328784								
UNTIUS BROKERAGE AND INVESTMENT SERVICES S.A			а						
, ΔΡΑΓΑΤΣΑΝΙΟΥ 6 ΑΤΗΙΝΑ	2103350599								
NE PLUS CAPITAL LIMITED			а	а					
75 PRODROMOU AVENUE NICOSIA 1307	35722873760								
PTIMA BANK S.A.			а		а	а	а	а	
2 , ΑΙΓΙΑΛΕΙΑΣ 32 & ΠΑΡΑΔΕΙΣΟΥ MAROUSI	2108173663								
ANCRETA BANK S.A								а	
IKAPOY 5	2810 338800								
PANTELAKIS SECURITIES S.A.			а		а	а	а		
7, ΕΘΝΙΚΗΣ ΑΝΤΙΣΤΑΣΕΩΣ 57, KTIPIO B CHALANDRI	2106965000								
EGASUS SECURITIES S.A			а			а			
7 , ΒΑΛΑΩΡΙΤΟΥ 17 & ΑΜΕΡΙΚΗΣ ΑΤΗΙΝΑ	2103670700								
IRAEUS BANK S.A.	2103070700		а			а		а	
AMEPIKHΣ 4 ATHINA	2103335000								
	2103333000				а	9	a		9
IRAEUS SECURITIES S. A. 0, ΣΤΑΔΙΟΥ 10 ATHINA	2103354100		а		a	ea -	а		а
	2103334100		-	-					
ROCHOICE SECURITIES LTD	025724//1102		а	а					
7, ΛΕΩΦ.ΣΠΥΡΟΥ ΚΥΠΡΙΑΝΟΥ 57, ΑΚΙΝΗΤΑ Φ	035724661192		-			-			
HARELINK SECURITIES & FINANCIAL SERVICES LTD	257 2055 1005		а			а			
, HOUSE-0EOTOKH 6 MEFAPO EAAHNA	+357 22554200								
OCIETE GENERALE S.A.	4		а	а		а			
17 COURS VALMY, CEDEX	+157290504								
DLIDUS SECURITIES S.A			а			а			а
4, ΛΟΥΙΖΗΣ PIANKOYP 64 ATHINA	2106900600								
T. EM. LAVRENTAKIS SECURITIES S.A.			а			а			
9, ΣΟΦΟΚΛΕΟΥΣ 7-9 ΑΤΗΙΝΑ	2103213336								
HE CYPRUS INVESTMENT & & SECURITIES CORPORATION LTD			а	а					
54, ΑΓΙΟΥ ΠΡΟΚΟΠΙΟΥ & ΠΟΣΕΙΔΩΝΟΣ 1	0035722121700								
BS EUROPE SE			а	а					
OPERNTURM, BOCKENHEIMER LANDSTRASSE 2-4	496921790								
BS LIMITED				а					
, FINSBURY AVENUE LONDON	+44 2075687135								

ecurities	Stock Category
Market Maker	Start Market Making
ILS MULTIMEDIA SA (CR)	Suspension Status
PIRAEUS SECURITIES S. A.	01/08/2019
LPHA ETF FTSE Athex Large Cap	Exchange Traded Funds (ETFs)
ALPHA FINANCE INVESTMENT SERVICES SINGLE MEMBER SA	02/01/1900
NATIONAL SECURITIES SINGLE MEMBER SA	02/01/1900
DMIE (IPTO) HOLDING S.A. (CR)	Main Market
EUROBANK EQUITIES INVESTMENT FIRM SINGLE MEMBER SA	24/05/2021
HELLENIC AMERICAN SECURITIES S.A.	09/03/2020
PIRAEUS SECURITIES S. A.	29/06/2017
EGEAN AIRLINES (CR)	Main Market
EUROBANK EQUITIES INVESTMENT FIRM SINGLE MEMBER SA	22/09/2020
PHA SERVICES HOLD (CR)	Main Market
ALPHA FINANCE INVESTMENT SERVICES SINGLE MEMBER SA	29/02/2016
EUROBANK EQUITIES INVESTMENT FIRM SINGLE MEMBER SA	22/10/2006
GREENPOST TRADING EUROPE LTD	12/06/2023
HELLENIC AMERICAN SECURITIES S.A.	25/07/2014
LEON DEPOLAS SECURITIES S.A.	04/01/2016
MERIT SECURITIES S.A	03/09/2012
NATIONAL SECURITIES SINGLE MEMBER SA	02/01/1900
PIRAEUS SECURITIES S. A.	28/05/2009
LPHA TRUST (CR)	Main Market
EUROBANK EQUITIES INVESTMENT FIRM SINGLE MEMBER SA	06/02/2023
LEON DEPOLAS SECURITIES S.A.	04/01/2021
NDROMEDA SA (CR)	Main Market
BETA SECURITIES S.A.	15/02/2021
OPTIMA BANK S.A.	03/04/2023
TTICA BANK S.A. (CR)	Main Market
EUROXX SECURITIES S.A.	22/01/2016
PIRAEUS SECURITIES S. A.	20/09/2017
USTRIACARD (CB)	Main Market
BETA SECURITIES S.A.	23/03/2023
EUROBANK EQUITIES INVESTMENT FIRM SINGLE MEMBER SA	15/05/2023
UTOHELLAS SA (CR)	Main Market
ALPHA FINANCE INVESTMENT SERVICES SINGLE MEMBER SA	01/07/2019
EUROXX SECURITIES S.A.	02/07/2018 Main Market
VAX S.A. (CR) EUROBANK EQUITIES INVESTMENT FIRM SINGLE MEMBER SA	14/12/2015
PIRAEUS SECURITIES S. A.	
PIRAEUS SECURITIES S. A. VE (CR)	01/02/2021 Main Market
EUROXX SECURITIES S.A.	05/06/2020
RIQ PROPERTIES (CR)	Main Market
EUROBANK EQUITIES INVESTMENT FIRM SINGLE MEMBER SA	09/09/2019
	22/02/2021
LEON DEPOLAS SECURITIES S.A. C HBC AG (CR)	Z2/02/2021 Main Market
BETA SECURITIES S.A.	08/03/2021
NATIONAL SECURITIES SINGLE MEMBER SA	02/01/1900
PIRAEUS SECURITIES S. A.	04/05/2015
ENERGY HOLDINGS (CB)	Main Market
ALPHA FINANCE INVESTMENT SERVICES SINGLE MEMBER SA	02/01/2016
EUROBANK EQUITIES INVESTMENT FIRM SINGLE MEMBER SA	02/01/2016
OPTIMA BANK S.A.	14/03/2022
PANTELAKIS SECURITIES S.A.	27/12/2022
NL CAPITAL (CR)	Main Market
MERIT SECURITIES S.A	01/10/2018
MAND (CR)	Main Market
ALPHA FINANCE INVESTMENT SERVICES SINGLE MEMBER SA	08/08/2022
EUROBANK EQUITIES INVESTMENT FIRM SINGLE MEMBER SA	08/08/2022
PANTELAKIS SECURITIES S.A.	15/05/2023
KTER SA (CR)	Main Market
BETA SECURITIES S.A.	26/09/2022
EUROBANK EQUITIES S.A. EUROBANK EQUITIES INVESTMENT FIRM SINGLE MEMBER SA	16/10/2017
LEON DEPOLAS SECURITIES S.A.	21/05/2018
LASTRON (CR)	Main Market
2.0	Wall Walket

Securities	Stock Category
Market Maker	Start Market Making
LLAKTOR (CR)	Main Market
ALPHA FINANCE INVESTMENT SERVICES SINGLE MEMBER SA	18/03/2019
EUROBANK EQUITIES INVESTMENT FIRM SINGLE MEMBER SA	01/06/2012
EUROXX SECURITIES S.A.	24/09/2018
NATIONAL SECURITIES SINGLE MEMBER SA	02/01/1900
PIRAEUS SECURITIES S. A.	22/10/2018
TON SA (CR)	Main Market
BETA SECURITIES S.A.	03/09/2012
EUROBANK EQUITIES INVESTMENT FIRM SINGLE MEMBER SA	28/11/2022
OPTIMA BANK S.A.	30/01/2023
VALHALCOR (CR)	Main Market
ALPHA FINANCE INVESTMENT SERVICES SINGLE MEMBER SA	07/05/2018
BETA SECURITIES S.A.	09/01/2023
EUROBANK EQUITIES INVESTMENT FIRM SINGLE MEMBER SA	07/05/2018
VTERSOFT (CR)	Main Market
ALPHA FINANCE INVESTMENT SERVICES SINGLE MEMBER SA	23/03/2023
EUROBANK EQUITIES INVESTMENT FIRM SINGLE MEMBER SA	22/06/2020
JROBANK HOLDINGS (CR)	Main Market
ALPHA FINANCE INVESTMENT SERVICES SINGLE MEMBER SA	09/01/2006
EUROBANK EQUITIES INVESTMENT FIRM SINGLE MEMBER SA	01/06/2012
GREENPOST TRADING EUROPE LTD	12/06/2023
HELLENIC AMERICAN SECURITIES S.A.	25/07/2014
LEON DEPOLAS SECURITIES S.A.	30/11/2018
MERIT SECURITIES S.A	06/11/2017
NATIONAL SECURITIES SINGLE MEMBER SA	02/01/1900
PIRAEUS SECURITIES S. A.	28/09/2009
UROCONSULTANTS S.A. (CR)	Main Market
OPTIMA BANK S.A.	01/02/2023
/DAP S.A. (CR)	Main Market
ALPHA FINANCE INVESTMENT SERVICES SINGLE MEMBER SA	27/01/2020
EUROBANK EQUITIES INVESTMENT FIRM SINGLE MEMBER SA	10/06/2019
DURLIS (CR)	Main Market
EUROBANK EQUITIES INVESTMENT FIRM SINGLE MEMBER SA	01/12/2016
PIRAEUS SECURITIES S. A.	06/03/2017
EK TERNA (CR)	Main Market
BETA SECURITIES S.A.	08/03/2021
EUROBANK EQUITIES INVESTMENT FIRM SINGLE MEMBER SA	24/05/2021
PIRAEUS SECURITIES S. A.	29/08/2019
R. SARANTIS S.A. (CR)	Main Market
BETA SECURITIES S.A.	14/05/2012
EUROBANK EQUITIES INVESTMENT FIRM SINGLE MEMBER SA	24/10/2016
ELLENIC EXCHANGES-A.S.E. (CR)	Main Market
HELLENIC AMERICAN SECURITIES S.A.	01/09/2014
NATIONAL SECURITIES SINGLE MEMBER SA	02/01/1900
PIRAEUS SECURITIES S. A.	04/05/2015
ELLENIQ ENERGY (CR)	Main Market
HELLENIC AMERICAN SECURITIES S.A.	14/09/2015
PIRAEUS SECURITIES S. A.	20/03/2017
EAL HOLDINGS (CR)	Main Market
EUROBANK EQUITIES INVESTMENT FIRM SINGLE MEMBER SA	07/06/2021
PIRAEUS SECURITIES S. A.	07/06/2021
TERCONTINENTAL (CR)	Main Market
LEON DEPOLAS SECURITIES S.A.	03/06/2019
TERLIFE G.C.I.(CR)	Main Market
BETA SECURITIES S.A.	24/10/2022
TERWOOD-XYLEMPORIA (CR)	Main Market
EUROBANK EQUITIES INVESTMENT FIRM SINGLE MEMBER SA	05/07/2021
PANTELAKIS SECURITIES S.A.	01/07/2021
TRAKAT (CR)	Main Market
BETA SECURITIES S.A.	04/10/2021
PANTELAKIS SECURITIES S.A.	10/10/2022
IMBO SA (CR)	Main Market
BETA SECURITIES S.A.	01/02/2021
EUROBANK EQUITIES INVESTMENT FIRM SINGLE MEMBER SA	25/05/2020
GREENPOST TRADING EUROPE LTD	12/06/2023
MERIT SECURITIES S.A	06/11/2017
PIRAEUS SECURITIES S. A.	06/03/2017

List of Stocks under Market Making operations	
Securities	Stock Category
Market Maker	Start Market Making
KLOUKINAS - LAPPAS SA (CR)	Main Market
OPTIMA BANK S.A.	02/01/2023
KRI-KRI S.A. (CR)	Main Market
EUROBANK EQUITIES INVESTMENT FIRM SINGLE MEMBER SA	07/05/2018
LEON DEPOLAS SECURITIES S.A.	16/01/2017
LAMDA DEVELOPMENT SA (CR) EUROBANK EQUITIES INVESTMENT FIRM SINGLE MEMBER SA	Main Market 08/12/2014
PANTELAKIS SECURITIES S.A.	06/11/2017
PIRAEUS SECURITIES S. A.	29/06/2017
LAMPSA HOTEL SA (CR)	Main Market
LEON DEPOLAS SECURITIES S.A.	16/01/2017
MIG (CR)	Main Market
PIRAEUS SECURITIES S. A.	02/02/2009
MOTOR OIL (CR)	Main Market
BETA SECURITIES S.A.	08/03/2021
EUROBANK EQUITIES INVESTMENT FIRM SINGLE MEMBER SA	22/10/2006
GREENPOST TRADING EUROPE LTD LEON DEPOLAS SECURITIES S.A.	12/06/2023
MERIT SECURITIES S.A.	01/04/2019 25/02/2019
NATIONAL SECURITIES SINGLE MEMBER SA	02/01/1900
PIRAEUS SECURITIES S. A.	04/05/2015
MPLE KEDROS (CR)	Main Market
MERIT SECURITIES S.A	30/09/2022
MYTILINEOS (CR)	Main Market
ALPHA FINANCE INVESTMENT SERVICES SINGLE MEMBER SA	15/04/2019
BETA SECURITIES S.A.	11/04/2022
EUROBANK EQUITIES INVESTMENT FIRM SINGLE MEMBER SA	20/09/2017
GREENPOST TRADING EUROPE LTD	12/06/2023
MERIT SECURITIES S.A NATIONAL SECURITIES SINGLE MEMBER SA	25/02/2019 02/01/1900
PIRAEUS SECURITIES SINGLE MEMBER SA	04/05/2015
NATIONAL BANK (CR)	Main Market
ALPHA FINANCE INVESTMENT SERVICES SINGLE MEMBER SA	09/01/2006
EUROBANK EQUITIES INVESTMENT FIRM SINGLE MEMBER SA	22/10/2006
GREENPOST TRADING EUROPE LTD	12/06/2023
HELLENIC AMERICAN SECURITIES S.A.	25/07/2014
LEON DEPOLAS SECURITIES S.A.	20/05/2015
MERIT SECURITIES S.A	03/09/2012
NATIONAL SECURITIES SINGLE MEMBER SA PIRAEUS SECURITIES S. A.	02/01/1900 08/09/2008
OPAP (CR)	08/09/2008 Main Market
ALPHA FINANCE INVESTMENT SERVICES SINGLE MEMBER SA	09/01/2006
BETA SECURITIES S.A.	11/04/2022
EUROBANK EQUITIES INVESTMENT FIRM SINGLE MEMBER SA	22/10/2006
GREENPOST TRADING EUROPE LTD	12/06/2023
HELLENIC AMERICAN SECURITIES S.A.	25/07/2014
MERIT SECURITIES S.A	20/03/2017
NATIONAL SECURITIES SINGLE MEMBER SA	02/01/1900
PIRAEUS SECURITIES S. A.	04/05/2015
OTE (CR) ALPHA FINANCE INVESTMENT SERVICES SINGLE MEMBER SA	Main Market 09/01/2006
BETA SECURITIES S.A.	11/04/2022
EUROBANK EQUITIES INVESTMENT FIRM SINGLE MEMBER SA	22/10/2006
GREENPOST TRADING EUROPE LTD	12/06/2023
HELLENIC AMERICAN SECURITIES S.A.	25/07/2014
LEON DEPOLAS SECURITIES S.A.	20/04/2015
MERIT SECURITIES S.A	20/03/2017
NATIONAL SECURITIES SINGLE MEMBER SA	02/01/1900
PIRAEUS SECURITIES S. A.	08/09/2008
P.P.A. S.A. (CR)	Main Market
EUROBANK EQUITIES INVESTMENT FIRM SINGLE MEMBER SA	06/02/2019
PAPOUTSANIS (CR)	Main Market
BETA SECURITIES S.A. PETROPOULOS PETROS (CR)	25/11/2013 Main Market
EUROBANK EQUITIES INVESTMENT FIRM SINGLE MEMBER SA	01/04/2019
PANTELAKIS SECURITIES S.A.	16/03/2020

Securities	Stock Category
Market Maker	Start Market Making
IRAEUS FINANCIAL HOLD (CR)	Main Market
ALPHA FINANCE INVESTMENT SERVICES SINGLE MEMBER SA	15/04/2019
EUROBANK EQUITIES INVESTMENT FIRM SINGLE MEMBER SA	22/10/2006
EUROXX SECURITIES S.A.	15/02/2016
GREENPOST TRADING EUROPE LTD	12/06/2023
HELLENIC AMERICAN SECURITIES S.A.	25/07/2014
LEON DEPOLAS SECURITIES S.A.	30/11/2018
MERIT SECURITIES S.A	16/09/2013
NATIONAL SECURITIES SINGLE MEMBER SA	02/01/1900
PIRAEUS SECURITIES S. A.	16/02/2009
PC (CR)	Main Market
ALPHA FINANCE INVESTMENT SERVICES SINGLE MEMBER SA	09/01/2006
BETA SECURITIES S.A.	01/02/2021
EUROBANK EQUITIES INVESTMENT FIRM SINGLE MEMBER SA	22/10/2006
GREENPOST TRADING EUROPE LTD	12/06/2023
HELLENIC AMERICAN SECURITIES S.A.	01/09/2014
MERIT SECURITIES S.A.	06/11/2017
NATIONAL SECURITIES SINGLE MEMBER SA	02/01/1900
PIRAEUS SECURITIES SINGLE MEMBER SA	28/09/2009
PIKAEUS SECURITIES S. A. REMIA (CR)	28/09/2009 Main Market
BETA SECURITIES S.A.	мап магкеt 01/06/2021
LEON DEPOLAS SECURITIES S.A.	05/12/2022
PANTELAKIS SECURITIES S.A.	23/12/2021
ROFILE SA (CR)	Main Market
OPTIMA BANK S.A.	03/04/2023
PANTELAKIS SECURITIES S.A.	01/07/2019
JUALITY & RELIABILITY SA (CR)	Main Market
OPTIMA BANK S.A.	03/01/2023
IUEST HOLDINGS (CR)	Main Market
BETA SECURITIES S.A.	26/03/2018
EUROBANK EQUITIES INVESTMENT FIRM SINGLE MEMBER SA	28/01/2019
EVOIL (CR)	Main Market
BETA SECURITIES S.A.	26/06/2023
IDMA STEEL (CR)	Main Market
LEON DEPOLAS SECURITIES S.A.	06/06/2022
OPTIMA BANK S.A.	25/05/2023
PACE HELLAS SA (CR)	Main Market
MERIT SECURITIES S.A	09/12/2022
ECHNICAL OLYMPIC SA (CR)	Main Market
BETA SECURITIES S.A.	04/04/2022
ERNA ENERGY (CR)	Main Market
EUROBANK EQUITIES INVESTMENT FIRM SINGLE MEMBER SA	24/05/2021
PIRAEUS SECURITIES S. A.	09/12/2019
HRACE PLASTICS SA (CR)	Main Market
ALPHA FINANCE INVESTMENT SERVICES SINGLE MEMBER SA	26/03/2018
EUROBANK EQUITIES INVESTMENT FIRM SINGLE MEMBER SA	26/03/2018
ITAN CEMENT (CB)	Main Market
BETA SECURITIES S.A.	01/02/2021
EUROBANK EQUITIES INVESTMENT FIRM SINGLE MEMBER SA	06/11/2019
PIRAEUS SECURITIES S. A.	18/01/2021
ZIRAKIAN PROFIL (CR)	18/01/2021 Main Market
LEON DEPOLAS SECURITIES S.A.	
	19/07/2021
IOHALCO SANV (CB)	Main Market
ALPHA FINANCE INVESTMENT SERVICES SINGLE MEMBER SA	11/03/2008
EUROBANK EQUITIES INVESTMENT FIRM SINGLE MEMBER SA	04/03/2014
MERIT SECURITIES S.A	17/03/2014

Daily Official List
Year: 144 Trading Day No: 120

Section 7: Index Futures Wednesday, 28 June, 2023

Unde	erlying A	Asset									Derivatives Market					
Price max Price	e min Closi	ng price change	Delivery Month	Open price I	Price max	Price min	Last price	Closing price	Last Bid	Last Ask	Fixing price*	Life high	Life low	Trades	Volume	Open Interest
FTSE/Athex L	_arge Ca _l	p														(Trade Unit: 1 Index Point x 2€, Cash Settlement)
3,022.33 2,98	30.46 3,0	016.56 1.21%	July 2023	2,975.00	3,015.00	2,975.00	3,007.00	3,007.00				3,097.00		108	537	4,257
			August 2023	3,012.75	3,012.75	3,004.00	3,012.50	3,012.50				3,097.00		9	10	148
			September 2023					2,993.75								
			December 2023					3,008.75								
			March 2024					3,023.75								
			June 2024					3,040.00								
FTSE/Athex B	Banks															(Trade Unit: 1 Index Point x 15€, Cash Settlement)
982.63 961	1.00 97	75.71 1.53%	September 2023	995.00	995.00	980.00	982.00	982.00				1,052.25		8	37	1,126
			December 2023					970.25								
			March 2024					975.00								
			June 2024					980.25								
MSCI GREEC	E REBAS	SED														(Trade Unit: 1 Index Point x 2€, Cash Settlement)
4,811.03 4,72	29.76 4,7	787.03 1.21%	July 2023	4,784.00	4,788.00	4,762.00	4,762.00	4,762.00				4,855.00		10	100	87
			August 2023					4,640.00				4,856.00				22
			September 2023					4,634.75				4,843.50				100
			December 2023					4,774.75								
			March 2024					4,798.50								
			June 2024					4,824.25								

Derivatives notes

Fixing prices and final open positions can be retrieved from the following path http://www.helex.gr/el/web/guest/statistics-end-of-day-derivatives

					tives Market	Derivat									g Asset	Underlyir	
Open Interest	Volume	Trades	fe low	Life high Lif	Fixing price*	Last Ask	Last Bid	ing price	st price Clos	Price min Las	rice max P	Open price P	Delivery Month	change	Closing price	Price min	Price ma:
(Contract Size: 100 Securities, Physical De														A. (CR)	DING S.	(IPTO) HOI	ADMIE
14,942	42	11		2.29				2.15	2.15	2.14	2.17	2.17	September 2023	1.39%	2.18	2.14	2.2
								2.17					December 2023				
								2.18					March 2024				
<u></u>								2.19					June 2024				
(Contract Size: 100 Securities, Physical De															(CR)	N AIRLINE	AEGEA
5,729	195	31		10.99				10.40	10.40	10.39	10.52	10.52	September 2023	2.96%	10.42	10.2	10.42
								10.22					December 2023				
								10.27					March 2024				
	 							10.32					June 2024				
(Contract Size: 100 Securities, Physical De														CR)	HOLD ((SERVICES	ALPHA
194,301	8,088	195		1.63				1.50	1.50	1.48	1.52	1.50	September 2023	0.00%	1.47	1.47	1.498
460				1.65				1.51					December 2023				
								1.49					March 2024				
<u></u>	 							1.50					June 2024				
(Contract Size: 100 Securities, Physical De															(CR)	ELLAS SA	AUTOH
106				14.56				13.67					September 2023	1.64%	13.62	13.2	13.66
								13.53					December 2023				
								13.60					March 2024				
	 							13.67					June 2024				
(Contract Size: 100 Securities, Physical De																5.A. (CR)	AVAX S
734	11	4		1.29				1.25	1.25	1.23	1.26	1.26	September 2023	-1.12%	1.232	1.212	1.262
								1.26					December 2023				
								1.26					March 2024				
	 							1.27					June 2024				
(Contract Size: 100 Securities, Physical De																C AG (CR)	СС НВС
1,620	3	3		28.42				27.15	27.15	26.93	27.15	26.93	September 2023	1.80%	27.18	26.64	27.18
								26.95					December 2023				
								27.09					March 2024				
	 							27.23					June 2024				
(Contract Size: 100 Securities, Physical De															GS (CB)	GY HOLDII	CENER
6,260	69	24		6.36				6.04	6.04	5.97	6.10	6.09	September 2023	0.00%	6	5.95	6.07
								6.06					December 2023				
								6.09					March 2024				
							***	6.12					June 2024				

Fixing prices and final open positions can be retrieved from the following path http://www.helex.gr/el/web/guest/statistics-end-of-day-derivatives

Hellenic Exchanges – Athens Stock Exchange S.A. Market Analysis & Communication Unit

Section 7, 1/5

					ives Market	Derivat									Asset	Underlyin	
Open Interest	Volume	Trades	e low	Life high Life	Fixing price*	Last Ask	Last Bid	ing price	st price Clos	rice min Las	rice max P	Open price P	Delivery Month	change	osing price	Price min (Price max
(Contract Size: 100 Securities, Physical De																OR (CR)	ELLAKT
531	12	3		2.45				2.32	2.32	2.26	2.32	2.26	September 2023	2.01%	2.285	2.25	2.3
								2.26					December 2023				
								2.27					March 2024				
								2.28					June 2024				
(Contract Size: 100 Securities, Physical De															₹)	ALCOR (C	ELVALH
1,771	21	7		2.06				1.97	1.97	1.91	1.97	1.92	September 2023	3.04%	1.968	1.902	1.97
								1.93					December 2023				
								1.94					March 2024				
								1.95					June 2024				
(Contract Size: 100 Securities, Physical De														R)	NGS (CF	NK HOLD	UROB/
31,130	4,014	180		1.59				1.47	1.47	1.43	1.48	1.46	September 2023	1.28%	1.4605	1.4265	1.472
								1.46					December 2023				
								1.46					March 2024				
								1.47					June 2024				
(Contract Size: 100 Securities, Physical De																5.A. (CR)	YDAP S
877	3	3		7.03				6.72	6.72	6.72	6.73	6.73	September 2023	0.30%	6.67	6.6	6.67
								6.71					December 2023				
								6.75					March 2024				
								6.78					June 2024				
(Contract Size: 100 Securities, Physical De																(CR)	OURLIS
1,340				4.61				4.43					September 2023	0.22%	4.51	4.5	4.55
								4.54					December 2023				
								4.57					March 2024				
								4.59					June 2024				
(Contract Size: 100 Securities, Physical De																RNA (CR)	EK TEI
7,433	15	5		14.75				14.25	14.25	14.25	14.43	14.35	September 2023	0.28%	14.16	14	14.3
								14.25					December 2023				
								14.33					March 2024				
								14.40					June 2024				
(Contract Size: 100 Securities, Physical De														.S.E. (CR)	IGES-A.	С ЕХСНА	ELLEN
5,937	523	90		5.20				4.98	4.98	4.92	5.05	4.92	September 2023	1.54%	4.935	4.89	5
								4.91					December 2023				
								4.93					March 2024				
								4.96					June 2024				

Fixing prices and final open positions can be retrieved from the following path http://www.helex.gr/el/web/guest/statistics-end-of-day-derivatives

Hellenic Exchanges – Athens Stock Exchange S.A. Market Analysis & Communication Unit

					tives Market	Deriva									g Asset	Underlyir	
Open Interest	Volume	Trades	ife low	Life high L	Fixing price*	Last Ask	Last Bid	ing price	st price Clos	rice min Las	rice max P	Open price Pr	Delivery Month	change	losing price	Price min	Price max
(Contract Size: 100 Securities, Physical Deliv															Y (CR)	Q ENERG	HELLENi
1,035	31	13		8.11				7.83	7.83	7.77	7.83	7.79	September 2023	-5.12%	7.79	7.72	7.84
								8.29					December 2023				
								8.33					March 2024				
						-		8.37					June 2024				
(Contract Size: 100 Securities, Physical Deliv)	NGS (CR	M HOLD	INTRACC
3,042	36	10		2.20				2.07	2.07	2.03	2.08	2.03	September 2023	1.85%	2.035	1.98	2.06
								2.02					December 2023				
								2.03					March 2024				
								2.04					June 2024				
(Contract Size: 100 Securities, Physical Deliv																T (CR)	INTRAKA
9,393	63	13		2.22				2.16	2.16	2.14	2.16	2.15	September 2023	2.62%	2.155	2.1	2.16
								2.12					December 2023				
								2.13					March 2024				
								2.14					June 2024				
(Contract Size: 100 Securities, Physical Deliv																SA (CR)	JUMBO S
214	4	3		25.29				23.80	23.80	23.76	23.80	23.76	September 2023	3.63%	24	23.16	24.18
								23.38					December 2023				
								23.50					March 2024				
		***						23.62					June 2024				
(Contract Size: 100 Securities, Physical Deliv														(CR)	MENT SA	EVELOP	LAMDA [
4,915	61	12		6.84				6.74	6.74	6.68	6.80	6.71	September 2023	1.44%	6.7	6.55	6.74
								6.67					December 2023				
								6.70					March 2024				
<u></u>								6.74					June 2024				
(Contract Size: 100 Securities, Physical Deliv																	MIG (CR)
65	18	6		5.10				4.05	4.05	4.01	4.06	4.06	September 2023	-0.37%	4.005	4	4.17
								4.06					December 2023				
								4.08					March 2024				
								4.10					June 2024				
(Contract Size: 100 Securities, Physical Deliv																OIL (CR)	MOTOR (
1,301	24	7		24.55				23.43	23.43	23.02	23.43	23.30	September 2023	-0.26%	23.12	22.7	23.44
								23.40					December 2023				
								23.52					March 2024				
								23.64					June 2024				

Fixing prices and final open positions can be retrieved from the following path http://www.helex.gr/el/web/guest/statistics-end-of-day-derivatives

Hellenic Exchanges – Athens Stock Exchange S.A. Market Analysis & Communication Unit Section 7, 3/5

					ives Market	Derivat									g Asset	Underlyin	
Open Interest	Volume	Trades	Life low	Life high	Fixing price*	Last Ask	Last Bid	ing price	st price Clos	rice min Las	rice max P	Open price P	Delivery Month	change	losing price	Price min	Price max
(Contract Size: 100 Securities, Physical De																OS (CR)	MYTILIN'
2,444	70	26		32.57				31.92	31.92	31.50	32.04	31.50	September 2023	0.63%	31.7	31.5	31.76
								31.80					December 2023				
								31.96					March 2024				
								32.13					June 2024				
(Contract Size: 100 Securities, Physical De															CR)	L BANK	NATIONA
15,211	3,010	234		6.28				5.82	5.82	5.70	5.88	5.70	September 2023	2.09%	5.778	5.71	5.86
								5.71					December 2023				
								5.74					March 2024				
								5.77					June 2024				
(Contract Size: 103 Securities, Physical De																R)	OPAP (C
1,812	75	13	15.65	16.42				15.80	15.80	15.80	15.96	15.88	September 2023	0.00%	15.59	15.59	15.84
								15.74					December 2023				
								15.82					March 2024				
								15.90					June 2024				
(Contract Size: 100 Securities, Physical De																	TE (CR)
11,601	473	98		15.08				14.90	14.90	14.63	14.96	14.63	September 2023	1.52%	15.33	15.14	15.46
								15.24					December 2023				
								15.32					March 2024				
								15.40					June 2024				
(Contract Size: 100 Securities, Physical De																4. (CR)	P.P.A. S.
321				20.06				19.78					September 2023	0.49%	20.5	20.4	20.6
								20.59					December 2023				
								20.70					March 2024				
								20.81					June 2024				
(Contract Size: 100 Securities, Physical De														CR)	AL HOLE	FINANCI	IRAEUS
69,781	4,672	232		3.07				2.85	2.85	2.78	2.86	2.78	September 2023	3.59%	2.826	2.77	2.848
								2.75					December 2023				
								2.77					March 2024				
								2.78					June 2024				
(Contract Size: 100 Securities, Physical De																	PC (CR)
25,541	332	98		10.46				9.94	9.94	9.79	9.96	9.80	September 2023	2.56%	9.83	9.6	9.83
								9.68					December 2023				
								9.72					March 2024				
								9.78					June 2024				

Fixing prices and final open positions can be retrieved from the following path http://www.helex.gr/el/web/guest/statistics-end-of-day-derivatives

Hellenic Exchanges – Athens Stock Exchange S.A. Market Analysis & Communication Unit Section 7, 4/5

Daily Official List Year: 144 Trading Day No: 120 Section 7: Stock Futures Wednesday, 28 June, 2023

Underlying Asset Derivatives Market Life high Life low Price max Price min Closing price change Delivery Month Open price Price max Price min Last price Closing price Last Bid Last Ask Fixing price* Trades Volume Open Interest (Contract Size: 100 Securities, Physical Delivery) QUEST HOLDINGS (CR) 0.17% September 2023 5.86 6.45 December 2023 6.03 March 2024 6.06 June 2024 6.09 (Contract Size: 100 Securities, Physical Delivery) TERNA ENERGY (CR) 20.08 -0.20% 21.16 11 11,188 20.08 September 2023 20.29 20.56 20.24 20.24 20.24 December 2023 20.31 March 2024 20.41 June 2024 20.52 TITAN CEMENT (CB) (Contract Size: 100 Securities, Physical Delivery) 11 109 350 16.66 -2.46% September 2023 16.69 16.78 16.58 16.78 16.78 16.98 17.24 December 2023

6.28

17

97

(Contract Size: 100 Securities, Physical Delivery)

5,258

17.33

17.42

5.98

6.01

6.04

6.07

5.98

Derivatives notes

VIOHALCO SA/NV (CB)

5.86

Fixing prices and final open positions can be retrieved from the following path http://www.helex.gr/el/web/quest/statistics-end-of-day-derivatives

5.95

6.00

5.90

March 2024

June 2024

September 2023

December 2023 March 2024

June 2024

0.50%

5.98

Hellenic Exchanges - Athens Stock Exchange S.A. Section 7, 5/5

Year: 144 Trading Day No: 120

Wednesday, 28 June, 2023

FTSE/Athex Large Cap

(Trade Unit: 1 Index Point x 2€ - Excercise Style: European, Cash Settlement)

Call Options	Put Options
Call Options	Put Options

				July 2	2023						August	2023			Other Months				July							Augus				Other Months	
Excerise Price	Open price	Price max	Price min	Last price	Closing price	Volume C	Open Interest	Open price	Price max	Price min	Last price	Closing price	Volume	Open Interest	Volume Open Interest	Open price	Price max	Price min	Last price	Closing price	Volume	Open Interest	Open price	Price max	Price min	Last price	Closing price	Volume	Open Interest	Volume Open Interest	Excerise Price
1,775	-	-	-	-	-	-	-	-	-	-	-	-	-	-		-	-	-	-	-	-	-	-	-	-	-	-	-	-		1,775
1,800	-	-	-	-	-	-	-	-	-	-	-	-	-	-		-	-	-	-	-	-	-	-	-	-	-	-	-	-		1,800
1,825	-	-	-	-	-	-	-		-	-	-	-	-	-		-	-	-	-	-		-	-	-	-	-	-	-	-		1,825
1,850	-	-	-	-	-	-	-	-	-	-	-	-	-	-		-	-	-	-	-	-	-	-	-	-	-	-	-	-		1,850
1,875	-	-	-	-	-	-	-		-	-	-	-	-	-		-	-	-	-	-		-	-	-	-	-	-	-	-		1,875
1,900		-	-	-	-	-	-	-			-	-	-	-		-	-	-	-	-	-	-	-	-	-	-	-	-	-		1,900
1,925	-	-	-	-	-	-	-	-	-	-	-	-	-	-		-	-	-	-	-	-	-	-	-	-	-	-	-	-		1,925
1,950	-	-	-	-	-	-	-	-			-	-	-	-		-	-	-	-	-	-	-	-	-		-	-	-	-		1,950
1,975	-	-	-	-	-	-	-	-	-	-	-	-	-	-		-	-	-	-	-	-	-	-	-	-	-	-	-	-		1,975
2,000	-	-	-	-	-	-	-	-	-	-	-	-	-	-		-	-	-	-	-	-	-	-	-		-	-	-	-		2,000
2,050	-	-	-	-	-	-	-	-	-	-	-	-	-	-		-	-	-	-	-	-	-	-	-	-	-	-	-	-		2,050
2,100	-	-	-	-	-	-	-	-	-		-	-	-	-		-	-	-	-	-	-	-	-	-	-		-	-	-		2,100
2,150	-	-	-	-	-	-	-	-	-	-	-	-	-	-		-	-	-	-	-	-	-	-	-	-	-	-	-	-		2,150
2,200	-	-	-	-	-	-	-	-	-	-	-	-	-	-		-	-	-	-	-	-	-	-	-		-	-	-	-		2,200
2,250	-	-	-	-	-	-	-	-	-	-	-	-	-	-		-	-	-	-	-	-	-	-	-	-	-	-	-	-		2,250
2,300	-	-	-	-	-	-	-	-	-		-	-	-	-		-	-	-	-			-	-	-	-		-	-	-		2,300
2,350	0.00	0.00	0.00	-	599.00	-	-	-	-	-	-	-	-	-		0.00	0.00	0.00	-	0.01	-	-	-	-	-	-	-	-	-		2,350
2,400	0.00	0.00	0.00	-	549.00	•	-	-	•		-	-	-	-		0.00	0.00	0.00	-	0.03	-	-	-	-	-	-	-	-	-		2,400
2,450	0.00	0.00	0.00	-	499.00	-	-		-	-	-	-	-	-		0.00	0.00	0.00	-	0.09	-	-	-	-	-	-	-	-	-		2,450
2,500	0.00	0.00	0.00	-	449.00	-	-	0.00	0.00	0.00	-	453.00	-	-		0.00	0.00	0.00	-	0.25	•	-	0.00	0.00	0.00	-	1.80	-	-		2,500
2,550	0.00	0.00	0.00	-	400.00	-	-	0.00	0.00	0.00	-	405.00	-	-		0.00	0.00	0.00	-	0.66		-	0.00	0.00	0.00	-	3.30	-	-		2,550
2,600	0.00	0.00	0.00	-	351.00	-	-	0.00	0.00	0.00	-	357.00	-	-		0.00	0.00	0.00	-	1.60	•	-	0.00	0.00	0.00	•	5.90	-	-		2,600
2,650	0.00	0.00	0.00	-	303.00	-	-		0.00	0.00	-	312.00	-	-		0.00	0.00	0.00	-	3.40	•	-	0.00	0.00	0.00		10.00	-	-		2,650
2,700		0.00	0.00	-	256.00	-	-		0.00	0.00	-	268.00	-	-		0.00	0.00	0.00	-	6.70	-	-	0.00	0.00	0.00	•	16.25	-	-		2,700
2,750	0.00	0.00	0.00	-	212.00	-	-	0.00	0.00	0.00	-	227.00	-	-		0.00	0.00	0.00	•	12.25	•	-	0.00	0.00	0.00	-	25.00	-	-		2,750
2,800		54.00		54.00	54.00	1	1	0.00	0.00	0.00	-	189.00	•	•		0.00	54.00	0.00	-	21.25	-	12	0.00	0.00	0.00	-	36.75	•	-		2,800
2,850	0.00	0.00	0.00	-	134.00	-	-	0.00	0.00	0.00	-	154.00	-	-		0.00	0.00	0.00	-	34.25	-	20	0.00	0.00	0.00	-	52.00	-	-		2,850
2,900	0.00	0.00	0.00	-	102.00	•	-	0.00	0.00	0.00	•	124.00	-	1		0.00	0.00	0.00	-	52.00	•	20	0.00	0.00	0.00	•	71.50	-	20		2,900
2,950	0.00	0.00	0.00	-	74.50	-	82			136.00		136.00	20	-		0.00	0.00	0.00	-	75.00	•	10	0.00	0.00	0.00	-	95.00	-	-		2,950
3,000	0.00	0.00	0.00	-	53.00	-	87	0.00	0.00	0.00	•	75.50	-	42		0.00	0.00	0.00	-	103.00	•	106	0.00	0.00	0.00	•	123.00	-	20		3,000
3,050				59.00	59.00	1	57		0.00	0.00	-	57.00	-	-		0.00	59.00	0.00	-	136.00	•	51	0.00	0.00	0.00	•	154.00	-	20		3,050
3,100			34.00	34.00	34.00	5	72		0.00	0.00	•	42.25	-	20			34.00	0.00	-	174.00	•	60	0.00	0.00	0.00	•	189.00	-	20		3,100
3,150	0.00	0.00	0.00	-	15.25	-	111	0.00	0.00	0.00	-	30.50	-	20		0.00	0.00	0.00	-	215.00	•	40	0.00	0.00	0.00	-	228.00	-	61		3,150
3,200	0.00	0.00	0.00	-	9.30	-	1	0.00	0.00	0.00	-	21.75	•	-		0.00	0.00	0.00	-	259.00	-	-	0.00	0.00	0.00	-	269.00	•	-		3,200
3,250	0.00	0.00	0.00		5.40	•		0.00	0.00	0.00		15.25	•			0.00	0.00	0.00	-	305.00	•		0.00	0.00	0.00		312.00	•			3,250
3,300	0.00	0.00	0.00	-	3.10	-	-	0.00	0.00	0.00	-	10.25	-	-		0.00	0.00	0.00	-	353.00	-	-	0.00	0.00	0.00	•	357.00	-	-		3,300

Hellenic Exchanges – Athens Stock Exchange S.A. Market Analysis & Communication Unit Daily Official List Year: 144 Trading Day No: 120

Section 7: Index Options Wednesday, 28 June, 2023

FTSE/Athex Large Cap (Trade Unit: 1 Index Point x 2€ - Excercise Style: European, Cash Settlement)

									all Optio	ns																	Put C	ptions							
		July 2023 Pen Price max Price min Last price Closing price Volume										Augus	st 2023			Oth	er Months				Jul	y 2023							Augu	ıst 2023			Oth	er Months	
Excerise Price	Open F price	Price ma:	x Price mi	n Last pri	ce Closing	price V	olume	Open Interest	Open price	Price ma	x Price min	Last price	Closing price	e Volume	Open Interest	Volume	Open Interest	Open price	Price m	ax Price mi	in Last pric	e Closin	g price	Volume	Open Interest	Open price	Price ma	x Price mi	in Last pric	e Closing pri	oe Volume	Open Interest	Volume	Open Interest	Excerise Price
3,350	0.00	0.00	0.00	-	1.70)	-	-	0.00	0.00	0.00	-	6.90	-	-			0.00	0.00	0.00	-	401	.00	-	-	0.00	0.00	0.00		403.00	-	-			3,350
	Totals:						7	411						20	83	0	0							0	319						0	141	0	0	=
	Number of	Trades:	:					3							1		0								0							0		0	_

Wednesday, 28 June, 2023

ALPHA SERVICES HOLD (CR)

(Contract Size: 100 Securities, Excercise Style: American, Physical Delivery)

						С	all Options	S													Put Optio	ns					
			July 2	2023						ugust 2023			Other Months				July 2023						ugust 2023			Other Months	
Excerise Price	Open price	Price max Price	min Last price	Closing price	Volume O	pen Interest	Open F price	Price max P	rice min Last	price Closing price	Volume	Open Interest	Volume Open Interest	Open price	Price max	Price min La	ast price Closing price	Volume	Open Interest	Open f	rice max Prio	ce min Last	t price Closing price	Volume	Open Interest	Volume Open Interest	Excerise Price
0.550					-	-					-							-	-						-		0.006
0.600											-	-							-						-		0.006
0.650					-	-					-	-							-						-		0.007
0.700					-	-					-	-						-	-					-	-		0.007
0.750					-	-					-	-							-						-		0.008
0.800	0.000	0.000 0.00	00	0.671	-	-					-	-		0.000	0.000	0.000	0.002	-	-					-	-		0.008
0.850	0.000	0.000 0.00	00	0.621	-	-	0.000	0.000	0.000	0.622	-	-		0.000	0.000	0.000	0.001		-	0.000	0.000 0.	000	0.001		-		0.009
0.900	0.000	0.000 0.00	00	0.571	-	-	0.000	0.000	0.000	0.573	-	-		0.000	0.000	0.000	0.001	-	-	0.000	0.000 0.	000	0.001	-	-		0.009
0.950	0.000	0.000 0.00	00	0.521	-	-	0.000	0.000	0.000	0.523	-	-		0.000	0.000	0.000	0.001		-	0.000	0.000 0.	000	0.001		-		0.010
1.000	0.000	0.000 0.00	00	0.471	-	-	0.000	0.000	0.000	0.474	-	-		0.000	0.000	0.000	0.001	-	-	0.000	0.000 0.	000	0.001	-	-		0.010
1.100	0.000	0.000 0.00	00	0.372	-	-	0.000	0.000	0.000	0.377	-	-		0.000	0.000	0.000	0.001		-	0.000	0.000 0.	000	0.003		-		0.011
1.200	0.000	0.000 0.00	00	0.274	-	-	0.000	0.000	0.000	0.285	-	-		0.000	0.000	0.000	0.002	-	-	0.000	0.000 0.	000	0.012	-	-		0.012
1.300	0.000	0.000 0.00	00	0.183	-	-	0.000	0.000	0.000	0.205	-	-		0.000	0.000	0.000	0.011		-	0.000	0.000 0.	000	0.031		-		0.013
1.400	0.000	0.000 0.00	00	0.108	-	4	0.000	0.000	0.000	0.137	-	-		0.000	0.000	0.000	0.036	-	-	0.000	0.000 0.	000	0.063	-	-		0.014
1.500	0.000	0.000 0.00	00	0.055		10	0.000	0.000	0.000	0.088	-	-		0.000	0.000	0.000	0.083	-	-	0.000	0.000 0.	000	0.114	-	-		0.015
1.600	0.000	0.000 0.00	00	0.024	-	-	0.000	0.000	0.000	0.052	-	-		0.000	0.000	0.000	0.152	-	-	0.000	0.000 0.	000	0.178	-	-		0.016
1.700	0.000	0.000 0.00	00	0.009	-	-	0.000	0.000	0.000	0.029	-	-		0.000	0.000	0.000	0.238		-	0.000	0.000 0.	000	0.255		-		0.017
1.800	0.000	0.000 0.00	00	0.003	-	-	0.000	0.000	0.000	0.016	-	-		0.000	0.000	0.000	0.332	-	-	0.000	0.000 0.	000	0.342	-	-		0.018
1.900	0.000	0.000 0.00	00	0.001		-	0.000	0.000	0.000	0.008	-	-		0.000	0.000	0.000	0.430	-	-	0.000	0.000 0.	000	0.435		-		0.019
2.000	0.000	0.000 0.00	00	0.001	-	-	0.000	0.000	0.000	0.004	-	-		0.000	0.000	0.000	0.530	-	-	0.000	0.000 0.	000	0.531	-	-		0.020
2.200	0.000	0.000 0.00	00	0.001			0.000	0.000	0.000	0.001	-	-		0.000	0.000	0.000	0.730	-	-	0.000	0.000 0.	000	0.730	-	-		0.022
	Totals:				0	14					0	0	0 0					0	0					0	0	0 0	•
	Number o	of Trades:			()						0	0						0.00						0	0	

Year: 144 Trading Day No: 120 Wednesday, 28 June, 2023

(Contract Size: 100 Securities, Excercise Style: American, Physical Delivery)

NATIONAL BANK (CR)

Call Options Put Options July 2023 July 2023 August 2023 Other Months

			July 2023						August	2023			Other Months			Ji	uly 2023					Aug	ust 2023			Other Months	
Excerise Price	Open price	Price max Price m	in Last price Closi	ing price V	olume Op	pen Interest	Open Pri price	ce max Prio	ce min Last price	Closing price	Volume Op	pen Interest	Volume Open Interest	Open price	Price max	Price min Last pr	rice Closing price	Volume ^O)pen Interest	Open price	Price max I	rice min Last pri	ce Closing price	Volume	Open Interest	Volume Open Intere	Excerise Price
2.000					-	-					-													-	-		0.020
2.200					-							-													-		0.022
2.400					-						-	-												-	-		0.024
2.600					-							-													-		0.026
2.800					-						-	-												-	-		0.028
3.000					-						-	-													-		0.030
3.200	0.000	0.000 0.000) 2	2.46	-	-					-	-		0.000	0.000	0.000	0.001							-	-		0.032
3.400	0.000	0.000 0.000) 2	2.26	-						-	-		0.000	0.000	0.000	0.001								-		0.034
3.600	0.000	0.000 0.000) 2	2.06	-	-	0.000 0	.000 0.0	000	2.07	-	-		0.000	0.000	0.000	0.001			0.000	0.000	0.000	0.001	-	-		0.036
3.800	0.000	0.000 0.000) 1	1.87	-		0.000 0	.000 0.	000	1.87	-	-		0.000	0.000	0.000	0.001			0.000	0.000	0.000	0.002		-		0.038
4.000	0.000	0.000 0.000)	1.67	-		0.000 0	.000 0.0	000	1.68	-	-		0.000	0.000	0.000	0.001			0.000	0.000	0.000	0.004	-	-		0.040
4.400	0.000	0.000 0.000)	1.27	-		0.000 0	.000 0.	000	1.29	-	-		0.000	0.000	0.000	0.002	-		0.000	0.000	0.000	0.021		-		0.044
4.800	0.000	0.000 0.000) 0	.885	-		0.000 0	.000 0.0	000	0.942	-	-		0.000	0.000	0.000	0.018			0.000	0.000	0.000	0.068	-	-		0.048
5.200	0.000	0.000 0.000) 0	.547	-		0.000 0	.000 0.	000	0.640	-	-		0.000	0.000	0.000	0.080	-		0.000	0.000	0.000	0.166		-		0.052
5.600	0.000	0.000 0.000	0	.290	-		0.000 0	.000 0.0	000	0.406	-	-		0.000	0.000	0.000	0.223	-	10	0.000	0.000	0.000	0.331	-	-		0.056
6.000	0.000	0.000 0.000) 0	.130	-	8	0.000 0	.000 0.	000	0.240	-	5		0.000	0.000	0.000	0.463	-	-	0.000	0.000	0.000	0.565	-	-		0.060
6.400	0.000	0.000 0.000) 0	.049	-		0.000 0	.000 0.0	000	0.133	-	-		0.000	0.000	0.000	0.783			0.000	0.000	0.000	0.858	-	-		0.064
6.800	0.000	0.000 0.000) 0	.016	-		0.000 0	.000 0.	000	0.067	-	-		0.000	0.000	0.000	1.15	-		0.000	0.000	0.000	1.19		-		0.068
7.200	0.000	0.000 0.000	0	.004	-		0.000 0	.000 0.0	000	0.033	-	-		0.000	0.000	0.000	1.54	-		0.000	0.000	0.000	1.56	-	-		0.072
7.600	0.000	0.000 0.000) 0	.001	-	-	0.000 0	.000 0.	000	0.016	-	-		0.000	0.000	0.000	1.94	-		0.000	0.000	0.000	1.95	-	-		0.076
8.000	0.000	0.000 0.000) 0	.001	-	-	0.000 0	.000 0.0	000	0.007	-			0.000	0.000	0.000	2.34	-		0.000	0.000	0.000	2.34	-	-		0.080
	Totals:				0	8					0	5	0 0					0	10					0	0	0 270	_
	Number	of Trades:			0)					0)	0					0	0.00						0	0	

Daily Official List

Call Options

Year: 144 Trading Day No: 120 Wednesday, 28 June, 2023

OPAP (CR)

(Contract Size: 100 Securities, Excercise Style: American, Physical Delivery)

Put O	Options
-------	---------

				July 202	23					August 2023			Other Months				July 2023					Augu	st 2023			Other Months	;
Excerise Price	Open price	Price max	Price min La	ast price Clo	osing price	Volume	Open Interest	Open Price n	nax Price min I	Last price Closing pri	ice Volume	Open Interest	Volume Open Interest	Open price	Price max	Price min	Last price Closing price	Volume	Open Interest	Open price	Price max	Price min Last price	e Closing price	Volume Oper	Interest	Volume Open Inte	erest Excerise Price
8.800						-	-				-	-	-	-				-	-	-					-		0.088
9.200						-	-					-						-						-	-		0.092
9.600						-	-					-						-						-			0.096
9.730	0.000	0.000	0.000		5.87	-	-					-		0.000	0.000	0.000	0.001	-	-					-	-		0.097
10.000							-				-	-						-						-	-		0.100
10.710	0.000	0.000	0.000		4.89	-	-					-		0.000	0.000	0.000	0.001	-	-					-	-		0.107
11.000	0.000	0.000	0.000		4.60	-	-	0.000 0.000	0.000	4.62	-	-		0.000	0.000	0.000	0.001	-	-	0.000	0.000	0.000	0.005	-	-		0.110
11.680	0.000	0.000	0.000		3.93	-	-					-		0.000	0.000	0.000	0.001	-	-					-	-		0.117
12.000	0.000	0.000	0.000		3.61	-	-	0.000 0.000	0.000	3.63	-	-		0.000	0.000	0.000	0.001	-	-	0.000	0.000	0.000	0.001	-	-		0.120
12.650	0.000	0.000	0.000		2.96	-	-				-	-		0.000	0.000	0.000	0.001	-	-					-	-		0.127
13.000	0.000	0.000	0.000		2.61	-	-	0.000 0.000	0.000	2.64	-	-		0.000	0.000	0.000	0.001	-	-	0.000	0.000	0.000	0.008	-	-		0.130
13.630	0.000	0.000	0.000		1.98	-	-					-		0.000	0.000	0.000	0.005		-					-	-		0.136
14.000	0.000	0.000	0.000		1.62	-	-	0.000 0.000	0.000	1.70	-	-		0.000	0.000	0.000	0.016		-	0.000	0.000	0.000	0.067	-	-		0.140
14.600	0.000	0.000	0.000		1.08	-	-				-	-		0.000	0.000	0.000	0.072	-	15					-	-		0.146
15.000	0.000	0.000	0.000		0.765	-	-	0.000 0.000	0.000	0.917		-		0.000	0.000	0.000	0.156	-	-	0.000	0.000	0.000	0.285	-	-		0.150
15.570	0.000	0.000	0.000		0.413	-	60					-		0.000	0.000	0.000	0.374	-	-					-	-		0.156
16.000	0.000	0.000	0.000		0.236	-	-	0.000 0.000	0.000	0.392	-	-		0.000	0.000	0.000	0.627	-	-	0.000	0.000	0.000	0.761	-	-		0.160
16.550	0.000	0.000	0.000		0.099	-	6					-		0.000	0.000	0.000	1.04	-	-					-	-		0.166
17.000	0.000	0.000	0.000		0.042	-	-	0.000 0.000	0.000	0.134		5		0.000	0.000	0.000	1.44		-	0.000	0.000	0.000	1.51	-	-		0.170
17.520	0.000	0.000	0.000		0.014	-	-					-		0.000	0.000	0.000	1.93		-					-	-		0.175
18.000	0.000	0.000	0.000		0.004	-	-	0.000 0.000	0.000	0.035	-	-		0.000	0.000	0.000	2.41		-	0.000	0.000	0.000	2.42	-	-		0.180
18.490	0.000	0.000	0.000		0.001	-	-					-		0.000	0.000	0.000	2.90		-					-	-		0.185
19.000	0.000	0.000	0.000		0.002	-	-	0.000 0.000	0.000	0.007		-		0.000	0.000	0.000	3.41		-	0.000	0.000	0.000	3.41	-	-		0.190
19.470	0.000	0.000	0.000		0.001	-	-					-		0.000	0.000	0.000	3.88		-					-	-		0.195
20.000	0.000	0.000	0.000		0.001	-	-	0.000 0.000	0.000	0.001		-		0.000	0.000	0.000	4.41		-	0.000	0.000	0.000	4.41	-	-		0.200
21.410	0.000	0.000	0.000		0.001	-	-				-	-		0.000	0.000	0.000	5.82	-	-					-	-		0.214
22.000	0.000	0.000	0.000		0.001	-	-	0.000 0.000	0.000	0.003		-		0.000	0.000	0.000	6.41		-	0.000	0.000	0.000	6.41	-	-		0.220
23.360	0.000	0.000	0.000		0.001	-	-					-		0.000	0.000	0.000	7.77	-	-						-		0.234
24.000								0.000 0.000	0.000	0.001										0.000	0.000	0.000	8.41				0.240
	Totals:					0	66				0	5	0 0	-				0	15					0	5	0 0	_
	Number o	of Trades:					0					0	0						0.00					0		0	

Year: 144 Trading Day No: 120

Wednesday, 28 June, 2023

OTE (CR)

(Contract Size: 100 Securities, Excercise Style: American, Physical Delivery)

	Call Options											Put Options																		
	July 2023				August 2023				Other M	Months	July 2023					August 2023					Other Months									
Excerise Price	Open price	Price ma	x Price min	Last price Closing	g price Vo	Op Olume	en Interest	Open price	Price max	Price min 1	Last price Closing price	Volume	Open Interest	Volume O	pen Interest	Open price	Price max	Price min	Last price Closing price	Volume	Open Interest	Open price	Price max	Price min Last	price Closing price	Volume	Open Interest	Volume Op	en Interest	Excerise Price
9.200	0.000	0.000	0.000	5.9	91		-					-	-			0.000	0.000	0.000	0.001		-					-	-			0.092
9.600	0.000	0.000	0.000	5.5	51			0.000	0.000	0.000	5.53	-	-			0.000	0.000	0.000	0.001	-	-	0.000	0.000	0.000	0.001		-			0.096
10.000	0.000	0.000	0.000	5.1	11	-		0.000	0.000	0.000	5.13	-	-			0.000	0.000	0.000	0.001	-	-	0.000	0.000	0.000	0.001	-	-			0.100
11.000	0.000	0.000	0.000	4.1	11			0.000	0.000	0.000	4.13	-	-			0.000	0.000	0.000	0.001	-	-	0.000	0.000	0.000	0.001		-			0.110
12.000	0.000	0.000	0.000	3.1	12	-	-	0.000	0.000	0.000	3.14	-	-			0.000	0.000	0.000	0.001	-	-	0.000	0.000	0.000	0.001	-	-			0.120
13.000	0.000	0.000	0.000	2.1	12	-		0.000	0.000	0.000	2.15					0.000	0.000	0.000	0.003		5	0.000	0.000	0.000	0.013		-			0.130
14.000	0.000	0.000	0.000	1.1	17	-	1	0.000	0.000	0.000	1.24	-				0.000	0.000	0.000	0.053	-	-	0.000	0.000	0.000	0.104	-	-			0.140
15.000	0.000	0.000	0.000	0.4	53		25	0.000	0.000	0.000	0.560	-	-			0.000	0.000	0.000	0.334	-	-	0.000	0.000	0.000	0.419		-			0.150
16.000	0.000	0.000	0.000	0.1	05	-		0.000	0.000	0.000	0.186	-	-			0.000	0.000	0.000	0.989	-	-	0.000	0.000	0.000	1.05	-	-			0.160
17.000	0.000	0.000	0.000	0.0	14			0.000	0.000	0.000	0.043	-	-			0.000	0.000	0.000	1.90	-	-	0.000	0.000	0.000	1.92		-			0.170
18.000	0.000	0.000	0.000	0.0	01	-	-	0.000	0.000	0.000	0.007	-				0.000	0.000	0.000	2.90	-	-	0.000	0.000	0.000	2.90	-	-			0.180
19.000	0.000	0.000	0.000	0.0	01	-		0.000	0.000	0.000	0.001	-	-			0.000	0.000	0.000	3.90	-		0.000	0.000	0.000	3.90		-			0.190
20.000	0.000	0.000	0.000	0.0	01	-		0.000	0.000	0.000	0.001	-	-			0.000	0.000	0.000	4.90	-	-	0.000	0.000	0.000	4.90	-	-			0.200
22.000												-								-										0.220
	Totals:					0	26					0	0	0	0					0	5					0	0	0	0	
	Number	of Trades:				0							0	(0						0.00						0	0		

Year: 144 Trading Day No: 120

Wednesday, 28 June, 2023
(Contract Size: 100 Securities, Excercise Style: American, Physical Delivery)

PIRAEUS FINANCIAL HOLD (CR)

Call Options Put Options

			July 2023					August 2023			Other Months				July 2023					August 2023			Other Months	
Excerise Price	Open price	Price max Price min L	act price Clacina price	Volume Op	pen Interest	Open Price m		st price Closing price	Volume O	pen Interest		Open price	Price max		price Closing price	Volume (Open Interest	Open F	rice max Price min	Last price Closing	orice Volum	Open Interest	-	Excerise Price
0.750				-	-												-					-		0.008
0.800										-														0.008
0.850				-	-				-	-														0.009
0.900																	-					-		0.009
0.950				-					-	-														0.010
1.000										-							-					-		0.010
1.100									-	-						-	-					-		0.011
1.200										-							-					-		0.012
1.300									-	-						-	-					-		0.013
1.400										-							-					-		0.014
1.500				-	-				-	-							-					-		0.015
1.600	0.000	0.000 0.000	1.13		-					-		0.000	0.000	0.000	0.001		-					-		0.016
1.700	0.000	0.000 0.000	1.03			0.000 0.000	0.000	1.04	-	-		0.000	0.000	0.000	0.001	-	-	0.000	0.000 0.000	0.00		-		0.017
1.800	0.000	0.000 0.000	0.932		-	0.000 0.000	0.000	0.936		-		0.000	0.000	0.000	0.001		-	0.000	0.000 0.000	0.00		-		0.018
1.900	0.000	0.000 0.000	0.833		-	0.000 0.000	0.000	0.837	-	-		0.000	0.000	0.000	0.001		-	0.000	0.000 0.000	0.00	2 -	-		0.019
2.000	0.000	0.000 0.000	0.733			0.000 0.000	0.000	0.740		-		0.000	0.000	0.000	0.001		-	0.000	0.000 0.000	0.00		-		0.020
2.200	0.000	0.000 0.000	0.536	-	-	0.000 0.000	0.000	0.553	-	-		0.000	0.000	0.000	0.003		-	0.000	0.000 0.000	0.01	1 -	-		0.022
2.400	0.000	0.000 0.000	0.351			0.000 0.000	0.000	0.387	-	-		0.000	0.000	0.000	0.018	-	-	0.000	0.000 0.000	0.05) -	-		0.024
2.600	0.000	0.000 0.000	0.199	-	-	0.000 0.000	0.000	0.250	-	-		0.000	0.000	0.000	0.065	-	-	0.000	0.000 0.000	0.11	-	-		0.026
2.800	0.000	0.000 0.000	0.094			0.000 0.000	0.000	0.152	-	5		0.000	0.000	0.000	0.161	-	-	0.000	0.000 0.000	0.21	1 -	-		0.028
3.000	0.000	0.000 0.000	0.037	-	-	0.000 0.000	0.000	0.084	-	-		0.000	0.000	0.000	0.304	-	-	0.000	0.000 0.000	0.34	· -	-		0.030
3.200	0.000	0.000 0.000	0.012			0.000 0.000	0.000	0.044	-	-		0.000	0.000	0.000	0.479	-	-	0.000	0.000 0.000	0.50	7 -	-		0.032
3.400	0.000	0.000 0.000	0.003			0.000 0.000	0.000	0.022	-	-		0.000	0.000	0.000	0.671	-	-	0.000	0.000 0.000	0.68	· -	-		0.034
3.600	0.000	0.000 0.000	0.001		-	0.000 0.000	0.000	0.010		-		0.000	0.000	0.000	0.870	-	-	0.000	0.000 0.000	0.87	1 -	-		0.036
3.800	0.000	0.000 0.000	0.001		-	0.000 0.000	0.000	0.004	-	-		0.000	0.000	0.000	1.07	-	-	0.000	0.000 0.000	1.07		-		0.038
4.000	0.000	0.000 0.000	0.001			0.000 0.000	0.000	0.002	-			0.000	0.000	0.000	1.27	-		0.000	0.000 0.000	1.27	-	-		0.040
	Totals:			0	0	-			0	5	0 0					0	0				0	0	0 0	
	Number o	of Trades:		0)					0	0						0.00					0	0	

Section 7: Stock Options

Totals

Number of Trades

Year: 144 Trading Day No: 120 Wednesday, 28 June, 2023

(Contract Size: 100 Securities, Excercise Style: American, Physical Delivery)

٥

21

0

0

0

0

PPC (CR)

Call Options Put Options July 2023 August 2023 Other Months July 2023 August 2023 Other Months Open Price max Price min Last price Closing price Volume Open Price max Price min Last price Closing price Volume Open Price max Price min Last price Closing price Volume Price max Price min Last price Closing price Volume Open Interest Excerise Excerise Open Interest Open Interest Open Interest Open Interest Open Open Interest Volume Price Price 0.036 3.600 3.800 0.038 4.000 0.040 4.400 0.044 4.800 0.048 5.200 0.052 5.600 0.056 6.000 0.000 0.000 0.000 3.60 0.000 0.000 0.000 3.61 0.000 0.000 0.000 0.001 0.000 0.000 0.000 0.001 0.060 6.400 0.000 0.000 0.000 3.20 0.000 0.000 0.000 3.21 0.000 0.000 0.000 0.001 0.000 0.000 0.000 0.002 0.064 0.000 0.000 0.000 2.80 0.000 0.000 2.82 0.000 0.000 0.000 0.001 0.000 0.000 0.000 0.007 0.068 6.800 0.000 7.200 0.000 0.000 0.000 2.40 0.000 0.000 0.000 2.43 0.000 0.000 0.000 0.002 0.000 0.000 0.000 0.019 0.072 7.600 0.000 0.000 0.000 2.01 0.000 0.000 0.000 2.05 0.000 0.000 0.000 0.008 0.000 0.000 0.043 0.076 8.000 0.000 0.000 0.000 1.63 0.000 1.70 0.000 0.000 0.000 0.027 0.000 0.000 0.000 0.087 0.080 8.400 0.000 0.000 0.000 1.27 0.000 0.000 0.000 1.37 0.000 0.000 0.000 0.066 0.000 0.000 0.000 0.161 0.084 8.800 0.000 0.000 0.000 0.947 0.000 0.000 0.000 1.08 0.000 0.000 0.000 0.146 0.000 0.000 0.000 0.269 0.088 22 0.000 0.000 0.092 9.200 0.000 0.000 0.000 0.672 0.000 0.000 0.832 0.000 0.000 0.000 0.270 6 0.000 0.000 0.417 0.451 0.000 0.000 0.000 0.449 0.000 0.000 0.000 0.000 0.000 0.621 0.000 0.000 0.000 0.000 0.606 0.096 9.600 0.000 0.000 0.000 0.290 30 0.000 0.000 0.000 0.000 0.000 0.000 0.688 10 0.000 0.000 0.000 0.838 0.100 10.000 0.454 0.000 0.000 0.000 0.074 50 0.000 0.184 0.000 0.000 0.000 1.47 0.000 0.000 0.000 1.57 0.110 11.000 0.014 0.000 0.000 2.42 2.45 0.120 12.000 0.000 0.000 0.000 0.000 0.000 0.000 0.065 0.000 0.000 0.000 0.000 0.002 13.000 0.000 0.000 0.000 0.000 0.000 0.000 0.021 0.000 0.000 0.000 3.41 0.000 0.000 0.000 3.42 0.130 14.000 0.000 0.000 0.000 0.002 0.000 0.000 0.000 0.006 0.000 0.000 0.000 4.41 0.000 0.000 0.000 4.41 0.140 15.000 0.000 0.000 0.000 0.001 0.000 0.000 0.000 0.001 0.000 0.000 0.000 5.41 0.000 0.000 0.000 5.41 0.150

0

0

0

0

0

0

21

0.00

0

102

			Mu	ıltilateral Trar	nsactions[1]		Bilateral	Transactions[2]	Stock Borrowing through OTC (volume)[3]
Lending Products	Underlying Title	Open Interest[5]	Volume(Offered)	Average Weighted	Transactions volume	Average Weighted	Transactions Volume	Average Weighted	Transactions Volume
ADMIEBOR	ADMIE (IPTO) HOLDING S.A. (CR)								350,606
AEGNBOR	AEGEAN AIRLINES (CR)								24,094
ALPHABOR	ALPHA SERVICES HOLD (CR)	200					22,000	4.75%	58,563,854
ALMYBOR	ALUMIL (CR)								
OTOELBOR	AUTOHELLAS SA (CR)								195,820
AVAXBOR	AVAX S.A. (CR)								
EEEBOR	CC HBC AG (CR)	2,661							47,768
CENERBOR	CENERGY HOLDINGS (CB)	350							
ELLAKTORBOR	ELLAKTOR (CR)	3,260							258,527
ELHABOR	ELVALHALCOR (CR)	447							64,887
EUROBBOR	EUROBANK HOLDINGS (CR)	15,000							34,101,865
EYDAPBOR	EYDAP S.A. (CR)	501							232,811
FFGRPBOR	FOLLI FOLLIE (CR)								886,310
FOYRKBOR	FOURLIS (CR)	3,500							50,873
GEKTERNABOR	GEK TERNA (CR)								1,293
SARBOR	GR. SARANTIS S.A. (CR)	1,877					1,000	4.75%	45,299
EXAEBOR	HELLENIC EXCHANGES-A.S.E. (CR)	3,000			1,000	5.78%			478,516
ELPEBOR	HELLENIQ ENERGY (CR)	561							404,951
INTRKBOR	INTRACOM HOLDINGS (CR)								
INKATBOR	INTRAKAT (CR)								
BELABOR	JUMBO SA (CR)	5,098							190,764
LAMDABOR	LAMDA DEVELOPMENT SA (CR)	500							519,739
MIGBOR	MIG (CR)	1,552							40,179
MOHBOR	MOTOR OIL (CR)	19,581							890,724
MYTILBOR	MYTILINEOS (CR)	18,122			150	5.40%			201,546
ETEBOR	NATIONAL BANK (CR)	1,236							10,299,076
OPAPBOR	OPAP (CR)	2,000							1,642,758
HTOBOR	OTE (CR)								1,553,006
PPABOR	P.P.A. S.A. (CR)	10							65,287
TPEIRBOR	PIRAEUS FINANCIAL HOLD (CR)	34,495					5,000	4.75%	789,868
PPCBOR	PPC (CR)	3,000							1,683,080

Stock Lending Notes

- [1] Multilateral contracts Lending or Borrowing as per Methods 8-1, 8-2 and 8-3-3 (According to ATHEX BoD Resolution No.17)
- [2] Billateral Contracts Lending or Borrowing as per Methods 8-3-1 and 8-3-2 (According to ATHEX BoD Resolution No.20)
- [3] The information concerning OTC Stock Borrowing Transactions is based on the statements of the Dematerialised Securities System (DSS) operators involved and refers to volumes that have been registered up until the previous working day.
- [4] Average Price (Volume weighted)
- [5] The Data concerning Open Interest before the start of trading session

Hellenic Exchanges – Athens Stock Exchange S.A. Market Analysis & Communication Unit

Daily Official List

Section 7: Stock Lending Analytic Figures

Wednesday, 28 June, 2023

Year: 144 Trading Day No: 120

			Ми	ultilateral Trar	nsactions[1]		Bilateral	Transactions[2]	Stock Borrowing through OTC (volume)[3]
Lending Products	Underlying Title	Open Interest[5]	Volume(Offered)	Average Weighted	Transactions volume	Average Weighted	Transactions Volume	Average Weighted	Transactions Volume
QUALBOR	QUALITY & RELIABILITY SA (CR)								
QUESTBOR	QUEST HOLDINGS (CR)	300					***		40,233
TENERGYBOR	TERNA ENERGY (CR)								62,800
TITCBOR	TITAN CEMENT (CB)	500					***		361,305
VIOBOR	VIOHALCO SA/NV (CB)	534							

Stock Lending Notes

- [1] Multilateral contracts Lending or Borrowing as per Methods 8-1, 8-2 and 8-3-3 (According to ATHEX BoD Resolution No.17)
- [2] Billateral Contracts Lending or Borrowing as per Methods 8-3-1 and 8-3-2 (According to ATHEX BoD Resolution No.20)
- [3] The information concerning OTC Stock Borrowing Transactions is based on the statements of the Dematerialised Securities System (DSS) operators involved and refers to volumes that have been registered up until the previous working day.
- [4] Average Price (Volume weighted)
- [5] The Data concerning Open Interest before the start of trading session

Hellenic Exchanges – Athens Stock Exchange S.A. Market Analysis & Communication Unit

Section 7, 2/2

Daily Official List
Appendix A: Sectors codification for listed companies

Year: 144 Trading Day No: 120

Wednesday, 28 June, 2023

Sectors codification for listed companies

	•		
12003 -	ETF	10101010	Computer Services
10101015	Software	10102030	Computer Hardware
15101010	Telecommunications Equipment	15102015	Telecommunications Services
20101010	Health Care Facilities	20101025	Health Care Services
20102010	Medical Equipment	20103015	Pharmaceuticals
30101010	Banks	30202000	Diversified Financial Services
30202010	Asset Managers & Custodians	30202015	Investment Services
30204000	Closed End Investments	30302010	Full Line Insurance
30302015	Insurance Brokers	30302025	Property and Casualty Insurance
35101010	Real Estate Holding and Development	35101015	Real Estate Services
35102000	Diversified REITs	35102030	Office REITs
40201040	Rental & Leasing Services: Consumer	40202010	Home Construction
40202015	Household Furnishings	40202020	Household Appliance
40203040	Electronic Entertainment	40203045	Toys
40204020	Clothing & Accessories	40301010	Entertainment
40301030	Publishing	40301035	Radio & TV Broadcasters
40401010	Diversified Retailers	40401020	Apparel Retailers
40401025	Home Improvement Retailers	40401030	Specialty Retailers
40501010	Airlines	40501015	Travel & Tourism
40501020	Casinos & Gambling	40501025	Hotels & Motels
4510101 5	Distillers & Vintners	45101020	Soft Drinks
45102010	Farming Fishing Ranching & Plantations	45102020	Food Products
45103010	Tobacco	45201010	Food Retailers & Wholesalers
45201020	Personal Products	50101010	Construction
50101020	Building Roof/Wallboard and Plumbing	50101030	Cement
50101035	Building Materials: Other	50202010	Electrical Components
50203000	Diversified Industrials	50203015	Plastics
50203030	Containers & Packaging	50204000	Machinery: Industrial
50204020	Machinery: Construction & Handling	50205010	Industrial Suppliers
50205020	Back Office Support HR & Consulting	50205030	Forms & Bulk Printing Services
50206015	Commercial Vehicles & Parts	50206030	Marine Transportation
50206060	Transportation Services	55101000	Diversified Materials
55101020	Textile Products	55102000	General Mining
55102010	Iron & Steel	55102015	Metal Fabricating
55102035	Aluminum	60101020	Oil Refining and Marketing
65101010	Alternative Electricity	65101015	Conventional Electricity
65102030	Water		

